AQ-SPEC

Air Quality Sensor Performance Evaluation Center

Sensor Description

Manufacturer/Model:
AS-LUNG/
Portable
Pollutants:
PM₁, PM_{2.5} and PM₁₀ mass
concentration

Measurement Range: 0 - 1000 μg/m³

Type: Optical



Additional Information

Field evaluation report:

http://www.aqmd.gov/aq-spec/evaluations/field

Lab evaluation report:

http://www.aqmd.gov/aq-spec/evaluations/laboratory

AQ-SPEC website:

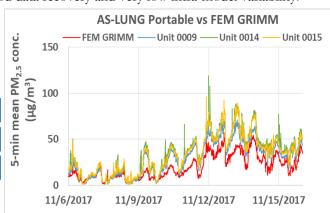
http://www.aqmd.gov/aq-spec

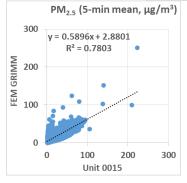
Evaluation Summary

- Overall, the AS-LUNG Portable sensors showed low to high accuracy, as compared to the reference instrument for PM_{1.0} and PM_{2.5}, for a con. range between 0 to ~300 μg/m³. Accuracy increased as PM_{2.5} conc. increased.
- The AS-LUNG Portable sensors exhibited high precision for all T/RH combinations and all PM concentrations.
- The AS-LUNG Portable sensors (IDs: 0009, 0014 and 0015) showed low intramodel variability.
- Data recovery was $\sim 85\%$ and 100% from all units in the field and in the laboratory, respectively
- For PM_{1.0} and PM_{2.5}, the AS-LUNG Portable sensors showed strong correlations with GRIMM (PM_{1.0} R² \sim 0.86) and the FEM GRIMM and FEM BAM from the field (PM_{2.5} R² > 0.77 and PM_{2.5} R² > 0.82, respectively) and very strong correlations with GRIMM in the laboratory studies (PM_{1.0} R² > 0.99 and PM_{2.5} R² > 0.99).

Field Evaluation Highlights

- Deployment period 10/06/2017 12/14/2017: the three AS-LUNG Portable sensors showed strong correlations with PM_{1.0} and PM_{2.5} mass conc. as monitored by the reference instruments GRIMM and BAM. PM₁₀ mass conc. showed very weak correlations with the corresponding GRIMM and BAM data
- The units showed good data recovery and very low intra-model variability.





 $PM_{1.0}$: 0.86 $< R^2 < 0.87$

 $PM_{2.5}$: 0.77 < R^2 < 0.84

 PM_{10} : 0.09 < R^2 < 0.14

Coefficient of Determination (R²) quantifies how the three sensors followed the PM_{2.5} concentration change by FEM.

An R² approaching the value of 1 reflects a near perfect agreement, whereas a value of 0 indicates a complete lack of correlation.

Laboratory Evaluation Highlights

Accuracy (PM_{2.5})

A (%) =
$$100 - \frac{|\bar{X} - \bar{R}|}{\bar{R}} * 100$$

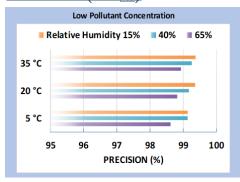
Steady state #	Sensor Mean (μg/m³)	FEM GRIMM (μg/m³)	Accuracy (%)
1	19.0	9.9	8.7
2	28.7	14.2	2.5
3	56.3	43.4	70.4
4	160.1	132.1	78.8
5	300.8	267.4	87.5

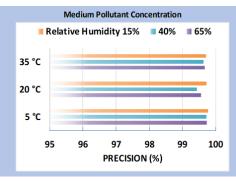
Accuracy was evaluated by a concentration ramping experiment at 20 °C and 40%. The sensor's readings at each ramping steady state are compared to the reference instrument.

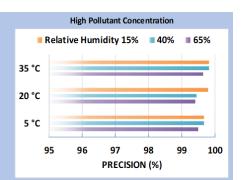
A negative % means sensors' overestimation by more than two fold. The higher the positive value (close to 100%), the higher the sensor's accuracy.



Precision (PM_{2.5})



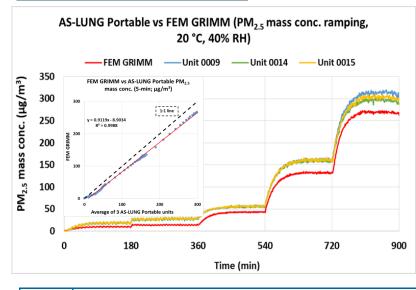




100% represents high precision.

Sensor's ability to generate precise measurements of PM_{2.5} concentration at low, medium, and high pollutant levels were evaluated under 9 combinations of T and RH, including extreme weather conditions like cold and dry (5 °C and 15%) cold and humid (5 °C and 65%), hot and humid (35 °C and 65%), or hot and dry (35 °C and 15%).

Coefficient of Determination



The AS-LUNG Portable sensors showed very strong correlations with the corresponding FEM PM_{2.5} data ($R^2 > 0.99$) at 20 °C and 40% RH

For conc. ramping experiments of $PM_{1.0}$, please see the lab report.

Climate Susceptibility

From the laboratory studies, temperature and relative humidity had minimal effect on the AS-LUNG Portable sensor performance.

Observed Interferents

N/A



All documents, reports, data, and other information provided in this document are for informational use only. Mention of trade names or commercial products does not constitute endorsement or recommendation. As a Government Agency, the South Coast AQMD and its AQ-SPEC program highly recommend interested entities to make use and purchase decisions based on the requirements of their study design, the technical aspects and features of their specific project applications.