Laboratory Evaluation Elitech Temtop M2000 2nd Generation





Background

Three **Elitech Temtop M2000 2**nd **Generation (hereinafter Temtop M2000)** sensors (units IDs: Unit 1, Unit 2 and Unit 3) were field-tested at the South Coast AQMD Rubidoux fixed ambient monitoring station (03/27/2020 to 06/04/2020) under ambient environmental conditions and have been evaluated in the South Coast AQMD Chemistry Laboratory under controlled artificial aerosol concentration/size range, temperature, and relative humidity. The same three Temtop M2000 units were tested both in the field (1st stage of testing) and in the laboratory (2nd stage of testing).

Temtop M2000 (3 units tested):

- ➤ Particle sensor: optical; non-FEM (PM200, Temtop)
- > Each unit reports: PM_{2.5} and PM₁₀ (μg/m³)
- ➤ Unit also measures: CO₂ and formaldehyde
- ➤ Unit also displays: Temperature and Relative Humidity
- ➤ Unit cost: ~\$100
- ➤ Time resolution: 1-min
- ➤ Units IDs: Unit 1, Unit 2 and Unit 3

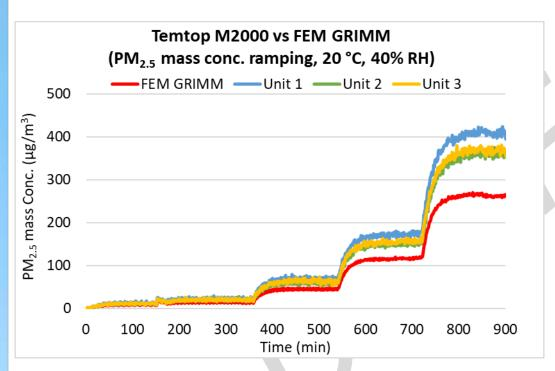


GRIMM (reference method):

- ➤ Optical particle counter
- > FEM PM_{2.5}
- ➤ Uses proprietary algorithms to calculate total PM, PM_{2.5}, and PM₁ mass conc. from particle number measurements
- > Cost: ~\$25,000
- ➤ Time resolution: 1-min

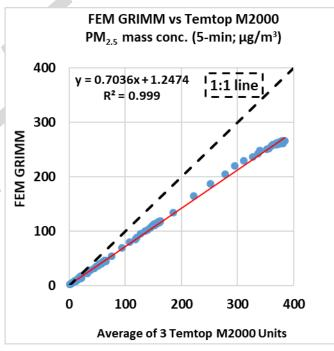


Temtop M2000 vs FEM GRIMM (PM_{2.5} mass conc.)



 The Temtop M2000 sensors tracked well with the concentration variation as recorded by the FEM GRIMM in the concentration range of 0 - ~250 μg/m³.

Coefficient of Determination



 The Temtop M2000 sensors showed very strong correlations with the FEM GRIMM PM_{2.5} mass conc. (R² > 0.99)

Temtop M2000 vs FEM GRIMM PM_{2.5} Accuracy

Accuracy (20°C and 40% RH)

Steady state #	Sensor Mean (µg/m³)	FEM GRIMM (μg/m³)	Accuracy (%)
1	10.9	8.4	70.3
2	19.7	13.7	56.6
3	63.7	45.3	59.3
4	161.4	117.7	62.9
5	379.2	261.5	55.0

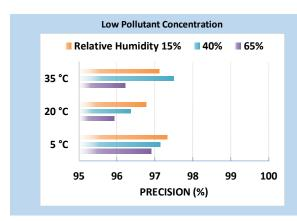
The Temtop M2000 sensors overestimated FEM GRIMM PM_{2.5} mass concentration at 20 °C and 40% RH.
The accuracy of the Temtop M2000 sensors was fairly constant (55% to 70%) over the PM_{2.5} mass
concentration range tested.

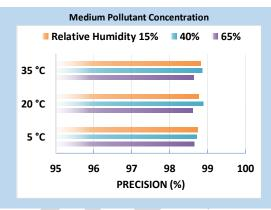
Temtop M2000: Data Recovery and Intra-model Variability

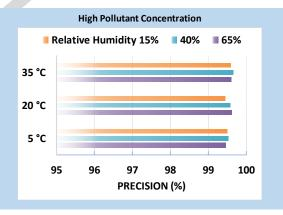
- Data recovery for PM_{2.5} mass concentration from all units was 100%.
- Low PM_{2.5} measurement variations were observed between the Temtop M2000 sensors

Temtop M2000 PM_{2.5}: Precision

Precision (Effect of PM_{2.5} conc., Temperature and Relative Humidity)

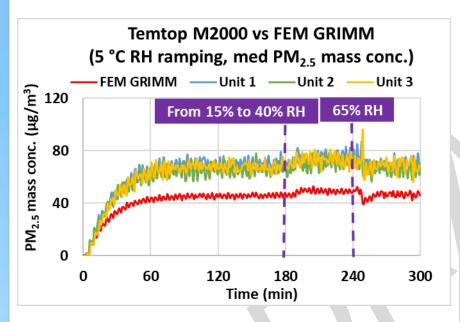






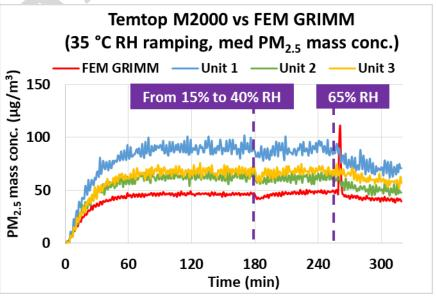
- Overall, the Temtop M2000 sensors showed high precision for all of the combinations of low, medium and high PM_{2.5} conc., T, and RH.
- Precision was relatively higher at higher PM_{2.5} mass concentrations.

Temtop M2000 PM_{2.5}: Climate Susceptibility



Low Temp – RH ramping (medium conc.)

High Temp – RH ramping (medium conc.)



Discussion

- ➤ **Accuracy**: Overall, the accuracy of the Temtop M2000 sensors was fairly constant (55% to 70%) over the PM_{2.5} mass concentration range tested. The Temtop M2000 sensors overestimated PM_{2.5} measurements from FEM GRIMM in the laboratory experiments at 20 °C and 40% RH.
- ▶ Precision: The Temtop M2000 sensors showed high precision for all test combinations (PM concentrations, T and RH) for PM_{2.5} mass concentrations
- > Intra-model variability: Low intra-model variability was observed among the Temtop M2000 sensors.
- ➤ Data Recovery: Data recovery for PM_{2.5} mass concentration from all units was 100%.
- \triangleright Coefficient of Determination: The Temtop M2000 sensors showed very strong correlation/linear response with the corresponding FEM GRIMM PM_{2.5} measurement data (R² > 0.99).
- ➤ Climate susceptibility: For most of the temperature and relative humidity combination, the climate condition had minimal effect on the Temtop M2000 sensors' precision.