Field Evaluation Speck Sensor



Air Quality Sensor Performance Evaluation Center

Background

- From 04/23/2015 to 06/19/2015, three **Speck Sensors** were deployed in Rubidoux and ran side-by-side with two Federal Equivalent Method (FEM) instruments measuring the same pollutant
- <u>Speck Sensor (3 units tested)</u>:
 - Particle sensors (optical; non-FEM)
 Each unit measures: PM_{2.5} (µg/m³)
 Unit cost: ~\$150
 - ≻Time resolution: 1-min
 - ≻Units IDs: BA686, BB106, EBE1F



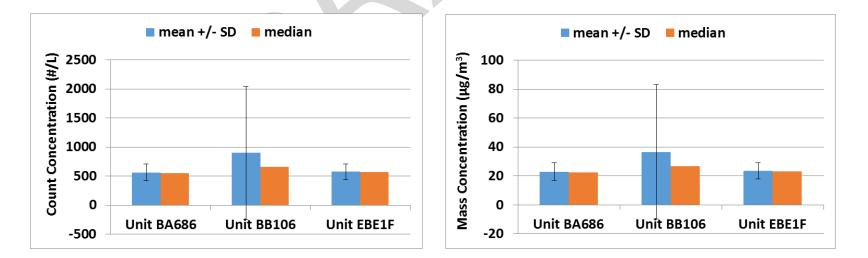
- MetOne BAM (reference method):
 - Beta-attenuation monitor (FEM)
 Measures PM_{2.5}
 Cost: ~\$20,000
 - ➤Time resolution: 1-hr
- <u>GRIMM (reference method)</u>:
 > Optical particle counter (FEM)
 > Uses proprietary algorithms to calculate total PM, PM_{2.5}, and PM₁ from particle number measurements
 > Cost: ~\$25,000 and up
 - ➤Time resolution: 1-min

Data validation & recovery

- Basic QA/QC procedures were used to validate the collected data (i.e. obvious outliers, negative values and invalid data-points were eliminated from the data-set)
- Data recovery for $PM_{2.5}$ was ~ 95% from all three sensors

Speck Sensors; intra-model variability

• Low measurement variations between BA686 and EBE1F were observed; BB106 showed large variability compared to the other two sensors

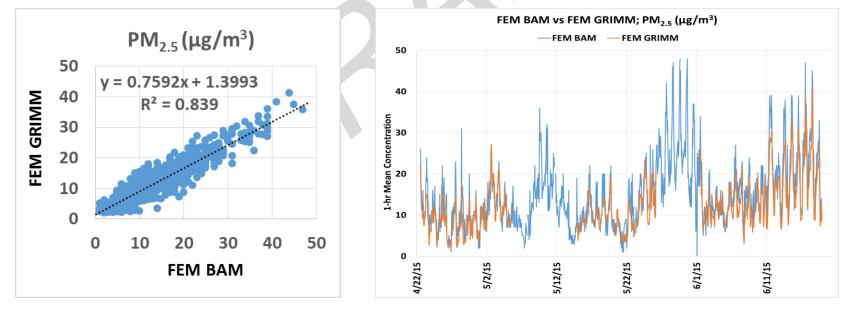


Data validation & recovery

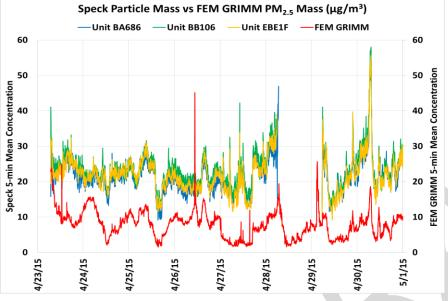
- Basic QA/QC procedures were used to validate the collected data from the FEM (i.e. obvious outliers, negative values and invalid data-points were eliminated from data-set)
- Data recovery for 1-hr averages of PM_{2.5} was 99% from the FEM BAM and 73% from the FEM GRIMM (due to power outage) instruments.

Equivalent Methods: BAM vs GRIMM

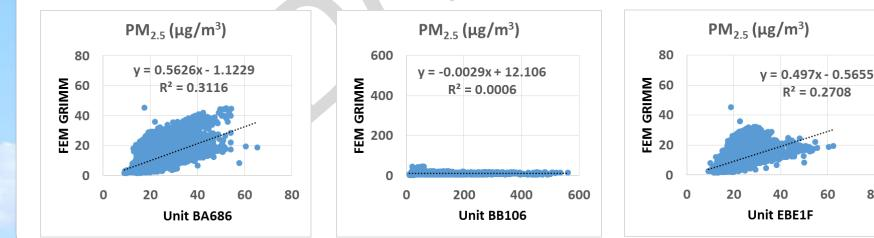
• Very good correlation between the two equivalent methods



Speck Particle Mass vs FEM GRIMM PM_{2.5} Mass (5-min mean)



- Particle mass measurements from units BA686 and EBE1F do not correlate well ($R^2 < 0.32$) and overestimate the corresponding FEM GRIMM PM_{2.5} data.
- However, sensors' PM mass measurements seem to track the diurnal variations of the FEM GRIMM PM_{2.5} mass data.
- Measurements from unit BB106 may not all be valid as some of its values are too high compared to the other two sensors and the FEM method used



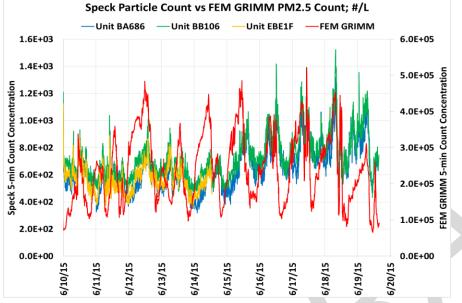


 $R^2 = 0.2708$

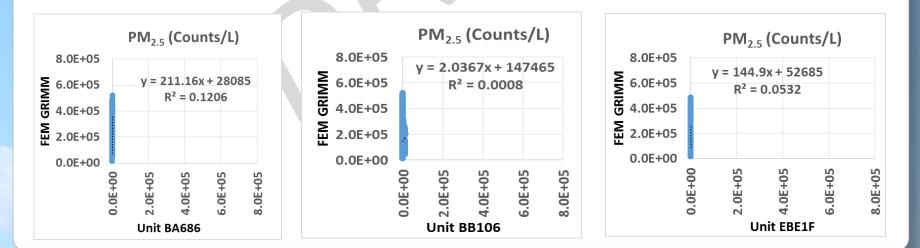
60

80

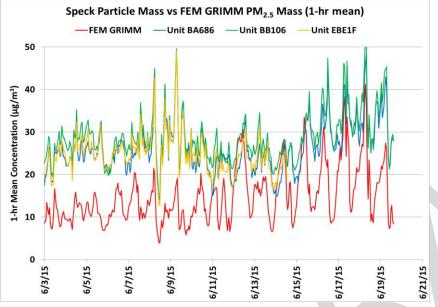
Speck Particle Count vs GRIMM PM_{2.5} Count (5-min mean)



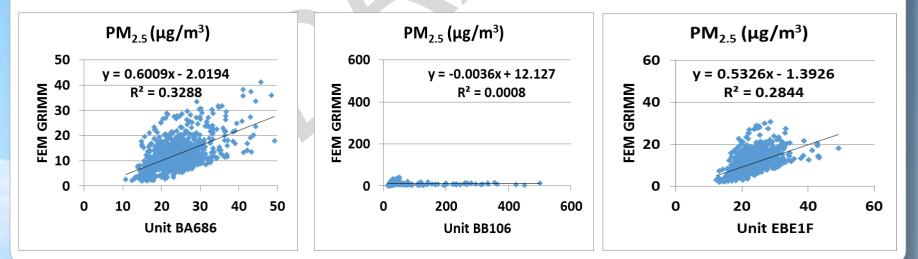
- Particle count measurements from all three speck sensors do not correlate (R²~0.0) and underestimate the corresponding GRIMM PM_{2.5} count data.
- However, sensors' PM count measurements seem to track the diurnal variations of the GRIMM PM_{2.5} count data.
- Measurements from BB106 may not all be valid as some of its values are too high compared to the other two sensors and the method used



Speck Particle Mass vs FEM GRIMM PM_{2.5} Mass (1-hr mean)

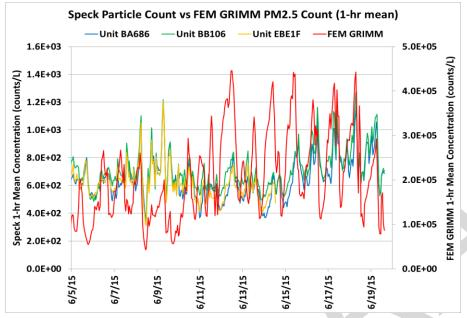


- Particle mass measurements from units BA686 and EBE1F do not correlate well ($R^2 < 0.33$) and usually overestimate the corresponding FEM GRIMM PM_{2.5} data.
- However, sensors' PM mass measurements seem to track the diurnal variations of the FEM GRIMM PM_{2.5} mass data.
- Measurements from BB106 may not all be valid as some of its values are too high compared to the other two sensors and the FEM method used




7

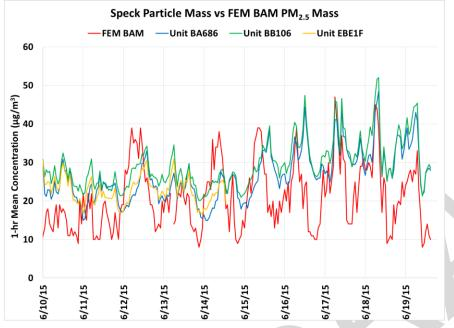
Speck Particle Count vs GRIMM PM_{2.5} Count (1-hr mean)



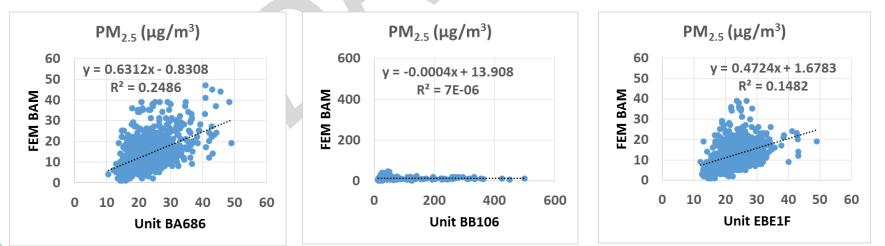
- Particle count measurements from all three speck sensors do not correlate well (R² < 0.13) and underestimate the corresponding GRIMM PM_{2.5} count data.
- However, sensors' PM count measurements seem to track the diurnal variations of the GRIMM PM_{2.5} count data.
- Measurements from BB106 may not all be valid as some of its values are too high compared to the other two sensors and the method used



Speck Particle Mass vs FEM BAM PM_{2.5} Mass (1-hr mean)



- Particle mass measurements from units BA686 and EBE1F do not correlate well (R² < 0.25) and usually overestimate the corresponding FEM BAM PM_{2.5} mass data.
- However, sensors' PM mass measurements seem to track the diurnal variations of the FEM BAM PM_{2.5} mass data.
- Measurements from BB106 may not all be valid as some of its values are too high compared to the other two sensors and the FEM method used



Discussion

- Overall, the three Speck Sensors did not perform well and showed:
 - Unit EBE1F: significant down time over a period of about two months (23% data loss)
 - Units BA686 and EBE1F: good intra-model agreement
 - Unit BB106: significant amount of off-scale values
- The three sensors did not correlate well (R² < 0.33) with the two FEM instruments (BAM and GRIMM)
- Speck mass data was usually overestimated with respect to FEM GRIMM and BAM PM_{2.5} mass data
- Speck count data was usually underestimated with respect to GRIMM PM_{2.5} count data, although no sensor calibration was performed prior to the beginning of this field testing
- Laboratory chamber testing is necessary to fully evaluate the performance of these sensors over different / more extreme environmental conditions
- <u>All results are preliminary</u>