AGENDA

HYBRID GOVERNING BOARD MEETING JANUARY 5. 2024

A meeting of the South Coast Air Quality Management District Board will be held at 9:00 a.m. on Friday, January 5, 2024 through a hybrid format of in-person attendance in the Dr. William A. Burke Auditorium at the South Coast AQMD Headquarters, 21865 Copley Drive, Diamond Bar, California, and/or virtual attendance via videoconferencing and by telephone. Please follow the instructions below to join the meeting remotely.

Please refer to South Coast AQMD's website for information regarding the format of the meeting, updates, and details on how to participate at: http://www.aqmd.gov/home/news-events/meeting-agendas-minutes.

Electronic
Participation
Information
(Instructions provided at the bottom of the agenda)

Join Zoom Meeting - from PC, Laptop or Phone https://scagmd.zoom.us/i/93128605044

Meeting ID: **931 2860 5044** (applies to all) Teleconference Dial In +1 669 900 6833 or +1 253 215 8782 One tap mobile +16699006833,,93128605044# or

+12532158782..93128605044#

Spanish Language Only Audience (telephone)

Número Telefónico para la Audiencia que Habla Español Teleconference Dial In/Numero para llamar: +1 669 900 6833 Meeting ID/Identificación de la reunión: **932 0955 9643** One tap mobile: +16699006833,,93209559643

Public Comment Will Still Be Taken

Audience will be allowed to provide public comment in person and through Zoom connection or telephone. Comments are limited to three minutes per person for all items on the Consent and Board Calendars and may be further limited by the Chair to ensure all can be heard.

Phone controls for participants:

The following commands can be used on your phone's dial pad while in meeting: *6 (Toggle mute/unmute); *9 - Raise hand

Questions About an Agenda Item

- The name and telephone number of the appropriate staff person to call for additional information or to resolve concerns is listed for each agenda item.
- In preparation for the meeting, you are encouraged to obtain whatever clarifying information may be needed to allow the Board to move expeditiously in its deliberations.

Meeting Procedures

- The public meeting of the South Coast AQMD Governing Board begins at 9:00 a.m. The Governing Board generally will consider items in the order listed on the agenda. However, <u>any item</u> may be considered in any order.
- After taking action on any agenda item not requiring a public hearing, the Board may reconsider or amend the item at any time during the meeting.

All documents (i) constituting non-exempt public records, (ii) relating to an item on the agenda, and (iii) having been distributed to at least a majority of the Governing Board after the agenda is posted, are available prior to the meeting for public review at South Coast AQMD's Clerk of the Boards Office, 21865 Copley Drive, Diamond Bar, CA 91765 or web page at www.agmd.gov)

Americans with Disabilities Act and Language Accessibility

Disability and language-related accommodations can be requested to allow participation in the Governing Board meeting. The agenda will be made available, upon request, in appropriate alternative formats to assist persons with a disability (Gov. Code Section 54954.2(a)). In addition, other documents may be requested in alternative formats and languages. Any disability or language-related accommodation must be requested as soon as practicable. Requests will be accommodated unless providing the accommodation would result in a fundamental alteration or undue burden to the South Coast AQMD. Please contact the Clerk of the Boards Office at (909) 396-2500 from 7:00 a.m. to 5:30 p.m., Tuesday through Friday, or send the request to cob@aqmd.gov.

A webcast of the meeting is available for viewing at:

http://www.agmd.gov/home/news-events/webcast

CALL TO ORDER

- Pledge of Allegiance
- Roll Call
- Opening Comments: Vanessa Delgado, Chair

Other Board Members

Wayne Nastri, Executive Officer

- Swearing in of Chair and Vice Chair for Terms January 2024 January 2026
- Swearing in of Reappointed Board Members: Vanessa Delgado, Larry McCallon, and Carlos Rodriguez
- Recognize Employees with 20, 25, and 35 Years of Service

Staff/Phone (909) 396-

PUBLIC COMMENT PERIOD – (Public Comment on Non-Agenda Items, Pursuant to Government Code Section 54954.3) The public may comment on any subject within the South Coast AQMD's authority that does not appear on the agenda, during the Public Comment Period. Each speaker addressing non-agenda items may be limited to a total of (3) minutes.

CONSENT AND BOARD CALENDAR (Items 1 through 12)

Note: Consent and Board Calendar items held for discussion will be moved to Item No. 13

<u>Items 1 and 2 – Action Items/No Fiscal Impact</u>

1. Approve Minutes of December 1, 2023

Thomas/3268

2. Set Public Hearing February 2, 2024 to Consider Adoption of and/or Amendments to South Coast AQMD Rules and Regulations:

Nastri/3131

Determine That Proposed Amended Rule 461.1 - Gasoline Transfer and Dispensing for Mobile Fueling Operations Is Exempt from CEQA; and Amend Rule 461.1

Krause/2706

Rule 461.1 applies to an owner or operator of a Mobile Fueler that conducts retail or non-retail gasoline dispensing operations. Proposed Amended Rule 461.1 will clarify that aviation gasoline is exempt from the provisions of the rule aligning with the original intent and applicability. The proposed amendment will also remove outdated rule language. This action is to adopt the Resolution: 1) Determining that Proposed Amended Rule 461.1 – Gasoline Transfer and Dispensing for Mobile Fueling Operations, is exempt from the requirements of the California Environmental Quality Act; and 2) Amending Rule 461.1 – Gasoline Transfer and Dispensing for Mobile Fueling Operations. (Reviewed: Stationary Source Committee, November 17, 2023)

Item 3 – Budget/Fiscal Impact

3. Establish List of Prequalified Counsel to Represent and Advise South Coast AQMD Hearing Board

Nakamura/3105

On August 4, 2023, an RFP was issued to prequalify outside counsel having expertise in the California Environmental Quality Act, South Coast AQMD rules, administrative law and related issues for the South Coast AQMD Hearing Board. This action is to establish a list of prequalified counsel to represent the South Coast AQMD Hearing Board.

Items 4 through 10 – Information Only/Receive and File

4. Legislative, Public Affairs and Media Report

Alatorre/3122

This report highlights the November 2023 outreach activities of the Legislative, Public Affairs and Media Office, which includes: Major Events, Community Events/Public Meetings, Environmental Justice Update, Speakers Bureau/Visitor Services, Communications Center, Public Information Center, Business Assistance, Media Relations and Outreach to Business and Federal, State and Local Government. (No Committee Review)

5. Hearing Board Report

Verdugo-Peralta

This reports the actions taken by the Hearing Board during the period of November 1 through November 30, 2023. (No Committee Review)

6. Civil Filings and Civil Penalties Report

Gilchrist/3459

This report summarizes monthly penalties and legal actions filed by the General Counsel's Office from November 1, 2023 through November 30, 2023. An Index of South Coast AQMD Rules is attached with the penalty report. (No Committee Review)

 Intergovernmental Review of Environmental Documents and CEQA Lead Agency Projects Krause /2706

This report provides a listing of CEQA documents received by South Coast AQMD between November 1, 2023 and November 30, 2023, and those projects for which South Coast AQMD is acting as lead agency pursuant to CEQA. (No Committee Review)

8. Rule and Control Measure Forecast

Rees/2856

This report highlights South Coast AQMD rulemaking activities and public hearings scheduled for 2024 and provides a summary of implementation of the 2016 and 2022 AQMPs in 2023.. (No Committee Review)

Status Report on Major Ongoing and Upcoming Projects for Information Management Moskowitz/3329

Information Management is responsible for data systems management services in support of all South Coast AQMD operations. This action is to provide the monthly status report on major automation contracts and planned projects. (No Committee Review)

10. Receive and File Annual Report on South Coast AQMD's Deferred Compensation Plans

Olvera/2309

South Coast AQMD sponsors IRS-approved 457(b), 401(a) and Omnibus Budget Reconciliation Act of 1990 (OBRA) Deferred Compensation Plans for its employees. The Deferred Compensation Plan Annual Report for Plan Year Ending June 2023 is submitted to address the Board's responsibility for monitoring the activities of the Deferred Compensation Plan Committee and ensuring the Committee carries out its fiduciary duties and responsibilities under the Committee Charter. This action is to receive and file the Annual Report. (No Committee Review)

Items 11 and 12 -- Reports for Committees and CARB

The Administrative, Legislative, Mobile Source, Stationary Source, and Technology Committees, the MSRC, and CARB Board did not meet in December 2023.

11. Investment Oversight Committee (Receive & File) Chair: Cacciotti Jain/2804

12. Climate Change Committee (Receive & File) Chair: Perez Rees/2856

13. Items Deferred from Consent and Board Calendar

PUBLIC HEARING

14. Determine that Proposed Amended Rule 1180 – Fenceline and Community Air Monitoring for Petroleum Refineries and Related Facilities, Proposed Rule 1180.1 – Fenceline and Community Air Monitoring for Other Refineries, and Proposed Amended Rule 1180 and Rule 1180.1 Fenceline Air Monitoring Plan Guidelines are Exempt from CEQA; Amend

Krause/2706

Rule 1180, Adopt Rule 1180.1, and Amend the Rule 1180 and Rule 1180.1 Fenceline Air Monitoring Plan Guidelines

Proposed Amended Rule 1180 (PAR 1180) and Proposed Rule 1180.1 (PR 1180.1) will require refineries and facilities with operations related to refineries to monitor certain air pollutants at or near their fenceline and to fund the installation and operation of monitoring stations within the community near their facilities. PAR 1180 will remove an exemption, include facilities with operations related to petroleum refineries, and include monitoring requirements for additional air pollutants. PR 1180.1 will establish similar fenceline and community monitoring requirements for smaller refineries that are not currently subject to Rule 1180. PAR 1180 and PR 1180.1 will establish notification thresholds, add provisions if there is an exceedance, require independent audits and corrective actions, and improve data accessibility. In addition, Fenceline Air Monitoring Plan Guidelines has proposed amendments to reflect the proposed rule changes. This action is to adopt the Resolution: 1) Determining that Proposed Amended Rule 1180 – Fenceline and Community Air Monitoring for Petroleum Refineries and Related Facilities, Proposed Rule 1180.1 - Fenceline and Community Air Monitoring for Other Refineries, and Proposed Amended Rule 1180 and Rule 1180.1 Fenceline Air Monitoring Plan Guidelines, are exempt from the requirements of the California Environmental Quality Act; and 2) Amending Rule 1180 - Fenceline and Community Air Monitoring for Petroleum Refineries and Related Facilities and adopting Rule 1180.1 – Fenceline and Community Air Monitoring for Other Refineries; and amending the Rule 1180 and Rule 1180.1 Fenceline Air Monitoring Plan Guidelines. (Reviewed: Stationary Source Committee, September 15 and November 17, 2023)

OTHER BUSINESS

15. Approve 4-Year Labor Agreement with Teamsters Local 911, Approve Comparable Terms for Non-Represented Employees, and Approve Amendments to Agreements with Executive Officer and General Counsel

South Coast AQMD management and representatives of Teamsters Local 911, representing the Technical & Enforcement and Office Clerical & Maintenance bargaining units, have reached agreement on a successor 4-year MOU. This action is to present the proposed agreement to the Board for approval. This action also requests Board approval to adopt comparable terms for non-represented employees through amendments to the South Coast AQMD Administrative Code and Salary Resolution, and to adopt amendments to agreements with the Executive Officer and the General Counsel. (No Committee Review)

Olvera/2309

16. Approve 4-Year Labor Agreement with South Coast AQMD Professional Employees Association for Professional Unit Bargaining Group, (Pending Professional Employees Association vote)

Olvera/2309

This action is to present for Board approval a 4-year successor MOU with the South Coast AQMD Professional Employees Association, representing Professional Unit employees. (No Committee Review)

BOARD MEMBER TRAVEL - (No Written Material)

Board member travel reports have been filed with the Clerk of the Boards, and copies are available upon request.

CLOSED SESSION -- (No Written Material)

Gilchrist/3459

CONFERENCE WITH LEGAL COUNSEL - EXISTING LITIGATION

It is necessary for the Board to recess to closed session pursuant to Government Code sections 54956.9(a) and 54956.9(d)(1) to confer with its counsel regarding pending litigation which has been initiated formally and to which the South Coast AQMD is a party. The actions are:

- In the Matter of South Coast Air Quality Management District v. Southern California Gas Company, Aliso
 <u>Canyon Storage Facility</u>, South Coast AQMD Hearing Board Case No. 137-76 (Order for Abatement); <u>People</u>
 of the State of California, ex rel South Coast Air Quality Management District v. Southern California Gas
 <u>Company</u>, Los Angeles Superior Court Case No. BC608322; Judicial Council Coordinated Proceeding
 No.4861;
- South Coast Air Quality Management District, et al. v. EPA, United States Court of Appeals, D.C. Circuit, Case No. 19-1241 (consolidated with <u>Union of Concerned Scientists v. NHTSA</u>, No. 19-1230);
- South Coast Air Quality Management District, et al. v. NHTSA, EPA, et al., United States Court of Appeals, D.C. Circuit, Filed May 28, 2020;
- <u>Natural Resources Defense Council, et al. v. City of Los Angeles, et al.</u>, San Diego Superior Court, Case No. 37-2021-00023385-CU-TT-CTL (China Shipping Case) (transferred from Los Angeles Superior Court, Case No. 20STCP02985); Fourth District Court of Appeal, Division One, No. D080902;
- <u>California Trucking Association v. South Coast Air Quality Management District; the Governing Board of the South Coast Air Quality Management District; and Does 1 through 25, inclusive, U.S. District Court for the Central District of California, Case No. 2:21-cv-06341;</u>
- In the Matter of South Coast Air Quality Management District v. Baker Commodities, South Coast AQMD
 Hearing Board Case No. 6223-1 (Order for Abatement); Baker Commodities, Inc. v. South Coast Air Quality
 Management District Hearing Board; South Coast Air Quality Management District; South Coast Air Quality
 Management District Hearing Board Members: Cynthia Verdugo-Peralta, Robert Pearman, Micah Ali, and
 Allan Bernstein, DPM MBA, in their official capacities only: and 100 Does and Roes, Los Angeles County
 Superior Court, Case No. 22STCP03597;
- South Coast Air Quality Management District v. EPA, U.S. District Court for the Central District of California, Case No. 2:23-cv-02646; and

• East Yard Communities for Environmental Justice, et al. v. South Coast Air Quality Management District, the Governing Board of the South Coast Air Quality Management District, the California Air Resources Board, and Does 1 through 25, Inclusive, U.S. District Court for the Central District of California, Case No. 2:23-cv-06682.

CONFERENCE WITH LEGAL COUNSEL - INITIATING LITIGATION

It is also necessary for the Board to recess to closed session pursuant to Government Code section 54956.9(a) and 54956.9(d)(4) to consider initiation of litigation (three cases).

- Center for Biological Diversity and Center for Environmental Health v. Michael S. Regan, in his official capacity
 as Administrator, United States Environmental Protection Agency, U.S. District Court for the Northern District
 of California, Case No. 4:23-cv-00148 (PM 2.5);
- <u>Western States Trucking Association, Inc. v. EPA, et al.,</u> Unites States Court of Appeals, D.C. Circuit, Case No. 23-1143; and
- Legislature of the State of California, et al. v. Weber (Hiltachk), Supreme Court of California Case No. S81977.

CONFERENCE WITH LEGAL COUNSEL – ANTICIPATED LITIGATION

Also, it is necessary for the Board to recess to closed session pursuant to Government Code section 54956.9(d)(2) to confer with its counsel because there is a significant exposure to litigation against the South Coast AQMD (two cases).

CONFERENCE WITH LABOR NEGOTIATORS

It is also necessary to recess to closed session pursuant to Government Code section 54957.6 to confer with labor negotiators:

- Agency Designated Representative: A. John Olvera, Deputy Executive Officer Administrative & Human Resources:
- Employee Organization(s): Teamsters Local 911, and South Coast AQMD Professional Employees Association; and
- Unrepresented Employees: Executive Officer, General Counsel, Designated Deputies, and Management and Confidential employees.

ADJOURNMENT

PUBLIC COMMENTS

Members of the public are afforded an opportunity to speak on any agenda item before consideration of that item. Persons wishing to speak may do so in person or remotely via Zoom or telephone. To provide public comments via a Desktop/Laptop or Smartphone, click on the "Raise Hand" at the bottom of the screen, or if participating via Dial-in/Telephone Press *9. This will signal to the host that you would like to provide a public comment and you will be added to the list.

All agendas are posted at South Coast AQMD Headquarters, 21865 Copley Drive, Diamond Bar, California, and website, http://www.aqmd.gov/home/news-events/meeting-agendas-minutes, at least 72 hours in advance of the meeting. At the beginning of the agenda, an opportunity is also provided for the public to speak on any subject within the South Coast AQMD's authority. Speakers may be limited to a total of three (3) minutes for the entirety of the Consent Calendar plus Board Calendar, and three (3) minutes or less for each of the other agenda items.

Note that on items listed on the Consent Calendar and the balance of the agenda any motion, including action, can be taken (consideration is not limited to listed recommended actions). Additional matters can be added and action taken by two-thirds vote, or in the case of an emergency, by a majority vote. Matters raised under the Public Comment Period may not be acted upon at that meeting other than as provided above.

Written comments will be accepted by the Board and made part of the record. Individuals who wish to submit written or electronic comments must submit such comments to the Clerk of the Board, South Coast AQMD, 21865 Copley Drive, Diamond Bar, CA 91765-4178, (909) 396-2500, or to cob@aqmd.gov, on or before 5:00 p.m. on the Tuesday prior to the Board meeting.

ACRONYMS

AQ-SPEC = Air Quality Sensor Performance

Evaluation Center

AQIP = Air Quality Investment Program

AQMP = Air Quality Management Plan

AVR = Average Vehicle Ridership

BACT = Best Available Control Technology

BARCT = Best Available Retrofit Control Technology

Cal/EPA = California Environmental Protection Agency

CARB = California Air Resources Board

CEMS = Continuous Emissions Monitoring Systems

CEC = California Energy Commission

CEQA = California Environmental Quality Act

CE-CERT =College of Engineering-Center for Environmental

Research and Technology

CNG = Compressed Natural Gas

CO = Carbon Monoxide

DOE = Department of Energy

EV = Electric Vehicle

EV/BEV = Electric Vehicle/Battery Electric Vehicle

FY = Fiscal Year

GHG = Greenhouse Gas

HRA = Health Risk Assessment

LEV = Low Emission Vehicle

LNG = Liquefied Natural Gas

MATES = Multiple Air Toxics Exposure Study

MOU = Memorandum of Understanding

MSERCs = Mobile Source Emission Reduction Credits

MSRC = Mobile Source (Air Pollution Reduction) Review

Committee

NATTS =National Air Toxics Trends Station
NESHAPS = National Emission Standards for

Hazardous Air Pollutants

NGV = Natural Gas Vehicle

NOx = Oxides of Nitrogen

NSPS = New Source Performance Standards

NSR = New Source Review

OEHHA = Office of Environmental Health Hazard

Assessment

PAMS = Photochemical Assessment Monitoring

Stations

PEV = Plug-In Electric Vehicle

PHEV = Plug-In Hybrid Electric Vehicle

PM10 = Particulate Matter ≤ 10 microns

PM2.5 = Particulate Matter ≤ 2.5 microns

RECLAIM=Regional Clean Air Incentives Market

RFP = Request for Proposals

RFQ = Request for Quotations

RFQQ=Request for Qualifications and Quotations

SCAG = Southern California Association of Governments

SIP = State Implementation Plan

SOx = Oxides of Sulfur

SOON = Surplus Off-Road Opt-In for NOx

SULEV = Super Ultra Low Emission Vehicle

TCM = Transportation Control Measure

ULEV = Ultra Low Emission Vehicle

U.S. EPA = United States Environmental Protection

Agency

VOC = Volatile Organic Compound

ZEV = Zero Emission Vehicle

INSTRUCTIONS FOR ELECTRONIC PARTICIPATION

Instructions for Participating in a Virtual Meeting as an Attendee

As an attendee, you will have the opportunity to virtually raise your hand and provide public comment.

Before joining the call, please silence your other communication devices such as your cell or desk phone. This will prevent any feedback or interruptions during the meeting.

For language interpretation:

Click the interpretation Globe icon at the bottom of the screen

Select the language you want to hear (either English or Spanish)

Click "Mute Original Audio" if you hear both languages at the same time.

Para interpretación de idiomas:

Haga clic en el icono de interpretación el globo terráqueo en la parte inferior de la pantalla

Seleccione el idioma que desea escuchar (inglés o español)

Haga clic en "Silenciar audio original" si escucha ambos idiomas al mismo tiempo.

Please note: During the meeting, all participants will be placed on Mute by the host. You will not be able to mute or unmute your lines manually.

After each agenda item, the Chair will announce public comment.

Speakers may be limited to a total of 3 minutes for the entirety of the consent calendar plus board calendar, and three minutes or less for each of the other agenda items.

A countdown timer will be displayed on the screen for each public comment.

If interpretation is needed, more time will be allotted.

Directions to provide public comment on ZOOM from a DESKTOP/LAPTOP or SMARTPHONE:

Click on the "Raise Hand" feature at the bottom of the screen.

This will signal to the host that you would like to provide a public comment and you will be added to the list.

Directions to provide public comment via TELEPHONE:

Dial *9 on your keypad to signal that you would like to comment.

Directions for Spanish Language TELEPHONE line only:

- The call in number is the same (+1 669 900 6833)
- The meeting ID number is 928-3000-3925
- If you would like to make public comment, please dial *9 on your keypad to signal that you would like to comment.

Instrucciones para la línea de TELÉFONO en español únicamente:

- El número de llamada es el mismo (+1 669900 6833 o +1 93209559643)
- El número de identificación de la reunión es 928-3000-3925
- Si desea hacer un comentario público, marque *9 en su teclado para indicar que desea comentar.



BOARD MEETING DATE: January 5, 2024 AGENDA NO. 1

MINUTES: Governing Board Monthly Meeting

SYNOPSIS: Attached are the Minutes of the December 1, 2023

Board Meeting.

RECOMMENDED ACTION:

Approve the December 1, 2023 Board Meeting Minutes.

Faye Thomas Clerk of the Boards

FRIDAY, DECEMBER 1, 2023

Notice having been duly given, the regular meeting of the South Coast Air Quality Management District Board was conducted in a hybrid format (in person and remotely via videoconferencing and telephone). Members present:

Senator Vanessa Delgado (Ret.), Chair Senate Rules Committee Appointee

Councilmember Michael A. Cacciotti, Vice Chair Cities of Los Angeles County – Eastern Region

Mayor Patricia Lock Dawson Cities of Riverside County

Supervisor Curt Hagman County of San Bernardino

Gideon Kracov Governor's Appointee

Mayor Larry McCallon
Cities of San Bernardino County

Supervisor Holly J. Mitchell County of Los Angeles

Veronica Padilla-Campos Speaker of the Assembly Appointee

Supervisor V. Manuel Perez (Left the meeting at 9:40 a.m.) County of Riverside

Councilmember Nithya Raman City of Los Angeles

Councilmember Carlos Rodriguez
Cities of Orange County

Councilmember José Luis Solache Cities of Los Angeles County – Western Region

Absent: Supervisor Andrew Do County of Orange

For additional details of the Governing Board Meeting, please refer to the recording of the Webcast at: Live Webcast (aqmd.gov)

CALL TO ORDER: Chair Delgado called the meeting to order at 9:07 a.m.

- Pledge of Allegiance: Led by Board Member Padilla-Campos
- Roll Call

Councilmember Rodriguez arrived at 9:12 a.m. and Board Member Padilla-Campos arrived at 9:13 a.m.

Opening Comments

Vice Chair Cacciotti shared photos of recent meetings and events he attended: tour of a terminal at the Port of Long Beach; meetings with Steris and Bizfed; a community meeting in Rialto; and an electric leaf blower demonstration at a Boy Scout troop meeting.

Councilmember Solache acknowledged the South Coast AQMD Teamsters Local 911 members who were in the auditorium.

Mayor Lock Dawson announced that the City of Riverside finalized an agreement with the all-electric autonomous shuttle company Ohmio to move its international headquarters to Riverside and produce vehicles there.

Supervisor Perez acknowledged the Teamsters Local 911 members. The Teamsters had reached out to his office to request a meeting and he was looking forward to having a conversation with them. He also commented on the population and business growth of east Riverside County and emphasized the importance of balancing economic benefits with public health concerns.

Wayne Nastri, Executive Officer, reported an impasse in the MOU negotiations with the railroads because staff would not agree to a condition imposed by one of the railroads; therefore, staff has pivoted back to the Indirect Source Rule. He announced that nominations are open for the 34th Annual Clean Air Awards, which will be held on April 5, 2024 at the Pacific Palms Hotel. He also reported that the only Board committee meetings being held this month are the Climate Change Committee and Investment Oversight Committee.

Chair Delgado remarked that she and Vice Chair Cacciotti had been elected to serve in their respective leadership positions effective February 2023 to fill unexpired terms (ending January 15, 2024). The current elections were being held for a two-year term.

• Election of Chair for Term January 2024 – January 2026

The floor was opened for nominations.

COUNCILMEMBER SOLACHE NOMINATED THE CURRENT CHAIR, VANESSA DELGADO, AND COUNCILMEMBER CACCIOTTI SECONDED THE NOMINATION.

There being no further nominations and no objections, the nominations were closed.

THE BOARD VOTED UNANIMOUSLY TO RE-ELECT SENTOR (RET.) DELGADO AS CHAIR FOR THE TERM JANUARY 2024 THROUGH JANUARY 2026.

Election of Vice Chair for Term January 2024 – January 2026

The floor was opened for nominations.

MAYOR LOCK DAWSON NOMINATED THE CURRENT VICE CHAIR, MICHAEL A. CACCIOTTI AND COUNCILMEMBER SOLACHE SECONDED THE NOMINATION.

There being no further nominations and no objections, the nominations were closed.

THE BOARD VOTED UNANIMOUSLY TO RE-ELECT COUNCILMEMBER CACCIOTTI AS VICE CHAIR FOR THE TERM JANUARY 2024 THROUGH JANUARY 2026.

<u>PUBLIC COMMENT PERIOD</u> – (Public Comment on Non-Agenda Items, Pursuant to Government Code Section 54954.3)

The Public Comment Period on Non-Agenda Items was opened. The following individuals addressed the Board.

The following South Coast AQMD employees, and Teamsters Local 911 and South Coast AQMD Professional Employees Association (SC-PEA) representatives commented on the ongoing labor negotiations and expressed their concerns regarding salaries, benefits, the high turnover rate, workload, and work-life balance for represented employees. They highlighted their commitment to the agency's mission and urged the Board to support their efforts for salary adjustments that reflect competitive compensation. For additional details, please refer to the Webcast at 21:05.

South Coast AQMD Employees on behalf of Teamsters 911

Viviana Mena Robert Mena Jessie Conway William Brill Jennifer Nesslar Sandra Garcia
Jacqueline Drainville
Vander Ferrer-Le
Arely Gil Rojas
Gina Lombardo
Aiden Thorp
Ray Whitmer, Teamsters 911 Representative

South Coast AQMD Employees on behalf of SC-PEA

Tris Carpenter, Labor Union Consultant to SC-PEA
Bettina Burleigh Sanchez
Wilton Mui
Gurpreet Mattu
Andrew Burris
Arieo Soltani
Vincent Mota
Brian Vlaisch

Former South Coast AQMD Employees

Randy Lam
Caleb Phillips
David Herman

(Supervisor Perez left the meeting at approximately 9:40 a.m.)

Kory Griggs, Indoor Weather Heating, Air & Refrigeration, Inc., commented on the ultra-low NOx furnaces required by South Coast AQMD's Rule 1111 - Reduction of NOx Emissions from Natural-Gas-Fired, Fan-Type Central Furnaces. He emphasized the need for staff to enforce Rule 1111 and ensure that compliant furnaces are being installed in high-altitude communities. (Written Comments Submitted) For additional details, please refer to the Webcast at 1:04:30.

Board Member Kracov inquired about enforcement concerns and requested that staff look into how compliant units are functioning in high-altitude areas. Mr. Nastri acknowledged that there is an active ongoing investigation regarding this matter and NOV's have been issued. For additional details, please refer to the Webcast at 1:06:24.

Jerry Desmond, Cemetery and Mortuary Association of California, expressed concerns that cemeteries remain unable to purchase new crematories compliant furnaces that meet the NOx limits established in the May 2022 amendments to Rule 1147 – NOx Reductions from Miscellaneous Sources. For additional details, please refer to the Webcast at 1:08:31.

Mr. Nastri acknowledged that staff is aware of the situation and will continue to work with the trade association. Board Member Kracov extended an invitation for Mr. Desmond to call his office with any follow-up issues.

Mariam Moore, Sun Valley Park resident (Written Comments Submitted) Hector Gonzalez, Sun Valley Park resident

Commented on complaints filed by residents over the last three years regarding dust, air pollution, odors, and noise from a recycling plant and other industries in the Sun Valley Park neighborhood. For additional details, please refer to the Webcast at 1:13:09 and 1:21:11.

Board Member Padilla-Campos commented on the need to address the issues In Sun Valley and ensure the community's concerns are heard. In response to Chair Delgado and Board Member Padilla-Campos, Mr. Nastri acknowledged there are some challenges in the complaint process and committed to conduct more outreach in that community. For additional details, please refer to the Webcast at 1:22:14.

Paola Vargas, East Yard Communities for Environmental Justice (EYCEJ), thanked staff for the recent decision to not move forward with the railyard MOU. She was hopeful that the recent decision will produce robust ISRs for new and existing railyards and discourage the Port MOU from moving forward. For additional details, please refer to the Webcast at 1:23:20.

Duncan McKee, Avocado Heights resident, asked whether the Board had been briefed on Quemetco's permit applications for a throughput increase and for hazardous waste disposal. He commented on the high cancer burden rate in communities located near Quemetco and the need to improve community engagement and coordination between DTSC and South Coast AQMD. For additional details, please refer to the Webcast at 1:24:53.

There being no further requests to speak, the Public Comment Period on non-agenda items was closed.

<u>Written Comment Letters Submitted Regarding Rule 1111 – Reduction of NOx Emissions from Natural-Gas-Fired, Fan-Type Central Furnaces</u>

- Sean Gagen, Green Comfort
- Dan Seeley's Heating and Air Conditioning
- Jacob Straffin, Cantrell's Heating and Air Conditioning

CONSENT AND BOARD CALENDAR

<u>Items 1 and 2 – Action Items/No Fiscal Impact</u>

- 1. Approve Minutes of November 3, 2023 Board Meeting
- 2. Set Public Hearing January 5, 2024 to Consider Adoption of and/or Amendments to South Coast AQMD Rules and Regulations:

Determine That Proposed Amended Rule 1180 – Fenceline and Community Air Monitoring for Petroleum Refineries and Related Facilities and Proposed Rule 1180.1 – Fenceline and Community Air Monitoring for Other Refineries Are Exempt from CEQA; Amend Rule 1180, Adopt Rule 1180.1, and Amend the Rule 1180 and Rule 1180.1 Fenceline Air Monitoring Plan Guidelines

<u>Items 3 through 8 – Budget/Fiscal Impact</u>

- 3. Appropriate Funds, Issue Solicitation and Purchase Orders to Meet Operational Needs for Rule 1180 Community Air Monitoring Program
- Transfer and Appropriate Funds, Issue Solicitations and Purchase Orders for MATES VI
- 5. Issue Program Announcement and Execute Agreements for Zero-Emission Infrastructure Projects
- Establish Special Revenue Fund, Recognize Revenue, Execute Contracts, and Reimburse General Fund to Demonstrate Fuel Cell Locomotive and Deploy Heavy-Duty Truck Charging and Fueling Infrastructure
- 7. Transfer and Appropriate Funds and Execute Sole Source Contract to Upgrade Fire Life Safety System at Headquarters Building
- 8. Appoint Medical Member to Hearing Board and Appoint Alternate Medical Member to Hearing Board

<u>Items 9 through 16 – Information Only/Receive and File</u>

- 9. Legislative, Public Affairs and Media Report
- 10. Report to Legislature and CARB on South Coast AQMD's Regulatory Activities for Calendar Year 2022
- 11. Hearing Board Report
- 12. Civil Filings and Civil Penalties Report
- 13. Intergovernmental Review of Environmental Documents and CEQA Lead Agency Projects
- 14. Rule and Control Measure Forecast
- 15. 2023 Annual Progress Report for AB 617 Community Emission Reductions Plans
- 16. Status Report on Major Ongoing and Upcoming Projects for Information Management

Items 17 through 23 - Reports for Committees and CARB

- 17. Administrative Committee
- 18. Legislative Committee
- 19. Mobile Source Committee
- 20. Stationary Source Committee
- 21. Technology Committee
- 22. Mobile Source Air Pollution Reduction Review Committee
- 23. California Air Resources Board Monthly Report
- 24. <u>Items Deferred from Consent and Board Calendar</u>
 There were no items pulled.

Disclosures

Mayor McCallon reported that he had no financial interest in Agenda Item No. 6 but is required to identify for the record that he is the Chair of the MSRC, which is involved in this item.

Supervisor Hagman reported that he had no financial interest in Agenda Item No. 6 but is required to identify for the record that he is a member of the MSRC, which is involved in this item.

Board Member Kracov reported that he had no financial interest in Agenda Item No. 5 but is required to identify for the record that he is a Board Member for CARB, which is involved in this item.

The public comment period was opened for Agenda Item Nos. 1 through 23 and the following individuals addressed the Board.

Dawny'All Heydari, Pacific Environment (Written Comments Submitted/No. 14)

Fernando Gaytan, Earthjustice (Written Comments Submitted/No. 14)

Cristhian Tapia-Delgado, Pacific Environment and Long Beach resident

Laura Cortez, EYCEJ and Los Angeles resident

Cindy Donis, EYCEJ (Written Comments Submitted/No. 2)

Dori Chandler, Coalition for Clean Air

Lisa Lesparta, EYCEJ

Jan Victor Andasan, EYCEJ (Written Comments Submitted/No. 2)

Diego Mayen, Healthy Active Streets and EYCEJ

These speakers addressed Agenda Item Nos. 2, 5, and 14. For additional details, please refer to the <u>Webcast</u> beginning at 1:29:10. Comments include the following:

Agenda Item No. 2

- Expressed support for the Fenceline Monitoring Rule
- Disappointed that an exemption for refineries classified as having low emissions was added to PAR 1180 at the last minute; and requested that the exemption be removed from the draft proposal scheduled for release on December 5, 2023

Agenda Item No. 5

- Expressed appreciation for funding being allocated to solicit zero-emission infrastructure projects and that a portion of the funds will be set aside for projects that reduce emissions in low-income and disproportionately impacted areas
- Emphasized the need to consider only green hydrogen for funding Agenda Item No. 14
- Commended the decision to pivot to rulemaking for railyards
- Urged for the Railyards and Ports ISR to be moved to early 2024 on the rulemaking calendar

Ranji George, a member of the public, commented on Agenda Item Nos. 4 and 5. He highlighted the funding disparities for hydrogen technology over the last 20 years and urged that more funds be allocated for these technologies. He questioned whether the staff decision to transfer funds from the Clean Fuels Program Fund to support the MATES VI program is appropriate. 1:37:05

Melanie Cohn, Biocom California - Comments moved under the public comment period for Agenda Item No. 25. For additional details, please refer to the Webcast at 1:48:50.

There being no further requests to speak, the public comment period was closed for Agenda Item Nos. 1 through 23.

Written Comment Letter Submitted Regarding Agenda Item No. 2 – Set Public Hearing for PAR 1180

 One letter signed by the following organizations: Oscar Espino-Padron, Earthjustice; Cindy Donis and Jan Victor Andasan, East Yard Communities for Environmental Justice

<u>Written Comment Letter Submitted Regarding Agenda Item No. 5 – Issue Program Announcement and Execute Agreements for Zero-Emission Infrastructure Projects</u>

Adrian Martinez, Earthjustice

Written Comment Letter Submitted Regarding Agenda Item No. 14 – Rule Forecast Report

One letter signed by the following organizations: Fernando Gaytan, Earthjustice;
 Ana Gonzalez, Center for Community Action and Environmental Justice; Sylvia Betancourt, Long Beach Alliance for Children with Asthma; Dawny'all Heydari,
 Pacific Environment; Kathleen Woodfield, San Pedro & Peninsula Homeowners Coalition; Yassi Kavezade, Sierra Club; and Theral Golden, West Long Beach Association

Vice Chair Cacciotti expressed support for Agenda Item No. 5 and requested that staff provide notice of the program announcement to the California Asian & Pacific Islander (API) Legislative Caucus. For additional details, please refer to the Webcast at 1:50:35.

Board Action (Items 1-23)

MOVED BY KRACOV TO APPROVE AGENDA ITEMS 1 THROUGH 23 AS RECOMMENDED AND RECEIVE AND FILE THE COMMITTEES, MSRC, AND CARB REPORTS.

THE MOTION PASSED BY THE FOLLOWING VOTE:

AYES: Cacciotti, Lock Dawson, Delgado, Hagman, Kracov, McCallon, Mitchell, Padilla-Campos, Raman, Rodriguez, and Solache

NOES: None ABSTAIN: None

ABSENT: Do and Perez

PUBLIC HEARING

25. Determine That Proposed Amended Rule 1405 – Control of Ethylene Oxide Emissions from Sterilization and Related Operations, Is Exempt from CEQA; and Amend Rule 1405

Mike Krause, Assistant Deputy Executive Officer, Planning, Rule Development and Implementation, gave the staff presentation.

Supervisor Hagman inquired about the curtailment provision and commented that if implementation costs are too high, operators may opt to move operations outside of South Coast AQMD's jurisdiction. For additional details, please refer to the Webcast at 2:14:10.

Vice Chair Cacciotti inquired about the process to determine whether elevated EtO emission levels are coming from the facility and not from other sources. For additional details, please refer to the <u>Webcast</u> at 2:17:07.

Dr. Jason Low, Deputy Executive Officer/Monitoring and Analysis, explained that staff reviews air monitoring data and other available information to confirm that the EtO emissions are attributed to the facility before curtailment provisions being triggered. For additional details, please refer to the Webcast at 2:19:04.

Supervisor Mitchell and Councilmember Raman expressed support for the staff proposal and commended the extensive rulemaking process that resulted in consensus on a number of concerns. For additional details, please refer to the <u>Webcast</u> at 2:20:22

The public comment period was opened for Agenda Item No. 25 and the following individuals addressed the Board. For additional details, please refer to the Webcast beginning at 2:22:58.

Joe Hower, Sterigenics consultant Kevin Wagner, Sterigenics Sam Chung, California Life Sciences Darbi Gottlieb, AdvaMed

Thanked staff for including changes to PAR 1405 to address certain concerns; however, they continue to be concerned with:

- Averaging time for the negative pressure requirements for the Permanent Total Enclosure, particularly during high wind events
- Use of fenceline monitoring for compliance and enforcement
- Impact of unintended consequences to the medical device supply chain

Chris Chavez, Coalition for Clean Air Jane Williams, California Communities Against Toxics

- Expressed support for the staff proposal in its current form
- Continues to be concerned about EtO emissions from warehouses
- Emphasized the need to control warehouse emissions in the future
- Urged to move towards safer alternatives for EtO

Melanie Cohn, Biocom California, questioned the technical accuracy of fenceline monitoring data. For additional details, please refer to the <u>Webcast</u> at 1:48:50.

Mark Abramowitz, Community Environmental Services, expressed support for Ms. Jane Williams' comments and commented that increasing the averaging time is a weakening of the rule and appreciates the additional provisions for warehouses and monitoring requirements. For additional details, please refer to the <u>Webcast</u> at 2:35:18.

Felipe Aguirre, Maywood resident, expressed support for the adoption of PAR 1405 and highlighted the proximity of Sterigenics Vernon facility to Maywood Elementary School. He requested additional testing and fenceline monitoring to regulate warehouses. For additional details, please refer to the Webcast at 2:37:07.

There being no further requests to speak, the public comment period was closed for Agenda Item No. 25.

 Written Comment Letter Submitted by: Rubina Suwol, California Safe Schools (Received after hearing was closed.)

Mayor McCallon thanked staff for their hard work and working with stakeholders. He asked staff to address the request to change the wind speed threshold from 20 to 15 miles an hour and other industry concerns. For additional details, please refer to the Webcast at 2:38:11.

Jason Aspell, Deputy Executive Officer, Engineering and Permitting, explained that an exemption for high winds at 15 miles per hour would equate to exempting operators from the Permanent Total Enclosure requirements about 5 percent of the time based on weather data in the Los Angeles Basin. An exemption for high winds at 20 miles per hour is a more appropriate allowance for the proposed amended rule. For additional details, please refer to the <u>Webcast</u> at 2:40:00.

Mayor McCallon recognized that the extensive rulemaking process for PAR 1405 has resulted in a rule that industry can comply with and that will provide emission reductions. He urged fellow Board Members to support the proposed amendments. For additional details, please refer to the Webcast at 2:44:33.

Councilmember Rodriguez asked for clarification about the interim measure to monitor fenceline EtO levels near the sterilization facility until the permanent CEMS or SCEMS (Continuous or Semi-Continuous Monitoring Systems) is in place. For additional details, please refer to the <u>Webcast</u> at 2:45:10.

Mr. Nastri explained that once the CEMS has been fully commissioned, and approved by staff then the fenceline monitoring can be removed. There is a 60-day period, to demonstrate that the CEMS and fenceline data are in alignment before the fenceline monitors are removed.

Councilmember Rodriguez commented on the socioeconomic report and confirmed that the total compliance cost for all affected facilities across the region is a little over \$4 million. He also highlighted that 50 plus jobs will be lost and emphasized the need to be sensitive to jobs being lost and unintended consequences. For additional details, please refer to the Webcast at 2:51:25.

Councilmember Solache expressed support for PAR 1405 and thanked his colleagues for allowing the additional time that was needed in this rulemaking process to address concerns and come up with solutions for everyone. For additional details, please refer to the Webcast at 2:53:43.

Supervisor Hagman expressed support for the proposal and commented on testimony regarding concerns with the implementation of PAR 1405 and Rule 1111. He emphasized the need to develop a process to periodically measure the performance of regulations that would consider the impact of the rule; whether changes to technology, science or the market have affected the rule; whether the intended goals have been achieved; and whether adjustments to the rule are needed. Chair Delgado agreed and inquired about a process to assess the implementation of PAR 1405. For additional details, please refer to the Webcast at 2:54:56.

Mr. Nastri committed to reporting back to the Stationary Source Committee within the year and bring any recommendations back to the Board. For additional details, please refer to the <u>Webcast</u> at 2:56:24.

Board Member Padilla-Campos expressed appreciation to staff for working with all parties to protect public health and to also ensure that industry can comply with the rule requirements. For additional details, please refer to the <u>Webcast</u> at 3:01:27.

Supervisor Mitchell expressed support for the recommendation to have adopted rules and regulations go back to the committee of origin for status updates. For additional details, please refer to the <u>Webcast</u> at 3:03:33.

MOVED BY MCCALLON, SECONDED BY MITCHELL TO APPROVE AGENDA ITEM NO. 25 AS RECOMMENDED TO ADOPT RESOLUTION NO. 23-24:

- 1. DETERMINING THAT PROPOSED AMENDED RULE 1405 CONTROL OF ETHYLENE OXIDE EMISSIONS FROM STERILIZATION AND RELATED OPERATIONS IS EXEMPT FROM THE REQUIREMENTS OF THE CALIFORNIA ENVIRONMENTAL QUALITY ACT; AND
- 2. AMENDING RULE 1405 CONTROL OF ETHYLENE OXIDE EMISSIONS FROM STERILIZATION AND RELATED OPERATIONS

THE MOTION PASSED BY THE FOLLOWING VOTE:

AYES: Cacciotti, Lock Dawson, Delgado, Hagman,

Kracov, McCallon, Mitchell, Padilla-Campos,

Raman, Rodriguez, and Solache

NOES: None ABSTAIN: None

ABSENT: Do and Perez

CLOSED SESSION

The Board recessed to closed session at 12:05 p.m., pursuant to Government Code sections:

54956.9(a) and 54956.9(d)(1) to confer regarding pending litigation
 South Coast Air Quality Management District v. EPA, U.S. District Court for the Central District of California, Case No. 2:23-cv-02646: and

East Yard Communities for Environmental Justice, et al. v. South Coast Air Quality Management District, the Governing Board of the South Coast Air Quality Management District, the California Air Resources Board, and Does 1 through 25, Inclusive, U.S. District Court for the Central District of California, Case No. 2:23-cv-06682.

54957.6 to confer with labor negotiators

Agency Designated Representative: A. John Olvera, Deputy Executive Officer – Administrative & Human Resources:

- Employee Organization(s): Teamsters Local 911, and South Coast AQMD Professional Employees Association; and
- Unrepresented Employees: Designated Deputies and Management and Confidential employees.

Following closed session, Bayron Gilchrist, General Counsel, announced that a report of any reportable actions taken in closed session will be filed with the Clerk of the Boards.

ADJOURNMENT

There being no further business, the meeting was adjourned by General Counsel Bayron Gilchrist at 12:53 p.m.

The foregoing is a true statement of the proceedings held by the South Coast Air Quality Management District Board on December 1, 2023.

Respectfully Submitted,

Faye Thomas Clerk of the Boards

Date Mi	nutes Approved:		_	
	Vanessa Delgado, Chai	ir	_	

ACRONYMS

AQMP = Air Quality Management Plan
CARB = California Air Resources Board
CEQA = California Environmental Quality Act
DTSC = Department of Toxic Substances Control
EtO = Ethylene Oxide
FY = Fiscal Year
ISR = Indirect Source Rule
MOU = Memorandum of Understanding
MSRC = Mobile Source Air Pollution Reduction Review Committee

PAR = Proposed Amended Rule



BOARD MEETING DATE: January 5, 2024 AGENDA NO. 2

PROPOSAL:

Set Public Hearing February 2, 2024 to Consider Adoption of and/or Amendments to South Coast AQMD Rules and Regulations:

Determine That Proposed Amended Rule 461.1 - Gasoline Transfer and Dispensing for Mobile Fueling Operations Is Exempt from CEQA; and Amend Rule 461.1

Rule 461.1 applies to an owner or operator of a Mobile Fueler that conducts retail or non-retail gasoline dispensing operations. Proposed Amended Rule 461.1 will clarify that aviation gasoline is exempt from the provisions of the rule aligning with the original intent and applicability. The proposed amendment will also remove outdated rule language. This action is to adopt the Resolution: 1) Determining that Proposed Amended Rule 461.1 – Gasoline Transfer and Dispensing for Mobile Fueling Operations, is exempt from the requirements of the California Environmental Quality Act; and 2) Amending Rule 461.1 – Gasoline Transfer and Dispensing for Mobile Fueling Operations. (Reviewed: Stationary Source Committee, November 17, 2023)

The complete text of the proposed amended rule, staff report, and other supporting documents will be available from the South Coast AQMD's Public Information Center at (909) 396-2001, or Mr. Derrick Alatorre – Deputy Executive Officer/Public Advisor, South Coast AQMD, 21865 Copley Drive, Diamond Bar, CA 91765, (909) 396-2432, dalatorre@aqmd.gov and on the Internet (www.aqmd.gov) as of January January 2, 2024.

RECOMMENDED ACTION:

Set public hearing February 2, 2024 to determine that Proposed Amended Rule 461.1 - Gasoline Transfer and Dispensing for Mobile Fueling Operations is exempt from CEQA; and Amend Rule 461.1.

Wayne Nastri Executive Officer



BOARD MEETING DATE: January 5, 2024 AGENDA NO. 3

PROPOSAL: Establish List of Prequalified Counsel to Represent and Advise

South Coast AQMD Hearing Board

SYNOPSIS: On August 4, 2023, an RFP was issued to prequalify outside

counsel having expertise in the California Environmental Quality Act, South Coast AQMD rules, administrative law and related issues for the South Coast AQMD Hearing Board. This action is to establish a list of prequalified counsel to represent the South Coast

AQMD Hearing Board.

COMMITTEE: No Committee Review

RECOMMENDED ACTION S:

- 1. Approve the firm Strumwasser & Woocher LLP as a prequalified law firm having expertise in the above-referenced areas to provide representation and advice as required by the South Coast AQMD Hearing Board; and
- 2. Authorize the Executive Officer to execute a contract with Strumwasser & Woocher LLP to provide representation to the Hearing Board as the need arises for a total not to exceed \$25,000 annually for up to December 31, 2027.

Wayne Nastri Executive Officer

SN:abs

Background

On August 4, 2023, the Executive Officer approved issuance of an RFP for an amount up to \$25,000 for the South Coast AQMD Hearing Board to solicit proposals from outside legal counsel to represent and advise the South Coast AQMD Hearing Board. The South Coast AQMD Hearing Board at times requires outside legal counsel and specialized expertise on a variety of legal matters including potential litigation. Establishing prequalified counsel ensures that the South Coast AQMD Hearing Board can quickly access counsel for representation as needed.

Outreach

In accordance with South Coast AQMD's Procurement Policy and Procedure, a public notice advertising the RFP and inviting bids was published in the Los Angeles Times, the Orange County Register, the San Bernardino Sun, and Riverside County's Press Enterprise newspapers to leverage the most cost-effective method of outreach to the South Coast Basin. Also, potential bidders were notified by sending notification to various individual law firms and bar associations.

Additionally, potential bidders may have been notified utilizing South Coast AQMD's own electronic listing of certified minority vendors. Notice of the RFP has been emailed to the Black and Latino Legislative Caucuses and various minority chambers of commerce and business associations and placed on South Coast AQMD's website (http://www.aqmd.gov).

Evaluation

One bid response was received from the outside legal counsel that currently represents the Hearing Board. The proposal was evaluated and found to meet the requirement criteria.

Proposal

Strumwasser and Woocher LLP has previously provided legal counsel for the South Coast AQMD Hearing Board and is familiar with the Hearing Board process and procedures and South Coast AQMD rules. Staff recommends to prequalify Strumwasser & Woocher LLP for legal counseling advice and representation for the Hearing Board for \$25,000 per year, valid from January 5, 2024 through December 31, 2027.

Resource Impacts

The recommended total annual budget for fiscal year 2024 is \$25,000 for outside legal counsel for the South Coast AQMD Hearing Board. Selection may also be made for occasional assignments in subject areas of the firms' expertise that do not involve litigation.



BOARD MEETING DATE: January 5, 2024 AGENDA NO. 4

REPORT: Legislative, Public Affairs and Media Report

SYNOPSIS: This report highlights the November 2023 outreach activities of the

Legislative, Public Affairs and Media Office, which includes Major

Events, Community Events/Public Meetings, Environmental

Justice Update, Speakers Bureau/Visitor Services, Communications Center, Public Information Center, Small Business Assistance, Media Relations, and Outreach to Community Groups and Federal,

State and Local Governments.

COMMITTEE: No Committee Review

RECOMMENDED ACTION:

Receive and file.

Wayne Nastri Executive Officer

EJH:cb:mc:bel

BACKGROUND

This report summarizes the activities of the Legislative, Public Affairs and Media Office for November. The report includes Major Events, Community Events/Public Meetings, Environmental Justice (EJ) Update, Speakers Bureau/Visitor Services, Communications Center, Public Information Center, Small Business Assistance, Media Relations, and Outreach to Community Groups and Governments.

MAJOR EVENTS (HOSTED AND SPONSORED)

Each year, staff engage in hosting and sponsoring several major events throughout South Coast AQMD's four-county jurisdiction to promote, educate, and provide important information to the public regarding reducing air pollution, protecting public health, and improving air quality while minimizing economic impacts.

COMMUNITY EVENTS/PUBLIC MEETINGS

Staff engaged with residents and stakeholders of diverse communities to provide information about the agency, incentive programs, and ways individuals can help reduce air pollution through events and meetings sponsored by South Coast AQMD or in partnership with others. Attendees typically receive information regarding the following:

- Tips on reducing their exposure to smog and its negative health effects;
- How to file a complaint;
- Clean air technologies and their deployment;
- Invitations to or notices of conferences, seminars, workshops, and other public events;
- South Coast AQMD incentive programs;
- Funding/grant opportunities by South Coast AQMD and partner agencies;
- Ways to participate in South Coast AQMD's rules and policy development; and
- Assistance in resolving air pollution-related problems.

Staff attended and/or provided information and updates at the following November events and meetings:

Gateway Cities Council of Governments

On November 1, staff participated in the Gateway Cities Council of Governments Board of Directors meeting. Staff presented on U.S. EPA's Climate Pollution Reduction Grant (CPRG) program.

Orange County Business Council

On November 3, staff attended the Orange County Business Council's Government Affairs Committee meeting to provide updates on the Check Before You Burn program, South Coast AQMD's mobile phone app, compliance assistance training, and Clean Air Awards nominations.

Healthy Jurupa Valley

On November 7, staff participated in the Healthy Jurupa Valley collaborative meeting to provide updates on the Check Before You Burn and residential incentive programs.

South Bay Association of Chambers of Commerce

On November 7, staff provided updates at the South Bay Association of Chambers of Commerce meeting on the Check Before You Burn program, compliance assistance training and shared the latest issue of South Coast AQMD's Advisor newsletter.

South Pasadena Chamber of Commerce

On November 8, staff attended the South Pasadena Chamber of Commerce's Legislative Affairs Committee meeting to provide updates on Voucher Incentive Program funding and the Check Before You Burn program.

Santa Ana Chamber of Commerce

On November 14, staff participated in the Santa Ana Chamber of Commerce's Government Affairs Committee meeting. Staff presented on how to submit air quality complaints through 1-800-CUT-SMOG, online or using South Coast AQMD's mobile phone app.

Harbor Association of Industry and Commerce

On November 16, staff attended the Harbor Association of Industry and Commerce's Government Affairs Committee meeting to provide updates on compliance assistance training and the 34th Annual Clean Air Awards nomination process.

San Gabriel Valley Council of Governments

On November 16, staff participated in the San Gabriel Valley Council of Governments Board meeting to announce the upcoming CPRG workshop, current Communities in Charge funding by California Energy Commission for EV charging infrastructure, and the 34th Annual Clean Air Awards nominations.

South Bay Cities Council of Governments

On November 16, staff attended the South Bay Cities Council of Governments' Board of Directors meeting and presented on the 34th Annual Clean Air Awards nominations process and the latest issue of South Coast AQMD's Advisor newsletter.

Greater Riverside Chamber of Commerce

On November 17, staff attended the Greater Riverside Chamber of Commerce's Government Affairs Committee meeting to provide information on Check Before You Burn program, the 34th Annual Clean Air Awards nominations and compliance assistance training.

ENVIRONMENTAL JUSTICE (EJ) UPDATE

The following are key EJ-related activities in which staff participated during November. These events and meetings involve communities affected disproportionately from adverse air quality impacts.

CARB Environmental Justice Advisory Committee

On November 9, staff participated in CARB's Environmental Justice Advisory Committee meeting. The meeting agenda focused on CARB programs to reduce greenhouse gas emissions such as Cap-and-Trade, Low Carbon Fuel Standard, and others.

Environmental Justice Advisory Group

The fourth quarterly Environmental Justice Advisory Group meeting was held on November 16. The agenda included an overview on U.S. EPA's CPRG program and an update on Rule 2305: Warehouse Actions and Investments to Reduce Emissions (WAIRE).

SPEAKERS BUREAU/VISITOR SERVICES

South Coast AQMD regularly receives requests for staff to speak on air quality-related issues from a wide variety of organizations, such as trade associations, chambers of commerce, community-based groups, schools, hospitals, and health-based organizations. South Coast AQMD also hosts visitors from around the world who meet with staff on a wide range of air quality issues.

On November 7 and 8, the Taiwan Ministry of Environment met with South Coast AQMD staff, which included a tour of the lab and headquarters. Agenda topics included permitting, AB 617 and air monitoring, air toxics and stationary source regulations, air quality forecasting, Multiple Air Toxics Emission Study, AB 2588 Toxics Hotspots program, and clean air technology research and development projects.

COMMUNICATION CENTER STATISTICS

The Communication Center handles calls on South Coast AQMD's main line, 1-800-CUT-SMOG®, the Spanish line, and after-hours calls to those lines. Total calls received in the month of November are summarized below:

Calls to South Coast AQMD's Main Line and	2074
1-800-CUT-SMOG®	
Calls to South Coast AQMD's Spanish Line	16
Cans to South Coust 11Q111B is Spainish Eme	10

PUBLIC INFORMATION CENTER STATISTICS

The Public Information Center (PIC) handles phone calls and assists individuals who walk in for general information. Email advisories provide information on upcoming meetings and events, program announcements and alerts on time-sensitive issues. Information for the month of November is summarized below:

Calls Received by PIC	32
Calls to Automated System	189
Total Calls	221
Visitor Transactions	133
Email Advisories Sent	33667

SMALL BUSINESS ASSISTANCE

South Coast AQMD notifies local businesses of proposed regulations so they can participate in the agency's rule development process. South Coast AQMD works with other agencies and governments to identify efficient, cost-effective ways to reduce air pollution and shares that information broadly. Staff provided personalized assistance to small businesses over the telephone, at South Coast AQMD headquarters and via virtual on-site consultation, as summarized below for November.

- Provided permit application assistance to 165 companies, and
- Processed 105 Air Quality Permit Checklists.

Types of businesses assisted:

Architecture Firms Gas Stations Retail Facilities

Auto Body Shops Manufacturing Facilities Schools
Construction Firms Other Businesses Warehouses

Engineering Firms Restaurants

MEDIA RELATIONS

The Media Office handles all South Coast AQMD outreach and communications with television, radio, newspapers and all other publications, and media operations. The November report is listed below:

Major Media Interactions	192
Press Releases	16
News Carousel	2

Major Media Topics:

- **Tustin Hangar Fire:** KNX, Voice of OC, The Los Angeles Times, KCAL, ABC7, KCRW, OC Register, LAist, NBC4, KTLA, Chapman University, and others requested information on the Tustin Hangar Fire. Reporters were referred to the Incident Management Team.
- Railroad Memorandum of Understanding (MOU): A freelance reporter inquired about the proposed MOU with railroads. Responses were provided.
- **Highland Fire:** KVCR requested information on the Highland Fire and its impacts on air quality. Response was provided.
- I-10 Fire: The Los Angeles Times and Boyle Heights Beat requested information on South Coast AQMD's response to the fire that affected the I-10 freeway. Responses were provided.
- **Federal Air Quality Standards:** Cal Matters requested information on federal air quality standards that South Coast AQMD is required to meet. Responses were provided.

- **Boyle Heights Air Quality:** California State University, Los Angeles' University Times Community News requested information on air quality in Boyle Heights. Working on a response.
- Chiquita Canyon Landfill (CCL): The Signal requested documents on the ongoing investigation at CCL. Referred reporter to file a Public Records Request.
- Ports and Railroad Indirect Source Rule (ISR): Journal of Commerce requested information on the timing for both the Ports and Railroads ISRs. Response was provided.
- WAIRE: Southern California News Group requested information on WAIRE enforcement and inquired if the rule is part of the State Implementation Plan. Response was provided.
- **Exide:** PBS requested information on past air quality efforts at Exide. Responses were provided.
- **Ports ISR:** Provided off-the-record information on efforts related to the Ports ISR to The Los Angeles Times, Associated Press, and Southern California News Group.
- Check Before You Burn Season (11/1): Pitched local media outlets regarding this year's start of the Check Before You Burn season.
- Wildfire Smoke Advisory (11/2): Pitched local media outlets resulting in media coverage.
- Windblown Dust Advisory (11/6-7, 11/20): Pitched local media outlets resulting in media coverage.
- Tustin Fire Smoke Advisory (11/7): Pitched local media outlets resulting in media coverage.
- Tustin Hangar Asbestos and CCL Notice of Violation Press Releases (11/8, 11/17): Pitched releases to local media outlets resulting in coverage.

News Releases:

- Check Before You Burn Season Begins November 1, 2023 (English and Spanish): Informed the public on start of Check Before You Burn season.
- South Coast AQMD Issues a Smoke Advisory Due to the Canyon Fire November 2, 2023 (English and Spanish): Informed the public about smoke caused by the Canyon Fire.
- South Coast AQMD Issues a Windblown Dust Advisory for the Coachella Valley and San Gorgonio Pass November 6, 2023 (English and Spanish): Informed the public about elevated particulate matter (PM10).
- South Coast AQMD Issues a Windblown Dust Advisory for the Jurupa Valley and Riverside areas of Riverside County November 7, 2023 (English and Spanish): Informed the public about elevated PM10.
- South Coast AQMD Issues a Smoke Advisory for a Hangar Fire at the former Tustin Air Base November 7, 2023 (English and Spanish): Informed the public about smoke due to a fire at the former Tustin Air Base.

- Debris from Tustin Air Base Hangar Fire Shows Presence of Asbestos November 8, 2023 (English and Spanish): Informed public about presence of asbestos related to the Tustin hangar fire.
- South Coast AQMD Issues Violations to Chiquita Canyon Landfill for Failure to Maintain Leachate Collection System November 17, 2023 (English and Spanish): Informed public of a Notice of Violation issued to landfill.
- South Coast AQMD Issues a Windblown Dust Advisory for the Long Beach area, the Inland Empire and Orange County November 20, 2023 (English and Spanish): Informed the public about elevated PM10.

Social Media Posts:

- <u>Hangar Fire (Tustin) Smoke Advisory (11/7)</u>: 31,574 Twitter Impressions --RT by @OCFireAuthority, @SupervisorFoley, @AirResources
- <u>AQ Forecast (11/12):</u> 6,896 Twitter Impressions --RT by @AIRNow, @ NWSSanDiego
- AQ Forecast (11/22): 1,523 Twitter Impressions --RT by @AIRNow, @LAFDtalk, @805weather

News Carousel:

- "VIP Funding available for replacing older, higher-polluting heavy-duty trucks in small fleets with newer, lower-emission models" Linked to VIP webpage.
- "Nominations are Open for the 34th Annual Clean Air Awards Submit a clean air hero today!" Linked to Clean Air Awards nominations webpage.

OUTREACH TO COMMUNITY GROUPS AND FEDERAL, STATE AND LOCAL GOVERNMENTS

Communication was conducted in November with elected officials and/or staff from the following state and federal offices:

- U.S. Senator Laphonza Butler
- U.S. Senator Alex Padilla
- Representative Pete Aguilar
- Representative Nanette Barragán
- Representative Ken Calvert
- Representative Lou Correa
- Representative Mike Garcia
- Representative Robert Garcia
- Representative Young Kim
- Representative Mike Levin
- Representative Jay Obernolte
- Representative Katie Porter

- Representative Raul Ruiz
- Representative Linda Sanchez
- Representative Michelle Steel
- Representative Mark Takano
- Senator David Min
- Assemblymember Laura Friedman
- Assemblymember Cottie Petrie-Norris
- Assemblymember Sharon Quirk-Silva
- Assemblymember James Ramos
- Assemblymember Luz Rivas
- Assemblymember Miguel Santiago

Outreach was conducted in November to communicate with elected officials or staff from the following cities:

Agoura Hills El Segundo Maywood Alhambra Fontana Menifee Anaheim Fullerton Mission Viejo Arcadia Gardena Monrovia Artesia Glendale Montclair Azusa Glendora Montebello **Baldwin Park Grand Terrace** Monterey Park Banning Hawaiian Gardens Moreno Valley

Beaumont Hawthorne Murrieta

Bell Hemet Newport Beach

Bell Gardens Hermosa Beach Norco Bellflower Hidden Hills Norwalk Beverly Hills Highland Ontario Big Bear Lake **Huntington Park** Orange Bradbury Indian Wells Palm Desert Brea Indio Palm Springs Buena Park Industry **Paramount** Burbank Inglewood Pasadena Calabasas Irvine Perris Pico Rivera Calimesa Irwindale Placentia Canyon Lake Jurupa Valley La Cañada Flintridge Carson Pomona

Cathedral City

Cerritos

La Habra

La Habra

Heights

Rancho Cucamonga

Rancho Mirage

Rancho Palos Verdes

Chino Hills La Palma Redlands

Claremont La Puente Redondo Beach

CoachellaLa QuintaRialtoColtonLa VerneRiversideCommerceLake ElsinoreRolling Hills

Compton Lake Forest Rolling Hills Estates

Corona Lakewood Rosemead Covina Lawndale San Bernardino Loma Linda San Dimas Cudahy Lomita San Fernando Culver City **Desert Hot Springs** San Gabriel Long Beach San Jacinto Diamond Bar Los Alamitos Los Angeles San Marino Downey Duarte Lynwood Santa Ana Eastvale Malibu Santa Clarita El Monte Manhattan Beach Santa Fe Springs Santa MonicaStantonWest CovinaSeal BeachTemeculaWest HollywoodSierra MadreTemple CityWestlake Village

Signal HillTorranceWhittierSouth El MonteUplandWildomarSouth GateVernonYorba LindaSouth PasadenaWalnutYucaipa

Staff represented South Coast AQMD in November and/or provided updates or a presentation to the following governmental agencies and business organizations:

Alhambra Chamber of Commerce

Anaheim Chamber of Commerce

Azusa Chamber of Commerce

Baldwin Park Chamber of Commerce

Banning Chamber of Commerce

Burbank Chamber of Commerce

California Air Resources Board

California Department of Transportation

Claremont Chamber of Commerce

Covina Chamber of Commerce

Duarte Chamber of Commerce

East Valley Association of Realtors

El Monte/South El Monte Chamber of Commerce

Foothill Transit

Gateway Cities Council of Governments

Glendale Chamber of Commerce

Gold Line Foothill Extension Construction Authority

Greater Monterey Park Chamber of Commerce

Greater Riverside Chambers of Commerce

Greater West Covina Business Association

Harbor Association of Industry and Commerce

Industry Business Council

Inland Action

La Canada Flintridge Chamber of Commerce and Community Association

La Verne Chamber of Commerce

League of California Cities

Long Beach Area Chamber of Commerce

Los Angeles Area Chamber of Commerce

Los Angeles County Sanitation Districts

METRO

Metropolitan Water District of Southern California

National Park Service

Omnitrans

Orange County Transportation Authority

Pasadena Chamber of Commerce

Pomona Chamber of Commerce

Rosemead Chamber of Commerce

San Bernardino County Transportation Authority

San Dimas Chamber of Commerce

San Fernando Chamber of Commerce

San Fernando Valley Council of Governments

San Gabriel Chamber of Commerce

San Gabriel Valley Council of Governments

San Gabriel Valley Economic Partnership

San Gabriel Valley Mosquito & Vector Control

San Marino Chamber of Commerce

Santa Ana Chamber of Commerce

Santa Clarita Chamber of Commerce

Sierra Madre Chamber of Commerce

South Pasadena Chamber of Commerce

Southern California Association of Governments

South Bay Cities Council of Governments

Southern California Edison

Taiwan Ministry of Environment

Temple City Chamber of Commerce

Torrance Chamber of Commerce

In November, staff represented South Coast AQMD and/or provided updates or a presentation to the following community and educational groups and organizations:

California State University, San Bernardino

Clean Air Coalition of N. Whittier & Avocado Heights

Clean Power Alliance

Discovery Cube, Los Angeles

The Energy Coalition

League of Women Voters, San Gabriel Valley

Move LA

Pasadena City College

Rancho Santiago Community College District

Rialto Unified School District

San Bernardino Valley College

San Gabriel Mountains Community Collaborative

San Gabriel and Lower Los Angeles Rivers Mountains Conservancy

South Pasadena Troop 342

Sustainable Claremont

Trust for Public Land

University of California, Riverside

Whittier Area Environmental Coalition



BOARD MEETING DATE: January 5, 2024 AGENDA NO. 5

REPORT: Hearing Board Report

SYNOPSIS: This reports the actions taken by the Hearing Board during the

period of November 1 through November 31, 2023.

COMMITTEE: No Committee Review

RECOMMENDED ACTION:

Receive and file.

Cynthia Verdugo-Peralta Hearing Board Chair

ft

Attached are the following two summaries: November 2023 Hearing Board Cases, and Rules From Which Variances and Orders for Abatement Were Requested in 2023. An index of South Coast AQMD Rules is also attached.

There were no appeals filed during the period of November 1 to November 31, 2023.

Report of November 2023 Hearing Board Cases

Case Name and Case No. (South Coast AQMD Attorney)	Rules	Reason for Petition/Hearing	South Coast AQMD Position/Hearing Board Action	Type and Length of Variance or Order	Excess Emissions
Verizon Wireless Case No. 6139-7 (Consent Calendar)	203(b)	During a routine visit petitioner discovered, an issue w/the router communicating alarms for the facility, causing the generator to run intermittently until it ran out of fuel.	Not Opposed/Granted	RV granted commencing 11/2/23 and continuing through 12/31/23, the FCD.	NOx: 0.7 lb/hr CO: 0.17 lb/hr VOC: 0.02 lb/hr PM: 0.03 lb/hr
County of San Bernardino – Fleet Management Case No. 6070-11 (Consent Calendar)	203(b)	Southern California Edison outages caused loss of power resulting in the ICE to run beyond their annually allotted 200 hours.	Not Opposed/Granted	SV granted commencing 11/16/23 and continuing through 12/31/23.	NOx: 1.5 g/bhp-hr CO: 2.0 g/bhp-hr RHC: 1.5 g/bhp-hr
3. Shadow Wolf Energy, LLC Case No. 6244-1 (Consent Calendar)	203(b) 218.1 2004(f)(1) 2012(c)(2)(B) 3002(c)(1)	Petitioner will be unable to perform RATA test on turbine #2, by 09/30/23, due to blade problems, causing them to be out of compliance.	Not Opposed/Granted	RV granted commencing 11/16/23 and continuing through 6/1/24, the FCD.	None
4. Torrance Refining Company Case No. 6060-18 (Consent Calendar)	203(b) 2004(f)(1) 3002(c)(1)	Requesting change to Variance and AOC Cond. 7, due to unexpected transport delay of necessary replacement equipment for Flare 65F-3 maintenance.	Not Opposed/Granted	Modification of a variance granted to modify Condition No. 7 of the SV & AOC granted on 9/19/23, to extend the Flare 65F-3 maintenance work to a consecutive 34-day period between 10/16/23 and 11/20/23.	None

Case Name and Case No. (South Coast AQMD Attorney)	Rules	Reason for Petition/Hearing	South Coast AQMD Position/Hearing Board Action	Type and Length of Variance or Order	Excess Emissions
5. Torrance Refining Company Case No. 6060-18 (S.Hanizavareh)	202(a) 203(b) 2004(f)(1) 2011 2012 3002(c)(1)	Requesting change to Variance and AOC Cond. 7, due to unexpected transport delay of necessary replacement equipment for Flare 65F-3 maintenance.	Not Opposed/Granted	Ex Parte EV and AOC granted commencing 11/30/23 and continuing through 12/30/23.	None

Acronyms
AOC: Alternative Operating Condition
CO: Carbon Monoxide

EV: Emergency Variance
FCCU: Fluid Catalytic Cracking Unit
FCD: Final Compliance Date
ICE: Internal Combustion Engine
NOx: Oxides of Nitrogen
PM: Particulate Matter

RATA: Relative Accuracy Test Audit RHC: Reactive Hydrocarbons RV: Regular Variance

SV: Short Variance

VOC: Volatile Organic Compound

Dulas	Rules from which Variances and Orders for Abatement were Requested in 2023												
Rules	Jan	Feb	Mar	April	May	June	July	Aug	Sept	Oct	Nov	Dec	Total Actions
202(a) 202(c)								1			1		1
203(b)	2	7	16	4	7	9	4	9	6	5	5		74
204	2		10	-	,	3	7	3	1	3	3		1
218(b)(2)			1			2							3
218.1			•							1	1		2
218.1(b)(4)(C)			1			2					l		3
401(b)(1)								2					2
401(b)(1)	1					1	1	2	1				4
407(a)							•	1	·				1
415(f)				1				1					1
415(g)				1									1
431.1(c)(2)				!	3								3
431.1(t)(1)(A)					2								2
461(e)(2)(A)(i)				1									1
461(e)(6)(C)										1			1
463(c)									4				1
463(c)(2)(B)		1							1				1
464(b)(1)(A)		1			1								1
464(b)(2)					1								1
464(b)(3)					1								1
1100					1				1				1
1100(e)(2)(A)	1	2							1				3
	1	2	2										2
1100(e)(2)(B)			1										1
1100(e)(3)(A)			1										
1110.2		1					4		1				2
1128							1						1
1146									1				1
1146(c)(1)			1				1						2
1146(c)(1)(l)			1										1
1146(c)(1)(J)	1	2	2				4						3
1146(e)(1) 1147			2				1						3
1148.1(d)(8)							•		1				1

Rules from which Variances and Orders for Abatement were Requested in 2023													
Rules	Jan	Feb	Mar	April	May	June	July	Aug	Sept	Oct	Nov	Dec	Total Actions
1150.1						1		1					2
1173(d)(1)(B)									1				1
1176(e)(1)					1								1
1176(e)(2)					1								1
1178(d)(3)(D)		1											1
1196					1								1
1196(d)									1				1
1196(d)(1)						1	1	1					3
1196(e)									1				1
1196(f)(8)(a)								1					1
1196(f)(10)								1					1
1303(a)(1)									1				1
1303(b)(1)						1		1					2
1302(b)(2)						1		1	1				3
1430(h)(14)								2					2
1470(c)(2)(C)(i)								1					1
1470(c)(4)A)	1						1						2
2004									1				1
2004(b)								1					1
2004(f)(1)		4	3	1	1	2	1	6	2	1	3		24
2005								1					1
2006								1					1
2011											1		1
2012									1		1		2
2012(c)(2)(B)										1	1		2
2012(d)(1)(a)(ii)								1					1
2012(d)(2)		1											1
3002(c)(1)		5	3	1	4	5	1	6	2	1	3		31
CA H&S Code 41700							1		1				2
CA H&S Code 41701								2					2

SOUTH COAST AQMD RULES AND REGULATIONS INDEX FOR 2023 HEARING BOARD CASES AS OF NOVEMBER 31, 2023

REGULATION II - PERMITS

Rule 202	Temporary Permit to Operate
Rule 203	Permit to Operate
Rule 218	Continuous Emission Monitoring
Rule 218.1	Continuous Emission Monitoring Performance Specifications

REGULATION IV - PROHIBITIONS

Rule 401	Visible Emissions
Rule 402	Nuisance
Rule 407	Liquid and Gaseous Air Contaminants
Rule 415	Odors from Rendering Facilities
Rule 431.1	Sulfur Content of Gaseous Fuels
Rule 461	Gasoline Transfer and Dispensing
Rule 463	Organic Liquid Storage
Rule 464	Wastewater Separators

REGULATION XI - TOXICS AND OTHER NON-CRITERIA POLLUTANTS

Rule 1100	Implementation Schedule for NOx Facilities
Rule 1110.2	Emissions from Gaseous- and Liquid-Fueled Engines
Rule 1128	Paper, Fabric, and Film Coating Operations
Rule 1146	Emissions of Oxides of Nitrogen from Industrial, Institutional and Commercial Boilers, Steam Generators,
	and Process Heaters
Rule 1147	NOx Reductions from Miscellaneous Sources
Rule 1150.1	Control of Gaseous Emissions from Municipal Solid Waste Landfills
Rule 1176	VOC Emissions from Wastewater Systems
Rule 1178	Further Reductions of VOC Emissions from Storage Tanks at Petroleum Facilities
Rule 1196	Clean On-Road Heavy-Duty Public Fleet Vehicles

REGULATION XIII – NEW SOURCE REVIEW

Rule 1303 Requirements

REGULATION XIV - TOXICS AND OTHER NON-CRITERIA POLLUTANTS

Rule 1470 Requirements for Stationary Diesel-Fueled Internal Combustion and Other Compression Ignition Engines

REGULATION XX - REGIONAL CLEAN AIR INCENTIVES MARKET (RECLAIM)

Rule 2004	Requirements
Rule 2005	New Source Review for RECLAIM
Rule 2006	Permits
Rule 2011	Requirements for Monitoring, Reporting, and Recordkeeping for Oxides of Sulfur (SOx) Emissions
Rule 2012	Requirements for Monitoring, Reporting, and Recordkeeping for Oxides of Nitrogen (NOx) Emissions

REGULATION XXX – TITLE V PERMITS

3002 - Requirements

CALIFORNIA HEALTH AND SAFETY CODE

§41700 Prohibited Discharges §41701 Restricted Discharges



BOARD MEETING DATE: January 5, 2024 AGENDA NO. 6

REPORT: Civil Filing and Civil Penalties Report

SYNOPSIS: This report summarizes monthly penalties and legal actions filed

by the General Counsel's Office from November 1 through November 30, 2023. An Index of South Coast AQMD Rules is

attached with the penalty report.

COMMITTEE: No Committee Review

RECOMMENDED ACTION:

Receive and file.

Bayron T. Gilchrist General Counsel

BTG:cr

Civil Filings

Violations 17

1. Barry Shy, et al.

County of Los Angeles Superior Court – Civil

Case No.: 23STCV28334; Filed 11.17.23 (EC)

NOV Nos.: P68881, P68874, P68880, P68873, P73568, P68875,

P68879, P62473, P62466, P62461, P62469, P62464, P62471, P62465, P62472, P62463, and P62470

P62471, P62465, P62472, P62463, and P62470

R. 203 – Permit to Operate

California Health and Safety Code § 42402

17 Violations

Attachments

November 2023 Penalty Report Index of South Coast AQMD Rules and Regulations

SOUTH COAST AIR QUALITY MANAGEMENT DISTRICT

General Counsel's Office

Settlement Penalty Report <u>Total Penalties</u>

Civil Settlement: \$395,773.00 Hearing Board Settlement: \$4,000.00

MSPAP Settlement: \$67,204.00

Total Cash Settlements: \$466,977.00 Total SEP Value: \$478,125.00

Fiscal Year through 11/30/2023 Cash Total: \$2,121,454.28 Fiscal Year through 11/30/2023 SEP Value Only Total: \$628,125.00

Fac ID	Company Name	Rule Number	Settled Date	Init	Notice Nbrs	Total Settlement	
Civil							
23404	AXIS PETR CO, W. C.	203, 463, 1148.1, 1173	11/14/2023	RM	P66534, P66535, P74377	\$10,500.00	
3721	DART CONTAINER CORP OF CALIFORNIA	2004, 2012, 3002	11/17/2023	MR	P63812, P63815, P63829, P63842	\$9,500.00	
190126	DESCANSO GARDENS GUILD, INC.	402, 41700	11/08/2023	JL	P75968, P75969, P75970, P75971, P76531, P76532, P76534	\$14,000.00	
178844	DOWNFORCE	109, 203	11/16/2023	EC	P68598	\$800.00	
195762	EREWHON MARKET	1415.1	11/29/2023	JL	P70477	\$600.00	
3513	IRVINE RANCH WATER DISTRICT	3002	11/17/2023	JL	P65542, P74708, P74724	\$76,407.00	
194262	KB HOME (SPRINGBROOK ESTATES)	403	11/17/2023	JL	P64786	\$5,300.00	
164968	L.A.N. TESTING	221, 1166	11/07/2023	SP	P66026, P74820	\$4,000.00	
800170	LA CITY DWP HARBOR GENERATING STATION	2004, 2012, 3002	11/07/2023	DH	P70012, P70013, P73205	\$251,266.00	
161391	MARK COMPANY	403	11/17/2023	JL	P67585	\$2,600.00	
35189	NEWPORT BEACH CITY	203, 1148.1	11/01/2023	SH	P73344	\$6,500.00	
800168	PASADENA CITY, DWP	2004, 2012, 2012 Appendix A, 3002	11/09/2023	SH	P76062, P76065, P76085	\$4,000.00	
178706	SAN CRIS BODY SHOP	402, 41700	11/17/2023	JL	P63938	\$1,800.00	
193344	SFPP, L.P. (COLTON SOUTH)	462	11/16/2023	SH	P73358, P75653	\$3,000.00	
192257	SK ASSET MANAGEMENT, LLC	1403	11/02/2023	EC	P74301	\$500.00	
800338	SPECIALTY PAPER MILLS, INC.	2004	11/17/2023	EC	P65377, P67308, P69674, P72851	\$2,000.00	
192256	SUNG YONG & MI SOOK TRS FAMILY TRUST	1403	11/02/2023	CL	P70299	\$3,000.00	
Total Ci	Total Civil Settlements: \$395,773.00						
Hearing	Board						
112573	FREUND BAKING COMPANY	1153.1	11/08/2023	JL	6226-1	\$4,000.00	

Fac ID	Company Name	Rule Number	Settled Date	Init	Notice Nbrs	Total Settlement
Total He	earing Board Settlements: \$4,000.00					
MSPAP						
	AR OIL ARASH CORPORATION (RIVERSIDE SHELL)	461 203, 461	11/03/2023 11/03/2023	CL CL	P77710 P77706	\$459.00 \$1,305.00
173693	ARCADIA GAS AND MINI MART BERNARDS BUILDERS, INC. BOOMERS SPEEDZONE (LOS ANGELES)	203, 461 403 203, 461	11/03/2023 11/03/2023 11/17/2023	CL CL CL	P66034 P78601 P73238	\$927.00 \$2,042.00 \$2,697.00
154090	BRISTOL 76	461	11/17/2023	CL	P70493	\$1,161.00
169580	CIRCLE K STORES, INC. #2709454	461	11/17/2023	CL	P77726	\$971.00
169530	CIRCLE K STORES, INC. #2709472	461	11/03/2023	CL	P78762	\$1,021.00
178478	COPPER WASH, LLC	203, 461	11/03/2023	CL	P74830	\$2,342.00
156596 126529	DELAILLA, INC. EDWARD METZLER; DBA BP JOHN HAULING	461, 41960 201, 203, 403	11/03/2023 11/17/2023	CL CL	P74835 P75855, P75861	\$1,531.00 \$4,084.00
136173	E/M COATING SERVICES	3002	11/03/2023	CL	P67741	\$1,531.00
194343	EMD SPECIALTY MATERIALS, LLC	3002	11/28/2023	CL	P73929	\$4,718.00
5002	GATEWAYS HOSPITAL & MENTAL HEALTH CENTER	1415	11/03/2023	CL	P76526	\$510.00
186047	GLENDALE OIL, INC.	461	11/17/2023	VA	P78663	\$2,371.00
191140	HYPONEX CORPORATION	403	11/03/2023	CL	P75414	\$4,605.00
164081	IMURAYA USA, INC.	1146.1	11/17/2023	CL	P76411	\$4,605.00
177180	IRAN, INC. (WESTWOOD MOBIL)	203, 461	11/17/2023	CL	P74831	\$1,445.00
	JAGADISH PATEL BALDWIN OIL	461, 41960.2	11/17/2023	CL	P69893	\$1,171.00
195264 958	J&D TRANSPORTATION	403	11/03/2023	CL	P73700 P75973	\$3,108.00
	LAUSD (WOODROW WILSON HIGH)	203, 1146.1 203	11/03/2023	CL CL	P75975 P75701	\$4,605.00
	LBC IRWINDALE, LLC MAGIC CHEVRON	203 203, 461	11/03/2023 11/17/2023	CL	P75701 P77720	\$971.00 \$921.00
	POWELL CONSTRUCTORS, INC.	403	11/17/2023	CL	P76462	\$1,942.00
192013	R&J WELDING AND METAL FABRICATION	201, 203	11/03/2023	CL	P74678	\$1,942.00
150363	REBILT METALIZING, CO.	203	11/17/2023	CL	P75905	\$2,900.00
193693	SKM GROUP	461, 41960.2	11/17/2023	CL	P70488	\$1,173.00
180239	SNYDER VINE OWNER, LLC	1415	11/17/2023	CL	P76523	\$485.00
176679	STARLITE CLEANERS	201, 203	11/03/2023	CL	P62781	\$2,042.00
151862	TESORO (ARCO #68157)	461, 41960.2	11/03/2023	CL	P78691	\$1,302.00
187791	TRINIDAD FUEL, CO.	461, 41960.2	11/17/2023	CL	P70490	\$1,019.00
36046	V&G AUTO SERVICE CENTER	461, 41960.2	11/17/2023	CL	P69891	\$630.00
160537	WALPORT ENT., INC. (ED'S CHEVRON #2)	461	11/17/2023	VA	P69895	\$1,756.00
	·					
148620	WILSHIRE MOBILE	203, 461	11/17/2023	CL	P76923, P77702	\$1,991.00
	ZODIAC POOL SYSTEMS, LLC SPAP Settlements: \$67,204.00	203	11/03/2023	CL	P75423	\$921.00

SOUTH COAST AQMD'S RULES AND REGULATIONS INDEX NOVEMBER 2023 PENALTY REPORT

REGULATION I - GENERAL PROVISIONS

Rule 109 Recordkeeping for Volatile Organic Compound Emissions

REGULATION II - PERMITS

Rule 201 Permit to Construct Rule 203 Permit to Operate

Rule 221 Plans

REGULATION IV - PROHIBITIONS

Rule 402	Nuisance
Rule 403	Fugitive Dust - Pertains to solid particulate matter emitted from man-made activities
Rule 461	Gasoline Transfer and Dispensing
Rule 462	Organic Liquid Loading
Rule 463	Storage of Organic Liquids

REGULATION XI - SOURCE SPECIFIC STANDARDS

Rule 1146.1	Emissions of Oxides of Nitrogen from Small Industrial, Institutional, and Commercial Boilers, Steam Generators,
	and Process Heaters
Rule 1148.1	Oil and Gas Production Wells
Rule 1153.1	Emissions of Oxides of Nitrogen from Commercial Food Ovens
Rule 1166	Volatile Organic Compound Emissions from Decontamination of Soil
Rule 1173	Fugitive Emissions of Volatile Organic Compounds

REGULATION XIV - TOXICS

Rule 1403	Asbestos Emissions from Demolition/Renovation Activities
Rule 1415	Reduction of Refrigerant Emissions from Stationary Refrigeration and Air Conditioning Systems
Rule 1415.1	Reduction of Refrigerant Emissions from Stationary Refrigeration Systems

REGULATION XX - REGIONAL CLEAN AIR INCENTIVES MARKET (RECLAIM)

Rule 2004	Requirements (Amended 5/11/01)
Rule 2012	Requirements for Monitoring, Reporting, and Recordkeeping for Oxides of Nitrogen (NOx) Emissions
Rule 2012	
Appendix A	Protocol for Monitoring, Reporting, and Recordkeeping for Oxides of Nitrogen (NOx) Emissions

SOUTH COAST AQMD'S RULES AND REGULATIONS INDEX NOVEMBER 2023 PENALTY REPORT

REGULATION XXX-TITLE V PERMITS

Rule 3002 Requirements

CALIFORNIA HEALTH AND SAFETY CODE

41700 Prohibited Discharges

41960 Certification of Gasoline Vapor Recovery System

41960.2 Gasoline Vapor Recovery

42402 Violation of Emission Limitations – Civil Penalty



BOARD MEETING DATE: January 5, 2024 AGENDA NO. 7

REPORT: Intergovernmental Review of Environmental Documents and

CEQA Lead Agency Projects

SYNOPSIS: This report provides a listing of environmental documents prepared

by other public agencies seeking review by South Coast AQMD between November 1, 2023 and November 30, 2023, and proposed projects for which South Coast AQMD is acting as lead agency

pursuant to CEQA.

COMMITTEE: No Committee Review

RECOMMENDED AC TION:

Receive and file.

Wayne Nastri Executive Officer

SR:MK:MM:BR:SW:ET

Background

The California Environmental Quality Act (CEQA) Statute and Guidelines require public agencies, when acting in their lead agency role, to provide an opportunity for other public agencies and members of the public to review and comment on the analysis in environmental documents prepared for proposed projects. A lead agency is when a public agency has the greatest responsibility for supervising or approving a proposed project and is responsible for the preparation of the appropriate CEQA document.

Each month, South Coast AQMD receives environmental documents, which include CEQA documents, for proposed projects that could adversely affect air quality. South Coast AQMD fulfills its intergovernmental review responsibilities, in a manner that is consistent with the Board's 1997 Environmental Justice Guiding Principles and Environmental Justice Initiative #4, by reviewing and commenting on the adequacy of the air quality analysis in the environmental documents prepared by other lead agencies.

The status of these intergovernmental review activities is provided in this report in two sections: 1) Attachment A lists all of the environmental documents prepared by other public agencies seeking review by South Coast AQMD that were received during the reporting period; and 2) Attachment B lists the active projects for which South Coast AQMD has reviewed or is continuing to conduct a review of the environmental documents prepared by other public agencies. Further, as required by the Board's October 2002 Environmental Justice Program Enhancements for fiscal year (FY) 2002-03, each attachment includes notes for proposed projects which indicate when South Coast AQMD has been contacted regarding potential air quality-related environmental justice concerns. The attachments also identify for each proposed project, as applicable: 1) the dates of the public comment period and the public hearing date; 2) whether staff provided written comments to a lead agency and the location where the comment letter may be accessed on South Coast AQMD's website; and 3) whether staff testified at a hearing.

In addition, the South Coast AQMD will act as lead agency for a proposed project and prepare a CEQA document when: 1) air permits are needed; 2) potentially significant adverse impacts have been identified; and 3) the South Coast AQMD has primary discretionary authority over the approvals. Attachment C lists the proposed air permit projects for which South Coast AQMD is lead agency under CEQA.

Attachment A – Log of Environmental Documents Prepared by Other Public Agencies and Status of Review, and Attachment B – Log of Active Projects with Continued Review of Environmental Documents Prepared by Other Public Agencies

Attachment A contains a list of all environmental documents prepared by other public agencies seeking review by South Coast AQMD that were received pursuant to CEQA or other regulatory requirements. Attachment B provides a list of active projects, which were identified in previous months' reports, and which South Coast AQMD staff is continuing to evaluate or prepare comments relative to the environmental documents prepared by other public agencies. The following table provides statistics on the status of review¹ of environmental documents for the current reporting period for Attachments A and B combined²:

_

¹ The status of review reflects the date when this Board Letter was prepared. Therefore, Attachments A and B may not reflect the most recent upd ates.

² Copies of all comment letters sent to the lead agencies are available on South Coast AQMD's website at: http://www.aqmd.gov/home/regulations/ceqa/commenting-agency.

Statistics for Reporting Period from November 1, 2023 to Novem	ber 30, 2023
Attachment A: Environmental Documents Prepared by Other Public Agencies and Status of Review	57
Attachment B: Active Projects with Continued Review of Environmental Documents Prepared by Other Public Agencies (which were previously identified in the September 2023, and October 2023 reports)	18
Total Environmental Documents Listed in Attachments A & B	75
Comment letters sent	26
Environmental documents reviewed, but no comments were made	38
Environmental documents currently under going review	11

Staff focuses on reviewing and preparing comments on environmental documents prepared by other public agencies for proposed projects: 1) where South Coast AQMD is a responsible agency under CEQA (e.g., when air permits are required but another public agency is lead agency); 2) that may have significant adverse regional air quality impacts (e.g., special event centers, landfills, goods movement); 3) that may have localized or toxic air quality impacts (e.g., warehouse and distribution centers); 4) where environmental justice concerns have been raised; and 5) which a lead or responsible agency has specifically requested South Coast AQMD review.

If staff provided written comments to a lead agency, a hyperlink to the "South Coast AQMD Letter" is included in the "Project Description" column which corresponds to a notation is in the "Comment Status" column. In addition, if staff testified at a hearing for a proposed project, a notation is also included in the "Comment Status" column. Copies of all comment letters sent to lead agencies are available on South Coast AQMD's website at: http://www.aqmd.gov/home/regulations/ceqa/commenting-agency. Interested parties seeking information regarding the comment periods and scheduled public hearings for projects listed in Attachments A and B should contact the lead agencies for further details as these dates are occasionally modified.

In January 2006, the Board approved the Clean Port Initiative Workplan (Workplan). One action item of the Workplan was to prepare a monthly report describing CE QA documents for projects related to goods movement and to make full use of the process to ensure the air quality impacts of such projects are thoroughly mitigated. In accordance with this action item, Attachments A and B organize the environmental documents received according to the following categories: 1) goods movement projects; 2) schools; 3) landfills and wastewater projects; 4) airports; and 5) general land use projects. In response to the action item relative to mitigation, staff maintains a compilation of mitigation measures presented as a series of tables relative to off-road engines; on-road engines; harbor craft; ocean-going vessels; locomotives; fugitive dust;

and greenhouse gases which are available on South Coast AQMD's website at: http://www.aqmd.gov/home/regulations/ceqa/air-quality-analysis-handbook/mitigation-measures-and-control-efficiencies. Staff will continue compiling tables of mitigation measures for other emission sources such as ground support equipment.

Attachment C – Proposed Air Permit Projects for Which South Coast AQMD is CEQA Lead Agency

The CEQA lead agency is responsible for determining the type of environmental document to be prepared if a proposal requiring discretionary action is considered to be a "project" as defined by CEQA. South Coast AQMD periodically acts as lead agency for its air permit projects and the type of environmental document prepared may vary depending on the potential impacts. For example, an Environmental Impact Report (EIR) is prepared when there is substantial evidence that the project may have significant adverse effects on the environment. Similarly, a Negative Declaration (ND) or Mitigated Negative Declaration (MND) may be prepared if a proposed project will not generate significant adverse environmental impacts, or the impacts can be mitigated to less than significance. The ND and MND are types of CEQA documents which analyze the potential environmental impacts and describe the reasons why a significant adverse effect on the environment will not occur such that the preparation of an EIR is not required.

Attachment C of this report summarizes the proposed air permit projects for which South Coast AQMD is lead agency and is currently preparing or has prepared environmental documentation pursuant to CEQA. As noted in Attachment C, South Coast AQMD is lead agency for three air permit projects during November 2023.

Attachments

- A. Environmental Documents Prepared by Other Public Agencies and Status of Review
- B. Active Projects with Continued Review of Environmental Documents Prepared by Other Public Agencies
- C. Proposed Air Permit Projects for Which South Coast AQMD is CEQA Lead Agency

SOUTH COAST AQMD LOG-IN NUMBER	PROJECT DESCRIPTION	TYPE OF	LEAD AGENCY	COMMENT
PROJECT TITLE		DOC.		STATUS
Goods Movement LAC231115-06 APMT Pier 400 Crane Project (CDP No. 23-03)#	The project consists of considering a Coastal Development Permit for the APMT Pier 400 Crane Project. The project is located at 2500 Navy Way in San Pedro within the designated AB 617 Wilmington, Carson, West Long Beach community.	Other	Port of Los Angeles	Document reviewed - No comments sent
	Comment Period: 11/15/2023 - 11/29/2023 Public Hearing: 11/29/2023			
Warehouse & Distribution Centers	The project consists of constructing a 100,300 square foot warehouse, a 91,100 square foot	Notice of	City of Victorville	Document
ODP231122-09 Mojave Industrial Park Project	warehouse, and a 1,160,000 square foot warehouse on 81.1 acres. The project is located at the southeast corner of Cactus Road and Onyx Road.	Preparation		reviewed - No comments sent
Warehouse & Distribution Centers ORC231121-01	Comment Period: 11/17/2023- 12/13/2023 Public Hearing: 12/13/2023 The project consists of removing existing structures and constructing a 138,419 square foot warehouse. The project is located at 1500 S. Raymond Avenue near the northeast corner of South	Final Initial Study/Mitigated	City of Fullerton	Under review, may
1500 S. Raymond Avenue Industrial Project	Raymond Avenue and State Route 91. Reference ORC230927-07	Negative Declaration		submit comments
	Comment Period: N/A Public Hearing: N/A			
Warehouse & Distribution Centers RVC231108-01 Murrieta Road Warehouse	The project consists of constructing a 517,720 square foot warehouse, 409 automobile parking spaces, and 194 truck trailer parking spaces. The project is located near the northwest corner of McLaughlin Road and Murrieta Road.	Notice of Preparation	City of Menifee	Document reviewed - No comments sent
	Comment Period: 11/7/2023 - 12/7/2023 Public Hearing: 11/28/2023			

^{# =} Project has potential environmental justice concerns due to the nature and/or location of the project.

Disposition may change prior to Governing Board Meeting
 Documents received by the CEQA Intergovernmental Review program but not requiring review are not included in this report.

SOUTH COAST AQMD LOG-IN NUMBER	PROJECT DESCRIPTION	TYPE OF	LEAD AGENCY	COMMENT
PROJECT TITLE		DOC.		STATUS
Warehouse & Distribution Centers RVC231122-03 Distribution Park Commercial and Industrial Project	The project consists of subdividing two parcels into four to construct one hotel, two restaurants, and a 275,098 square foot warehouse with 8,000 square feet of office space and trailer parking. The project is located north of East Dawes Street, east of Painted Canyon Street, south of Ramona Expressway, and west of the Camper Resorts of America facility.	Notice of Preparation	City of Perris	Under review, may submit comments
	Comment Period: 11/17/2023 - 12/18/2023 Public Hearing: 12/6/2023			
Warehouse & Distribution Centers RVC231122-04 Waypoint Commerce Center Project	The project consists of constructing a 200,000 square foot warehouse on 9.2 acres and a 152,177 square foot warehouse on 6.98 acres. The project is located north of Mountain Avenue, south of Malbert Street, and west of Goetz Road.	Notice of Preparation	City of Perris	Under review, may submit comments
	Comment Period: 11/17/2023 - 12/18/2023 Public Hearing: 12/6/2023			
Warehouse & Distribution Centers RVC231122-11 The Orchard Logistics Center Project	The project consists of constructing a 610,000 square foot warehouse on 30.91 acres. The project is located at 38021 State Route 60 on the southeast corner of State Route 60 and Western Knolls Avenue. Reference RVC220726-06, RVC220628-04 and RVC220316-01 Staff previously provided comments on the Notice of Preparation for the project, which can be accessed at: https://www.aqmd.gov/docs/default-source/ceqa/comment-letters/2022/august/RVC220726-06.pdf .	Draft Environmental Impact Report	City of Beaumont	Under review, may submit comments
Warehouse & Distribution Centers SBC231101-09 Hardt and Brier Business Park Project	Comment Period: 11/14/2023 - 12/28/2023 Public Hearing: N/A The project consists of constructing five warehouses totaling 81,210 square feet. The project is located northwest of South Tippecanoe Avenue and East Brier Drive.	Notice of Intent to Adopt a Mitigated Negative Declaration	City of San Bernardino	Document reviewed - No comments sent
	Comment Period: 11/1/2023 - 11/20/2023 Public Hearing: 12/13/2023			

Key

= Project has potential environmental justice concerns due to the nature and/or location of the project.

- 1. Disposition may change prior to Governing Board Meeting
- 2. Documents received by the CEQA Intergovernmental Review program but not requiring review are not included in this report.

SOUTH COAST AQMD LOG-IN NUMBER	PROJECT DESCRIPTION	TYPE OF	LEAD AGENCY	COMMENT
PROJECT TITLE		DOC.		STATUS
Warehouse & Distribution Centers	The project consists of demolishing existing industrial buildings and improving a 334,776	Notice of	City of Rancho	Comment
SBC231101-17 Newcastle Arrow Route Project	warehouse. The project is located southeast of Arrow Route and Juneberry Drive at 12459 Arrow Route.	Preparation	Cucamonga	letter sent on 11/30/2023
	https://www.aqmd.gov/docs/default-source/ceqa/comment-letters/2023/november-2023/SBC231101-17.pdf			
	Comment Period: 11/1/2023 - 11/30/2023 Public Hearing: 11/14/2023			
Warehouse & Distribution Centers SBC231108-04 Arrow Commerce Center Project	The project consists of constructing five warehouses totaling 1,830,729 square feet, 922 automobile parking spaces, and 424 truck trailer parking spaces. The project is located near the southwest corner of Arrow Route and Juneberry Drive at 12451 Arrow Route.	Notice of Preparation	City of Rancho Cucamonga	Comment letter sent on 11/30/2023
	https://www.aqmd.gov/docs/default-source/ceqa/comment-letters/2023/november-2023/SBC231108-04.pdf Comment Period: 11/1/2023 - 11/30/2023 Public Hearing: 11/14/2023			
Warehouse & Distribution Centers SBC231108-05 Etiwanda Commerce Center Project	The project consists of constructing five warehouses totaling 1,214,131 square feet, 729 automobile parking spaces, and 211 truck trailer parking spaces. The project is located near the northwest corner of Etiwanda Avenue and Napa Street at 8996 Etiwanda Avenue.	Notice of Preparation	City of Rancho Cucamonga	Comment letter sent on 11/30/2023
	https://www.aqmd.gov/docs/default-source/ceqa/comment-letters/2023/november-2023/SBC231108-05.pdf Comment Period: 11/1/2023 - 11/30/2023 Public Hearing: 11/14/2023			
Industrial and Commercial	The project consists of developing a short-term truck and chassis parking facility and related site	Notice of	Port of Los Angeles	Document
LAC231101-01 The John S. Gibson Truck & Chassis Parking Lot Project#	improvements on 18.63 acres. The project is located at 1599 John S. Gibson Boulevard in San Pedro within the designated AB 617 Wilmington, Carson, West Long Beach community.	Preparation		reviewed - No comments sent
	Comment Period: 10/26/2023 - 12/11/2023 Public Hearing: N/A			

Key

= Project has potential environmental justice concerns due to the nature and/or location of the project.

- 1. Disposition may change prior to Governing Board Meeting
- 2. Documents received by the CEQA Intergovernmental Review program but not requiring review are not included in this report.

SOUTH COAST AQMD LOG-IN NUMBER	PROJECT DESCRIPTION		TYPE OF	LEAD AGENCY	COMMENT
PROJECT TITLE			DOC.		STATUS
Industrial and Commercial LAC231122-01 TVC 2050 Project	The project consists of demolishing 495,860 square feet of existing structures and constru 1,874,000 square feet of commercial uses and 20,000 square feet of retail uses on 25 acres project is located on the southeast corner of West Beverly Boulevard and North Fairfax A Wilshire. Reference LAC220715-02 and LAC210706-06 Staff previously provided comments on the Draft Environmental Impact Report for the province of the provided comments on the Draft Environmental Impact Report for the province of the provided comments of the provided commen	s. The avenue in	Final Environmental Impact Report	City of Los Angeles	Document reviewed - No comments sent
	Comment Period: N/A Public Hearing: N/A	A			
Industrial and Commercial LAC231122-14 Asphalt Plant No. 1 Phase 2 Project	The project consists of constructing a site to store and process recycled asphalt pavement. The project is located northeast of Harriet Street and East 25th Street at 2601 East 25th Street 25th Street East 25th Street East 25th Street 25		Notice of Intent to Adopt a Mitigated Negative Declaration	City of Los Angeles	Document reviewed - No comments sent
	Comment Period: 11/16/2023 - 12/15/2023 Public Hearing: N/A	A			
Industrial and Commercial RVC231121-02 Beaumont Pointe Specific Plan#	The project consists of constructing 4,995,000 square feet of industrial uses, 246,000 square for commercial uses, a 90,000 square foot hotel with 125 rooms, and 263.5 acres of open s 539.9 acres. The project is located on the northwest corner of State Route 60 and Fourth S Reference RVC230111-05, RVC221201-08, RVC211112-01, RVC210901-01, RVC2104 and RVC200908-03 Staff previously provided comments on the Draft Environmental Impact Report for the prowhich can be accessed at: http://www.aqmd.gov/docs/default-source/ceqa/comment-letters/2023/february-2023/RVC230111-05.pdf .	Space on Street. 401-05,	Final Environmental Impact Report	City of Beaumont	Document reviewed - No comments sent
	Comment Period: N/A Public Hearing: 11/2	29/2023			

Key

= Project has potential environmental justice concerns due to the nature and/or location of the project.

- 1. Disposition may change prior to Governing Board Meeting
- 2. Documents received by the CEQA Intergovernmental Review program but not requiring review are not included in this report.

SOUTH COAST AQMD LOG-IN NUMBER	PROJECT DESCRIPTION		TYPE OF	LEAD AGENCY	COMMENT
PROJECT TITLE			DOC.		STATUS
Industrial and Commercial SBC231101-10 Assembly and Light Manufacturing Building Project	The project consists of constructing a 173,000 square foot building for assembly and light manufacturing use on 9.2 acres. The project is located southwest of Barton Road and La C Avenue at 21801 and 21823 Barton Road.	Crosse	Notice of Intent to Adopt a Mitigated Negative Declaration	City of Grand Terrace	Comment letter sent on 12/5/2023
	https://www.aqmd.gov/docs/default-source/ceqa/comment-letters/2023/december-2023/sbc231101-10 Comment Period: 10/26/2023 - 12/5/2023 Public Hearing: N/A				
Waste and Water-related LAC231101-15 Former International Light Metals Facility	The project consists of renewing an existing hazardous waste facility permit to continue por closure activities including groundwater monitoring on 67 acres. The project is located at 1 South Western Avenue near the southeast corner of South Western Avenue and West 190t in Torrance. Reference LAC221118-07, LAC210617-08, LAC150423-18, LAC130314-10, and LAC1201	19200 th Street	Permit Renewal	Department of Toxic Substances Control	Document reviewed - No comments sent
	Comment Period: 10/31/2023- 12/18/2023 Public Hearing: N/A				_
Waste and Water-related LAC231101-18 Ecobat / Quemetco Permitting Procedure / Corrective Action Update	The project consists of a permit modification to install and operate a compression auger an centrifuge for improving the removal of liquids in the battery wrecker area. The project is at 720 South Seventh Avenue near the northeast corner of South Seventh Avenue and Salt Avenue in the City of Industry. Reference LAC231011-07, LAC230606-03, LAC230418-08, LAC220621-11, LAC22030 LAC211001-05, LAC210907-04, LAC210907-03, LAC210427-09, LAC210223-04, LAC 07, LAC191115-02, and LAC180726-06	s located t Lake	Other	Department of Toxic Substances Control	Document reviewed - No comments sent
	Comment Period: N/A Public Hearing: 11/8				
Waste and Water-related LAC231108-09 Whittier Narrows Dam Safety Modification Study	The proposed project consists of developing risk reduction and remedial actions in responsafety issues. The project is located on the southwest corner of Rosemead Boulevard and S Gabriel Boulevard in Pico Rivera. Reference LAC221220-09, LAC190515-09, LAC181219-02, and LAC130903-08	San S	Final Supplemental Environmental Assessment	United States Army Corps of Engineers	Document reviewed - No comments sent
	Comment Period: N/A Public Hearing: N/A	Λ			

Key

= Project has potential environmental justice concerns due to the nature and/or location of the project.

- 1. Disposition may change prior to Governing Board Meeting
- 2. Documents received by the CEQA Intergovernmental Review program but not requiring review are not included in this report.

SOUTH COAST AQMD LOG-IN NUMBER	PROJECT DESCRIPTION	TYPE OF	LEAD AGENCY	COMMENT
PROJECT TITLE	FROJECT DESCRIFTION	DOC.	LEAD AGENC I	STATUS
Waste and Water-related LAC231115-05 Former Berg Metals Corporation#	The project consists of updating the public on the evaluation of soil contaminated with lead, copper, antimony, and zinc on 10.6 acres. The project is located at 2652 Long Beach Avenue near the southeast corner of Long Beach Avenue and East 24th Street in the City of Los Angeles within the designated AB 617 South Los Angeles community. Reference LAC210114-02	Other	Department of Toxic Substances Control	Document reviewed - No comments sent
	Comment Period: 11/15/2023 - 12/19/2023 Public Hearing: 12/19/2023			
Waste and Water-related	The project consists of demolishing an existing intake pump station, static mixers, a clarifier, and	Response to	Elsinore Valley	Document
RVC231108-11 Canyon Lake Water Treatment Plant Phase I Improvements Project	a chemical feed area. The project also consists of constructing an intake pump station, static mixers, and sedimentation/flocculation basins, associated equipment, pump stations, and chemical and maintenance buildings. The project borders the City of Lake Elsinore on the southern end of Canyon Lake and is located in Canyon Lake. Reference RVC230920-11 Staff previously provided comments on the Notice of Intent to Adopt a Mitigated Negative Declaration for the project, which can be accessed at: https://www.aqmd.gov/docs/default-source/ceqa/comment-letters/2023/october-2023/RVC230920-11.pdf . Comment Period: N/A Public Hearing: 11/21/2023	Comments	Municipal Water District	reviewed - No comments sent
Waste and Water-related	The project consists of constructing a sewer pipeline to extend wastewater service to the	Notice of Intent	Elsinore Valley	Document
RVC231122-10 Highway 74/Ethanac Sewer Extension Project	Meadowbrook area. The project is located at Highway 74, between Wasson Canyon Road and Ethanac Road, and Wasson Canyon Road, between Highway 74 and Mauricio Avenue, as well as two unspecified staging areas adjacent to these roads.	to Adopt a Mitigated Negative Declaration	Municipal Water District	reviewed - No comments sent
	Comment Period: 11/20/2023 - 12/19/2023 Public Hearing: N/A			

 $\label{eq:Key: Heyroject} \textit{H} = \textit{Project has potential environmental justice concerns due to the nature and/or location of the project.}$

- 1. Disposition may change prior to Governing Board Meeting
- 2. Documents received by the CEQA Intergovernmental Review program but not requiring review are not included in this report.

SOUTH COAST AQMD LOG-IN NUMBER	PROJECT DESCRIPTION	TYPE OF	LEAD AGENCY	COMMENT
PROJECT TITLE		DOC.		STATUS
Waste and Water-related SBC231108-08 Mountain Square Cleaners	The project consists of installing three soil vapor extraction system wells to remove volatile organic compounds from the soil. The project is located near the northeast corner of South Mountain Avenue and the State Route 10 at 384 and 386 South Mountain Avenue in Upland. http://www.aqmd.gov/docs/default-source/ceqa/comment-letters/2023/december-2023/SBC231108-08.pdf	Draft Removal Action Workplan	Department of Toxic Substances Control	Comment letter sent on 12/12/2023
Transportation	Comment Period: 11/10/2023 - 12/12/2023 Public Hearing: N/A The project consists of Southern California's 2024-2050 Regional Transportation Plan,	Other	Southern California	Under
ALL231107-01 Connect SoCal 2024#	Sustainable Communities Strategy, and associated draft transportation conformity analysis. The project is located within six counties: Imperial, Los Angeles, Orange, Riverside, San Bernardino, and Ventura. The project also includes six designated AB 617 communities: 1) East Los Angeles, Boyle Heights, and West Commerce; 2) Eastern Coachella Valley; 3) San Bernardino, and Muscoy; 4) Southeast Los Angeles; 5) South Los Angeles; and 6) Wilmington, Carson, and West Long Beach.	Other	Association of Governments	review, may submit comments
	Comment Period: 11/2/2023 - 1/12/2024 Public Hearing: N/A			
Transportation ALL231109-01 Connect SoCal 2024#	The project consists of addressing transportation and land use challenges, leveraging opportunities to support attainment of applicable federal air quality standards, and achieving emissions reduction targets. The project is located within six counties: Imperial, Los Angeles, Orange, Riverside, San Bernardino, and Ventura. The project also includes six designated AB 617 communities: 1) East Los Angeles, Boyle Heights, and West Commerce; 2) Eastern Coachella Valley; 3) San Bernardino and Muscoy; 4) Southeast Los Angeles; 5) South Los Angeles; and 6) Wilmington, Carson, and West Long Beach. Reference ODP231107-01 Comment Period: 11/9/2023- 1/12/2024 Public Hearing: N/A	Draft Program Environmental Impact Report	Southern California Association of Governments	Under review, may submit comments
Institutional (schools, government, etc.)	The project consists of constructing an approximately 12-acre habitat-focused open and passive	Notice of	City of Los Angeles	Document
LAC231101-08 Paseo Del Rio at Taylor Yard	recreation space. The project is bounded by the State Parks-owned Taylor Yard G1 Bowtie Parcel to the north, Rio de Los Angeles State Park to the east, Metrolink Central Maintenance Facility to the south, and Los Angeles River to the west.	Preparation		reviewed - No comments sent
	Comment Period: 10/12/2023 - 12/1/2023 Public Hearing: 11/8/2023			

Kev

= Project has potential environmental justice concerns due to the nature and/or location of the project.

- 1. Disposition may change prior to Governing Board Meeting
- 2. Documents received by the CEQA Intergovernmental Review program but not requiring review are not included in this report.

SOUTH COAST AQMD LOG-IN NUMBER	PROJECT DESCRIPTION	TYPE OF	LEAD AGENCY	COMMENT
PROJECT TITLE		DOC.		STATUS
Institutional (schools, government, etc.) LAC231101-11 Grant Elementary School Campus Master Plan Project	The project consists of demolishing existing structures and constructing two school buildings totaling 34,271 square feet, 35,000 square feet of parking lot uses, and 73,700 square feet of playground uses on 6.01 acres. The project is located near the northwest corner of 24th Court and Ocean Park Place North in Santa Monica. Reference LAC230117-04	Draft Environmental Impact Report	Santa Monica- Malibu Unified School District	Document reviewed - No comments sent
	Comment Period: 10/30/2023 - 12/13/2023 Public Hearing: 11/29/2023			
Institutional (schools, government, etc.) LAC231108-07 Hungry Valley State Vehicular Recreation Area General Plan Update	The project consists of improving various site elements including additional access and connections, circulation, camping facilities, and amenities. The project is located adjacent to Interstate 5 at Tejon Pass in Gorman.	Notice of Preparation	California State Parks	Document reviewed - No comments sent
Institutional (schools, government, etc.)	Comment Period: 11/2/2023 - 12/1/2023 Public Hearing: 11/15/2023 The project consists of demolishing seven buildings totaling 6,982 square feet and construction of	Draft	University of	Document
LAC231115-01 Sunset Canyon Recreation Replacement Building Project	an 11,500 square foot student-oriented, multi-purpose building on 0.86 acre. The project is located at 111 Easton Drive, near the northwest corner of Easton Drive and De Neve Drive in Los Angeles. Reference LAC230719-12, LAC170829-01, LAC170824-04, and LAC170505-07	Supplemental Environmental Impact Report	California, Los Angeles	reviewed - No comments sent
	Comment Period: 11/8/2023 - 1/3/2024 Public Hearing: 12/4/2023			
Institutional (schools, government, etc.) LAC231115-02 Field Lighting Improvements at Five District Playing Fields	The project consists of installing field lighting at five high school campuses. The project is located at five separate high school campuses at 27051 Robert C. Lee Parkway, 26255 Valencia Boulevard, 21900 Centurion Way, 24825 Newhall Avenue in Santa Clarita and 31575 Valley Creek Road in Castaic.	Notice of Intent to Adopt a Mitigated Negative Declaration	William S. Hart Union High School District	Document reviewed - No comments sent
	Comment Period: 11/9/2023 - 12/11/2023 Public Hearing: N/A			

Key

= Project has potential environmental justice concerns due to the nature and/or location of the project.

- 1. Disposition may change prior to Governing Board Meeting
- 2. Documents received by the CEQA Intergovernmental Review program but not requiring review are not included in this report.

SOUTH COAST AQMD LOG-IN NUMBER	PROJECT DESCRIPTION	TYPE OF	LEAD AGENCY	COMMENT
PROJECT TITLE		DOC.		STATUS
Institutional (schools, government, etc.)	The project consists of demolishing the existing Garden Grove Police Department public safety	Notice of Intent	City of Garden	Document
ORC231108-03 Civic Center Revitalization Project	facility and Civic Center Park and constructing a 104,400 square foot public safety facility, a parking structure, and a 2.8-acre Civic Center Park. The project is located near the northeast corner of Euclid Street and Acacia Parkway.	to Adopt a Mitigated Negative Declaration	Grove	reviewed - No comments sent
	Comment Period: 11/7/2023 - 11/27/2023 Public Hearing: 12/21/2023			
Institutional (schools, government, etc.)	The project consists of improving an existing 4,548 square foot building by including restroom	Site Plan	City of Beaumont	Document reviewed -
RVC231121-03 ATOS Jiu-Jitsu CUP2023-0077	facilities and a new water refill station. The project is located northwest of South Highland Springs Avenue and East 2nd Street at 1620 2nd Street, Suite G.			No comments sent
	Comment Period: 11/17/2023 - 11/30/2023 Public Hearing: 11/30/2023			
Institutional (schools, government, etc.) SBC231122-15 Ontario Regional Sports Complex	The project consists of constructing 540,750 square feet of commercial building space, 450,000 square feet of stadium space, and 272,000 square feet of parking structures. The project is located near the northeast corner of Vineyard Avenue and Chino Avenue. Reference SBC230920-10 Staff previously provided comments on the Notice of Preparation for the Subsequent Environmental Impact Report, which can be accessed at: https://www.aqmd.gov/docs/default-source/ceqa/comment-letters/2023/october-2023/SBC230920-10.pdf .	Notice of Preparation	City of Ontario	Under review, may submit comments
	Comment Period: 11/14/2023 - 12/15/2023 Public Hearing: 12/6/2023			

Key

= Project has potential environmental justice concerns due to the nature and/or location of the project.

- 1. Disposition may change prior to Governing Board Meeting
- 2. Documents received by the CEQA Intergovernmental Review program but not requiring review are not included in this report.

SOUTH COAST AQMD LOG-IN NUMBER	PROJECT DESCRIPTION	TYPE OF	LEAD AGENCY	COMMENT
PROJECT TITLE		DOC.		STATUS
Retail LAC231122-02 Hilton Universal City Project	The project consists of constructing a 300,000 square foot hotel and subterranean parking on 7.26 acres. The project is located on the southwest corner of Universal Hollywood Drive and Hotel Drive in Sherman Oaks-Studio City-Toluca Lake-Cahuenga Pass. Reference LAC201006-02	Draft Environmental Impact Report	City of Los Angeles	Document reviewed - No comments sent
	Staff previously provided comments on the Notice of Preparation for the project, which can be accessed at: http://www.aqmd.gov/docs/default-source/ceqa/comment-letters/2020/November/LAC201006-02.pdf .			
	Comment Period: 11/16/2023 - 1/15/2024 Public Hearing: N/A			
General Land Use (residential, etc.)	This project consists of constructing 360 residential units and 28 acres of open space on 75.64	Draft	County of	Document
LAC231101-06 Royal Vista Residential Project	acres. The project is located on the southeast corner of State Route 60 and Fairway Drive in Rowland Heights. Reference LAC221108-06	Environmental Impact Report	Los Angeles	reviewed - No comments sent
	Staff previously provided comments on the Notice of Preparation for the project, which can be accessed at: http://www.aqmd.gov/docs/default-source/ceqa/comment-letters/2022/december/LAC221108-06.pdf .			
	Comment Period: 10/30/2023 - 1/5/2024 Public Hearing: N/A			
General Land Use (residential, etc.)	The project consists of establishing updated development standards to facilitate the projected	Notice of	City of Burbank	Comment
LAC231108-06 Burbank Media District Specific Plan Update	development of up to 4,627 residential units, and 2,466,081 square feet of commercial and other general business uses within 544 acres. The project is generally bounded by Verdugo Avenue to the north, Keystone Street to the east, Forest Lawn Drive to the south, and North Clybourn Avenue to the west.	Preparation		letter sent on 11/30/2023
	https://www.aqmd.gov/docs/default-source/ceqa/comment-letters/2023/november-2023/LAC231108-06.pdf			
	Comment Period: 11/8/2023 - 11/30/2023 Public Hearing: 11/16/2023			

Key

= Project has potential environmental justice concerns due to the nature and/or location of the project.

- 1. Disposition may change prior to Governing Board Meeting
- 2. Documents received by the CEQA Intergovernmental Review program but not requiring review are not included in this report.

ATTACHMENT A ENVIRONMENTAL DOCUMENTS PREPARED BY OTHER PUBLIC AGENCIES AND STATUS OF REVIEW

November 1, 2023 to November 30, 2023

SOUTH COAST AQMD LOG-IN NUMBER	PROJECT DESCRIPTION	TYPE OF	LEAD AGENCY	COMMENT
PROJECT TITLE		DOC.		STATUS
General Land Use (residential, etc.) LAC231115-07 Tantotive Treet Men No. 84002	The project consists of subdividing a property to construct three residential units. The project is located at 504 Sierra Vista Avenue.	Site Plan	City of Monterey Park	Document reviewed - No
Tentative Tract Map No. 84092	Comment Period: 11/15/2023- 11/20/2023 Public Hearing: N/A			comments
General Land Use (residential, etc.)	The project consists of constructing up to 9,944 residential units, 6,083,657 square feet of	Notice of	City of Burbank	Under review, may
LAC231122-05	commercial and industrial development, a hotel, utilities infrastructure upgrades within 965 acres. The project is bounded by North 5th Street to the north, Linden Court to the east, and Mariposa	Preparation		submit
Downtown Burbank Transit-Oriented Development (TOD) Specific Plan	Street to the west.			comments
	Comment Period: 11/16/2023 - 12/15/2023 Public Hearing: 11/30/2023			
General Land Use (residential, etc.)	The project consists of constructing 87 residential units on 3.7584 acres, a 0.79-acre park, and a	Notice of Intent	City of El Monte	Document reviewed -
LAC231122-08 Paseo Santa Fe Project	6,220 square foot pedestrian paseo. The project is located at 3700 Monterey Avenue.	to Adopt a Mitigated Negative Declaration		No comments sent
	Comment Period: 11/9/2023 - 12/8/2023 Public Hearing: N/A			
General Land Use (residential, etc.)	The project consists of constructing 214 residential units, a 12,850 square foot restaurant, a 1,400	Final	City of Arcadia	Document
LAC231122-12	square foot café, a 3,300 square foot restaurant, and subterranean parking on 2.23 acres. The project is located on the northwest corner of East Huntington Drive and Gateway Drive.	Environmental		reviewed - No
The Derby Mixed-Use Project	Reference LAC230809-05 and LAC221018-02	Impact Report		comments sent
	Staff previously provided comments on the Draft Environmental Impact Report for the project, which can be accessed at: http://www.aqmd.gov/docs/default-source/ceqa/comment-letters/2022/november/LAC221018-02.pdf .			
	Comment Period: N/A Public Hearing: 12/19/2023			

Kev

= Project has potential environmental justice concerns due to the nature and/or location of the project.

- 1. Disposition may change prior to Governing Board Meeting
- 2. Documents received by the CEQA Intergovernmental Review program but not requiring review are not included in this report.

SOUTH COAST AQMD LOG-IN NUMBER	PROJECT DESCRIPTION	TYPE OF	LEAD AGENCY	COMMENT
PROJECT TITLE		DOC.		STATUS
General Land Use (residential, etc.) ORC231108-02 The Village Santa Ana Specific Plan Project	The project consists of redeveloping 17.2 acres into 1,583 residential units, 80,000 square feet of retail space, 300,000 square feet of office space, and over 3.6 acres of open space. The project is located on the northeast corner of West Sunflower Avenue and South Bear Street. Reference ORC230712-06, ORC210810-08, ORC200806-02 and ORC200303-03 https://www.aqmd.gov/docs/default-source/ceqa/comment-letters/2023/december-2023/ORC231108-02.pdf	Notice of Preparation	City of Santa Ana	Comment letter sent on 12/1/2023
	Comment Period: 11/3/2023 - 12/4/2023 Public Hearing: 11/15/2023			
General Land Use (residential, etc.) ORC231114-01 Fairlynn Townhomes Project	The project consists of constructing 44 residential units on 2.58 acres. The project is located at 6821 Fairlynn Boulevard near the northwest corner of Fairlynn Boulevard and Esperanza Road in Yorba Linda. Reference ORC230802-08	Response to Comments	County of Orange	Document reviewed - No comments sent
	Staff previously provided comments on the Notice of Intent to Adopt Mitigated Negative Declaration for the project, which can be accessed at: http://www.aqmd.gov/docs/default-source/ceqa/comment-letters/2023/august-2023/ORC230802-08.pdf .			
	Comment Period: 11/1/2023 - 11/6/2023 Public Hearing: 11/8/2023			
General Land Use (residential, etc.) ORC231115-03 General Plan Amendment No. 0004-22, Zone Change No. 1307-22, Tentative Tract Map No. 0051-22, Major Site Plan Review No. 1111-22, Design Review No. 5092-22, Administrative Adjustment No. 0293-23 - Intracorp Residential Project	The project consists of demolishing all site improvements to redevelop an existing 2.71-acre commercial site with 49 residential units. The project is located at the northeast corner of North Cambridge Street and East Katella Avenue.	Notice of Intent to Adopt a Mitigated Negative Declaration	City of Orange	Document reviewed - No comments sent
	Comment Period: 11/9/2023 - 12/11/2023 Public Hearing: N/A			

Key

= Project has potential environmental justice concerns due to the nature and/or location of the project.

- 1. Disposition may change prior to Governing Board Meeting
- 2. Documents received by the CEQA Intergovernmental Review program but not requiring review are not included in this report.

SOUTH COAST AQMD LOG-IN NUMBER	PROJECT DESCRIPTION	TYPE OF	LEAD AGENCY	COMMENT
PROJECT TITLE		DOC.		STATUS
General Land Use (residential, etc.) ORC231122-06 Stanton Town Center Specific Plan	The project consists of constructing 139 residential units. The project is bounded by Cerritos Avenue to the north, Dale Avenue to the east, Katella Avenue to the south, and Rose Street to the west.	Notice of Intent to Adopt a Subsequent Mitigated Negative Declaration	City of Stanton	Document reviewed - No comments sent
	Comment Period: 11/15/2023- 12/14/2023 Public Hearing: N/A			
RVC231101-02 PLAN2023-1032 Olivewood Commercial Bolour	The project consists of constructing 10,000 square feet of retail use, 22,000 square feet of office use, a 4,000 square foot Starbucks drive-thru, a nine-pump gas station with a 4,000 square foot convenience store and car wash, a 10,000 square foot supermarket, and 324 residential units. The project is located at the southwest corner of Potrero Boulevard and Olivewood Way. https://www.aqmd.gov/docs/default-source/ceqa/comment-letters/2023/november-2023/RVC231101-02.pdf Comment Period: 10/27/2023- 11/16/2023 Public Hearing: 11/16/2023	Site Plan	City of Beaumont	Comment letter sent on 11/16/2023
General Land Use (residential, etc.)	The project consists of constructing 66 residential units, a 2,500 square foot daycare, and a 2,500	Site Plan	City of Beaumont	Document
RVC231101-05 PLAN2023-1025 6th & Xenia Apartments	square foot community building on 1.97 acres. The project is located at the northeast corner of Xenia Avenue and 6th Street.			reviewed - No comments sent
	Comment Period: 10/30/2023 - 11/16/2023 Public Hearing: 11/16/2023			
General Land Use (residential, etc.)	The project consists of proposing a General Plan Amendment, Specific Plan Amendment,	Recirculated	City of Moreno	Comment
RVC231101-07 Aquabella Specific Plan Amendment Project	Tentative Tract Map, and Development Agreement for future development of 15,000 residential units, a 49,900 square foot mixed-use commercial and retail town center, 80 acres of parks, and 40 acres of schools on a total of 770.5 acres. The project is located on the southeastern portion of Moreno Valley that is bordered by Cactus Avenue, Brodlaea Avenue, Iris Avenue, Laselle Street, and Oliver Street.	Notice of Preparation	Valley	letter sent on 11/27/2023
	https://www.aqmd.gov/docs/default-source/ceqa/comment-letters/2023/november-2023/RVC231101-07.pdf			
	Comment Period: 10/25/2023 - 11/27/2023 Public Hearing: 11/15/2023			

Key

= Project has potential environmental justice concerns due to the nature and/or location of the project.

- 1. Disposition may change prior to Governing Board Meeting
- 2. Documents received by the CEQA Intergovernmental Review program but not requiring review are not included in this report.

SOUTH COAST AQMD LOG-IN NUMBER	PROJECT DESCRIPTION	TYPE OF	LEAD AGENCY	COMMENT
PROJECT TITLE		DOC.		STATUS
General Land Use (residential, etc.) RVC231101-12 Travertine Specific Plan#	The project consists of constructing 1,200 residential units and two parks on 378.8 acres, a 45,000 square foot hotel with a restaurant, a 97,500 square foot area for resort villas, an 8,700 square foot spa, and a 46.2-acre golf and resort facility. The project is located near the southwest corner of Madison Street and Avenue 60 within the designated AB 617 Eastern Coachella Valley community. Reference RVC200312-11 Staff previously provided comments on the Notice of Preparation for the project, which can be accessed at: http://www.aqmd.gov/docs/default-source/ceqa/comment-letters/2020/April/RVC200312-11.pdf . Comment Period: 10/27/2023- 12/11/2023 Public Hearing: N/A	Draft Environmental Impact Report	City of La Quinta	Document reviewed - No comments sent
General Land Use (residential, etc.) RVC231101-16 Golden Meadows	The project consists of amending the Zoning Code to support the increase in residential density and modifying the Tentative Tract Map No. 31194 to increase the number of residential lots from 161 to 240. The project is located southwest of Garbani Road and Kurt Street. Reference RVC230131-06 and RVC210525-02 Comment Period: 11/1/2023- 11/8/2023 Public Hearing: 11/8/2023	Other	City of Menifee	Document reviewed - No comments sent
Plans and Regulations LAC231101-03 One San Pedro Specific Plan	The project consists of demolishing an existing residential building with 47 units and constructing 1,553 residential units, 85,000 square feet of amenities, and 45,000 square feet of retail uses on 21 acres. The project is located at 275 West First Street on the southeast corner of West First Street and North Centre Street in San Pedro. Reference LAC230628-03, LAC210415-12 and LAC210121-03 Staff previously provided comments on the Draft Environmental Impact Report for the project, which can be accessed at: http://www.aqmd.gov/docs/default-source/ceqa/comment-letters/2023/august-2023/LAC230628-03.pdf .	Final Environmental Impact Report	City of Los Angeles	Document reviewed - No comments sent
	Comment Period: 10/27/2023 - 11/27/2023 Public Hearing: 11/16/2023			

Kev

= Project has potential environmental justice concerns due to the nature and/or location of the project.

- 1. Disposition may change prior to Governing Board Meeting
- 2. Documents received by the CEQA Intergovernmental Review program but not requiring review are not included in this report.

SOUTH COAST AQMD LOG-IN NUMBER	PROJECT DESCRIPTION	TYPE OF	LEAD AGENCY	COMMENT
PROJECT TITLE		DOC.		STATUS
Plans and Regulations LAC231101-04 Lawndale General Plan Update	The project consists of updating the Community's General Plan to develop policies, goals, and guidelines for housing, land use, transportation, and economic development elements with a planning horizon of 2045 encompassing 917 acres. The project boundaries are Hawthorne to the north and west, Gardena and unincorporated areas of Los Angeles County to the east, and City of Torrance to the south, and Redondo Beach to the south and west. Reference LAC230823-11 and LAC221213-07	Final Environmental Impact Report	City of Lawndale	Document reviewed - No comments sent
	Comment Period: N/A Public Hearing: 11/15/2023			
Plans and Regulations	The project consists of establishing the West San Gabriel Valley Area Plan to encourage	Notice of	County of Los	Under
LAC231115-04 West San Gabriel Valley Area Plan	development of housing options and affordability, preserving and sustaining open space, protecting community health, safety, and general welfare, increasing access to community amenities, and promoting areas suitable for growth. The project is located within the southeast portion of Los Angeles County and is bounded by the Antelope Valley Planning Area and the San Gabriel Mountains to the north, the East San Gabriel Valley Area Planning Area to the east, the Gateway Planning Area to the south, and the Metro and San Fernando Valley Planning Areas to the west.	Preparation	Angeles	review, may submit comments
Plans and Regulations	Comment Period: 11/14/2023- 12/22/2023 Public Hearing: 12/14/2023 The project consists of establishing the Westside Area Plan as part of the County General Plan,	Notice of	County of Los	Document
LAC231122-07 Los Angeles County Westside Area Plan#	updating the zoning map to maintain consistency with the updated land use policy map, and creating development standards that are applicable to all unincorporated communities. The project is located in the southwest part of the County that includes the following unincorporated communities: Ladera Heights, View Park, Windsor Hills, Marina del Rey, Ballona Wetlands, and Westside Islands. The project is also within the designated AB 617 South Los Angeles community.	Preparation	Angeles	reviewed - No comments sent
	Comment Period: 11/16/2023- 12/15/2023 Public Hearing: 11/30/2023			

 $\label{eq:Key: Heyroject} \textit{H} = \textit{Project has potential environmental justice concerns due to the nature and/or location of the project.}$

- 1. Disposition may change prior to Governing Board Meeting
- 2. Documents received by the CEQA Intergovernmental Review program but not requiring review are not included in this report.

SOUTH COAST AQMD LOG-IN NUMBER	PROJECT DESCRIPTION		TYPE OF	LEAD AGENCY	COMMENT
PROJECT TITLE			DOC.		STATUS
Plans and Regulations	The project consists of establishing a comprehensive and long-range planning strategy that		Other	City of La Mirada	Document
LAC231122-13 City of La Mirada 2021-2029 Housing Element Update General Plan Amendment 2023-1	Idresses the City's Regional Housing Needs Assessment for future development of 1,962 sidential units. The project is located throughout the City of La Mirada. eference LAC231025-02				reviewed - No comments sent
	Comment Period: 11/17/2023 - 11/28/2023 Public Hearing: 11	1/28/2023			
Plans and Regulations	The project consists of revising the City's General Plan Housing Element, the City's Dev		Other	City of Mission Viejo	Document
ORC231108-10 General Plan Amendment GPA2021-35 / Development Code Amendment P- DCA2023-0001 / Zone Change P- ZC2023-0001	(Zoning) Code, and the Zoning District Map. The project is located directly adjacent to southeasterly of the City's Animal Services Center off Center Drive.	and			reviewed - No comments sent
	Comment Period: 10/31/2023- 11/14/2023 Public Hearing: 11				
Plans and Regulations	The project consists of subdividing 19.1 acres into 108 residential units. The project is longitheast of Nason Street and Alessandro Boulevard.	ocated	Other	City of Moreno Valley	Document reviewed -
RVC231101-13 Conditional Use Permit (PEN22-0137) Tentative Tract Map No. (PEN22-0131)	northeast of Nason Street and Alessandro Boulevard.			vaney	No comments sent
	Comment Period: N/A Public Hearing: 11	1/9/2023			

Key

= Project has potential environmental justice concerns due to the nature and/or location of the project.

- 1. Disposition may change prior to Governing Board Meeting
- 2. Documents received by the CEQA Intergovernmental Review program but not requiring review are not included in this report.

SOUTH COAST AQMD LOG-IN NUMBER PROJECT TITLE	PROJECT DESCRIPTION	TYPE OF DOC.	LEAD AGENCY	COMMENT STATUS
Plans and Regulations RVC231101-14 Eastvale 2040 General Plan Update	The project consists of updating the City's General Plan elements and strategies for land use, circulation, conservation, open space, noise, safety, housing, environmental justice, economic development, public health, and sustainability with a planning horizon of 2040 on 13.12 square miles. The project is bounded by the City of Ontario to the north, Jurupa Valley to the east, cities of Norco and Corona to the south, and City of Chino Hills to the west. Reference RVC220809-08 Staff previously provided comments on the Notice of Preparation for the project, which can be accessed at: http://www.aqmd.gov/docs/default-source/ceqa/comment-letters/2022/august/RVC220809-08.pdf .	Draft Environmental Impact Report	City of Eastvale	Under review, may submit comments
	Comment Period: 10/31/2023- 12/15/2023 Public Hearing: N/A			

Key

= Project has potential environmental justice concerns due to the nature and/or location of the project.

- 1. Disposition may change prior to Governing Board Meeting
- 2. Documents received by the CEQA Intergovernmental Review program but not requiring review are not included in this report.

ATTACHMENT B ACTIVE PROJECTS WITH CONTINUED REVIEW OF ENVIRONMENTAL DOCUMENTS PREPARED BY OTHER PUBLIC AGENCIES

SOUTH COAST AQMD LOG-IN NUMBER	PROJECT DESCRIPTION	TYPE OF DOC.	LEAD AGENCY	COMMENT STATUS
PROJECT TITLE				
Industrial and Commercial LAC231025-10 World Oil Tank Installation Project#	The project consists of constructing two 25,000-barrel crude oil storage tanks on six acres. The project is located at 1405 Pier C Street near the northwest corner of Pico Avenue and Pier C Street within Port of Long Beach in the designated AB 617 Wilmington, Carson, West Long Beach community. Reference LAC230131-01, LAC211014-02 and LAC201007-01	Draft Environmental Impact Report	Port of Long Beach	Under review, may submit comments
	Comment Period: 10/25/2023 - 12/15/2023 Public Hearing: 11/8/2023			
Warehouse & Distribution Centers	The project consists of demolishing eight buildings and constructing a 304,344 square foot	Notice of	City of Long Beach	
LAC231010-03 5910 Cherry Avenue Industrial Building Project	warehouse on 14.16 acres. The project is located at 5910 Cherry Avenue and is north to the intersection of Cherry Avenue and East Hungerford Street.	Preparation		letter sent on 11/10/2023
	https://www.aqmd.gov/docs/default-source/ceqa/comment-letters/2023/november-2023/LAC231010-03.pdf			
	Comment Period: 10/9/2023 - 11/10/2023 Public Hearing: 11/1/2023			
Warehouse & Distribution Centers	The project consists of constructing a 1,138,638 square foot warehouse and combining eight	Draft	City of Menifee	Comment
RVC231003-01 Motte Business Center; Tentative Parcel Map (TPM) No. 38432 (PLN22-0114), and Plot Plan No. PLN22-0115	parcels into one parcel for a total of 46.33 gross acres. The project is located near the southeast corner of Ethanac Road and Dawson Road.	Environmental Impact Report		letter sent on 11/9/2023
	https://www.aqmd.gov/docs/default-source/ceqa/comment-letters/2023/november-2023/RVC231003-01.pdf			
	Comment Period: 9/29/2023 - 11/13/2023 Public Hearing: N/A			
Warehouse & Distribution Centers	The project consists of combining the existing 13 parcels into a single parcel for development and	Notice of	City of Perris	Comment
RVC231004-05 Perris DC 11 Project	constructing a 551,922 square foot warehouse. The project is located near the southeast corner of Ramona Expressway and Webster Avenue.	Preparation		letter sent on 11/1/2023
	https://www.aqmd.gov/docs/default-source/ceqa/comment-letters/2023/november-2023/RVC231004-05.pdf			
	Comment Period: 10/2/2023 - 11/1/2023 Public Hearing: 10/18/2023			
Warehouse & Distribution Centers	The project consists of combining three parcels into two parcels to construct a 795,109 square	Notice of	City of Perris	Comment
RVC231025-06 Perris Airport Logistics Center	foot warehouse, a 71,961 square foot warehouse, and a trailer storage lot. The project is located at the southeast corner of East Ellis Avenue and Goetz Road.	Preparation		letter sent on 11/16/2023
	https://www.aqmd.gov/docs/default-source/ceqa/comment-letters/2023/november-2023/RVC231025-06.pdf			
	Comment Period: 10/20/2023 - 11/20/2023 Public Hearing: 11/1/2023			

#= Project has potential environmental justice concerns due to the nature and/or location of the project.

LAC = Los Angeles County, ORC = Orange County, RVC = Riverside County, and SBC = San Bernardino County Notes:

- Disposition may change prior to Governing Board Meeting 1.
- Documents received by the CEQA Intergovernmental Review program but not requiring review are not included in this report. 2.

ATTACHMENT B ACTIVE PROJECTS WITH CONTINUED REVIEW OF ENVIRONMENTAL DOCUMENTS PREPARED BY OTHER PUBLIC AGENCIES

SOUTH COAST AQMD LOG-IN NUMBER	PROJECT DESCRIPTION	TYPE OF	LEAD AGENCY	COMMENT
PROJECT TITLE		DOC.		STATUS
Warehouse & Distribution Centers RVC231025-09 Freedom Business Park	The project consists of constructing five warehouses totaling 283,746 square feet on 17.55 acres. The project is located on the northeast corner of Scott Road and Haun Road. Reference RVC210209-01 Staff previously provided comments on the Site Plan for the project, which can be accessed at: https://www.aqmd.gov/docs/default-source/ceqa/comment-letters/2021/march/RVC210209-01.pdf .	Notice of Preparation	City of Menifee	Comment letter sent on 11/21/2023
	https://www.aqmd.gov/docs/default-source/ceqa/comment-letters/2023/november-2023/RVC231025-09.pdf Comment Period: 10/23/2023 - 11/21/2023 Public Hearing: 10/30/2023			
Warehouse & Distribution Centers	The project consists of constructing an 881,826 square foot warehouse on 40.01 acres. The project is located near the southeast corner of Hemlock Avenue and Santa Ana Avenue.	Draft Subsequent Environmental	City of Fontana	Comment letter sent on
SBC231011-05 Hemlock Warehouse Development Project	Reference SBC230301-09 Staff previously provided comments on the Notice of Preparation for the project, which can be accessed at: http://www.aqmd.gov/docs/default-source/ceqa/comment-letters/2023/march-2023/SBC230301-09.pdf . https://www.aqmd.gov/docs/default-source/ceqa/comment-letters/2023/november-2023/SBC231011-05.pdf Comment Period: 10/10/2023 - 11/27/2023 Public Hearing: 11/7/2023	Impact Report		11/22/2023
Industrial and Commercial	The project consists of constructing a new processing facility that would import raw materials by	Draft	City of Los Angeles	Comment
LAC231012-01 Berth 191-194 (ECOCEM) Low-Carbon Cement Processing Facility Project#	ship and truck, temporarily store and process them to produce a low-carbon binder, and load third-party trucks that would transport the product to local consumers. The project is located at 100 Yacht Street in Wilmington within the designated AB 617 Wilmington, Carson, West Long Beach community.	Environmental Impact Report	Harbor Department	letter sent on 12/8/2023
	http://www.aqmd.gov/docs/default-source/ceqa/comment-letters/2023/december-2023/LAC231012-01.pdf			
	Comment Period: 10/12/2023 - 12/11/2023 Public Hearing: 11/1/2023			
Waste and Water-related LAC231025-13 Integral Partners Funding Site (Former Hellman Property)#	The project consists of removing residual petroleum hydrocarbons and volatile organic compounds to protect occupants and nearby residents. The project is located at the northeast corner of Victoria Avenue and Central Avenue in Carson within the designated AB 617 Wilmington, Carson, West Long Beach community.	Draft Removal Action Workplan	Department of Toxic Substances Control	Comment letter sent on 11/14/2023
	https://www.aqmd.gov/docs/default-source/ceqa/comment-letters/2023/november-2023/LAC231025-13.pdf Comment Period: 10/20/2023 - 11/20/2023 Public Hearing: N/A			
	Comment 1 chot. 10/20/2025 - 11/20/2025 1 unit Healing, IVA		1	

Key:

LAC = Los Angeles County, ORC = Orange County, RVC = Riverside County, and SBC = San Bernardino County

Notes:

- 1. Disposition may change prior to Governing Board Meeting
- 2. Documents received by the CEQA Intergovernmental Review program but not requiring review are not included in this report.

^{# =} Project has potential environmental justice concerns due to the nature and/or location of the project.

ATTACHMENT B ACTIVE PROJECTS WITH CONTINUED REVIEW OF ENVIRONMENTAL DOCUMENTS PREPARED BY OTHER PUBLIC AGENCIES

SOUTH COAST AQMD LOG-IN NUMBER	PROJECT DESCRIPTION	TYPE OF	LEAD AGENCY	COMMENT
PROJECT TITLE		DOC.		STATUS
Waste and Water-related RVC231018-05 Water Reclamation Plant No. 4 Non-Potable Water Improvements Project#	The project consists of constructing tertiary treatment facilities within the existing Water Reclamation Plant No. 4 plant site to enable production of up to 10 million gallons per day of non-potable recycled water for irrigation. The project is located southeast of Avenue 62 on Filmore Street in the City of Thermal within the designated AB 617 Eastern Coachella Valley community.	Notice of Preparation	Coachella Valley Water District	Comment letter sent on 11/7/2023
	https://www.aqmd.gov/docs/default-source/ceqa/comment-letters/2023/november-2023/RVC231018-05.pdf			
	Comment Period: 10/12/2023 - 11/13/2023 Public Hearing: 11/1/2023			
Waste and Water-related	The project consists of constructing a new booster pump station and 1,209 linear feet of 12-inch	Notice of Intent	Eastern Municipal	Comment
RVC231025-11 Steeplechase and Kalmia Booster Pump Station Project	pipeline. The project is located south of Kalmia Avenue and west of Kayal Avenue in Moreno Valley.	to Adopt a Mitigated Negative Declaration	Water District	letter sent on 11/15/2023
	https://www.aqmd.gov/docs/default-source/ceqa/comment-letters/2023/november-2023/RVC231025-11.pdf			
	Comment Period: 10/23/2023 - 11/21/2023 Public Hearing: N/A			
SBC231004-11 Eco Cleaners Cleanup Project	The project consists of a proposed cleanup plan at a 27.25-acre site to address areas of soil and soil vapor contaminated with volatile organic compounds. The project is bounded by Highway 71 to the north and east, Chino Hills Parkway to the south, and Pipeline Avenue to the west in San Bernardino. https://www.aqmd.gov/docs/default-source/ceqa/comment-letters/2023/november-2023/SBC231004-11.pdf	Draft Removal Action Workplan	Department of Toxic Substances Control	Comment letter sent on 11/7/2023
	Comment Period: 10/9/2023 - 11/8/2023 Public Hearing: N/A			
Utilities RVC231011-01 Chiquito Battery Energy Storage Facility Project (PA 22-0026)	The project consists of constructing an 80-megawatt Battery Energy Storage System project. The project is located north of the intersection of Clinton Keith Road and Grand Avenue.	Initial Study/Mitigated Negative Declaration	City of Wildomar	Comment letter sent on 11/1/2023
3	https://www.aqmd.gov/docs/default-source/ceqa/comment-letters/2023/november-2023/RVC231011-01.pdf			
	Comment Period: 10/4/2023 - 11/2/2023 Public Hearing: N/A			
Retail RVC231024-03 PP2019-0222, CUP2017-0010, CUP2019-0037, CUP2019-0038, PM2019-0006 (PM37440), PLAN2022-0791	The project consists of subdividing 12.39 acres into seven parcels and one remainder parcel located on the northwest corner of Oak Valley Parkway and Beaumont Avenue. The project also consists of constructing a 42,897 square feet commercial shopping center with seven buildings including an 18,000 square feet retail building, four restaurants, a carwash, and a gas station with a 3,130 square feet convenience store. The project is located on the northwest corner of Oak Valley Parkway and Beaumont Avenue. https://www.aqmd.gov/docs/default-source/ceqa/comment-letters/2023/november-2023/RVC231024-03.pdf	Site Plan	City of Beaumont	Comment letter sent on 11/2/2023
	Comment Period: 10/24/2023 - 11/2/2023 Public Hearing: 11/2/2023			

Key:

LAC = Los Angeles County, ORC = Orange County, RVC = Riverside County, and SBC = San Bernardino County Notes:

- 1. Disposition may change prior to Governing Board Meeting
- Documents received by the CEQA Intergovernmental Review program but not requiring review are not included in this report. 2.

^{#=} Project has potential environmental justice concerns due to the nature and/or location of the project.

ATTACHMENT B ACTIVE PROJECTS WITH CONTINUED REVIEW OF ENVIRONMENTAL DOCUMENTS PREPARED BY OTHER PUBLIC AGENCIES

SOUTH COAST AQMD LOG-IN NUMBER	PROJECT DESCRIPTION	TYPE OF	LEAD AGENCY	COMMENT
PROJECT TITLE		DOC.		STATUS
General Land Use (residential, etc.) LAC231012-02 Fourth and Central Project	The project consists of demolishing and adaptively reusing a cold storage facility to construct 1,521 residential units, 411,113 square feet of office uses, 101,088 square feet of restaurant uses, and a hotel on 7.6 acres. The project is located at 400 South Central Avenue on the southeast corner of Central Avenue and Fourth Street. Reference LAC220310-03	Draft Environmental Impact Report	City of Los Angeles	Comment letter sent on 11/27/2023
	Staff previously provided comments on the Notice of Preparation for the project, which can be accessed at: https://www.aqmd.gov/docs/default-source/ceqa/comment-letters/2022/april/LAC220310-03.pdf . https://www.aqmd.gov/docs/default-source/ceqa/comment-letters/2023/november-2023/LAC231012-02.pdf Comment Period: 10/12/2023 - 12/11/2023 Public Hearing: N/A			
General Land Use (residential, etc.)	The project consists of constructing 95 residential units totaling 107,499 square feet, 27,457	Notice of	City of San Juan	Comment
ORC231011-09 El Camino Specific Plan	square feet of commercial use, 2,607 square feet of retail use, and 45,000 square feet of recreational use. The project is located near the southeast corner of State Route 74 and El Camino Real Street. Reference ORC210824-02 https://www.aqmd.gov/docs/default-source/ceqa/comment-letters/2023/november-2023/ORC231011-09.pdf	Preparation	Capistrano	letter sent on 11/2/2023
	Comment Period: 10/3/2023 - 11/2/2023 Public Hearing: 10/12/2023			
General Land Use (residential, etc.) RVC231025-01 Menifee Valley Specific Plan	The project consists of constructing 1,718 residential units, 275.5 acres of business park uses, 32.1 acres of commercial uses, 33.3 acres of public facilities, 19.6 acres of roadway improvements, and 44.5 acres of open space on 590.3 acres. The project is located on the northeast corner of Matthews Road and Menifee Road. Reference RVC220308-07, RVC211015-01, RVC190821-04, and RVC180823-02	Draft Environmental Impact Report	City of Menifee	Comment letter sent on 12/5/2023
	Staff previously provided comments on the Notice of Preparation for the project, which can be accessed at: https://www.aqmd.gov/docs/default-source/ceqa/comment-letters/2022/march/RVC220308-07.pdf .			
	https://www.aqmd.gov/docs/default-source/ceqa/comment-letters/2023/december-2023/RVC231025-01.pdf			
	Comment Period: 10/19/2023- 12/4/2023 Public Hearing: N/A			

Key:

= Project has potential environmental justice concerns due to the nature and/or location of the project.

LAC = Los Angeles County, ORC = Orange County, RVC = Riverside County, and SBC = San Bernardino County

Notes:

- 1. Disposition may change prior to Governing Board Meeting
- 2. Documents received by the CEQA Intergovernmental Review program but not requiring review are not included in this report.

ATTACHMENT B ACTIVE PROJECTS WITH CONTINUED REVIEW OF ENVIRONMENTAL DOCUMENTS PREPARED BY OTHER PUBLIC AGENCIES

SOUTH COAST AQMD LOG-IN NUMBER PROJECT TITLE	PROJECT DESCRIPTION	TYPE OF DOC.	LEAD AGENCY	COMMENT STATUS
Plans and Regulations LAC230927-05 Harbor LA Community Plans Update#	The project consists of amending the General Plan Land Use Maps, adopting several zoning ordinances, and rezoning all parcels to apply development standards. The project encompasses the communities of Harbor Gateway and Wilmington-Harbor City that are bounded by Interstate 105 to the north, Interstate 710 to the east, State Route 47 to the south, and City of Torrance to the west within the designated AB 617 Wilmington, Carson, West Long Beach community. Reference LAC190814-03 Staff previously provided comments on the Notice of Preparation for the project, which can be accessed at: https://www.aqmd.gov/docs/default-source/ceqa/comment-letters/2023/november-2023/LAC230927-05.pdf Comment Period: 9/21/2023 - 11/20/2023 Public Hearing: 11/9/2023	Draft Environmental Impact Report	City of Los Angeles	Comment letter sent on 11/17/2023

Key:

= Project has potential environmental justice concerns due to the nature and/or location of the project.

LAC = Los Angeles County, ORC = Orange County, RVC = Riverside County, and SBC = San Bernardino County

Notes:

- 1. Disposition may change prior to Governing Board Meeting
- 2. Documents received by the CEQA Intergovernmental Review program but not requiring review are not included in this report.

ATTACHMENT C PROPOSED AIR PERMIT PROJECTS FOR WHICH SOUTH COAST AQMD IS CEQA LEAD AGENCY THROUGH NOVEMBER 30, 2023

PROJECT DESCRIPTION	PROPONENT	TYPE OF	STATUS	CONSULTANT
Quemetco is proposing to modify existing South Coast AQMD permits to allow the facility to recycle more batteries and to eliminate the existing daily idle time of the furnaces. The proposed project will increase the rotary feed drying furnace feed rate limit from 600 to 750 tons per day and increase the amount of total coke material allowed to be processed. In addition, the project will allow the use of petroleum coke in lieu of or in addition to calcined coke, and remove one existing emergency diesel-fueled internal combustion engine (ICE) and install two	Quemetco	DOCUMENT Environmental Impact Report (EIR)	The Draft EIR was released for a 124-day public review and comment period from October 14, 2021 to February 15, 2022 and approximately 200 comment letters were received. Staff held two community meetings, on November 10, 2021 and February 9, 2022, which presented an overview of the proposed project, the CEQA process, detailed analysis of	
new emergency natural gas-fueledICEs.			the potentially significant environmental topic areas, and the existing regulatory safeguards. Written comments submitted relative to the Draft EIR and oral comments made at the community meetings, along with responses will be included in the Final EIR which is currently being prepared by the consultant. After the Draft EIR public comment and review period closed, Quemetco submitted additional applications for other permit modifications which are also being evaluated by staff.	
Sunshine Canyon Landfill is proposing to modify its South Coast AQMD permits for its active landfill gas collection and control system to accommodate the increased collection of landfill gas. The proposed project will: 1) install two new low emission flares with two additional 300-horsepower electric blowers; and 2) increase the landfill gas flow limit of the existing flares.	Sunshine Canyon Landfill	Subsequent Environmental Impact Report (SEIR)	South Coast AQMD staff reviewed and provided comments on the preliminary air quality analysis, health risk assessment (HRA), and Preliminary Draft SEIR which are currently being addressed by the consultant.	SCS Engineers
Tesoro is proposing to modify its Title V permit to: 1) add gas oil as a commodity that can be stored in three of the six new crude oil storage tanks at the Carson Crude Terminal (previously assessed in the May 2017 Final EIR); and 2) drain, clean and decommission Reservoir 502, a 1.5 million barrel concrete lined, wooden-roof topped reservoir used to store gas oil.	Tesoro Refining & Marketing Company, LLC (Tesoro)	Addendum to the Final Environmental Impact Report (EIR) for the May 2017 Tesoro Los Angeles Refinery Integration and Compliance Project (LARIC)	South Coast AQMD staff reviewed and provided comments on the Preliminary Draft Addendum, which are currently being addressed by the consultant.	Environmental Audit, Inc.



BOARD MEETING DA TE: January 5, 2024 AGENDA NO. 8

REPORT: Rule and Control Measure Forecast

SYNOPSIS: This report highlights South Coast AQMD rulemaking activities

and public hearings scheduled for 2024 and provides a summary of

implementation of the 2016 and 2022 AQMPs in 2023.

COMMITTEE: No Committee Review

RECOMMENDED ACTION:

Receive and file.

Wayne Nastri Executive Officer

SLR:MK:IM:JA:ZS

2024 MASTER CALENDAR

The 2024 Master Calendar provides a list of proposed or proposed amended rules for each month, with a brief description, and a notation in the third column indicating if the rulemaking is for an AQMP, either the 2016 AQMP or 2022 AQMP, when adopted, Toxics, AB 617 (for BARCT) or measures identified in an AB 617 Community Emission Reduction Plan (CERP), SIP to address comments or actions from U.S. EPA for a rule that is in an approved SIP, or Other. Rulemaking efforts that are noted for implementation of the 2016 AQMP or 2022 AQMP when adopted, Toxics, and AB 617 are either statutorily required and/or are needed to address a public health concern. Projected emission reductions will be determined during rulemaking.

The following symbols next to the rule number indicate if the rulemaking will be a potentially significant hearing, will reduce criteria pollutants, or is part of the RECLAIM transition. Symbols have been added to indicate the following:

- * This rulemaking may have a substantial number of public comments.
- ⁺ This rulemaking will reduce criteria air contaminants and assist toward attainment of ambient air quality standards.
- # This rulemaking is part of the transition of RECLAIM to a command-and-control regulatory structure.

The following table provides a list of changes since the previous Rule Forecast Report.

1148.1 Oil and Gas Production Wells

Proposed Amended Rule 1148.1 is being moved from March to April 2024 to allow additional time for staff to work with stakeholders to resolve outstanding issues and concerns.

2024 MASTER CALENDAR

Month		Type of
February	Title and Description	Rulemaking
461.1	Gasoline Transfer and Dispensing for Mobile Fueling	Other
	Operations 1 1 1 1 1 1 1 1 1 1 1 1 1 1 1 1 1 1 1	
	Amendments to Rule 461.1 are needed to clarify aviation gasoline is exempt from the rule aligning with the original intent and applicability of	
	the rule.	
	Heather Farr 909.396.3672; CEQA and Socio: Barbara Radlein 909.396.2716	-
April	Title and Description	Type of Rulemaking
1118*+	Control of Emissions from Refinery Flares	AQMP /
	Proposed Amended Rule 1118 will seek to incorporate provisions to	AB 617 CERP
	further reduce flaring at refineries, for clean service flares, and	
	facility thresholds. Other proposed amendments to the rule will	
	improve clarity and remove obsolete provisions. Heather Farr 909.396.3672; CEQA and Socio: Barbara Radlein 909.396.2716	
1135+	Emissions of Oxides of Nitrogen from Electricity Generating	AQMP /
	Facilities	AB 617
	Proposed Amended Rule 1135 will modify provisions for electricity	BARCT
	generating units at Santa Catalina Island to reflect a revised BARCT	
	assessment.	
1146.2#+	Michael Morris 909.396.3282; CEQA and Socio: Barbara Radlein 909.396.2716 Emissions of Oxides of Nitrogen from Large Water Heaters and	AQMP /
11.0.2	Small Boilers and Process Heaters	AB 617
	Proposed Amended Rule 1146.2 will update the NOx emission	BARCT
	limits to reflect BARCT. Other provisions may be added to facilitate	
	the deployment of zero-emission units regulated under the proposed	
	amended rule.	
1148.1*+	Heather Farr 909.396.3672; CEQA and Socio: Barbara Radlein 909.396.2716 Oil and Gas Production Wells	AOMP /
1110.1	Proposed Amendments to Rule 1148.1 are needed to further reduce	AB617 CERP
	emissions from operations and implement early leak detection, odor	
	minimization plans, and enhanced emissions and chemical reporting	
	from oil and drilling sites. Michael Morris 909.396.3282; CEQA and Socio: Barbara Radlein 909.396.2716	

^{*} Potentially significant hearing + Reduce criteria air contaminants and assist toward attainment of ambient air quality standards

[#] Part of the transition of RECLAIM to a command-and-control regulatory structur e

2024 MASTER CALENDAR (Continued)

Month May	Title and Description	Type of Rulemaking
Reg III	Fees	Other
	Regulation III, which is comprised of Rules 301, 303, 304, 304.1,	
	306, 307.1, 308, 309, 311, 313, 314, 315, and 316, will be amended	
	to increase most fees to be consistent with the California Consumer	
	Price Index as established in Rule 320.	
	Kalam Cheung 909.396.3281; CEQA and Socio: Barbara Radlein 909.396.2716	Tr. C
June	Title and Description	Type of
	•	Rulemaking
301	Permitting and Associated Fees	Other
	Proposed Amended Rule 301 will be amended to update the sections	
	regarding Clean Air Act Nonattainment Fee collection, usage and	
	reporting.	
317.1	Kalam Cheung 909.396.3281; CEQA and Socio: Barbara Radlein 909.396.2716 Clean Air Act Nonattainment Fees for the 8-Hour Ozone	Other
317.1	Standards	Other
	Proposed Rule 317.1 establishes the requirements and mechanism to	
	collect penalties from major stationary sources of NOx and VOC for	
	failure to meet the 1997 and 2008 8-hour ozone standard by the	
	applicable attainment date in accordance with the Clean Air Act	
	section 185.	
1.50	Kalam Cheung 909.396.3281; CEQA and Socio: Barbara Radlein 909.396.2716	
463	Organic Liquid Storage	AQMP /
	Proposed Amended Rule 463 will address the current test method	AB 617 CERP
	and improve the effectiveness, enforceability, and clarity of the rule.	Other
	Proposed amendments may also be needed to ensure consistency	
	with Rule 1178. Michael Morris 909.396.3282; CEQA and Socio: Barbara Radlein 909.396.2716	
	Melate Horris 707.370.3202, Chon and Botto. Burbara Ration 707.370.2710	

^{*} Potentially significant hearing + Reduce criteria air contaminants and assist toward attainment of ambient air quality standards

[#] Part of the transition of RECLAIM to a command-and-control regulatory structur e

2024 MASTER CALENDAR (Continued)

Month	Title and Description	Type of
Third Quarter	Title and Description	Rulemaking
1159.1#	Control of NOx Emissions from Nitric Acid Tanks	AQMP /
	Proposed Rule 1159.1 will establish requirements to reduce NOx	AB 617
	emissions from nitric acid units that will apply to RECLAIM, former	BARCT
	RECLAIM, and non-RECLAIM facilities.	
1173+	Kalam Cheung 909.396.3281; CEQA and Socio: Barbara Radlein 909.396.2716 Control of Volatile Organic Compound Leaks and Releases from	AQMP /
11/3	Components at Petroleum Facilities and Chemical Plants	AB 617 CERP
	Proposed Amended Rule 1173 will further reduce emissions from	AD 017 CLICI
	petroleum and chemical plants by requiring early leak detection	
	approaches.	
	Michael Morris 909.396.3282; CEQA and Socio: Barbara Radlein 909.396.2716	
1445*	Control of Toxic Emissions from Laser Arc Cutting	Toxics /
	Proposed Rule 1445 will establish requirements to reduce	AB 617 CERP
	hexavalent chromium and other metal toxic air contaminant	
	particulate emissions from laser arc cutting.	
2306*+	Kalam Cheung 909.396.3281; CEQA and Socio: Barbara Radlein 909.396.2716 Intermodal Railyard Indirect Source Rule	AQMP /
316.2	Fees for Rule 2306	AB 617 CERP
310.2	Proposed Rule 2306 will establish requirements to minimize	71B 017 CERT
	emissions from indirect sources associated with new and existing	
	railyards. Proposed Rule 316.2 will establish fees to recover the	
	South Coast AQMD 's anticipated cost of implementing Proposed	
	Rule 2306.	
	Elaine Shen 909.396.2715; CEQA and Socio: Barbara Radlein 909.396.2716	
Fourth	Title and Description	Type of
Quarter	Title and Description	Rulemaking
1111	Reduction of NOx Emissions from Natural-Gas-Fired, Fan-Type	AQMP
	Central Furnaces	
	Proposed Amended Rule 1111 will implement the 2022 AQMP	
	control measure R-CMB-02 requiring zero emission residential	
	space heating.	
1121*	Heather Farr 909.396.3672; CEQA and Socio: Barbara Radlein 909.396.2716 Control of Nitrogen Oxides from Residential Type, Natural-Gas-	AQMP
1121	Fired Water Heaters	71/21/11
	Proposed amendments may be needed to further reduce NOx	
	emissions from water heaters.	
	Heather Farr 909.396.3672; CEQA and Socio: Barbara Radlein 909.396.2716	

^{*} Potentially significant hearing

⁺ Reduce criteria air contaminants and assist toward attainment of ambient air quality standards

[#] Part of the transition of RECLAIM to a command-and-control regulatory structur e

2024 MASTER CALENDAR (Continued)

Month		Type of
Fourth	Title and Description	Rulemaking
Quarter		
1165	Control of Emissions from Incinerators	AQMP /
	Proposed Rule 1165 will establish emission standards, source	Other
	testing, and monitoring, recordkeeping, and reporting requirements	
	for incinerators.	
1.401	Michael Morris 909.396.3282; CEQA and Socio: Barbara Radlein 909.396.2716	T ' /
1401	New Source Review of Toxic Air Contaminants	Toxics /
	Proposed Amended Rule 1401 will amend Table 1 to include new	Other
	toxic air contaminants identified by California Office of	
	Environmental Health Hazard Assessment (OEHHA).	
Regulation	Kalam Cheung 909.396. 3281; CEQA and Socio: Barbara Radlein 909.396.2716 New Source Review	AQMP
XIII *#	Proposed Amended Regulation XIII will revise New Source Review	AQMI
AIII	provisions to address facilities that are transitioning from RECLAIM	
	to a command-and-control regulatory structure and to address	
	comments from U.S. EPA. Additional rules under Regulation XIII	
	may be needed to address offsets and other provisions under	
	1	
	Regulation XIII. Michael Morris 909.396.3282; CEQA and Socio: Barbara Radlein 909.396.2716	
Regulation	RECLAIM	AQMP
XX *#	Proposed Amended Regulation XX will address the transition of	
	NOx RECLAIM facilities to a command-and-control regulatory	
	structure.	
	Michael Morris 909.396.3282; CEQA and Socio: Barbara Radlein 909.396.2716	
2304*+	Indirect Source Rule for Commercial Marine Ports – Container	AQMP /
	Terminals	AB 617 CERP
316.1	Fees for Rule 2304	
	Proposed Rule 2304 will establish requirements to reduce emissions	
	from indirect sources related to marine ports. Proposed Rule 316.1	
	will establish fees to recover the South Coast AQMD 's anticipated	
	cost of implementing Proposed Rule 2304. Elaine Shen 909 396. 2715; CEQA and Socio: Barbara Radlein 909.396.2716	

^{*} Potentially significant hearing + Reduce criteria air contaminants and assist toward attainment of ambient air quality standards

[#] Part of the transition of RECLAIM to a command-and-control regulatory structur e

2024 To-Be-Determined

2024	Title and Description	Type of Rulemaking
102	Definition of Terms Proposed amendments may be needed to update and add definitions, and potentially modify exemptions. **TBD; CEQA and Socio: Barbara Radlein 909.396.2716**	Other
103	Definition of Geographical Areas Proposed amendments are needed to update geographic areas to be consistent with state and federal references to those geographic areas. **TBD; CEQA and Socio: Barbara Radlein 909.396.2716**	Other
209	Transfer and Voiding of Permits Proposed amendments may be needed to clarify requirements for change of ownership and permits and the assessment of associated fees. Kalam Cheung 909.396.3281; CEQA and Socio: Barbara Radlein 909.396.2716	Other
223	Emission Reduction Permits for Large Confined Animal Facilities Proposed Amended Rule 223 will seek additional ammonia emission reductions from large, confined animal facilities by lowering the applicability threshold. Proposed amendments will implement BCM-04 in the 2016 AQMP. TBD; CEOA and Socio: Barbara Radlein 909.396.2716	AQMP
403	Fugitive Dust Proposed Amended Rule 403 will seek to remove outdated provisions and clarify existing provisions to enhance compliance. TBD; CEQA and Socio: Barbara Radlein 909.396.2716	Other
403.1	Supplemental Fugitive Dust Control Requirements for Coachella Valley Sources Proposed Amended Rule 403.1 will clarify existing requirements for dust control and remove outdated provisions contained in supporting documents for Rule 403.1. TBD; CEQA and Socio: Barbara Radlein 909.396.2716	Other
407#	Liquid and Gaseous Air Contaminants Proposed Amended Rule 407 will update SOx emission limits to reflect Best Available Retrofit Control Technology, if needed, remove exemptions for RECLAIM facilities, and update monitoring, reporting, and recordkeeping requirements. **TBD; CEQA and Socio: Barbara Radlein 909.396.2716**	AB 617 BARCT

^{*} Potentially significant hearing + Reduce criteria air contaminants and assist toward attainment of ambient air quality standards

[#] Part of the transition of RECLAIM to a command-and-control regulatory structur e

2024	Title and Description	Type of Rulemaking
410	Odors from Transfer Stations and Material Recovery Facilities	Other
	Proposed Amended Rule 410 will clarify existing provisions.	
	Additional provisions may be needed to address activities	
	associated with diversion of food waste to transfer stations or	
	material recovery facilities.	
425	TBD; CEQA and Socio: Barbara Radlein 909.396.2716 Odors from Cannabis Processing	Other
423	Proposed Rule 425 will establish requirements for control of odors	Other
	from cannabis processing.	
	TBD; CEQA and Socio: Barbara Radlein 909.396.2716	
430	Breakdown Provisions	RECLAIM /
	Amendments to Rule 430 will be needed to remove exemptions for	Other
	facilities that exit the RECLAIM program and update references to	
	CEMS rules. Other amendments may be needed to address current	
	policies from U.S. EPA regarding startup, shutdown, and	
	malfunction requirements. TBD; CEQA and Socio: Barbara Radlein 909.396.2716	
431.1#	Sulfur Content of Gaseous Fuels	AB 617
	Proposed Amended Rule 431.1 will assess exemptions, including	BARCT /
	RECLAIM, and update other provisions, if needed.	AB 617 CERP
	Heather Farr 909.396.3672; CEQA and Socio: Barbara Radlein 909.396.2716	
431.2#	Sulfur Content of Liquid Fuels	AB 617
	Proposed Amended Rule 431.2 will assess exemptions, including	BARCT /
	RECLAIM, and update other provisions, if needed. Heather Farr 909.396.3672; CEQA and Socio: Barbara Radlein 909.396.2716	AB 617 CERP
431.3#	Sulfur Content of Fossil Fuels	AB 617
	Proposed Amended Rule 431.3 will assess exemptions, including	BARCT /
	RECLAIM, and update other provisions, if needed. Heather Farr 909.396.3672; CEQA and Socio: Barbara Radlein 909.396.2716	AB 617 CERP
444	Open Burning	Other
	Amendments may be needed to clarify existing provisions. TBD; CEQA and Socio: Barbara Radlein 909.396.2716	
445*	Wood Burning Devices	AQMP
	Proposed Amended Rule 445 will address additional U.S. EPA	
	requirements for Best Available Control Measures and potentially	
	address ozone contingency measure requirements for the Coachella	
	Valley. Amendments may be needed to revise the penalty structure	
	for violations on No Burn Days during the wood burning season. TBD; CEQA and Socio: Barbara Radlein 909.396.2716	

^{*} Potentially significant hearing + Reduce criteria air contaminants and assist toward attainment of ambient air quality standards

[#] Part of the transition of RECLAIM to a command-and-control regulatory structur e

2024	Title and Description	Type of Rulemaking
461	Gasoline Transfer and Dispensing	Other
	Amendments to Rule 461 may be needed to address potential	
	regulatory gaps.	
462	TBD; CEQA and Socio: Barbara Radlein 909.396.2716	Other
402	Organic Liquid Loading Proposed Amended Pule 462 will incorporate the use of advanced	Other
	Proposed Amended Rule 462 will incorporate the use of advanced techniques to detect fugitive emissions and Facility Vapor Leak.	
	Other amendments may be needed to streamline implementation	
	and add clarity.	
	TBD; CEQA and Socio: Barbara Radlein 909.396.2716	
468#	Sulfur Recovery Units	AB 617
	Proposed Amended Rule 468 will update SOx emission limits to	BARCT
	reflect Best Available Retrofit Control Technology, if needed,	
	remove exemptions for RECLAIM facilities, and update	
	monitoring, reporting, and recordkeeping requirements. TBD; CEQA and Socio: Barbara Radlein 909.396.2716	
469#	Sulfuric Acid Units	AB 617
	Proposed Amended Rule 469 will update SOx emission limits to	BARCT
	reflect Best Available Retrofit Control Technology, if needed,	
	remove exemptions for RECLAIM facilities, and update	
	monitoring, reporting, and recordkeeping requirements. TBD; CEQA and Socio: Barbara Radlein 909.396.2716	
1101#	Secondary Lead Smelters/Sulfur Oxides	AB 617
	Proposed Amended Rule 1101 will update SOx emission limits to	BARCT
	reflect Best Available Retrofit Control Technology, if needed,	
	remove exemptions for RECLAIM facilities, and update	
	monitoring, reporting, and recordkeeping requirements. TBD; CEQA and Socio: Barbara Radlein 909.396.2716	
1102	Dry Cleaners Using Solvent Other Than Perchloroethylene	AB 617 CERP
	Proposed amendments may be needed to address certain exempt	
	compounds, VOC limits for certain applications, and other	
	amendments to improve clarity. Michael Morris 909.396.3282; CEQA and Socio: Barbara Radlein 909.396.2716	
1105#	Fluid Catalytic Cracking Units SOx	AB 617
	Proposed Amended Rule 1105 will update SOx emission limits to	BARCT /
	reflect Best Available Retrofit Control Technology, if needed,	AB 617 CERP
	remove exemptions for RECLAIM facilities, and update	
	monitoring, reporting, and recordkeeping requirements. TBD; CEQA and Socio: Barbara Radlein 909.396.2716	

^{*} Potentially significant hearing + Reduce criteria air contaminants and assist toward attainment of ambient air quality standards

[#] Part of the transition of RECLAIM to a command-and-control regulatory structur e

2024	Title and Description	Type of Rulemaking
1107	Coating of Metal Parts and Products	Toxics /
	Proposed amendments may be needed to address certain exempt	Other
	compounds, VOC limits for certain applications, and other	
	amendments to improve clarity. Heather Farr 909.396.3672; CEQA and Socio: Barbara Radlein 909.396.2716	
1108	Cutback Asphalt	Toxics /
	Proposed amendments may be needed to address certain exempt	Other
	compounds, VOC limits for certain applications, and other	
	amendments to improve clarity. Heather Farr 909.396.3672; CEQA and Socio: Barbara Radlein 909.396.2716	
1108.1	Emulsified Asphalt	Toxics/
	Proposed amendments may be needed to address certain exempt	Other
	compounds, VOC limits for certain applications, and other	
	amendments to improve clarity. Heather Farr 909.396.3672; CEQA and Socio: Barbara Radlein 909.396.2716	
1110.2* +#	Emissions from Gaseous- and Liquid-Fueled Engines	AQMP /
	Proposed amendments will address use of emergency standby	AB 617
	engines, incorporate possible comments by U.S. EPA for approval	BARCT
	into the SIP, and address monitoring provisions for new engines. Michael Morris 909.396.3282; CEQA and Socio: Barbara Radlein 909.396.2716	
1110.4	Emissions from Emergency Generators	Other /
	Proposed Rule 1110.4 will establish and revise rule provisions to	AQMP
	reduce NOx, CO, and PM emissions from emergency generators. Michael Morris 909.396.3282; CEQA and Socio: Barbara Radlein 909.396.2716	
1113	Architectural Coatings	Other
	Proposed amendments may be needed to address delisted	
	compounds and other amendments to improve clarity and to remove	
	obsolete provisions. Heather Farr 909.396.3672; CEQA and Socio: Barbara Radlein 909.396.2716	
1114	Petroleum Refinery Coking Operations	Other
	Proposed Amended Rule 1114 will seek to add notification	
	requirements when coke particles, liquid and/or gas is ejected from	
	the coke drum during cutting. TBD; CEQA and Socio: Barbara Radlein 909.396.2716	

^{*} Potentially significant hearing + Reduce criteria air contaminants and assist toward attainment of ambient air quality standards

[#] Part of the transition of RECLAIM to a command-and-control regulatory structur e

2024	Title and Description	Type of Rulemaking
1119#	Petroleum Coke Calcining Operations – Oxides of Sulfur	AB 617
	Proposed Amended Rule 1119 will update SOx emission limits to	BARCT /
	reflect Best Available Retrofit Control Technology, if needed,	AB 617 CERP
	remove exemptions for RECLAIM facilities, and update	
	monitoring, reporting, and recordkeeping requirements. TBD; CEQA and Socio: Barbara Radlein 909.396.2716	
1122	Solvent Degreasers	Toxics /
	Proposed amendments may be needed to address certain exempt	Other
	compounds, VOC limits for certain applications, and other	
	amendments to improve clarity. Heather Farr 909.396.3672; CEQA and Socio: Barbara Radlein 909.396.2716	
1124	Aerospace Assembly and Component Manufacturing	Toxics /
	Operations	Other
	Proposed amendments may be needed to address certain exempt	
	compounds, VOC limits for certain applications, and other	
	amendments to improve clarity.	
1125	Heather Farr 909.396.3672; CEQA and Socio: Barbara Radlein 909.396.2716	Tarriag /
1125	Metal Container, Closure, and Coil Coating Operations	Toxics / Other
	Proposed amendments may be needed to address certain exempt compounds, VOC limits for certain applications, and other	Other
	amendments to improve clarity.	
	Heather Farr 909.396.3672; CEQA and Socio: Barbara Radlein 909.396.2716	
1126	Magnet Wire Coating Operations	Toxics /
	Proposed amendments may be needed to address certain exempt	Other
	compounds, VOC limits for certain applications, and other	
	amendments to improve clarity. Heather Farr 909.396.3672; CEQA and Socio: Barbara Radlein 909.396.2716	
1128	Paper, Fabric, and Film Coating Operations	Toxics /
	Proposed amendments may be needed to address certain exempt	Other
	compounds, VOC limits for certain applications, and other	
	amendments to improve clarity. Heather Farr 909.396.3672; CEQA and Socio: Barbara Radlein 909.396.2716	
1130	Graphic Arts	Toxics /
	Proposed amendments may be needed to address certain exempt	Other
	compounds, VOC limits for certain applications, and other	
	amendments to improve clarity. Heather Farr 909.396.3672; CEQA and Socio: Barbara Radlein 909.396.2716	

^{*} Potentially significant hearing + Reduce criteria air contaminants and assist toward attainment of ambient air quality standards

[#] Part of the transition of RECLAIM to a command-and-control regulatory structur e

2024	Title and Description	Type of Rulemaking
1130.1	Screen Printing Operations	Toxics /
	Proposed amendments may be needed to address certain exempt	Other
	compounds, VOC limits for certain applications, and other	
	amendments to improve clarity.	
1133.3	Heather Farr 909.396.3672; CEQA and Socio: Barbara Radlein 909.396.2716 Emission Reductions from Greenwaste Composting Operations	AQMP
1133.3	Proposed Amended Rule 1133.3 will seek additional VOCs and	AQMI
	ammonia emission reductions from greenwaste and foodwaste	
	composting. Proposed amendments will implement BCM-10 in the	
	2016 AQMP.	
	Michael Morris 909.396.3282; CEQA and Socio: Barbara Radlein 909.396.2716	
1136	Wood Products Coatings	Toxics /
	Proposed amendments may be needed to address certain exempt	Other
	compounds, VOC limits for certain applications, and other	
	amendments to improve clarity.	
1138+	Heather Farr 909.396.3672; CEQA and Socio: Barbara Radlein 909.396.2716 Control of Emissions from Restaurant Operations	AQMP
1136	Proposed Amended Rule 1138 will further reduce emissions from	AQMI
	underfired charboilers.	
	Heather Farr 909.396.3672; CEQA and Socio: Barbara Radlein 909.396.2716	
1142	Marine Tank Vessel Operations	Other
	Proposed Amended Rule 1142 will address VOC and hydrogen	
	sulfide emissions from marine tank vessel operations, applicability,	
	noticing requirements, and provide clarifications.	
1143	TBD; CEQA and Socio: Barbara Radlein 909.396.2716 Consumer Paint Thinners and Multi-Purpose Solvents	Toxics /
1173	Proposed amendments may be needed to address certain exempt	Other
	compounds, VOC limits for certain applications, and other	Other
	amendments to improve clarity.	
	Heather Farr 909.396.3672; CEQA and Socio: Barbara Radlein 909.396.2716	
1144	Metalworking Fluids and Direct-Contact Lubricants	Toxics /
	Proposed amendments may be needed to address certain exempt	Other
	compounds, VOC limits for certain applications, and other	
	amendments to improve clarity. Heather Farr 909.396.3672; CEQA and Socio: Barbara Radlein 909.396.2716	
1145	Plastic, Rubber, Leather, and Glass Coatings	Toxics /
	Proposed amendments may be needed to address certain exempt	Other
	compounds, VOC limits for certain applications, and other	
	amendments to improve clarity. Heather Farr 909.396.3672; CEQA and Socio: Barbara Radlein 909.396.2716	

^{*} Potentially significant hearing + Reduce criteria air contaminants and assist toward attainment of ambient air quality standards

[#] Part of the transition of RECLAIM to a command-and-control regulatory structur e

2024	Title and Description	Type of Rulemaking
1146	Emissions of Oxides of Nitrogen from Industrial, Institutional,	Other
	and Commercial Boilers, Steam Generators, and Process	
	Heaters	
	Proposed amendments to Rule 1146 may be needed to incorporate	
	comments from U.S. EPA.	
1146.1#	TBD; CEQA and Socio: Barbara Radlein 909.396.2716 Emissions of Oxides of Nitrogen from Small Industrial,	Other
1140.1	Institutional, and Commercial Boilers, Steam Generators, and	Other
	Process Heaters	
	Proposed amendments to Rule 1146.1 may be needed to clarify	
	provisions for industry-specific categories and to incorporate	
	comments from U.S. EPA.	
	Heather Farr 909.396.3672; CEQA and Socio: Barbara Radlein 909.396.2716	
1151	Motor Vehicle and Mobile Equipment Non-Assembly Line	Other /
	Coating Operations	AB 617 CERP
	Proposed Amended Rule 1151 will provide clarifications of current	
	requirements and amend provisions to address implementation	
	issues. Heather Farr 909.396.3672; CEQA and Socio: Barbara Radlein 909.396.2716	
1162	Polyester Resin Operations	Toxics /
	Proposed amendments may be needed to address certain exempt	Other
	compounds, VOC limits for certain applications, and other	
	amendments to improve clarity.	
11.00	Heather Farr 909.396.3672; CEQA and Socio: Barbara Radlein 909.396.2716	0.1
1166	Volatile Organic Compound Emissions from Decontamination	Other
	of Soil	
	Proposed Amended Rule 1166 will update requirements,	
	specifically concerning notifications and usage of mitigation plans	
	(site specific versus various locations). Michael Morris 909.396.3282; CEQA and Socio: Barbara Radlein 909.396.2716	
1171	Solvent Cleaning Operations	Toxics /
	Proposed Amendments to Rule 1171 may be needed to address	Other
	certain exempt chemicals and compliance issues.	
1174	Michael Morris 909.396.3282; CEQA and Socio: Barbara Radlein 909.396.2716	A OMD /
1174	Control of Volatile Organic Compound Emissions from the	AQMP /
	Ignition of Barbecue Charcoal	Other
	Proposed amendments may be needed to address certain exempt	
	compounds, VOC limits for certain applications, and other amendments to improve clarity.	
	Heather Farr 909.396.3672; CEQA and Socio: Barbara Radlein 909.396.2716	

^{*} Potentially significant hearing

+ Reduce criteria air contaminants and assist toward attainment of ambient air quality standards

[#] Part of the transition of RECLAIM to a command-and-control regulatory structur e

2024	Title and Description	Type of Rulemaking
1176	VOC Emissions from Wastewater Systems	Other /
	Proposed Amended Rule 1176 will c larify the applicability of the	AB 617 CERP
	rule to include bulk terminals under definition of "Industrial	
	Facilities," and streamline and clarify provisions.	
1106 1 1101	TBD; CEQA and Socio: Barbara Radlein 909.396.2716 Fleet Rules	A OM (D)
		AQMP /
	Proposed amendments to Rules 1186.1, 1191, 1192, 1193, 1194,	Other
1194, 1195, 1196*+	1195, 1196 will seek to align South Coast AQMD fleet rules with	
1190	CARB's final Advanced Clean Fleets regulation should it be adopted.	
	Vicki White 909.396.3436; CEQA and Socio: Barbara Radlein 909.396.2716	
1403*	Asbestos Emissions from Demolition/Renovation Activities	Toxics
	Proposed Amended Rule 1403 will enhance implementation,	
	improve rule enforceability, update provisions, notifications,	
	exemptions, and align provisions with the applicable U.S. EPA	
	National Emission Standard for Hazardous Air Pollutants	
	(NESHAP) and other state and local requirements as necessary.	
1.40.4	Kalam Cheung 909.396.3281; CEQA and Socio: Barbara Radlein 909.396.2716	T /
1404	Hexavalent Chromium Emissions from Cooling Towers	Toxics /
	Amendments may be needed to provide additional clarifications	AQMP
	regarding use of process water that is associated with sources that	
	have the potential to contain chromium in cooling towers and address VOC emissions.	
	TBD; CEQA and Socio: Barbara Radlein 909.396.2716	
1411	Recovery or Recycling of Refrigerants from Motor Vehicle Air	Toxics
	Conditioners	
	Proposed Amended Rule 1411 seeks amendments to coincide with	
	Section 609 of the Clean Air Act.	
1.41.5	TBD; CEQA and Socio: Barbara Radlein 909.396.2716	0.1
	Reduction of Refrigerant Emissions from Stationary Air	Other
1415.1	Conditioning Systems, and Reduction of Refrigerant Emissions	
	from Stationary Refrigeration Systems	
	Proposed Amended Rules 1415 and 1415.1 will align requirements	
	with the proposed CARB Refrigerant Management Program and	
	U.S. EPA 's Significant New Alternatives Policy Rule provisions	
	relative to prohibitions on specific hydrofluorocarbons. TBD; CEQA and Socio: Barbara Radlein 909.396.2716	

^{*} Potentially significant hearing + Reduce criteria air contaminants and assist toward attainment of ambient air quality standards

[#] Part of the transition of RECLAIM to a command-and-control regulatory structur e

2024	Title and Description	Type of Rulemaking
1420	Emissions Standard for Lead	Toxics
	Proposed Amended Rule 1420 will update requirements to	
	address arsenic emissions to close a regulatory gap between Rule	
	1420 and Rule 1407 - Control of Emissions of Arsenic,	
	Cadmium, and Nickel from Non-Ferrous Metal Melting	
	Operations. Other provisions may be needed to address storage	
	and handling requirements, and revise closure requirements. Michael Morris 909.396.3282; CEQA and Socio: Barbara Radlein 909.396.2716	
1420.1	Emission Standards for Lead and Other Toxic Air	Toxics
	Contaminants from Large Lead-Acid Battery Recycling Facilities	
	Proposed Amendments are needed to update applicable test	
	methods and provide clarifications regarding submittal of a	
	source-test protocol. Additional amendments may be needed to	
	address monitoring and post closure requirements. Michael Morris 909.396.3282; CEQA and Socio: Barbara Radlein 909.396.2716	
1420.2	Emission Standards for Lead from Metal Melting Facilities	Toxics
	Proposed Amended Rule 1420.2 will update requirements to	
	address arsenic emissions to close a regulatory gap between Rule	
	1420 and Rule 1407 - Control of Emissions of Arsenic,	
	Cadmium, and Nickel from Non-Ferrous Metal Melting	
	Operations. Additional amendments may be needed to address	
	monitoring and post closure requirements. Kalam Cheung 909.396.3281; CEQA and Socio: Barbara Radlein 909.396.2716	
1420.3	Emissions Standards for Lead from Firing Ranges	Toxics /
	Proposed Rule 1420.3 will establish requirements to address lead	Other
	emissions from firing ranges. Kalam Cheung 909.396.3281; CEQA and Socio: Barbara Radlein 909.396.2716	
1426.1	Hexavalent Chromium Emissions from Metal Finishing	Toxics
	Operations	
	Proposed Rule 1426.1 will reduce hexavalent chromium emissions	
	from heated chromium tanks used at facilities with metal finishing	
	operations that are not subject to Rule 1469. Kalam Cheung 909.396.3281; CEQA and Socio: Barbara Radlein 909.396.2716	

^{*} Potentially significant hearing + Reduce criteria air contaminants and assist toward attainment of ambient air quality standards

[#] Part of the transition of RECLAIM to a command-and-control regulatory structur e

Title and Description	Type of Rulemaking		
Control of Toxic Air Contaminant Emissions from Metal	AQMP /		
Heating Operations	AB 617 CERP		
Proposed Rule 1435 will establish requirements to reduce point			
source and fugitive toxic air contaminants including hexavalent			
chromium emissions from heat treating processes. Proposed Rule			
1435 will also include monitoring, reporting, and recordkeeping			
requirements.			
	TD .		
· ·	Toxics		
•			
	Toxics /		
	AB 617 CERP		
Kalam Cheung 909.396.3281; CEQA and Socio: Barbara Radlein 909.396.2716			
	Toxics		
Contaminants			
Amendments may be needed for residential cleanup projects. Michael Morris 909.396.3282; CEQA and Socio: Barbara Radlein 909.396.2716			
Control of Particulate Emissions from Demolition of Buildings	Toxics		
Proposed Rule 1466.1 will establish requirements to minimize PM			
emissions during the demolition of buildings that housed equipment			
and processes with metal toxic air contaminants and pollution			
control equipment. Michael Morris 909 396 3282: CEO4 and Socio: Barbara Radlein 909 396 2716			
	Control of Toxic Air Contaminant Emissions from Metal Heating Operations Proposed Rule 1435 will establish requirements to reduce point source and fugitive toxic air contaminants including hexavalent chromium emissions from heat treating processes. Proposed Rule 1435 will also include monitoring, reporting, and recordkeeping requirements. **Kalam Cheung 909.396.3281; CEQA and Socio: Barbara Radlein 909.396.2716* Control of Methylene Chloride Emissions Proposed Rule 1450 will reduce methylene chloride emissions from furniture stripping and establish monitoring, reporting, and recordkeeping requirements. **Michael Morris 909.396.3282; CEQA and Socio: Barbara Radlein 909.396.2716* Control of Hexavalent Chromium Emissions from Torch Cutting and Welding Proposed Rule 1455 will establish requirements to reduce hexavalent chromium emissions from torch cutting and welding of chromium alloys. **Kalam Cheung 909.396.3281; CEQA and Socio: Barbara Radlein 909.396.2716* Control of Particulate Emissions from Soils with Toxic Air Contaminants Amendments may be needed for residential cleanup projects. **Michael Morris 909.396.3282; CEQA and Socio: Barbara Radlein 909.396.2716* Control of Particulate Emissions from Demolition of Buildings Proposed Rule 1466.1 will establish requirements to minimize PM emissions during the demolition of buildings that housed equipment and processes with metal toxic air contaminants and pollution		

^{*} Potentially significant hearing + Reduce criteria air contaminants and assist toward attainment of ambient air quality standards

[#] Part of the transition of RECLAIM to a command-and-control regulatory structur e

2024	Title and Description	Type of Rulemaking
1469	Hexavalent Chromium Emissions from Chromium	Toxics
	Electroplating and Chromic Acid Anodizing Operations	
	Amendments to Rule 1469 may be needed to address potential	
	changes with the CARB's Hexavalent Chromium Airborne Toxic	
	Control Measure for Chrome Plating and Chromic Acid Anodizing	
	Operations.	
1.470	Kalam Cheung 909.396.3281; CEQA and Socio: Barbara Radlein 909.396.2716	A ON (D. /
1470	Requirements for Stationary Diesel-Fueled Internal Combustion	AQMP /
	and Other Compression Ignition Engines	Toxics
	Proposed Amended Rule 1470 seeks to reduce NOx emissions from	
	stationary internal combustion engines (ICEs) by replacing older ICEs with alternative cleaner technology.	
	Michael Morris 909.396.3282; CEQA and Socio: Barbara Radlein 909.396.2716	
1470.1	Emissions from Emergency Standby Diesel-Fueled Engines	AQMP /
	Proposed Rule 1470.1 seeks to reduce NOx emissions from	Toxics
	emergency standby internal combustion engines (ICEs) by replacing	
	older ICEs and requiring the use of commercially available lower	
	emission fuels, such as renewable diesel.	
1.472	Michael Morris 909.396.3282; CEQA and Socio: Barbara Radlein 909.396.2716	. ·
1472	Requirements for Facilities with Multiple Stationary Emergency	Toxics
	Standby Diesel-Fueled Internal Combustion Engines	
	Proposed Amended Rule 1472 will remove provisions that are no	
	longer applicable, update and streamline provisions to reflect the	
	latest OEHHA Health Risk Assessment Guidelines and assess the	
	need for Compliance Plans. Michael Morris 909.396.3282; CEQA and Socio: Barbara Radlein 909.396.2716	
1480.1	Ambient Monitoring and Sampling of Gaseous Toxic Air	Toxics
1100.1	Contaminants	TOMICS
	Proposed Rule 1480.1 will establish requirements to conduct	
	monitoring and sampling for those facilities identified as significant	
	high-risk level.	
	Heather Farr 909.396.3672; CEQA and Socio: Barbara Radlein 909.396.2716	
1901	General Conformity	AQMP
	Proposed Amended Rule 1901 will establish a new General	
	Conformity determination process for applicable projects receiving	
	federal funding or approval.	
	TBD; CEQA and Socio: Barbara Radlein 909.396.2716	

^{*} Potentially significant hearing + Reduce criteria air contaminants and assist toward attainment of ambient air quality standards

[#] Part of the transition of RECLAIM to a command-and-control regulatory structur e

2024	Title and Description	Type of
	· ·	Rulemaking
Regulation XX	RECLAIM - Requirements for Oxides of Sulfur (SOx)	RECLAIM /
	Emissions	Other
	Amendments to Regulation XX rules to address SOx requirements at	
	RECLAIM facilities if there is consideration to transition SOx	
	RECLAIM to command-and-control regulatory structure. Michael Morris 909.396.3282; CEQA and Socio: Barbara Radlein 909.396.2716	
Regulation	Facility-Based Mobile Sources	AQMP /
XXIII *+	Proposed rules within Regulation XXIII would reduce emissions	AB 617 CERP
	from indirect sources (e.g., facilities that attract mobile sources). Elaine Shen 909.396.2715; CEQA and Socio: Barbara Radlein 909.396.2716	
Regulation II,	Various rule amendments may be needed to meet the requirements	Other / AQMP/
III, IV, V, VIII,	of state and federal laws; implement OEHHA 's latest risk	Toxics /
XI, XI V, XIX,	assessment guidance; incorporate changes from OEHHA to new or	AB 617
XXIII, XXIV,	revised toxic air contaminants or their risk values; address variance	BARCT /
XXX and	issues, emission limits, technology-forcing emission limits, and	AB 617 CERP
XXXV	conflicts with other agency requirements; abate substantial	
	endangerment to public health; apply additional reductions to meet	
	SIP short-term measure commitments; address issues raised by U.S.	
	EPA or CARB for the SIP or for a rule that was submitted into the	
	SIP; and address compliance issues raised by the Hearing Board. In	
	addition, administrative changes could be necessary for Hearing	
	Board procedures, filings, petitions, noticing, etc. Amendments to	
	existing rules may be needed to address use of materials that contain	
	chemicals of concern. The associated rule development or	
	amendments include, but are not limited to, South Coast AQMD	
	existing, or new rules to implement measures in the 2012, 2016 or	
	2022 AQMP. This includes measures in the 2016 AQMP to reduce	
	toxic air contaminants or reduce exposure to air toxics from	
	stationary, mobile, and area sources. Rule adoption or amendments	
	may include updates to provide consistency with CARB Statewide Air Toxic Control Measures, U.S. EPA 's National Emission	
	Standards for Hazardous Air Pollutants, or to address the lead	
	National Ambient Air Quality Standard. Rule adoption or	
	amendments may be needed to implement AB 617 including but not	
	limited to BARCT rules, Community Emission Reduction Plans	
	prepared pursuant to AB 617, or new or amended rules to abate a	
	public health issue identified through emissions testing or ambient	
	monitoring.	

^{*} Potentially significant hearing

+ Reduce criteria air contaminants and assist toward attainment of ambient air quality standards

[#] Part of the transition of RECLAIM to a command-and-control regulatory structur e

The following is a summary of implementation of the 2016and 2022 AQMP in 2023.

Summary of 2016 AQMP and 2022 AQMP Implementation

The 2016 AQMP and 2022 AQMP were adopted, respectively, in March 2017 and December 2022, then subsequently approved by CARB before being submitted to State Implementation Plan (SIP) with the U.S. EPA. Both AQMPs included a comprehensive control strategy with specific control measures to attain upcoming ozone and PM2.5 National Ambient Air Quality Standards.

Staff continued working on fulfilling the Board directive for the 2016 AQMP and Control Measure CMB-05 to require facilities in the RECLAIM Program to implement BARCT. Adoption of these amendments are also needed to meet the requirements of AB 617. From 2018 to 2023, a total of fifteen rules (Rules 1109.1, 1110.2, 1117, 1118.1, 1134, 1135, 1146, 1146.1, 1146.2, 1147, 1147.1, 1147.2, 1150.3, 1153.1 and 1179.1) were adopted/amended as part of the BARCT implementation. Subsequent amendments to Rules 218.1, 218.2, 429, 429.2, 1134 and 1135 were adopted to support the transition of RECLAIM facilities to a command and control regulatory program. With the exception of Rule 1109.1, the total emission reductions resulting from these rules are about 5.9 tpd which are anticipated to be achieved by 2024 (reductions from Rule 1118.1 are allocated to CMB-03). Implementation of Rule 1109.1, adopted by the Board on November 5, 2021, is estimated to reduce NOx emissions by approximately 7.7 to 7.9 tpd upon final implementation. Rule 1159.1, which is the last command and control rule for the RECLAIM transition, will address NOx emissions from nitric acid tanks. Rule 1159.1 is currently under development and is scheduled for Board consideration for adoption in calendar year 2024.

The 2016 AQMP targeted NOx reductions goals of 23 tpd by 2023 and 31 tpd by 2031 to meet the 1997 and 2008 8-hour ozone standards, respectively, and as shown in Table 1, the 2023 goal is anticipated to be met, yet more reductions are needed in future years to achieve the 2031 goal. VOC reductions were targeted at 6.4tpd by 2023 and 9.6 tpd by 2031 so more VOC reductions are necessary. Table 1 provides a complete list of rules that have been adopted as part of the implementation of 2016 AQMP. The 2022 AQMP was recently adopted in December 2022 so future 2032 and 2037 reductions have yet to be fully realized although progress is being made as rules are being amended and adopted as shown in Table 2.

Table 1 2016 AQMP Emission Reductions (tons per day) by Measure/Adoption Date

Control Measure #	Control Measure Title	Adoption Date AQMP Commitment Reduction in Approved Measure/Rule				ion in oved
			2023	2031	2023	2031
	V	OC EMISSIONS*				
CTS-01	Further Emission Reductions from Coatings, Solvents, Adhesives, and Sealants [R1168]	2017	1.0	2.0	1.1	1.1
FUG-01	Improved Leak Detection and Repair [R1178, R1173, R463, R1148.1]		2.0	2.0	0.45	0.61
CMB-01	Transition to Zero and Near-Zero Emission Technologies for Stationary Sources		1.2	2.8		I
CMB-03	Emission Reductions from Non-Refinery Flares [R1118.1]	2018	0.4	0.4	0.014	0.014
ECC-02	Co-Benefits from Existing Residential and Commercial Building Energy Efficiency Measures	2018	0.07	0.3	0.07	
ECC-03	Additional Enhancements in Reducing Existing Residential Building Energy Use		0.2	0.3		
BCM-10	Emission Reductions from Greenwaste Composting [R1133.3]		1.5	1.8		
MSC-02	Application of All Feasible Measures	TBD	TBD	TBD	0.88**	
	TOTAL VO	OC REDUCTIONS	6.4	9.6	2.5	1.7

Table 1 (Continued)
2016 AQMP Emission Reductions (tons per day) by Measure/Adoption Date

Control Measure #	Control Measure Title	Adoption Date	AQI Comm		Reduct Appro Measure	oved
			2023	2031	2023	2031
	PI	M2.5 EMISSIONS				
BCM-01	Further Emission Reductions from Commercial Cooking [R1138]		0.0	3.3		
BCM-04	Emission Reductions from Manure Management Strategies [NH3]		0.26	0.2		
BCM-10	Emission Reductions from Greenwaste Composting [NH3] [R1133.3]		0.1	0.1		
	TOTAL PM	2.5 REDUCTIONS	TBD	3.6		
	+	Ox EMISSIONS*	1	1		1
CMB-01	Transition to Zero and Near-Zero Emission Technologies for Stationary Sources		2.5	6.0		
CMB-02	Emission Reductions from Replacement with Zero or Near-Zero NOx Appliances in Commercial and Residential Applications [R1111]	2018	1.1	2.8	0.87	2.5
CMB-03	Emission Reductions from Non-Refinery Flares [R1118.1]	2018	1.4	1.5	0.2	0.2
CMB-04	Emission Reductions from Restaurant Burners and Residential Cooking		0.8	1.6		
CMB-05	Further NOx Reductions from RECLAIM Assessment	2018-2023	0.0	5.0	9.4***	13.7***

Table 1 (Continued)
2016 AQMP Emission Reductions (tons per day) by Measure/Adoption Date

Control Measure #	Control Measure Title	Adoption Date	AQMP Commitment		Reduction in Approved Measure/Rule(s)	
			2023	2031	2023	2031
	NOx EM	MISSIONS (CONTINU	ED)			
ECC-02	Co-Benefits from Existing Residential and Commercial Building Energy Efficiency Measures	2018	0.3	1.1	0.3****	I
ECC-03	Additional Enhancements in Reducing Existing Residential Building Energy Use		1.2	2.1		ı
MOB-03	Emission Reductions at Warehouse Distribution Centers [R2305]	2021	TBD	TBD	0.7 to 1.5*****	1.5 to 3.0****
MOB-04	Emission Reductions at Commercial Airports [R2304]	2019	TBD	TBD	0.5	0.37
MOB-10	Extension of the SOON Provision for Construction/Industrial Equipment	Ongoing	1.9	1.9	****	TBD
MOB-11	Extended Exchange Program	Ongoing	2.9	1.0	<0.1	TBD
MOB-14	Emission Reductions from Incentive Programs	Ongoing	11	7.8	11.2	TBD
	TOTAL NOx	REDUCTIONS	23.1	31.0	23.3 to 24.1	18.3 to 19.8

^{*} SIP commitments in the 2016 AQMP for VOC and NOx use a summer planning inventory, whereas expected emission reductions shown in this table are based on annual average inventories estimated during development of specific rules/measures. Annual average inventories for VOC and NOx are generally lower than summer planning inventories, hence this table shows conservatively low emission reductions relative to SIP commitments.

^{**} Includes emission reductions from Rule 1113 amendment adopted in February 2016, which was not reflected in the 2016 AQMP emission inventory.

^{***} Reflects emission reductions from Rules 1109.1, 1110.2, 1117, 1134, 1135, 1146 series, 1147 series, 1150.3, 1153.1 and 1179.1 (adopted from 2018 to 2023, with partial reductions of 3.7 tpd and 5.8 tpd by 2023 and 2031, respectively for Rule 1109.1). The specific

emission reductions by 2023/2031 vary depending on the implementation schedule of each rule. There may be partial overlap between the emission reductions shown and those achieved from the RECLAIM shave as described in the 2015 amendment of Rule 2002. In addition, part of these emission reductions resulting from non-RECLAIM facilities satisfy commitments for CMB-01 and CMB-02.

**** A linear extrapolation was used to estimate emission reductions from ECC-02 which are cobenefits from the adoption of State policies, such as SB350 and Title 24.

***** SIP credit subject to EPA 's approval.

Table 2 2022 AQMP Emission Reductions (tons per day) by Measure /Attainment Date

Control Measure #	Control Measure Title	AQMP Commitment		Reduction in Approved Measure/Rule(s)	
Measure #		2032	2037	2032	2037
R-CMB-01a	Emission Reductions from Replacement with Zero Emission or Low NOx Appliances - Residential Water Heating [NOx]	0.46	1.25		
R-CMB-02a	Emission Reductions from Replacement with Zero Emission or Low NOx Appliances - Residential Space Heating [NOx]	0.44	1.17		
R-CMB-03	Emissions Reductions from Residential Cooking Devices [NOx]	0.29	0.79		
R-CMB-04	Emission Reductions from Replacement with Zero Emission or Low NOx Appliances - Residential Other Combustion Sources [NOx]	1.15	3.09	-	_
C-CMB-01a	Emission Reductions from Replacement with Zero Emission or Low NOx Appliances - Commercial Water Heating [NOx]	0.04	0.25	-	_
C-CMB-02a	Emission Reductions from Replacement with Zero Emission or Low NOx Appliances - Commercial Space Heating [NOx]	0.04	0.21		
C-CMB-03	Emission Reductions from Commercial Cooking Devices [NOx]	0.21	0.64		

^{*****} Estimated reductions for MOB-10 included in MOB-14.

Table 2 (Continued)
2022 AQMP Emission Reductions (tons per day) by Measure/ Attainment Date

Control Measure #	Control Measure Title	AQMP Commitment		Reduction in Approved Measure/Rule(s)	
Measure #		2032	2037	2032	2037
C-CMB-04	Emission Reductions from Commercial Cooking Devices [NOx]	0.00	2.25	-	
C-CMB-05	NOx Reductions from Small Miscellaneous Commercial Combustion Equipment (Non- Permitted) [NOx]	0.00	5.14		
L-CMB-01	NOx Reductions from RECLAIM Facilities [NOx]	0.00	0.31	-	
L-CMB-02	Reductions from Boilers and Process Heaters (Permitted) [NOx]	0.00	0.45	-	_
L-CMB-03	NOx Emission Reductions from Permitted Non- Emergency Internal Combustion Engines [NOx]	0.00	0.34	I	-
L-CMB-04	Emission Reductions from Emergency Standby Engines (Permitted) [NOx, VOCs] [R1110.4]	0.00	2.04	-	-
L-CMB-05	NOx Emission Reductions from Large Turbines [NOx] [R1134]	0.00	0.07	I	-
L-CMB-06	NOx Emission Reductions from Electricity Generating Facilities [NOx] [R1135]	0.09	0.91	-	_
L-CMB-07	Emission Reductions from Petroleum Refineries [NOx]	0.00	0.89	_	_
L-CMB-08	NOx Emission Reductions from Combustion Equipment at Landfills and Publicly Owned Treatment Works [NOx] [R1150.3]	0.00	0.33	0.15	0.15

Table 2 (Continued)
2022 AQMP Emission Reductions (tons per day) by Measure/ Attainment Date

Control Measure #	Control Measure Title	AQMP Commitment		Reduction in Approved Measure/Rule(s)	
Measure #		2032	2037	2032	2037
L-CMB-09	NOx Reductions from Incinerators [NOx]	0.00	0.90		
L-CMB-10	NOx Reductions from Miscellaneous Permitted Equipment [NOx]	0.00	1.01		
TOTAL N	Ox Emission Reductions (tpd)	2.72	22.07	0.15	0.15
ECC-01	Co-Benefits from Existing and Future Greenhouse Gas Programs, Policies, and Incentives [NOx]	TBD	TBD ^b		-
ECC-02	Co-Benefits from Existing and Future Residential and Commercial Building Energy Efficiency Measures [NOx, VOCs]	TBD	TBD		
ECC-03	Additional Enhancements in Reducing Existing Residential Building Energy Use [NOx, VOCs]	TBD	TBD		
FUG-01	Improved Leak Detection and Repair [VOCs] [R1178, R1173, R463, R1148.1]	0.6	0.6	0.45	0.73
FUG-02	Emission Reductions from Industrial Cooling Towers [VOCs]	TBD	TBD		-
CTS-01	Further Emission Reductions from Coatings, Solvents, Adhesives, and Lubricants [VOCs]	0.5	0.5		
FLX-02	Stationary Source VOC Incentives [VOCs]	TBD	TBD		
BIO-01	Assessing Emissions from Urban Vegetation [VOCs]	TBD	TBD		

Table 2 (Continued)
2022 AQMP Emission Reductions (tons per day) by Measure/ Attainment Date

Control Measure Title Control Measure Title		AQMP Commitment		Reduction in Approved Measure/Rule(s)	
Wieasure #		2032	2037	2032	2037
L-CMB-04 ^c Emission Reductions from Emergency Standby Engines (Permitted) [NOx, VOCs]		0.0	0.1		-
TOTAL VOC Emission Reductions (tpd)		1.1	1.2	0.45	0.73
MCS-01	Application of All Feasible Measures [All Pollutants]	TBD	TBD		
MCS-02	Wildfire Prevention [NOx, PM]	N/A	N/A ^d		
FLX-01	Improved Education and Public Outreach [All Pollutants]	N/A	N/A		

- a W ill be used to assist CARB's control measure, Zero-Emission Standard for Space and Water Heaters included in the 2022 State SIP
- b TBD are reductions to be determined once the measure is further evaluated, the technical assessment is complete, and inventories and cost-effective control approaches are identified, and are not relied upon for attainment demonstration purposes.
- c This is a NOx control measure with co-benefits of VOC reductions.
- d N/A are reductions that cannot be quantified due to the nature of the measure (e.g., outreach) or if the measure is designed to ensure reductions that have been assumed to occur will in fact occur.

In addition, beyond the stationary and area source in the AQMPs, South Coast AQMD continues the implementation of incentive programs for cleaner on-road and off-road mobile sources that generate both NOx and PM emission reductions. These ongoing mobile source programs include Surplus Off-Road Opt-In for NOx (SOON), the extended exchange program, and incentive programs (e.g., Carl Moyer) specified in the 2016 AQMP control measures MOB-10 (Extension of the SOON Provision for Construction/Industrial Equipment), MOB-11 (Extended Exchange Program), and MOB-14 (Emission Reductions from Incentive Programs) along with the 2022 AQMP control measures MOB-05 (Accelerated Retirement of Older Light-Duty and Medium-Duty Vehicles), MOB-06 (Accelerated Retirement of Older On-Road Heavy Duty Vehicles), MOB-08 (Small Off Road Engine Equipment Exchange Program) and MOB-11 (Emission Reductions from Incentive Programs). The Mobile Source Incentive Programs listed in Table 3 includes the number of affected mobile source equipment and emission reductions in tons per year (tpy) for projects approved in year 2023.

TABLE 3
Estimated Emission Reductions Benefits From 2023 Incentive Programs

Program	# of Engines / Equipment / INF Stations	Estimated Emission Reductions NOx (TPY)	Estimated Emission Reductions PM (TPY)	Award Amount
Carl Moyer ¹	805	562.8	15.6	\$179,373,436
Lower-Emission School Bus ²	NA	NA	NA	NA
FARMER Program	27	12.7	1.1	\$2,045,790
Volkswagen Mitigation ³	119	208	NA	\$18,686,965
VIP ⁴	0	0	0	\$0
Replace your Ride	1,212	3.6	0.2	\$9,641,500
TOTAL	2,163	787.1	16.9	\$209,747,691

¹Includes projects located in AB 617 communities; funding allocation towards AB 617 communities are pending ²No new LESBP solicitation in 2023

³Only NOx reduction is required for VW Program

⁴No new ZE truck projects after CARB's adoption of ZE only truck projects in the 2023 VIP Program



BOARD MEETING DATE: January 5, 2024

AGENDA NO. 9

REPORT: Status Report on Major Ongoing and Upcoming Projects for

Information Management

SYNOPSIS: Information Management is responsible for data systems

management services in support of all South Coast AQMD

operations. This action is to provide the monthly status report on

major automation contracts and planned projects.

COMMITTEE: No Committee Review

RECOMMENDED ACTION:

Receive and file.

Wayne Nastri Executive Officer

RMM: XC:DD:HL:dc

Background

Information Management (IM) provides a wide range of information systems and services in support of all South Coast AQMD operations. IM's primary goal is to provide automated tools and systems to implement rules and regulations, and to improve internal efficiencies. The annual Budget and Board-approved amendments to the Budget specify projects planned during the fiscal year to develop, acquire, enhance, or maintain mission-critical information systems.

Summary of Report

The attached report identifies the major projects/contracts or purchases that areongoing or expected to be initiated within the next six months. Information provided for each project includes a brief project description and the schedule associated with known major milestones (issue RFP/RFQ, execute contract, etc.).

Attachment

Information Management Status Report on Major Ongoing and Upcoming Projects During the Next Six Months

ATTACHMENT January 5, 2024 Board Meeting Status Report on Ongoing and Upcoming Projects for Information Management

AQ-SPEC Cloud Platform Phase 2		
Brief description	Integrate separate data systems into the AQ-SPEC cloud-based platform to manage data and build interactive data visualizations and data dashboards for web-bas ed viewing	
Estimated project cost	\$313,350	
Overall project status	In Progres s	
Est. date of completion	4/25/24	
Percentage complete	40%	
LAST 30 days	System development in progress	
NEXT 30 days	System development in progress	

PeopleSoft Electronic Requisition		
Brief description :	This will allow submittal of requisitions online, tracking multiple levels of approval, electronic archival, pre-encumbrance of budget, and streamlined workflow	
Estimated project cost	\$75,800	
Overall project status	In Progress	
Est. date of completion	2/6/24	
Percentage complete	94%	
LAST 30 days	Training and Integrated User Testing for DEI	
NEXT 30 days	Training and Integrated User Testing for Legal	

Wareho	Warehouse Indirect Source Rule Online Reporting Portal Phase 4		
Brief description:	Development of online reporting portal for Rule 2305 -Warehouse Indirect Source		
Estimated project cost	\$250,000		
Overall project status	In Progress		
Est. date of completion	1/26/24		
Percentage complete	60%		
LAST 30 days	Phase 4 System Development in Progress		
NEXT 30 days	Phase 4 System Development in Progress		

Online Application Filing		
Brief description	Enhanced Web application to automate filing of permit applications, Rule 222 equipment and registration for IC engines; implement electronic permit folder and workflow for staff	
Estimated project cost	\$525,000	
Overall project status	In Progress	
Est. date of completion	02/16/24	
Percentage complete	90%	
LAST 30 days	 User Acceptance Testing of Phase 1 of the project (first ten 400-E-XX forms). User Acceptance Testing of next set of Rule 222 forms . 	
NEXT 30 days	 User Acceptance Testing of Phase 1 of the project (first ten 400-E-XX forms User Acceptance Testing of next set of Rule 222 forms 	

Agenda Tracking System		
Brief description	Develop new Agenda Tracking System for submittal, review and approval of Governing Board meeting agenda items	
Estimated project cost	\$250,000	
Overall project status	In Progress	
Est. date of completion	02/6/24	
Percentage complete	85%	
LAST 30 days	System Development in progress	
NEXT 30 days	User Acceptance Testing	

Source Test Tracking System (STTS)		
Brief description	Online STTS will keep track of timelines and quantify the number of test protocols and reports received. System will provide an external online portal to submit source testing protocols and reports, track the review process, and provide integration to all other business units. It will also provide an external dashboard to review the status of a submittal	
Estimated project cost	\$250,000	
Overall project status	In Progress	
Est. date of completion	1/19/24	
Percentage complete	95%	
LAST 30 days	Working on going live	
NEXT 30 days	Go-live	

Compliance System		
Brief description	Develop new Compliance System to help streamline the compliance business process. The new system will provide full integration of incident management, inspection process, field operations and operations dashboard.	
Estimated project cost	\$450,000	
Overall project status	In Progress	
Est. date of completion	9/17/24	
Percentage complete	30%	
LAST 30 days	System development in progress	
NEXT 30 days	System development in progress	

Website Upgrade		
Brief description	Upgrade the Website Content Management System to latest version	
Estimated project cost	\$100,000	
Overall project status	In Progress	
Est. date of completion	2/19/24	
Percentage complete	90%	
LAST 30 days	User Acceptance Testing	
NEXT 30 days	User Acceptance Testing and Training	

Prequalify Vendor List for PCs, Network Hardware, etc.	
Brief description	Establish list of prequalified vendors to provide computer, network, and printer hardware and software, and to purchase desktop computer hardware upgrades
Estimated project cost	\$300,000
Overall project status	In Progress
Est. date of completion	2/2/2024
Percentage complete	20%
LAST 30 days	RFQQ approved on November 3, 2023
NEXT 30 days	Approve Vendors List February 2, 2024

Renewal of HP Server Maintenance & Support		
Brief description	Purchase of maintenance and support services for servers and storage device	
Estimated project cost	\$175,000	
Overall project status	In Progress	
Est. date of completion	4/30/2024	
Percentage complete	0%	
LAST 30 days		
NEXT 30 days	 Request Board approval for HP server maintenance and support April 5, 2024 Execute purchases April 30, 2024 	

Renewal of OnBase Software Support		
Brief description	Authorize the sole source purchase of OnBase software subscription and support for one year	
Estimated project cost	\$175,000	
Overall project status	In Progress	
Est. date of completion	7/30/2024	
Percentage complete	0%	
LAST 30 days		
NEXT 30 days	 Request Board Approval June 7, 2024 Execute purchase July 30, 2024 	

Projects that have been completed within the last 12 months are shown below				
COMPLETED PROJECTS				
PROJECT	DATE COMPLETED			
PeopleSoft HCM (Human Capital Management) upgrade	October 24, 2023			
Carl Moyer Program GMS	October 4, 2023			
Legal Office System - Phase 2	August 31, 2023			
Oracle PeopleSoft Software Support	August 31, 2023			
PeopleSoft E-Requisition deployment for IM division	August 22, 2023			
Renewal of OnBase Software Support	July 31, 2023			
Air Quality Advisory Enhancement	June 30, 2023			
WAIRE Program Online Portal - Initial Site Information Report Enhancement	May 26, 2023			
Renewal of HP Server Maintenance & Support	April 30, 2023			
Purchase of Server and Storage Upgrades	April 30, 2023			
Rule 1180 Monitoring Site and Notification Updates	March 30, 2023			
WAIRE Program Online Portal - Owner AWR Enhancement	February 22, 2023			



BOARD MEETING DATE: January 5, 2024 AGENDA NO. 10

PROPOSAL: Receive and File Annual Report on South Coast AQMD 's Deferred

Compensation Plans

SYNOPSIS: South Coast AQMD sponsors IRS-approved 457(b), 401(a) and

Omnibus Budget Reconciliation Act of 1990 Deferred Compensation Plans for its employees. The Deferred Compensation Plan Annual Report for Plan Year Ending June 2023 is submitted to address the Board's responsibility for monitoring the activities of the Deferred Compensation Plan Committee and ensuring the Committee carries out its fiduciary duties and responsibilities under the Committee Charter. This action is to receive and file the Annual Report.

COMMITTEE: No Committee Review

RECOMMENDED ACTION:

Receive and file.

Wayne Nastri Executive Officer

AJO:mm

Background

South Coast AQMD sponsors and administers 457(b), 401(a) and Omnibus Budget Reconciliation Act of 1990 (OBRA) Deferred Compensation Plans for its employees. The Deferred Compensation Plans, which include the 457(b), 401(a) and OBRA plans, are administered by Empower Retirement, LLC (Empower), one of the largest workplace retirement savings plan providers in the United States. State law governs the fiduciary requirements for the operation and investment of deferred compensation plans sponsored by governmental entities. South Coast AQMD's Governing Board serves a fiduciary role, subject to the duties and obligations under Article XVI, Section 17 of the California Constitution.

To meet its fiduciary responsibilities, the Board has established a Deferred Compensation Plan Committee (Committee) to oversee the administration of the Plans. On May 2, 2008, the Board approved the Committee Charter, formalizing the fiduciary duties and responsibilities of the Committee. The four members of the Committee are the Chief Financial Officer, the Deputy Executive Officer/Administrative and Human Resources, the Human Resources Manager over employee benefits, and the General Counsel.

Pursuant to a 5-year contract, which began January 1, 2022, Empower provides record-keeping and administrative services for the Plans. In addition, South Coast AQMD utilizes the services of an independent, third-party consulting firm, Benefit Financial Services Group, to provide services to the Plans as a fiduciary under a Registered Investment Advisor agreement.

Summary of Report

The Committee meets on a quarterly basis to review the design, investment options, asset allocation, and demographics of the Plans, and to make changes as necessary. During the 2022-23 fiscal year period, the Committee placed one fund on the Watch List due to short-term underperformance and a change in management, updated the Target Date Model allocations, and made several changes to remove and/or replace funds in the Plans. In addition, the 401(a) Plan was expanded to include Executive Staff and Managers.

As of June 30, 2023, the Plans have:

- 1,073 participants (employees and retirees)
- Approximately \$222 million in assets
- Outperformed the 5- and 10-year performance benchmarks

The Annual Report provides detailed information regarding Plan Assets/Demographics, Committee Actions, and Plan Performance.

Proposal

Staff recommends the Board receive and file the Deferred Compensation Plan Annual Report to the Board for Plan Year Ending June 2023.

Attachment

Deferred Compensation Plan Annual Report for Plan Year Ending June 2023



Table of Contents

Section 1

Plan Background

Section 2

Committee Meeting Summary and Plan Updates

Section 3

Plan Assets / Demographics

Section 4

Plan Performance / Cost Benchmarking

Section 5

Appendix





South Coast Air Quality Management District Plan

South Coast Air	r Quality Management District Plan Overview				
Plan Name	South Coast Air Quality Management District 457 Deferred Compensation & 401(a) Defined Contribution Plans				
Inception Date (457 Plan)	January 1, 1987				
Inception Date (401 Plan)	January 1, 2017				
Plan Features (4	457 Plan)				
Plan Year End	June 30 th				
Entry Date	Immediate				
Employee Deferrals	Pre-tax & Roth				
Catch-up	Age 50 & Special 457 Catch-up Contributions				
Employer Contributions	Yes - determined in accordance with the terms of the employment contract				
Default Investm	Default Investment Alternative				
Default Fund	T. Rowe Price Retirement Series				
Service Provide	ers				
Recordkeeper	Empower				
Directed Trustee	Reliance Trust Company				
Plan Advisor	Benefit Financial Services Group ("BFSG")				
Committee Ove	rsight				
Membership	John Olvera (Chair), Bayron Gilchrist, Sujata Jain, and Raquel Arciniega				
Duties	Settlor and Fiduciary				
California Government Code 53213.5 Compliance	The Committee intends for the Plan to comply with the provisions of California Government Code 53213.5 providing Plan fiduciaries with relief from liability for the investment decisions made by participants.				





Fiduciary Updates

Meeting Date	Item	Update
September 14, 2022	Watch List	Placed T. Rowe Price Blue Chip Growth on the Watch List due to underperformance and a change in management.
	Fund Changes	Agreed to make the following changes to the Plans: • Remove American Funds Fundamental Invs and consolidate assets and future contributions to Vanguard Institutional Index. • Replace Fidelity Advisor Small Cap Growth with Fidelity Small Cap Growth. These changes were effective February 9, 2023.
April 11, 2023	Target Date Models Update	The Models were updated on February 13, 2023, to reflect the changes noted above.
June 21, 2023,	Fund Change	Agreed to replace Hartford Healthcare with Vanguard Health Care Index. This change is scheduled to occur on September 18, 2023.



Settlor Updates

Meeting Date	Item	Update
September 14, 2022	401(a) Plan Expansion	The Executive Council agreed to expand the 401(a) Plan to Managers and Executive Staff. Effective January 1, 2023, SCAQMD's matching contributions for these groups are being deposited to the 401(a) Plan.





Range of Investments

wer risk/lower potential reward	D INCOME	BALANCED		EQUITY	Higher risk/higher potential re
CAPITAL PRESERVATION	INCOME	HYBRID	VALUE	BLEND	GROWTH
			ESTIC		
TABLE VALUE	INTERMEDIATE CORE BOND	MODERATE ALLOCATION	LARGE VALUE	LARGE BLEND	LARGE GROWTH
Suaranteed Interest Account	Vanguard Total Bond Market Index Adm	American Funds American Balanced R6	DFA US Large Cap Value I	Vanguard FTSE Social Index Admiral	T. Rowe Price Blue Chip Growth I
			Hartford Dividend and Growth R5	Vanguard Institutional Index I	
	INTERMEDIATE CORE-PLUS BOND		MID VALUE	MID BLEND	MID GROWTH
	Metropolitan West Total Return Bd I		Vanguard Selected Value Inv	Vanguard Mid Cap Index Admiral	Carillon Eagle Mid Cap Growth A
			SMALL VALUE	SMALL BLEND	SMALL GROWTH
			American Beacon Small Cap Value R6	Vanguard Small Cap Index Adm	Fidelity® Small Cap Growth K6
			Vanguard Small Cap Value Index Admiral		
		FOR	EIGN		
				FOREIGN LARGE BLEND	
				Hartford International Opportunities R5	
				Vanguard Developed Markets Index Admiral	
					FOREIGN SMALL/MID GROWTH
					MFS International New Discovery A
				DIVERSIFIED EMERGING MKTS	
				Vanguard Emerging Mkts Stock ldx Adm	
		SPEC	IALTY		
			UTILITIES	REAL ESTATE	HEALTH
			Vanguard Utilities Index Adm	Vanguard Real Estate Index Admiral	Hartford Healthcare R5
					Vanguard Health Care Index Admiral
		ALLO	CATION		
		TARGET DATE SERIES			
		T. Rowe Price Retirement I Series			

Funds listed in Green are scheduled to be add Funds listed in Blue are frozen to contributions Funds listed in Purple represent Default Fund.



Asset Allocation by Fund

Investment Option	2Q 2023	% of Assets	# of Balances
Guaranteed Interest Account	\$84,991,849	38.43%	627
Vanguard Institutional Index I	\$32,110,147	14.52%	445
T. Rowe Price Blue Chip Growth I	\$25,526,482	11.54%	490
Hartford Dividend and Growth R5	\$10,119,098	4.58%	404
Carillon Eagle Mid Cap Growth A	\$6,527,933	2.95%	377
Hartford International Opportunities R5	\$5,596,980	2.53%	393
T. Rowe Price Retirement I 2045 I	\$5,543,438	2.51%	85
American Funds American Balanced R6	\$4,316,779	1.95%	114
T. Rowe Price Retirement I 2035 I	\$4,193,217	1.90%	47
Vanguard Selected Value Inv	\$3,663,821	1.66%	336
Metropolitan West Total Return Bd I	\$3,658,889	1.65%	277
Vanguard Mid Cap Index Admiral	\$3,428,117	1.55%	239
Vanguard Total Bond Market Index Adm	\$3,372,178	1.52%	242
Hartford Healthcare R5	\$3,322,630	1.50%	105
Fidelity® Small Cap Growth K6	\$3,041,861	1.38%	324
American Beacon Small Cap Value R6	\$2,353,069	1.06%	310
Vanguard Small Cap Index Adm	\$2,177,221	0.98%	223
Vanguard FTSE Social Index Admiral	\$1,981,717	0.90%	77
Vanguard Developed Markets Index Admiral	\$1,886,406	0.85%	186
MFS International New Discovery A	\$1,783,697	0.81%	189
Vanguard Small Cap Value Index Admiral	\$1,588,716	0.72%	50
Vanguard Utilities Index Adm	\$1,262,895	0.57%	88
T. Rowe Price Retirement I 2040 I	\$1,437,511	0.65%	27
T. Rowe Price Retirement I 2055 I	\$1,033,951	0.47%	33
T. Rowe Price Retirement I 2025 I	\$991,104	0.45%	18
T. Rowe Price Retirement I 2060 I	\$919,687	0.42%	54
T. Rowe Price Retirement I 2050 I	\$930,619	0.42%	36
Vanguard Real Estate Index Admiral	\$812,935	0.37%	66
Vanguard Emerging Mkts Stock ldx Adm	\$781,676	0.35%	136
DFA US Large Cap Value I	\$780,819	0.35%	147
T. Rowe Price Retirement I 2030 I	\$763,579	0.35%	15
T. Rowe Price Retirement I 2020 I	\$150,859	0.07%	6
T. Rowe Price Retirement I 2065 I	\$50,104	0.02%	10
T. Rowe Price Retirement I 2015 I	\$43,365	0.02%	4
T. Rowe Price Retirement I 2005 I	\$13,427	0.01%	3
T. Rowe Price Retirement I 2010 I	\$9,964	0.00%	4
Subtotal	\$221,166,740	100.00%	1,073
Self-Directed Brokerage Account	\$1,178,559		
Total	\$222,345,300		

1,073

\$207,218

Note: Funds listed in Bold are included in the Target Date Models.

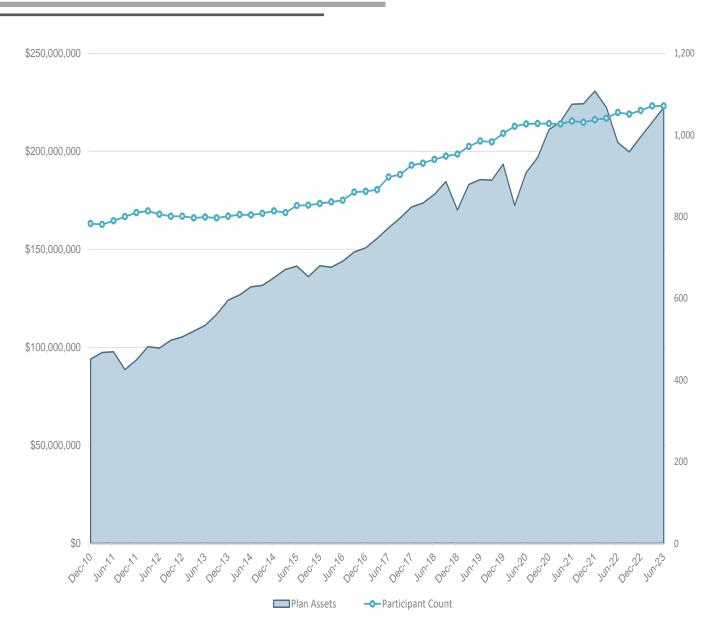
Total # of Participants

Average Account Balance

Note: Personal Choice Retirement Account had 0 balances as of quarter end.



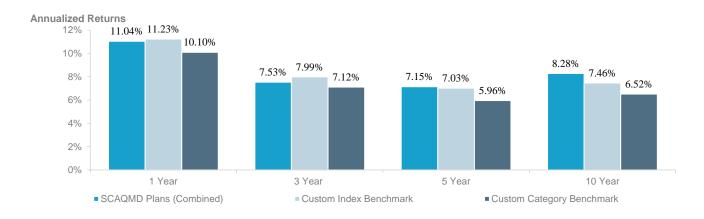
Growth of Plan Assets

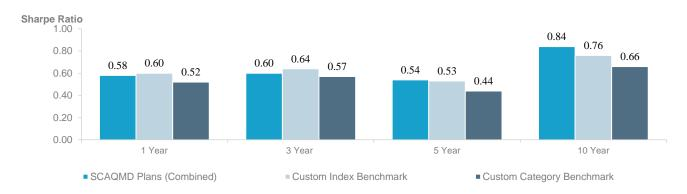




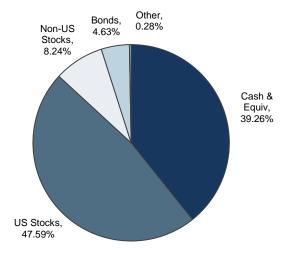


Portfolio Return vs. Custom Benchmark





Current Quarter



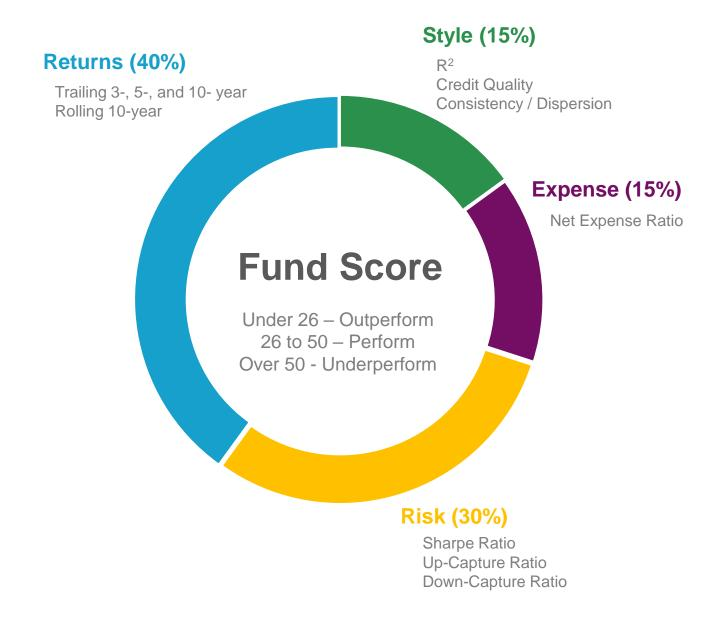
Benchmark Weightings

Index	Category	Weight
BFSG Custom Stable Value	Stable Value	38.43%
Bloomberg US Agg Float Adj TR USD	Intermediate Core Bond	1.52%
Bloomberg US Agg Bond TR USD	Intermediate Core-Plus Bond	1.65%
40% BC Agg - 60% S&P 500	Moderate Allocation	1.95%
Russell 1000 Value TR USD	Large Value	0.35%
Russell 1000 Value TR USD	Large Value	4.58%
S&P 500 TR USD	Large Blend	0.90%
S&P 500 TR USD	Large Blend	14.52%
Russell 1000 Growth TR USD	Large Growth	11.54%
Russell Mid Cap Value TR USD	Mid Value	1.66%
CRSP US Mid Cap TR USD	Mid Blend	1.55%
Russell Mid Cap Growth TR USD	Mid Growth	2.95%
Russell 2000 Value TR USD	Small Value	1.06%
CRSP US Small Cap Value TR USD	Small Value	0.72%
CRSP US Small Cap TR USD	Small Blend	0.98%
Russell 2000 Growth TR USD	Small Growth	1.38%
MSCI ACWI Ex USA NR USD	Foreign Large Blend	2.53%
FTSE Dvlp ex US All Cap(US RIC)NR USD	Foreign Large Blend	0.85%
MSCI ACWI Ex USA Small Growth NR USD	Foreign Small/Mid Growth	0.81%
FTSE EMs AC China A Inclusion NR USD	Diversified Emerging Mkts	0.35%
S&P 500 Sec/Health Care TR USD	Health	1.50%
Real Estate Spliced Index*	Real Estate	0.37%
MSCI US IMI/Utilities 25-50 GR USD	Utilities	0.57%
S&P Target Date Series	Target Date Series	7.27%



Evaluation Methodology

Per Investment Policy Statement





All data points are percentile ranking relative to the Custom Peer Group. The Custom Peer Group is the fund's Morningstar Category excluding Index Funds, fund-of-funds, and funds with less than 3 Years of Returns. Only the lowest expense share class is evaluated.



Evaluation Methodology Summary

nvestment Name	
ntermediate Core-Plus Bond	
Metropolitan West Total Return Bond Fund	
Moderate Allocation	
American Funds American Balanced Fund	
Large Value	
DFA US Large Cap Value Portfolio	
Hartford Dividend and Growth Fund	
Large Blend	
Vanguard FTSE Social Index Fund	
Large Growth	
T. Rowe Price Blue Chip Growth Fund	
Mid Value	
Vanguard Selected Value Fund	
Mid Growth	
Carillon Eagle Mid Cap Growth Fund	
Small Value	
American Beacon Sm Cap Val Fd	
Small Growth	
Fidelity® Small Cap Growth Fund	
Foreign Large Blend	
Hartford International Opportunities Fd	
Foreign Small/Mid Growth MFS International New Discovery Fund	
Health	
Hartford Healthcare Fund	
Target Date Series	
T. Rowe Price Retirement Series	
1. Nowe Frice Retirement Jenes	

	Quarterly	Ranking	
2Q23	1Q23	4Q22	3Q22
63	59	53	46
20	19	12	17
34 4	32 6	43 2	36 1
6	4	11	2
45	47	48	38
20	23	39	49
7	5	2	3
23	25	27	34
10	15	15	14
49	33	17	13
50	51	57	62
56	59	50	44
14	14	15	15
28 28	28 28	30 32	29 29

0% 25% 50% 75% 100%

Outperform Perform Underperform

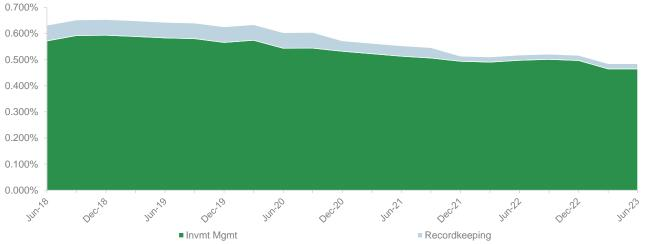


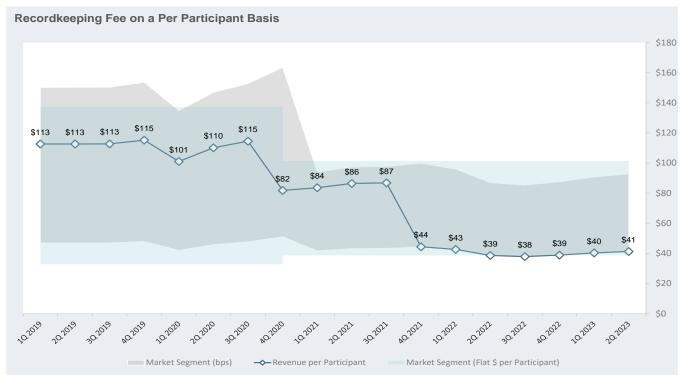
Fee Breakdown & Recordkeeping Costs

	Plan Assets 06/30/2023	Total Plan Expense (%) ²	Total Plan Expense (\$)	Revenue to Invmt. Mgmt. (\$)	Revenue to RK / Admin. (Vendor)
South Coast Air Quality	Management District \$221,166,740 0.485% \$1,072,288	\$1,028,054	\$44,233		
Retirement Savings Plan		0.463%	\$1,072,200	0.465%	0.020%
Industry Average ¹		0.527%	\$1,165,912		

¹The Industry Average represents the weighted expense (based upon current allocation) of lowest cost Institutional and Retirement share classes in each asset category from Morningstar, plus the benchmark revenue requirement.

²Total Plan Expense does <u>not</u> include additional qualified Plan expenses or transaction costs. Investment Management and Recordkeeping Costs











MEETING DATE: September 14, 2022

REPORT: Deferred Compensation Plan Committee

SYNOPSIS: The Deferred Compensation Plan Committee met on September 14,

2022, at 2:00 pm. The meeting was conducted via a Zoom web

conference. The following is a summary of that meeting.

RECOMMENDED ACTION:

Receive and file.

A. John Olvera, Chair Deferred Compensation Plan

AJO:RH:tc

Committee Members Present

John Olvera – Deputy Executive Officer / Admin and Human Resources Sujata Jain - Chief Financial Officer Raquel Arciniega - Human Resources Manager Bayron Gilchrist – General Counsel

Committee Members Absent

None

Guests

Anthony Tang, South Coast Air Quality Management District ("SCAQMD")
Paul Wright, SCAQMD
Darren Stewart, Benefit Financial Services Group ("BFSG")
Antonia Lipovac, BFSG
Dario Gomez, Empower Retirement ("Empower")
Lisa Braun-Ward, Empower

Call to Order

Chair Olvera called the meeting to order at 2:05 pm.

Approval of Prior Meeting Minutes: The Committee unanimously approved the minutes of the meeting held on June 9, 2022.

FIDUCIARY AGENDA

457 and 401(a) Plans Quarterly Investment Review – 2nd **Quarter 2022:** The Committee received and unanimously approved the Retirement Plan Quarterly Investment Review (the "Report") for the 457 Deferred Compensation Plan and the 401(a) Defined Contribution Plan (collectively the "Plans") for the quarter ending June 30, 2022.

To provide context to the performance of the investment options in the Plans, BFSG provided an overview of the economy and capital markets during the reporting period. The presentation was followed by a quantitative and qualitative review of the funds offered in the Plans, in accordance with the Evaluation Methodology criteria set forth in the Plans' Investment Policy Statement (the "IPS").

American Funds Fundamental Investors – The fund has been on the Watch List since February 1, 2022, due to underperformance relative to its index and peers. Sector allocation contributed to performance for the quarter, but poor stock selection within the Technology sector caused the fund to underperform its peers. An overweight to semiconductor stocks, which are highly cyclical and tend to underperform during market downturns, was the primary issue. The fund has not outperformed the S&P

500 in any calendar year since 2017. An analysis will be reviewed later in the meeting to consider potential removal.

T. Rowe Price Blue Chip Growth – The fund underperformed both benchmarks for a third quarter in a row following the official retirement of long-term manager in September 2021. The new manager has experience with the fund as a co-manager as well as more than a decade experience as a key analyst. High growth stock positions continued to detract from performance as interest rates continued to increase during the quarter. A significant overweight to Communication Services materially impacted performance as changes to the iPhone operating system have negatively impacted digital advertisers. The Committee agreed to place the fund on the Watch List due to recent underperformance and the manager change.

Carillon Eagle Mid Cap Growth – The long-term manager on the fund is expected to retire at the end of September 2022. The co-managers on the strategy have been in place for a decade. No action was recommended at this time

MFS International New Discovery – The fund has been on the Watch List since September 23, 2021, due to a manager change. The fund has also underperformed in the intermediate term as its conservative strategy lagged during the market rallies of 2019 and 2020. The fund significantly outperformed its Foreign Small/Mid Growth category peers during the quarter and on a year-to-date basis causing the Evaluation Methodology rank to improve from 86 to 62. The longest-term manager has retired from the strategy but there are 2 remaining managers with more than 10 years on the fund. BFSG brought a fund search to review the fund in more detail along with potential alternatives.

Hartford Healthcare Fund – The fund has been on the Watch List since February 16, 2021, due to a manager change. Although four new co-managers have been added to the strategy, the longest-term manager has more than 20 years of tenure. During the second quarter, the fund performed in line with its category peer but underperformed relative to its index. The fund ranks a 42 ("perform") per the Evaluation Methodology and it was noted the fund's expense ratio of 0.88 remained below its category benchmark of 0.94.

The Committee reviewed point-in-time Plan-level performance noting the Plan demonstrated better risk-adjusted returns than the custom category benchmark, as measured by 3-, 5-, and 10-year Sharpe ratio, and had a lower expense ratio..

The Committee reviewed fees paid to Empower for recordkeeping and administration of the District's Plans.

The Plan operates under a level fee arrangement where fund revenue sharing payments are credited directly to the participants invested in the fund. The Committee reviewed

the share classes used in the Plan and noted that after adjusting for credited revenue sharing, using the optimal share class for each fund provided annualized savings of approximately \$27,800.

Fund Search Analysis

For the Committee's consideration, BFSG prepared a Fund Search consisting of current options and available alternatives in the Intermediate Core-Plus Bond, Large Cap Blend, Large Cap Growth, and Foreign Small/Mid Growth. Each investment option was reviewed in accordance with the Plan's Investment Policy Statement criteria, which includes performance, risk-adjusted performance, style consistency, expense, and qualitative criteria. After discussion, the Committee unanimously agreed to make the following changes to the Plan fund line-up:

Remove American Funds Fundamental Invs R6 due to underperformance. Consolidate assets and future contributions to Vanguard Institutional Index I.

BFSG will inquire with Fidelity as to the availability of a lower cost share class of Fidelity Small Cap Growth. If available, the Committee will schedule a special meeting to consider the change.

SETTLOR AGENDA

Quarterly Review 457 and 401(a) Plans: Ms. Braun-Ward presented the 457(b) Plan Review report for the quarter ending June 30, 2022. Areas reviewed included Plan assets, demographics, cash flow, asset allocation, and loan utilization.

401(a) Plan Expansion: It was noted there is currently one participant in the 401(a) Plan. The Executive Council has voted to expand the 401(a) to the executive staff. Matching contributions currently deposited to the 457(b) Plan will be contributed to the 401(a) Plan once operations have been updated. Mr. Gilchrest noted that he supports expanding the benefit to managers as well and Human Resources will conduct a survey and a potential recommendation for the Executive Council.

The Committee received and filed the 401(a) Plan Review for the reporting quarter.

Expense Budget Account Quarterly Activity Review: The Committee reviewed the accounting activity report for the Plan Expense Budget account. As of June 30, 2022, the ending balance in the account was \$4,574.25.

OTHER MATTERS:

Public Comments – There were no public comments.

Other Business – There was no other business.

Adjournment - The meeting adjourned at 3:55 p.m.



MEETING DATE: October 5, 2022

REPORT: Deferred Compensation Plan Committee

SYNOPSIS: The Deferred Compensation Plan Committee held a special meeting

on October 5, 2022, at 1:00 pm. The meeting was conducted via a Zoom web conference. The following is a summary of that meeting.

RECOMMENDED ACTION:

Receive and file.

A. John Olvera, Chair Deferred Compensation Plan

AJO:RH:tc

Committee Members Present

John Olvera – Deputy Executive Officer / Admin and Human Resources Sujata Jain - Chief Financial Officer Raquel Arciniega - Human Resources Manager Bayron Gilchrist – General Counsel

Committee Members Absent

None

Guests

Anthony Tang, South Coast Air Quality Management District ("SCAQMD")
Paul Wright, SCAQMD
Darren Stewart, Benefit Financial Services Group ("BFSG")
Antonia Lipovac, BFSG

Call to Order

Chair Olvera called the meeting to order at 1:04 pm.

FIDUCIARY AGENDA

Share Class Review

BFSG confirmed with Fidelity the availability of a lower cost version of Fidelity Small Cap Growth. BFSG provided a comparison of the two funds. After discussion, the Committee unanimously agreed to replace Fidelity Advisor Small Cap Growth Z with Fidelity Small Cap Growth K6.

SETTLOR AGENDA

None

OTHER MATTERS:

Public Comments – There were no public comments.

Other Business – There was no other business.

Adjournment - The meeting adjourned at 1:07 p.m.



MEETING DATE: December 7, 2022

REPORT: Deferred Compensation Plan Committee

SYNOPSIS: The Deferred Compensation Plan Committee met on December 7,

2022, at 2:00 pm. The meeting was conducted via a Zoom web

conference. The following is a summary of that meeting.

RECOMMENDED ACTION:

Receive and file.

A. John Olvera, Chair Deferred Compensation Plan

AJO:RH:tc

Committee Members Present

John Olvera – Deputy Executive Officer / Admin and Human Resources Raquel Arciniega - Human Resources Manager Bayron Gilchrist – General Counsel

Committee Members Absent

Sujata Jain - Chief Financial Officer

Guests

Anthony Tang, South Coast Air Quality Management District ("SCAQMD")
Paul Wright, SCAQMD
Mark Henninger, SCAQMD
Darren Stewart, Benefit Financial Services Group ("BFSG")
Erin Schneider, BFSG
Armando Llanes, Empower Retirement ("Empower")
Lisa Braun-Ward, Empower
Rob Dwyer, Empower

Call to Order

Chair Olvera called the meeting to order at 2:01 pm.

Approval of Prior Meeting Minutes: The Committee unanimously approved the minutes of the meeting held on September 14, 2022 and the special meeting held on October 5, 2022.

FIDUCIARY AGENDA

457 and 401(a) Plans Quarterly Investment Review – 3rd **Quarter 2022:** The Committee received and unanimously approved the Retirement Plan Quarterly Investment Review (the "Report") for the 457 Deferred Compensation Plan and the 401(a) Defined Contribution Plan (collectively the "Plans") for the quarter ending September 30, 2022.

To provide context to the performance of the investment options in the Plans, BFSG provided an overview of the economy and capital markets during the reporting period. The presentation was followed by a quantitative and qualitative review of the funds offered in the Plans, in accordance with the Evaluation Methodology criteria set forth in the Plans' Investment Policy Statement (the "IPS").

Metropolitan West Total Return Bond - The fund's Evaluation Methodology rank has declined from a 17 ("Outperform") to a 46 ("Perform") during the last twelve months. A slightly longer duration than the index has detracted as interest rates have risen materially in the last year. A new CEO will be taking over effective January 1, 2023,

following a change in the CIO at the beginning of this year. Long-term performance remains competitive. BFSG gave no recommendation at this time.

American Funds Fundamental Investors – The Committee agreed to remove this fund from the Plan due to underperformance as of September 14, 2022. Removal will be effective February 9, 2023, and current assets and future contributions will be mapped to Vanguard Institutional Index I.

T. Rowe Price Blue Chip Growth – The fund has been on the Watch List since September 19, 2022, due to underperformance relative to its index and peers and a recent manager change. The fund underperformed both benchmarks during the third quarter despite the market favoring growth stocks. The strategy now underperforms the peer group across the 1-, 3-, and 5-year periods. Its Evaluation Methodology rank declined from 18 ("Outperform") to 38 ("Perform") over the past 12 months. In the third quarter, an overweight to the communication services sector was the largest detractor. Poor stock selection in the technology sector also detracted, as software holdings such as ServiceNow lagged the benchmark. The Committee agreed to maintain the fund on the Watch list.

MFS International New Discovery – The fund has been on the Watch List since September 23, 2021, due to a manager change. Its Evaluation Methodology rank is 62 ("Underperform") for the quarter but has increased from 88 ("Underperform") over the last 12 months. The fund is historically a defensive fund and is outperforming both its category and benchmark one a one-year basis. An underweight to India as well as poor selection in materials was offset by a 4% cash allocation. BFSG is comfortable with the management direction and noted the fund is outperforming by 1% since quarter end. The Committee agreed to maintain the fund on the Watch list.

Hartford Healthcare Fund – The fund has been on the Watch List since February 16, 2021, due to manager changes, the fund has replaced 4 of its 5 managers over the past 2 years. The fund underperformed both the category and benchmark for the quarter and year. This underperformance is in part due to its biotech exposure. While small cap biotech performed well over the quarter, this fund's exposure was placed heavily in mid cap causing it to lag against the benchmark. The Committee agreed to maintain the fund on the Watch list. BFSG will bring a fund search to the next meeting to discuss moving into an index fund or removing the asset class from the plan.

The Committee reviewed point-in-time Plan-level performance noting the Plan demonstrated better returns than the custom category benchmark on a 3-, 5-, and 10-year basis.

The Committee reviewed fees paid to Empower for recordkeeping and administration of the District's Plans.

The Plan operates under a level fee arrangement where fund revenue sharing payments are credited directly to the participants invested in the fund. The Committee reviewed the share classes used in the Plan and noted that after adjusting for credited revenue sharing, using the optimal share class for each fund provided annualized savings of approximately \$26,333.

SETTLOR AGENDA

BFSG Participant Education Update: Mr. Stewart updated the Committee on attendance to the current fall webinar series put on by BFSG. There were 31 unique attendants from SCAQMD.

Marketing Strategies for 2032: Mr. Llanes presented the communication and engagement calendar for 2023, detailing the different seminars Empower plans to put on for the participants of the Plan.

Quarterly Review 457 and 401(a) Plans: Ms. Braun-Ward presented the 457(b) Plan Review report for the quarter ending September 30, 2022. Areas reviewed included Plan assets, demographics, cash flow, asset allocation, and loan utilization.

457 and 401(a) Plan Amendments: Ms. Braun-Ward updated the Committee on the recent amendments to the CARES Act and SECURE act. Theses amendments have been signed and implemented.

Expense Budget Account Quarterly Activity Review: The Committee reviewed the accounting activity report for the Plan Expense Budget account. As of September 30, 2022, the ending balance in the account was \$5,769.47.

OTHER MATTERS:

Public Comments – There were no public comments.

Other Business – There was no other business.

Adjournment - The meeting adjourned at 3:16 p.m.



MEETING DATE: April 10, 2023

REPORT: Deferred Compensation Plan Committee

SYNOPSIS: The Deferred Compensation Plan Committee met on April 10, 2023, at

10:30 am. The meeting was conducted via a Zoom web conference. The

following is a summary of that meeting.

RECOMMENDED ACTION:

Receive and file.

A. John Olvera, Chair Deferred Compensation Plan

AJO:RH:tc

Committee Members Present

John Olvera – Deputy Executive Officer / Admin and Human Resources Raquel Arciniega - Human Resources Manager Sujata Jain - Chief Financial Officer

Committee Members Absent

Bayron Gilchrist – General Counsel

Guests

Paul Wright, South Coast Air Quality Management District ("SCAQMD"), Kathryn Roberts, SCAQMD Darren Stewart, Benefit Financial Services Group ("BFSG") Aksana Muñoz, BFSG Lisa Braun-Ward, Empower Retirement ("Empower")

Call to Order

Chair Olvera called the meeting to order at 10:38 am.

Approval of Prior Meeting Minutes: The Committee members in attendance approved the minutes of the meeting held on December 7, 2022. Mrs. Jain abstained due to her absence at the last meeting.

FIDUCIARY AGENDA

457 and 401(a) Plans Quarterly Investment Review – 4th Quarter 2022: The Committee members in attendance received and approved the Retirement Plan Quarterly Investment Review (the "Report") for the 457 Deferred Compensation Plan and the 401(a) Defined Contribution Plan (collectively the "Plans") for the quarter ending December 31, 2022.

To provide context to the performance of the investment options in the Plans, BFSG provided an overview of the economy and capital markets during the reporting period. The presentation was followed by a quantitative and qualitative review of the funds offered in the Plans, in accordance with the Evaluation Methodology criteria set forth in the Plans' Investment Policy Statement (the "IPS").

BFSG noted the following changes were completed by Empower on February 9, 2023:

- Fidelity Advisor Small Cap Growth Z moved to Fidelity Small Cap Growth K6;
- American Funds Fundamental Investors R6 was removed, and assets were mapped to Vanguard Institutional Index Instl.

The Plans' Target Date Models were updated accordingly.

Metropolitan West Total Return Bond's Evaluation Methodology rank declined to 53 ("underperform") despite performance that was in line with its index and peers for the quarter. Performance for 2022 trailed its category peers by just over 1%, driven mostly by a longer portfolio duration which was more sensitive to rapidly rising interest rates. Security selection

in mortgage-backed securities was also a detractor in the short term. No action was recommended at this time.

T. Rowe Price Blue Chip Growth is the second largest holding in the Plans. Underperformance has continued for six quarters in a row following the manager change causing the fund's Evaluation Methodology rank to decline to 48. An overweight to communication services stocks and poor selection within consumer discretionary stocks were responsible for much of the underperformance for the quarter. Management recently bought back Tesla stock after selling it a few years ago, to see the stock decline more than 50% for the quarter. A significant overweight to Amazon also detracted for the quarter and year. During the quarter, management significantly trimmed its positions in several mega-cap tech stocks that had largely been responsible for recent underperformance. After discussion, the Committee members in attendance agreed to keep the fund on the Watch List pending a review of a Fund Search later in the meeting.

MFS International New Discovery has done well since it was placed on the Watch List back in late-2021 due to a manager change. The fund outperformed both the index benchmark and category peers for the quarter and over the one-year period. Strong stock selection, especially in consumer discretionary, and an overweight to Europe were major contributors to performance during the reporting period. One of the fund managers is scheduled to retire this year and 2 co-managers will remain in place. As the fund trailed both benchmarks over the 3-year period, the Committee members in attendance agreed to keep the fund on the Watch List.

Hartford Healthcare Fund has been on the Watch List since February 2021 due to manager changes. The fund replaced 4 of its 5 managers over the past 2 years. Another long-term manager retired in March 2023. The Committee members in attendance agreed to maintain the fund on the Watch list pending a review of the Fund Search later in the meeting.

The Committee reviewed point-in-time Plan-level performance noting the Plan demonstrated better returns than the custom category benchmark on a 3-, 5-, and 10-year basis.

The Committee reviewed fees paid to Empower for recordkeeping and administration of the District's Plans. The Plan operates under a level fee arrangement where fund revenue sharing payments are credited directly to the participants invested in the fund. The Committee reviewed the share classes used in the Plan and noted that after adjusting for credited revenue sharing, using the optimal share class for each fund provided annualized savings of approximately \$29,900.

Fund Search Analysis: The Committee members in attendance requested to table this topic to the next regular meeting.

BFSG Participant Education Update: Mr. Muñoz noted BFSG conducted a "Traditional vs. Roth" webinar during the fourth quarter. A total of 47 employees attended the webinar, a recording of which was provided to the Human Resources department for distribution. There were 6 one-on-one sessions and 1 financial plan delivered during the quarter.

During the 2022 year, BFSG conducted 4 webinar sessions for SCAQMD which had approximately 180 attendees. There were 20 one-on-one sessions conducted and 14 financial plans delivered.

SETTLOR AGENDA

Quarterly Review 457 and 401(a) Plans: Ms. Braun-Ward presented the 457(b) Plan Review report for the quarter ending December 31, 2022. Areas reviewed included Plan assets, demographics, cash flow, asset allocation, and loan utilization. As of the end of the reporting quarter, the average account balance was \$195,493, which is significantly higher than the Empower's benchmark. The Plan participation rate was 61%, which is higher than the Empower's benchmark of 59%. Ms. Braun-Ward noted 292 eligible individuals are not participating in the Plan. The average contribution rate remains strong at 13.3%.

Legislative Update: SECURE 2.0: The Setting Every Community Up for Retirement Enhancement ("SECURE") 2.0 Act, an expansion of the SECURE Act of 2019, was signed into law on December 29, 2022, as part of the Consolidated Appropriations Act of 2023. Amongst numerous goals the SECURE 2.0 Act aims to increase savings for retirement, improve retirement rules, and lower the cost of setting up a retirement plan for employers. Some provisions of the Act have already taken effect as of January 1, 2023, and others will take effect in later years. Additional guidance from the Internal Revenue Services and Department of Labor may be required for some provisions, and service providers are also waiting for additional guidance on how to operationally implement these provisions.

Expense Budget Account Quarterly Activity Review: The Committee reviewed the accounting activity report for the Plan Expense Budget account. As of December 31, 2022, the ending balance in the account was \$13.29.

OTHER MATTERS:

Public Comments – There were no public comments.

Other Business – There was no other business.

Adjournment - The meeting adjourned at 11:55 a.m.



South Coast Air Quality Management District

21865 Copley Drive, Diamond Bar, CA 91765 (909) 396-2000, www.aqmd.gov

MEETING DATE: June 21, 2023

REPORT: Deferred Compensation Plan Committee

SYNOPSIS: The Deferred Compensation Plan Committee met on June 21, 2023, at 2:25 p.m. The

following is a summary of that meeting.

RECOMMENDED ACTION:

Receive and file.

A. John Olvera, Chair Deferred Compensation Plan

AJO:RH:tc

Committee Members Present

John Olvera – Deputy Executive Officer / Admin and Human Resources Raquel Arciniega - Human Resources Manager Sujata Jain - Chief Financial Officer Bayron Gilchrist – General Counsel

Committee Members Absent

None

Guests

Paul Wright, South Coast Air Quality Management District ("SCAQMD")
Darren Stewart, Benefit Financial Services Group ("BFSG")
Aksana Muñoz, BFSG
Lisa Braun-Ward, Empower Retirement ("Empower")

Call to Order

Chair Olvera called the meeting to order at 2:25 p.m.

Approval of Prior Meeting Minutes: The Committee members in attendance approved the minutes of the meeting held on April 10, 2023. Mr. Gilchrist abstained due to his absence at the last meeting.

FIDUCIARY AGENDA

457 and **401(a)** Plans Quarterly Investment Review – 1st Quarter 2023: The Committee members in attendance received and approved the Retirement Plan Quarterly Investment Review (the "Report") for the 457 Deferred Compensation Plan and the 401(a) Defined Contribution Plan (collectively the "Plans") for the quarter ending March 31, 2023.

The Committee reviewed fees paid to Empower for recordkeeping and administration of the District's Plans. The Plan operates under a level fee arrangement where fund revenue sharing payments are credited directly to the participants invested in the fund. The Committee reviewed the share classes used in the Plan and noted that after adjusting for credited revenue sharing, using the optimal share class for each fund provided annualized savings of over \$25,000.

To provide context to the performance of the investment options in the Plans, BFSG provided an overview of the economy and capital markets during the reporting period. The presentation was followed by a quantitative and qualitative review of the funds offered in the Plans, in accordance with the Evaluation Methodology criteria set forth in the Plans' Investment Policy Statement (the "IPS").

Metropolitan West Total Return Bond- The fund's Evaluation Methodology rank declined to 59 despite outperforming both the Bloomberg US Agg Bond Index and its category peer group for the quarter. A longer portfolio duration was a tailwind to relative performance during the quarter as Treasury yields reset lower across the yield curve. While the fund is slightly underperforming the peer group over the three-, five-, and ten-year annualized periods, it is outperforming the benchmark index over the same periods. Much of the difference in performance relative to the peer group is due to the fund's preference for high credit quality securities. The fund has a long-tenured management team and a strong process in place. No action was recommended at this time.

T. Rowe Price Blue Chip Growth was placed on the Watch List in September 2022 due to underperformance and a manager change. In the first quarter of 2023, the fund demonstrated a notable improvement in performance as market conditions shifted and growth investing sentiment strengthened. It outperformed its category peers during this period. The fund's success can be attributed to its strategic focus on technology, communication services, and consumer discretionary sectors. These sectors, which had underperformed in 2022, experienced a significant turnaround and became the top performers in the first quarter of 2023. Notably, the fund's holdings in the semiconductor industry, particularly Nvidia, played a significant role in driving its positive performance.

After thorough discussions, the Committee decided to retain the fund on the Watch List pending a review of a Fund Search later in the meeting.

MFS International New Discovery was placed on the Watch List in September of 2021 due to changes in management. The fund demonstrated competitive performance during the quarter and over the 1-year period. Management focuses on investing in companies with sustainable growth and strong balance sheets. The fund is positioned to perform well in down markets and has recently done well in both types of markets. After discussion, the Committee members agreed to keep the fund on the Watch List.

Hartford Healthcare has been on the Watch List since February 2021 due to manager changes. The fund continued to trail its peer group and maintained an "underperform" Evaluation Methodology ranking score as of the end of the reporting quarter. Overweight to stocks of small- and medium-size biotech companies detracted from recent performance. After discussion, the Committee agreed to maintain the fund on the Watch list pending a review of the Fund Search later in the meeting.

Other areas reviewed included performance of the T. Rowe Price Retirement series, Target Date Models, and point-in-time Plan-level performance.

Fund Search Analysis: For the Committee's consideration, BFSG prepared a Fund Search consisting of current options and available alternatives in the Large Cap Growth and Healthcare categories. Each investment option was reviewed in accordance with the Plan's Investment Policy Statement criteria, which includes performance, risk-adjusted performance, style consistency, expense, and qualitative criteria. After discussion, the Committee agreed to the following:

- Due to improved performance, keep T. Rowe Price Blue Chip Growth on the Watch List.
- Remove Hartford Healthcare due to underperformance. Add Vanguard Health Care Index. Map all
 assets and future contributions from the Hartford fund to the Vanguard fund. Vanguard Health Care
 Index was selected for its competitive historical performance and low expense.

BFSG Participant Education Update: In the first half of 2023, BFSG conducted a Navigating Volatile Markets webinar in April and a Planning for Healthcare in Retirement webinar in early-June. Over 30 employees have attended each of the webinars, and both recordings were provided to the Human Resources department for distribution internally. As of the date of the meeting, BFSG's Certified Financial Planner, Keith Johnson had 16 one-on-one consultations and delivered 3 financial plans.

SETTLOR AGENDA

Quarterly Review 457 and 401(a) Plans: Ms. Braun-Ward presented the 457(b) Plan Review report for the quarter ending March 31, 2023. Areas reviewed included Plan assets, demographics, cash flow, asset allocation, and loan utilization. As of the end of the reporting quarter, the average account balance was roughly \$200,000, above Empower's benchmark. The Plan participation rate increased quarter-over-quarter by 2% to 63%, which is higher than Empower's benchmark of 58%. Distributions during the quarter were over \$4.6 million. Ms. Braun-Ward noted over 28% of participants contribute on a Roth basis to the Plan. Loan utilization decreased quarter-over-quarter by 0.5%, ending the reporting period at 6.5%.

Empower's 401(a) Plan Review was also briefly reviewed. As of the end of the reporting period, there were 78 participants with a balance in the Plan. The total Plan assets were \$764,707.

Expense Budget Account Quarterly Activity Review: The Committee reviewed the accounting activity report for the Plan Expense Budget account. As of March 31, 2023, the ending balance in the account was \$1,333.

OTHER MATTERS:

Public Comments – There were no public comments.

Other Business – There was no other business.

Adjournment - The meeting adjourned at 3:35 p.m.



BOARD MEETING DATE: January 5, 2024 AGENDA NO. 11

REPORT: Investment Oversight Committee

SYNOPSIS: The Investment Oversight Committee held a hybrid meeting on

Friday, December 8, 2023. The following is a summary of the

meeting.

RECOMMENDED ACTIO N:

Receive and file.

Michael A. Cacciotti, Committee Chair Investment Oversight Committee

SJ:gp

Committee Members

Present: Vice Chair Michael A. Cacciotti, Committee Chair

Supervisor Curt Hagman

Board Member Veronica Padilla-Campos

Richard Dixon

Absent: Councilmember José Luis Solache

Jill Whynot

Call to Order

Chair Cacciotti called the meeting to order at 8:03 a.m.

For additional details of the Investment Oversight Committee Meeting, please refer to the Webcast.

DISCUSSION ITEMS:

1. <u>Quarterly Report of Investments:</u> Sujata Jain, Chief Financial Officer, Finance, presented the quarterly investment report. Committee Chair Cacciotti asked about the strategy involved in determining reinvestment of funds due to upcoming maturity of treasury notes. Ms. Jain explained that staff will look into the needs of the funds and work with the Los Angeles County Treasurer to reinvest the funds. For additional information please refer to the <u>Webcast at 4:38</u>.

- 2. <u>Cash Flow Forecast:</u> Ms. Jain reported on the cash flow for the current and next three years. Ms. Jain explained that staff works with the Los Angeles County Treasurer for investments that will provide additional interest yield. For additional information please refer to the <u>Webcast at 10:02</u>.
- 3. <u>Financial Market Update</u>: Richard Babbe, PFM Ass et Management, gave a presentation on economic indicators. Mr. Babbe discussed CPI, inflation trends, demands for goods and services, GDP, unemployment, and consumer spending. Mr. Babbe explained that although inflation is coming under control, the Federal Reserve does not want to declare a victory just yet and depending on how the economy is doing, may only cut interest rates one or two times i n 2024. For additional information please refer to the <u>Webcast at 11:26</u>.

Committee Chair Cacciotti asked Mr. Babbe what his advice would be regarding the reinvestment of the \$40 million in Special Purpose Investments that will be maturing in February 2024. Mr. Babbe stated that any reinvestment is based on liquidity and restrictions on the funds. Supervisor Hagman and Committee member Dixon commented on options for reinvestment of the \$40 million in Special Purpose Investments. For additional information please refer to the Webcast at 3 6:47.

OTHER M ATT ERS:

4. Other Business

There was no other business to report.

5. Public Comment Period

There were no public comments to report.

6. Next Meeting Date

The next regular Investment Oversight Committee meeting is scheduled for Friday, March 8, 2024.

Adjournment

The meeting adjourned at 8:44 a.m.



BOARD MEETING DATE: January 5, 2024 AGENDA NO. 12

REPORT: Climate Change Committee

SYNOPSIS: The Climate Change Committee held a meeting on Friday,

December 15, 2023. The following is a summary of the meeting.

RECOMMENDED ACTION:

Receive and file.

V. Manuel Perez, Chair Climate Change Committee

IM:rb

Committee Members

Present: Supervisor V. Manuel Perez, Committee Chair

Board Member Veronica Padilla-Campos, Committee Vice-Chair

Councilmember Michael Cacciotti

Supervisor Andrew Do Supervisor Curt Hagman

Absent: Councilmember José Luis Solache

Call to Order

Committee Chair Perez called the meeting to order at 9:00 a.m.

For additional details of the Climate Change Committee Meeting, please refer to the Webcast.

ROLL CALL

INFORMATIONAL ITEMS:

1. Welcome and Opening Remarks

Committee Chair Perez opened the meeting describing four key priorities for this committee: (1) collaboration and partnerships; (2) zero emissions infrastructure; (3) workforce development; and (4) pursuing funding - with an overarching goal of addressing affordability and ensuring disadvantaged communities are not left behind.

Supervisor Hagman expressed concern about limited resources and that pushing too fast could result in businesses leaving the area without significantly affecting climate change. He also expressed a desire to coordinate with CARB to level the playing field throughout the state, and emphasized the importance that the agency continues to focus on our primary mission. Councilmember Cacciotti stated the importance of engaging faith-based communities. Supervisor Do stated that climate change is one of the most important issues we all face, and expressed support for electrification. Executive Officer Wayne Nastri stated that there are many harmonious efforts between improving air quality and climate change, and looks forward to working with the committee on the key priorities outlined by the Committee Chair. For additional details, please refer to the webcast at 10:05.

2. Climate Change Impact on Southern California Air (Agenda Item #3 was taken out of order)

Dr. Alex Hall, the University of California, Los Angeles, presented an overview of climate change and its effects in our region. Committee Chair Perez inquired about climate change absent human causes and the history of the Salton Sea. Dr. Hall described differences between natural variation and human causes and the effects of climate change on the Salton Sea.

Committee Vice Chair Padilla-Campos and Vice Chair Cacciotti inquired about the interaction between climate change and weather. Dr. Hall explained that there is less scientific certainty about how climate change affects winds, such as Santa Ana winds and that warming increases precipitation, and does lead to increased severity of hurricanes and other weather events, even if it does not cause all extreme weather events. For additional details, please refer to the Webcast beginning at 38:00.

3. Overview of Regulatory and Policy Framework for Climate Change

Sarah Rees, Deputy Executive Officer/Planning, Rule Development and Implementation presented an overview of regulations and policies related to climate change. Committee Chair Perez questions about how other countries are embracing climate change policies. Dr. Rees replied that it varies by country and their local economic conditions. For additional details, please refer to the Webcast.

Supervisor Hagman commented on the potential for regulations becoming so stringent that our region could become unaffordable and not competitive with neighboring areas. Mr. Nastri responded that our region has traditionally been a leader in developing air quality regulations and investing in cleaner technologies, and that our regional economy remains strong. For additional details, please refer to the Webcast beginning at 1:28:40.

Harvey Eder, Public Solar Power Coalition, commented about a concern with methane as a climate pollutant.

4. Overview of U.S. E.P.A. Climate Pollution Reduction Grant Program (CPRG)

Lisa Tanaka O'Malley, Assistant Deputy Executive Officer/Legislative, Public Affairs and Media presented an overview of South Coast AQMD efforts to pursue CPRG funding. Committee Chair Perez expressed appreciation for staff efforts and mentioned that funding formulas for many programs are expected to change to address climate change. Ms. Tanaka O'Malley and Mr. Nastri replied that coordination efforts are under way, including with local cities and counties, industry, state government, and key industries. For additional details, please refer to the Webcast beginning at 2:06:25.

Mr. Eder expressed support for solar.

5. Next Steps

Mr. Nastri stated that in addition to the priorities described by the committee, staff would be revisiting the South Coast AQMD Climate Change Policy, evaluating how climate benefits can be presented during rulemaking, and reporting back to committee on funding efforts. Committee Chair Perez re-iterated his priorities for this committee and expressed a desire to survey the Board to identify their priorities for climate change work, and asked that the committee meet three times a year. Councilmember Cacciotti requested renewed efforts to pursue collaborative efforts with faith-based organizations on climate change, and also noted that investments in cleaner technologies can help the economy by shifting spending away from fuels to other activities. Committee Vice-Chair Padilla-Campos saw benefits in reaching out to faith-based organizations and also asked to center the work of this committee on equity. For additional details, please refer to the Webcast beginning at 2:37:45.

Mr. Eder stated his support for community-based participatory budgeting.

6. Other Business

There was no other business to report.

7. Public Comment Period

Mr. Eder expressed concern with how climate impacts are evaluated. For additional details, please refer the Webcast at 2:50:00.

8. Next Meeting Date

The next regular Climate Change Committee meeting will be scheduled in approximately four months at a date to be determined.

Adjournment

The meeting adjourned at 11:53 a.m.

Attachment

Attendance Record

ATTACHMENT 1

SOUTH COAST AIR QUALITY MANAGEMENT DISTRICT CLIMATE CHANGE COMMITTEE MEETING Attendance –December 15, 2023

Supervisor J. Manuel Perez Councilmember Michael Cacciotti Supervisor Andrew Do Supervisor Curt Hagman Board Member Padilla-Campos	South Coast AQMD Board Member South Coast AQMD Board Member South Coast AQMD Board Member
Uduak-Joe Ntuk	Board Consultant (Solache)
Andrew Silva	Board Consultant (Dawson)
Amy Wong	Board Consultant (Padilla-Campos)
Mark Abramowitz	Community Environmental Services
K. Barker	
BOS 4 th District	
Ramine Cromartie	
Jessi Davis	
Helena DuPont	
Harvey Eder	<u> </u>
Alex Hall	
AJ	
Gillian Kass	
Melissa McMeechan	
Estefania Navarro	
Robert Nguyen	•
Elease Stemp	
Scott Weaver	
YY	
1 1	
Jason Aspell	South Coast AQMD Staff
Barbara Baird	
Rachel Ballon	
Lara Brown	South Coast AQMD Staff
Cindy Bustillos	South Coast AQMD Staff
Erika Chavez	South Coast AQMD Staff
Phillip Crabbe, III	South Coast AQMD Staff
Javier Enriquez	South Coast AQMD Staff
Christian Fielding	South Coast AQMD Staff
Scott Gallegos	South Coast AQMD Staff
Melissa Gamoning	
Bayron Gilchrist	*
De Groenveld	•
Anissa Heard-Johnson	•
Aaron Katzenstein	South Coast AQMD Staff

Angela Kim	South Coast AQMD Staff
David Lam	South Coast AQMD Staff
Howard Lee	South Coast AQMD Staff
Hay Lo	South Coast AQMD Staff
Cristina Lopez	South Coast AQMD Staff
Jason Low	
Ian MacMillan	South Coast AQMD Staff
Karin Manwaring	South Coast AQMD Staff
James McCreary	
Mojtaba Moghani	
Ron Moskowitz	
Susan Nakamura	South Coast AQMD Staff
Wayne Nastri	South Coast AQMD Staff
Lisa Tanaka O'Malley	South Coast AQMD Staff
Vasileios Papapostolou	South Coast AQMD Staff
Dan Penoyer	
Sarah Rees	
Valerie Rivera	South Coast AQMD Staff
Paul Rodriguez	South Coast AQMD Staff
Ma Fe Ruivivar	
Diana Thai	South Coast AQMD Staff
Paul Wright	South Coast AQMD Staff
Alice Yang	
Chris Yu	



BOARD MEETING DATE: January 5, 2024 AGENDA NO. 14

PROPOSAL: Determine that Proposed Amended Rule 1180 - Fenceline and

Community Air Monitoring for Petroleum Refineries and Related Facilities, Proposed Rule 1180.1 - Fenceline and Community Air Monitoring for Other Refineries, and Proposed Amended Rule 1180 and Rule 1180.1 Fenceline Air Monitoring Plan Guidelines are Exempt from CEQA; Amend Rule 1180, Adopt Rule 1180.1,

and Amend the Rule 1180 and Rule 1180.1 Fenceline Air

Monitoring Plan Guidelines

SYNOPSIS: Proposed Amended Rule 1180 (PAR 1180) and Proposed Rule

1180.1 (PR 1180.1) will require refineries and facilities with operations related to refineries to monitor certain air pollutants at or near their fenceline and to fund the installation and operation of monitoring stations within the community near their facilities. PAR 1180 will remove an exemption, include facilities with operations

related to petroleum refineries, and include monitoring

requirements for additional air pollutants. PR 1180.1 will establish similar fenceline and community monitoring requirements for smaller refineries that are not currently subject to Rule 1180. PAR 1180 and PR 1180.1 will establish notification thresholds, add provisions if there is an exceedance, require independent audits and corrective actions, and improve data accessibility. In addition, the Proposed Amended Rule 1180 and Rule 1180.1 Fenceline Air Monitoring Plan Guidelines will be updated to reflect the proposed

rule changes and reflect the adoption of Rule 1180.1.

COMMITTEE: Stationary Source, September 15 and November 17, 2023

RECOMMENDED ACTIONS:

Adopt the attached Resolution:

- 1. Determining that Proposed Amended Rule 1180 Fenceline and Community Air Monitoring for Petroleum Refineries and Related Facilities, Proposed Rule 1180.1 Fenceline and Community Air Monitoring for Other Refineries, and Proposed Amended Rule 1180 and Rule 1180.1 Fenceline Air Monitoring Plan Guidelines, are exempt from the requirements of the California Environmental Quality Act;
- 2. Amending Rule 1180 Fenceline and Community Air Monitoring for Petroleum Refineries and Related Facilities and adopting Rule 1180.1 Fenceline and Community Air Monitoring for Other Refineries; and

3. Amending Rule 1180 and Rule 1180.1 Fenceline Air Monitoring Plan Guidelines.

Wayne Nastri Executive Officer

SR:MK:HF:YZ:MM:JV

Background

Rule 1180 – Refinery Fenceline and Community Air Monitoring (Rule 1180) was adopted in November 2017 to require major petroleum refineries to conduct real-time fenceline air monitoring for a list of specified air pollutants at or near the property boundaries, and to provide data as quickly as possible to the public. The rule also requires the petroleum refineries to fund refinery-related community air monitoring stations that are installed and operated by the South Coast AQMD. Rule 1180 applies to petroleum refineries permitted to process petroleum products, with an exemption for refineries with a maximum capacity to process less than 40,000 barrels per day (bpd) of crude oil. Rule 1180 was adopted to provide ambient air monitoring data to petroleum refineries, communities, and South Coast AQMD staff about certain air pollutants, including some toxic air pollutants. Rule 1180 requires petroleum refinery owners or operators to submit a written fenceline air monitoring plan for establishing and operating the fenceline air monitoring systems. The Rule 1180 Refinery Fenceline Air Monitoring Guidelines, which were adopted with Rule 1180 in November 2017, specify criteria that refineries must follow when developing their fenceline air monitoring plan.

On December 19, 2022, East Yard Communities for Environmental Justice filed a lawsuit against the South Coast AQMD in Los Angeles Superior Court (Case No. 22STCP04398). The lawsuit claimed that South Coast AQMD has not fulfilled its duty to implement Health and Safety Code Section 42705.6, which specifies elements that must be included in a refinery monitoring rule, due to the 40,000 bpd exemption in Rule 1180.

PAR 1180 and PR 1180.1 were developed to address the issues identified in the lawsuit and include monitoring requirements for air pollutants that are identified in the Office of Environmental Health Hazard Assessment report "Analysis of Refinery Chemical Emissions and Health Effects" finalized in March 2019 (OEHHA 2019 report). The regulated facilities will not be required to monitor air pollutants identified in the OEHHA 2019 report that are not emitted from their facilities or are not feasible to monitor in real-time or near real-time. Amendments to the Rule 1180 Refinery Fenceline Air Monitoring Guidelines (which is proposed to be renamed as Rule 1180 and Rule 1180.1 Fenceline Air Monitoring Plan Guidelines) are also necessary to include both Rule 1180 and PR 1180.1 and to reflect the proposed changes in PAR 1180.

Public Process

PAR 1180 and PR 1180.1 were developed through a public process. Staff held five Working Group Meetings on: January 25, April 19, May 30, July 11, and October 12, 2023. The meetings included a variety of stakeholders such as affected facilities, industry associations, public agencies, environmental groups, and community groups. In addition, staff held two Public Workshops on August 22, 2023, in the day and evening to enhance community engagement. As part of this rule development process, staff also met with individual stakeholders and conducted site visits at affected facilities.

Proposed Rule and Amendments

PAR 1180 will expand the applicability provision to include additional facilities with operations that are related to the petroleum refineries that are located on properties adjacent to, or contiguous with, petroleum refineries, remove the 40,000 bpd exemption, require monitoring of additional air pollutants identified in the OEHHA 2019 report, include fees for the purchase and installation of additional monitoring technologies at existing community air monitoring stations to measure the new compounds associated with refinery operations that were identified in the OEHHA 2019 report, include fees to establish two new community air monitoring stations, and exempt terminals with smaller tank capacities.

PR 1180.1 will establish fenceline monitoring requirements for smaller refineries that were exempted by Rule 1180, including two asphalt refineries and one refinery that processes alternative feedstocks, require monitoring of applicable air pollutants identified in the OEHHA 2019 report, and include fees to establish three new community air monitoring stations near the PR 1180.1 facilities.

In addition, PAR 1180 and PR 1180.1 will set notification thresholds for several of the newly included air pollutants and include a notification threshold based on historical fenceline monitoring data for total VOCs, require specific cause analysis when air pollutants are detected above notification thresholds, and require an independent audit and corrective action plan for any deficiencies identified. Both PAR 1180 and PR 1180.1 include specifications for a web-based fenceline data display and notification program and quarterly reports.

The Rule 1180 and Rule 1180.1 Fenceline Air Monitoring Plan Guidelines specify criteria that facilities must follow when developing their fenceline air monitoring plan. These guidelines will be updated to include PR 1180.1 and reflect the changes to PAR 1180.

Key Issues

Throughout the rule development process, staff worked with stakeholders and revised PAR 1180 and PR 1180.1 to address key issues. There are three remaining key issues:

exemption for terminals based on tank capacity, applicability of the rule to Kinder Morgan, and the criteria for excluding air pollutants from monitoring.

Exemption for Terminals Based on Tank Capacity Due to Low Emissions Some stakeholders expressed concern that PAR 1180 will exempt certain tank terminals.

PAR 1180 includes an exemption for smaller terminals based on their low potential for emissions, which is about two pounds per day or less. These terminals have a fewer number of tanks along with a smaller volume size than the tank terminals subject to the rule. In addition, these small terminals already have fenceline air monitoring systems in place on several sides of their fenceline operated by the adjacent petroleum refineries as well as nearby community monitoring systems in place, which provide coverage to detect potential air pollutant emissions from the terminals. In addition, terminals are regulated under Rule 1178 - Further Reductions of VOC Emissions from Storage Tanks at Petroleum Facilities and/or Rule 463 - Organic Liquid Storage which include weekly VOC emission leak detection requirements, using optical gas imaging.

Applicability of the Rule to Kinder Morgan Liquids Terminal (Kinder Morgan) Kinder Morgan has stated that they should not be subject to Rule 1180 because they do not meet the definition of a facility with operations related to petroleum refineries (related facility) which includes "any establishment that has operations related to the refinery processes located on properties adjacent to or contiguous with a Petroleum Refinery which receive more than 50 percent of their product input either directly or **indirectly** from, or provide more than 50 percent of their product output either directly or **indirectly** to, any of the Petroleum Refineries."

Kinder Morgan is a large terminal with a total of 63 tanks, whose operations involve local Rule 1180 petroleum refineries. This facility has provided documentation that indicates they receive 45.8 percent of their product input directly from the Rule 1180 petroleum refineries, which is less than the 50 percent threshold in the definition. However, staff has confirmed with several tank terminals sending products to Kinder Morgan that a considerable quantity of their product input comes from local Rule 1180 petroleum refineries. Therefore, Kinder Morgan is receiving product input **indirectly** from local Rule 1180 petroleum refineries through other tank terminals. Kinder Morgan has not demonstrated they do not meet the definition of a related facility and will remain subject to the rule. If the rule is approved for adoption, Kinder Morgan will have 12 months to either develop a fenceline air monitoring plan for approval or definitively demonstrate they do not meet the definition of a related facility.

Criteria for Excluding Air Pollutants from Fenceline or Community Air Monitoring Systems

The petroleum refineries would like additional criteria to exclude pollutants listed in PAR 1180 from fenceline and community monitoring, including if pollutants are only emitted at low levels or not historically detected.

PAR 1180 and PR 1180.1 specify a list of pollutants identified as priority pollutants emitted from petroleum refineries in the 2019 OEHHA report that require real-time air monitoring. OEHHA acknowledges some of the compounds identified, such as the metal pollutants cadmium, nickel, and manganese, are emitted at low levels; however, they included them on the priority list due to their high toxicity. Petroleum refineries report metal emissions on their Annual Emission Reporting (AER) at levels much higher than the screening thresholds in Rule 1401 - New Source Review of Toxic Air Contaminants (Rule 1401). While the AER reported emissions are facility-wide emissions and the Rule 1401 screening thresholds were developed for emissions of individual units, one can use these screening thresholds as a conservative method to indicate possible health risks based on AER reported emissions. Based on AER reported data, refinery emissions for cadmium, nickel, and manganese are orders of magnitude higher than screening thresholds used for permitting. Although computer modeling has shown that ground level concentrations of these toxic air contaminants are below notification levels, ambient monitoring will provide additional information to ensure these levels are below health protective thresholds. Staff does not agree that pollutants routinely measured below the detection limits of currently available real-time monitoring equipment should no longer require monitoring. It is commendable that many of the air pollutants remain below the monitoring detection limits during routine operations. However, the refineries in the South Coast AQMD are located very close to communities with high population densities, which means elevated concentrations crossing the fenceline could broadly affect neighboring communities.

California Environmental Quality Act

Pursuant to the California Environmental Quality Act (CEQA) Guidelines Sections 15002(k) and 15061, the proposed project (PAR 1180, PR 1180.1, and the Proposed Amended Rule 1180 and Rule 1180.1 Fenceline Air Monitoring Plan Guidelines) is exempt from CEQA pursuant to CEQA Guidelines Sections 15061(b)(3) and 15306. Further, there is no substantial evidence indicating that any of the exceptions to the categorical exemption set forth in CEQA Guidelines Section 15300.2 apply to the proposed project. A Notice of Exemption has been prepared pursuant to CEQA Guidelines Section 15062 and is included as Attachment K to this Board letter. If the proposed project is approved, the Notice of Exemption will be filed for posting with the county clerks of Los Angeles, Orange, Riverside, and San Bernardino counties, and with the State Clearinghouse of the Governor's Office of Planning and Research.

Socioeconomic Impact Assessments

The proposed project potentially affects 15 facilities: the seven petroleum facilities originally subject to Rule 1180, the five new related facilities subject to PAR 1180, and the three new PR 1180.1 facilities, and would require the installation of new real-time fenceline air monitoring equipment at the property line of petroleum refineries and related facilities and the payment of fees to cover the cost of community monitoring stations in surrounding areas. None of the 15 affected facilities qualify as small businesses. The 15 facilities would incur costs related to the installation and maintenance of new monitoring equipment, labor costs to install and maintain monitoring systems, and other costs consistent with the Proposed Amended Rule 1180 and Rule 1180.1 Fenceline Air Monitoring Plan Guidelines. The total present discounted cost of the proposed project over the 2025-2045 period is estimated to be \$165.71 million to \$122.05 million with a 1% and 4% discount rate, respectively. The annual average compliance cost of PAR 1180 and PR 1180.1 is estimated to be \$8.88 million to \$9.27 million for a 1% and 4% interest rate, respectively. The majority of the affected facilities belong to the Petroleum Refining Industry. When the compliance cost is annualized using a 4% interest rate, seven net jobs are projected to be added to the regional economy on average over the period between 2025 and 2045, relative to the baseline forecast.

AQMP and Legal Mandates

Pursuant to Health and Safety Code Section 40460(a), the South Coast AQMD is required to adopt an AQMP demonstrating compliance with all federal regulations and standards. The South Coast AQMD is required to adopt rules and regulations that carry out the objectives of the AQMP. PAR 1180 and PR 1180.1 are not a control measure of the 2022 AQMP but is needed to implement the requirements of Health and Safety Code Section 42705.6 that requires petroleum refineries to install and operate fenceline air monitoring systems and to fund air districts to install and operate refinery-related community air monitoring systems. PAR 1180 and PR 1180.1 further protect public health by requiring petroleum refineries to record and maintain real-time and historical data of refinery air pollutant emissions at or near their property boundaries, and to provide data as quickly as possible to the South Coast AQMD and to the public, which can be used for estimating associated pollutant exposures and health risks and in determining trends in air pollutant levels over time. The data will also improve staff's understanding of the impacts that these emissions at petroleum refineries have on local and regional air quality.

Implementation and Resource Impacts

PAR 1180 and PR 1180.1 require affected facilities to pay fees to fund the installation and operation of community air monitoring systems. Further, Rule 301 – Permitting and Associated fees (Rule 301) specifies fees Rule 1180 petroleum refineries are required to pay to fund the annual operation and maintenance of the community air monitoring systems. Rule 301 will need to be revised to include additional annual fees for new facilities subject to PAR 1180 and PR 1180.1 to fund additional staff resources for

operating and maintaining the community air monitoring stations. Annual operating and maintenance costs for the community air monitoring stations will not be required until they are installed and in operation, which staff anticipates will be in the 2026 calendar year. Furthermore, Rule 306 – Plan Fees will cover the staff resources spent on reviewing and approving the FAMPs. Staff anticipates about 10 full-time positions will be required, which will be covered by fee schedules specified in the aforementioned rules.

Attachments

- A. Summary of Proposals
- B. Key Issues and Responses
- C. Rule Development Process
- D. Key Contacts List
- E. Resolution
- F. PAR 1180
- G. PR 1180.1
- H. Proposed Amended Rule 1180 and Rule 1180.1 Fenceline Air Monitoring Plan Guidelines
- I. Final Staff Report
- J. Final Socioeconomic Impact Assessment
- K. Notice of Exemption from CEQA
- L. Board Presentation

ATTACHMENT A SUMMARY OF PROPOSALS

Proposed Amended Rule 1180 – Fenceline and Community Air Monitoring for Petroleum Refineries and Related Operations

Proposed Rule 1180.1 – Fenceline and Community Air Monitoring for Other Refineries

Applicability

- PAR 1180: Petroleum refineries that primarily produce transportation fuels and adjacent facilities with operations that are related to the Rule 1180 petroleum refineries (Related Facility)
- PR 1180.1: Refineries that refine crude oil, alternative feedstocks, or both crude oil and alternative feedstocks, such as asphalt plants

Plan Submittal

- PAR 1180
 - Seven months after [Date of Rule Adoption], for a facility with an existing Fenceline Air Monitoring Plan (FAMP)
 - o 12 months after [Date of Rule Adoption], for a Related Facility without an existing FAMP
 - o At least one year prior to commencing operations at a new facility
- PR 1180.1
 - o 12 months after [Date of Rule Adoption]
 - At least one year prior to commencing operations at a new refinery

Compliance Schedule to install and begin operating new monitoring equipment or new fenceline air monitoring systems

- PAR 1180
 - o 15 months after FAMP approval or partial approval
 - Six months after revised FAMP approval or partial approval
- PR 1180.1
 - o 24 months after FAMP approval or partial approval
 - o Six months after revised FAMP approval or partial approval

Web-based Fenceline Data Display and Notification Program

- Display and store at least five years of data collected from the Fenceline Air Monitoring Systems
- Automatically generate and send a notification as soon as technically feasible, but no later than 15 minutes after, any air pollutant exceeds the notification threshold

Proposed Amended Rule 1180 – Fenceline and Community Air Monitoring for Petroleum Refineries and Related Operations

and

Proposed Rule 1180.1 – Fenceline and Community Air Monitoring for Other Refineries

- Send a follow-up notification each time the measured concentration of the air pollutant increases significantly above the initial notification thresholds
- Send a follow-up notification when an air pollutant continuously detected at a level below the notification threshold for 30 minutes or two continuous measurements

Independent Audit

- Cause an independent audit of fenceline air monitoring systems according to an audit protocol approved by the Executive Officer
- The independent audit shall be conducted by a qualified independent party, who will identify any deficiencies in the fenceline air monitoring system and quality assurance procedures and document the findings in an audit report
- For a Fenceline Air Monitoring System installed before [Date of Rule Adoption], an Independent Audit shall be completed by January 1, 2029, and once every three calendar years thereafter
- For a Fenceline Monitoring System installed on or after [Date of Rule Adoption], the initial audit shall be completed within one calendar year after the installation and operation of the Fenceline Air Monitoring System and subsequent audits shall be completed once every three calendar years thereafter
- If the audit report identifies deficiencies the Facility shall develop a Corrective Action Plan within three calendar months of the audit report
- The Executive Officer shall notify the Facility in writing whether the Corrective Action Plan is approved or disapproved
- If the Corrective Action Plan is disapproved, the Facility shall submit a revised Corrective Action Plan within 14 calendar days after notification of disapproval of the plan

Recordkeeping, Reporting, and Specific Cause Analysis

- Maintain records of all information required for at least five calendar years and shall make the information available to the Executive Officer upon request
- When an air pollutant measured above the Notification Threshold on a Facility Fenceline, initiate a Specific Cause Analysis within 24 hours to determine the source(s) of the air pollutant
- If the specific cause was determined to be from an on-site source, initiate corrective actions to stop the exceedance or taken to prevent a similar recurrence
- If the specific cause was determined to be from an off-site source, notify the Executive Officer no later than 24 hours of such determination

Proposed Amended Rule 1180 – Fenceline and Community Air Monitoring for Petroleum Refineries and Related Operations

and

Proposed Rule 1180.1 – Fenceline and Community Air Monitoring for Other Refineries

• If the specific cause was determined to be from an on-site source, submit a Specific Cause Analysis report to the South Coast AQMD and make it available on the web-based program within 14 calendar days of identifying the specific cause

Community Air Monitoring Fees

- PAR 1180
 - By January 31, 2025, a petroleum refinery shall pay the applicable installation fee for community air monitoring systems
 - O By January 31, 2025, for phase one implementation and January 31, 2026, for phase two implementation, a Related Facility shall pay the applicable installation fee for community air monitoring systems
- PR 1180.1
 - By January 31, 2025, for phase one implementation and January 31, 2026, for phase two implementation, the owner or operator of a Refinery a Refinery shall pay the applicable installation fee for community air monitoring systems

Exemptions

- PAR 1180
 - o Terminal with total tank storage capacity less than 310,000 barrels
- PAR 1180 and PR 1180.1
 - o Facilities are exempt from the requirement of operating an existing Real-Time Fenceline Air Monitoring System for 96 hours in a calendar year, if operation of existing fenceline air monitoring equipment is disrupted by the required installation of new fenceline air monitoring equipment

Proposed Amended Rule 1180 and Rule 1180.1 Fenceline Air Monitoring Plan Guidelines (Guidelines)

Guidelines have been modified to streamline the structure and clarify the language

Applicability

• Expanded to include both Rule 1180 and Rule 1180.1 facilities

Expanded discussions or specifications include:

• Discussions of new compounds and their monitoring technologies

Proposed Amended Rule 1180 and Rule 1180.1 Fenceline Air Monitoring Plan Guidelines (Guidelines)

- Specifications for:
 - o Criteria for excluding an air pollutant for fenceline air monitoring
 - o Independent audit
 - O Data display and dissemination
 - Text message notifications
 - Notification thresholds
 - o Specific cause analysis

ATTACHMENT B

KEY ISSUES AND RESPONSES

Proposed Amended Rule 1180 – Fenceline and Community Air Monitoring for Petroleum Refineries and Related Facilities

Proposed Rule 1180.1 – Fenceline and Community Air Monitoring for Other Refineries

Throughout the rule development process, staff worked with stakeholders to resolve key issues. The following three concerns were raised most recently, for which staff has worked with stakeholders to reach consensus.

Exemption for Terminals Based on Tank Capacity Due to Low Emissions

Some stakeholders expressed concern that PAR 1180 will exempt certain tank terminals.

PAR 1180 includes an exemption for smaller terminals based on their low potential for emissions, which is about two pounds per day or less. These terminals have a fewer number of tanks along with a smaller volume size than the tank terminals subject to the rule. In addition, these small terminals already have fenceline air monitoring systems in place on several sides of their fenceline operated by the adjacent petroleum refineries as well as nearby community monitoring systems in place, which provide coverage to detect potential air pollutant emissions from the terminals. In addition, these exempt terminals are regulated under Rule 1178 – Further Reductions of VOC Emissions from Storage Tanks at Petroleum Facilities and/or Rule 463 – Organic Liquid Storage which include weekly VOC emission leak detection requirements using optical gas imaging.

Applicability of the Rule to Kinder Morgan Liquids Terminal (Kinder Morgan)

Kinder Morgan has stated that they should not be subject to Rule 1180 because they do not meet the definition of a facility with operations related to petroleum refineries (related facility) which includes "any establishment that has operations related to the refinery processes located on properties adjacent to or contiguous with a Petroleum Refinery which receive more than 50 percent of their product input either directly or indirectly from, or provide more than 50 percent of their product output either directly or indirectly to, any of the Petroleum Refineries."

Kinder Morgan is a large terminal with a total of 63 tanks, whose operations involve local Rule 1180 petroleum refineries. This facility has provided documentation that indicates they receive 45.8 percent of their product input directly from the Rule 1180 petroleum refineries, which is less than the 50 percent threshold in the definition. However, staff has confirmed with several tank terminals sending products to Kinder Morgan that a considerable quantity of their product input comes from local Rule 1180 petroleum refineries. Therefore, Kinder Morgan is receiving products input **indirectly** from local Rule 1180 petroleum refineries through other tank terminals. Kinder Morgan has not demonstrated they do not meet the definition of a related facility and will remain

subject to the rule. If the rule is approved for adoption, Kinder Morgan will have 12 months to either develop a fenceline air monitoring plan for approval or definitively demonstrate they do not meet the definition of a related facility.

Criteria for Excluding Air Pollutants from Fenceline or Community Air Monitoring Systems

The petroleum refineries would like additional criteria to exclude air pollutants listed in PAR 1180 from fenceline and community monitoring, including if pollutants are only emitted at low levels or not historically detected.

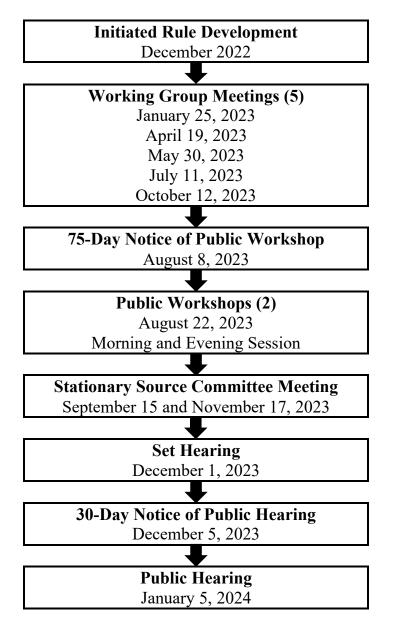
PAR 1180 and PR 1180.1 provide a list of pollutants identified as priority pollutants emitted from petroleum refineries in the 2019 OEHHA report that require real-time air monitoring. OEHHA acknowledges some of the compounds identified, such as the metal pollutants cadmium, nickel, and manganese, are emitted at low levels; however, they included them on the priority list due to their high toxicity. Petroleum refineries report metal emissions on their Annual Emission Reporting (AER) at levels much higher than the screening thresholds in Rule 1401 – New Source Review of Toxic Air Contaminants (Rule 1401). While the AER reported emissions are facility-wide emissions and Rule 1401 screening thresholds were developed for emissions of individual units, one can use these screening thresholds as a conservative method to indicate possible health risks based on AER reported emissions. Based on AER reported data, refinery emissions for cadmium, nickel, and manganese are orders of magnitude higher than screening thresholds used for permitting. Although computer modeling has shown that ground level concentrations of these toxic air contaminants are below notification levels, ambient monitoring will provide additional information to ensure these levels are below health protective thresholds. Staff does not agree that pollutants routinely measured below the detection limits of currently available real-time monitoring equipment should no longer require monitoring. It is commendable that many of the air pollutants remain below the monitoring detection limits during routine operation. The refineries in the South Coast AQMD are located very close to communities with high population densities, which means elevated concentrations crossing the fenceline could broadly affect neighboring communities.

ATTACHMENT C RULE DEVELOPMENT PROCESS

Proposed Amended Rule 1180 – Fenceline and Community Air Monitoring for Petroleum Refineries and Related Facilities

and

Proposed Rule 1180.1 – Fenceline and Community Air Monitoring for Other Refineries



Thirteen (13) months spent in rule development Two (2) Public Workshop Sessions Two (2) Stationary Source Committee Meetings Five (5) Working Group Meetings

ATTACHMENT D

KEY CONTACTS LIST

Proposed Amended Rule 1180 – Fenceline and Community Air Monitoring for Petroleum Refineries and Related Facilities

and

Proposed Rule 1180.1 – Fenceline and Community Air Monitoring for Other Refineries

Air Products and Chemical, Inc.

AltAir Paramount LLC

Atmosfir Optics, Ltd

California Department of Justice, Office of the Attorney General

Chevron Products Co.

Earthjustice

East Yard Communities for Environmental Justice

Kinder Morgan Liquids Terminals

LTR dba World Oil Refining

Olympus Terminal

Phillips 66 Company

Rancho LPG Holdings

Sonoma Technology, Inc.

Tesoro Refining & Marketing Co, LLC

Torrance Refining Company LLC

Valero (Ultramar Inc)

Valero Wilmington Asphalt Plant

Vopak Terminal Los Angeles Inc.

Western States Petroleum Association (WSPA)

ATTACHMENT E

RESOLUTION NO. 24-

A Resolution of the Governing Board of the South Coast Air Quality Management District (South Coast AQMD) determining that Proposed Amended Rule 1180 – Fenceline and Community Air Monitoring for Petroleum Refineries and Related Facilities, Proposed Rule 1180.1 – Fenceline and Community Air Monitoring for Other Refineries, and Proposed Amended Rule 1180 and Rule 1180.1 Fenceline Air Monitoring Plan Guidelines are exempt from the requirements of the California Environmental Quality Act (CEQA).

A Resolution of the South Coast AQMD Governing Board amending Rule 1180 – Fenceline and Community Air Monitoring for Petroleum Refineries and Related Facilities, adopting Rule 1180.1 – Fenceline and Community Air Monitoring for Other Refineries, and amending Rule 1180 and Rule 1180.1 Fenceline Air Monitoring Plan Guidelines.

WHEREAS, the South Coast AQMD Governing Board finds and determines that Proposed Amended Rule 1180, Proposed Rule 1180.1, and the Proposed Amended Rule 1180 and Rule 1180.1 Fenceline Air Monitoring Plan Guidelines are considered a "project" as defined by CEQA; and

WHEREAS, the South Coast AQMD has had its regulatory program certified pursuant to Public Resources Code Section 21080.5 and CEQA Guidelines Section 15251(l), and has conducted a CEQA review and analysis of the proposed project pursuant to such program (South Coast AQMD Rule 110); and

WHEREAS, the South Coast AQMD Governing Board finds and determines after conducting a review of the proposed project in accordance with CEQA Guidelines Section 15002(k) – General Concepts, the three-step process for deciding which document to prepare for a project subject to CEQA, and CEQA Guidelines Section 15061 – Review for Exemption, procedures for determining if a project is exempt from CEQA, that the proposed project is exempt from CEQA; and

WHEREAS, the South Coast AQMD Governing Board finds and determines that, because the potential preparation of monitoring sites and installation of monitoring equipment may be achieved via minimal construction equipment, it can be seen with certainty that there is no possibility that the proposed project may have any significant effects on the environment, and is therefore, exempt from CEQA pursuant to CEQA Guidelines Section 15061(b)(3) – Common Sense Exemption; and

WHEREAS, the South Coast AQMD Governing Board finds and determines that enhancing air quality monitoring and collecting data would not result in a serious or major disturbance to an environmental resource, and is therefore, categorically exempt from CEQA pursuant to CEQA Guidelines Section 15306 – Information Collection; and

WHEREAS, the South Coast AQMD Governing Board has determined that there is no substantial evidence indicating that any of the exceptions to the categorical exemption apply to the proposed project pursuant to CEQA Guidelines Section 15300.2 – Exceptions; and

WHEREAS, the South Coast AQMD staff has prepared a Notice of Exemption for the proposed project that is completed in compliance with CEQA Guidelines Section 15062 – Notice of Exemption; and

WHEREAS, Proposed Amended Rule 1180, Proposed Rule 1180.1, Proposed Amended Rule 1180 and Rule 1180.1 Fenceline Air Monitoring Plan Guidelines, and supporting documentation, including but not limited to, the Notice of Exemption, the Final Socioeconomic Impact Assessment, and the Final Staff Report were presented to the South Coast AQMD Governing Board and the South Coast AQMD Governing Board has reviewed and considered this information, as well as has taken and considered staff testimony and public comment prior to approving the project; and

WHEREAS, the South Coast AQMD Governing Board finds and determines, taking into consideration the factors in Section (d)(4)(D) of the Governing Board Procedures (Section 30.5(4)(D)(i) of the Administrative Code), that the modifications to Proposed Amended Rule 1180, Proposed Rule 1180.1, and Proposed Amended Rule 1180 and Rule 1180.1 Fenceline Air Monitoring Plan Guidelines since the Notice of Public Hearing was published include the following: revising the wording in the applicability provision of Proposed Amended Rule 1180 and Proposed Rule 1180.1 for clarity; adding references under subparagraphs (g)(1)(B) and (h)(1)(E) of both rules for clarity; deleting "and quality assurance project plan" in subparagraph (h)(1)(E) of both rules since that plan is a part of the FAMP and does not need to be separately specified; providing 30 calendar days after rule adoption for a facility with existing plan or upon commencing operation of a new fenceline air monitoring system for a facility without a plan to implement new data display requirements under subparagraphs (h)(1)(B) through (h)(1)(D) of Proposed Amended Rule 1180; providing 90 calendar days after rule adoption for a facility with an existing plan or upon commencing operation of a new fenceline air monitoring system for a facility without an existing plan to implement the follow-up notification requirement under paragraph (h)(3) of Proposed Amended Rule 1180; dividing a sentence into two in paragraph (h)(4) of both rules for clarity; adding the word "and modifications" under paragraph (j)(8) of both rules for accuracy; correcting a refence error under subparagraph (k)(3)(C) of both rules; adding a reference under paragraph (1)(4) of Proposed Amended Rule 1180 and a reference under paragraph (1)(3) of Proposed Rule 1180.1 for accuracy; delaying the due date for the facilities to submit the appliable community monitoring fees in Proposed Amended Rule 1180 and Proposed Rule 1180.1 from January 1st to January 31st; renaming the "root cause analysis" to "specific cause analysis" in both rules to provide clarity and consistency with other rules; updating the community air monitoring fees for Kinder Morgan Liquids Terminals, LLC and Tesoro Logistics Carson Crude Terminal in Table 3 of Proposed Amended Rule 1180 to reflect the finalized community air monitoring fee analysis; correcting typos in both

rules; and updating phrases and sentences for clarity and alignment with the rules in Proposed Amended Rule 1180 and Rule 1180.1 Fenceline Air Monitoring Plan Guidelines. These revisions meet the same air quality objective and are not so substantial as to significantly affect the meaning of Proposed Amended Rule 1180, Proposed Rule 1180.1, and Proposed Amended Rule 1180 and Rule 1180.1 Fenceline Air Monitoring Plan Guidelines within the meaning of Health and Safety Code Section 40726 because: (a) the changes do not significantly impact emission reductions, (b) the changes do not affect the number or type of sources regulated by the rules, (c) the changes are consistent with the information contained in the notice of public hearing, and (d) the consideration of the range of CEQA alternatives is not applicable because the proposed project is exempt from CEQA; and

WHEREAS, Health and Safety Code Section 40727 requires that prior to adopting, amending, or repealing a rule or regulation, the South Coast AQMD Governing Board shall make findings of necessity, authority, clarity, consistency, non-duplication, and reference based on relevant information presented at the public hearing and in the Final Staff Report; and

WHEREAS, the South Coast AQMD Governing Board has determined that a need exists to amend Rule 1180, adopt Proposed Rule 1180.1, and amend Rule 1180 and Rule 1180.1 Fenceline Air Monitoring Plan Guidelines to further protect public health by providing air quality information to the public about levels of various criteria air pollutants, volatile organic compounds, metals, and other air pollutants, at or near the property boundaries of refineries and in nearby communities; and

WHEREAS, the South Coast AQMD Governing Board obtains its authority to adopt, amend, or repeal rules and regulations from Health and Safety Code Sections 39002, 40000, 40001, 40440, 40702, 40725 through 40728, and 41508 as well as the federal Clean Air Act; and

WHEREAS, the South Coast AQMD Governing Board has determined that Proposed Amended Rule 1180, Proposed Rule 1180.1, and Proposed Amended Rule 1180 and Rule 1180.1 Fenceline Air Monitoring Plan Guidelines are written or displayed so that their meaning can be easily understood by the persons directly affected by them; and

WHEREAS, the South Coast AQMD Governing Board has determined that Proposed Amended Rule 1180, Proposed Rule 1180.1, and Proposed Amended Rule 1180 and Rule 1180.1 Fenceline Air Monitoring Plan Guidelines are in harmony with, and not in conflict with or contradictory to, existing statutes, court decisions, or federal or state regulations; and

WHEREAS, the South Coast AQMD Governing Board has determined that Proposed Amended Rule 1180, Proposed Rule 1180.1, and Proposed Amended Rule 1180 and Rule 1180.1 Fenceline Air Monitoring Plan Guidelines do not impose the same requirements as any existing state or federal regulations, and the proposed project is

necessary and proper to execute the powers and duties granted to, and imposed upon, the South Coast AQMD; and

WHEREAS, the South Coast AQMD Governing Board has determined that Proposed Amended Rule 1180, Proposed Rule 1180.1, and Proposed Amended Rule 1180 and Rule 1180.1 Fenceline Air Monitoring Plan Guidelines reference the following statutes which the South Coast AQMD hereby implements, interprets, or makes specific: Health and Safety Code Section 39002 (local and state agency responsibilities), Sections 40001(a) (rules to meet air quality standards); 40440(a) (rules to carry out the plan); and 40702 (adoption of rules and regulations); 42705.6 (refinery statute) and

WHEREAS, Health and Safety Code Section 40727.2 requires the South Coast AQMD to prepare a written analysis of existing federal air pollution control requirements applicable to the same source type being regulated whenever it adopts, or amends a rule, and that the South Coast AQMD's comparative analysis of Proposed Amended Rule 1180 and Proposed Rule 1180.1 is included in the Final Staff Report; and

WHEREAS, the South Coast AQMD Governing Board has determined that the Final Socioeconomic Impact Assessment for the proposed project is consistent with the March 17, 1989 Governing Board Socioeconomic Resolution for rule adoption; and

WHEREAS, the South Coast AQMD Governing Board has determined that the Final Socioeconomic Impact Assessment is consistent with the provisions of Health and Safety Code Sections 40440.8 and 40728.5; and

WHEREAS, the South Coast AQMD Governing Board has determined that the proposed project neither includes new Best Available Retrofit Control Technology (BARCT) requirements nor a feasible measure pursuant to Health and Safety Code Section 40914; therefore, analyses for cost-effectiveness and incremental cost-effectiveness, consistent with the Health and Safety Code Section 40920.6, are not applicable; and

WHEREAS, the South Coast AQMD Governing Board has determined that the proposed project will result in increased costs to the affected industries, yet such costs are considered to be reasonable, with a total annualized cost as specified in the Socioeconomic Impact Assessment; and

WHEREAS, the South Coast AQMD Governing Board has actively considered the Socioeconomic Impact Assessment and has made a good faith effort to minimize such impacts; and

WHEREAS, the South Coast AQMD staff conducted two Public Workshop sessions regarding the proposed project on August 22, 2023, at 10:00 a.m. and 6:00 p.m.; and

WHEREAS, a Public Hearing has been properly noticed in accordance with the provisions of Health and Safety Code Sections 40725 and 40440.5; and

WHEREAS, the South Coast AQMD Governing Board has held a Public Hearing in accordance with all provisions of state and federal law; and

WHEREAS, the South Coast AQMD specifies the Planning and Rules Manager overseeing the development for Proposed Amended Rule 1180, Proposed Rule 1180.1, and Proposed Amended Rule 1180 and Rule 1180.1 Fenceline Air Monitoring Plan Guidelines as the custodian of the documents or other materials which constitute the record of proceedings upon which the adoption of this proposed project is based, which are located at the South Coast Air Quality Management District, 21865 Copley Drive, Diamond Bar, California; and

WHEREAS, Proposed Amended Rule 1180, Proposed Rule 1180.1, and Proposed Amended Rule 1180 and Rule 1180.1 Fenceline Air Monitoring Plan Guidelines will not be submitted for inclusion into the State Implementation Plan; and

NOW, THEREFORE, BE IT RESOLVED, that the South Coast AQMD Governing Board does hereby determine, pursuant to the authority granted by law, that the proposed project (Proposed Amended Rule 1180, Proposed Rule 1180.1, and Proposed Amended Rule 1180 and Rule 1180.1 Fenceline Air Monitoring Plan Guidelines) is exempt from CEQA pursuant to CEQA Guidelines Section 15061(b)(3) – Common Sense Exemption. The South Coast AQMD Governing Board does also hereby determine, pursuant to the authority granted by law, that the proposed project is categorically exempt from CEQA pursuant to CEQA Guidelines Section 15306 – Information Collection. No exceptions to the application of the categorical exemption set forth in CEQA Guidelines Section 15300.2 – Exceptions, apply to the proposed project. This information was presented to the South Coast AQMD Governing Board, whose members exercised their independent judgment and reviewed, considered, and approved the information therein prior to acting on the proposed project; and

BE IT FURTHER RESOLVED, that the Executive Officer shall conduct the following assessments by January 1, 2029, and every five years thereafter, and report the results of the assessment to the Stationary Source Committee: (a) assess the community air monitoring systems and fenceline air monitoring systems to evaluate adequate coverage and/or need for equipment upgrades; (b) assess the development of improved or new technologies capable of real-time air pollutant monitoring; and (c) reassess the applicability provision of Rule 1180 and Rule 1180.1; and

BE IT FURTHER RESOLVED, that the South Coast AQMD Governing Board does hereby adopt, pursuant to the authority granted by law, Proposed Amended Rule 1180, Proposed Rule 1180.1, and Proposed Amended Rule 1180 and Rule 1180.1 Fenceline Air Monitoring Plan Guidelines, as set forth in the attached, and incorporated herein by reference.

DATE:	
	CLERK OF THE BOARDS

ATTACHMENT F

(Adopted December 1, 2017) (Amended [Date of Rule Adoption])

[RULE INDEX TO BE ADDED AFTER RULE ADOPTION]

PROPOSED AMENDED RULE 1180. FENCELINE AND COMMUNITY AIR

MONITORING FOR

REFINERYPETROLEUM REFINERIES AND

RELATED FACILITIES FENCELINE AND

COMMUNITY AIR MONITORING

(a) Purpose

The purpose of this rule is to require $\frac{1}{R}$ eal- $\frac{1}{L}$ ime $\frac{1}{L}$ ime $\frac{1}{L}$ ime $\frac{1}{L}$ monitoring $\frac{1}{L}$ systems and to establish a fee schedule to fund refinery-related community air monitoring systems that provide air quality information to the public about levels of various criteria air pollutants, volatile organic compounds, metals, and other compounds air pollutants, at or near the property boundaries of $\frac{1}{L}$ et al. $\frac{1}{L}$ et al. $\frac{1}{L}$ in purpose of this rule is to require $\frac{1}{L}$ entering and other compounds air pollutants, at or near the property boundaries of $\frac{1}{L}$ et al. $\frac{1}{L}$ et al. $\frac{1}{L}$ in purpose of this rule is to require $\frac{1}{L}$ et al. $\frac{1}{L}$ e

(b) Applicability

This rule applies to petroleum refineries Petroleum Refineries, Related Facilities, and their successors are subject to the rule. Applicable Rule 1180 Facilities are included in Table 2 — Refinery-Related Community Air Monitoring System Fees for Petroleum Refineries (Table 2) and Table 3 — Refinery-Related Community Air Monitoring System Fees for Related Facilities (Table 3). Petroleum Refineries that were subject to Rule 1180 on [Date of Rule Adoption] remain subject to Rule 1180, even if they transition some or all of their operations to refining alternative feedstocks, which are organic material not derived from crude oil product, coal, natural gas, or any other fossil fuel-based material. This rule does not apply to facilities subject to Rule 1180.1 — Other Refinery Fenceline and Community Air Monitoring.

(c) Definitions

For the purposes of this rule, the following definitions shall apply:

- (1) COMMUNITY AIR MONITORING SYSTEM is a combination of equipment that measures and records air pollutant concentrations in communities near a petroleum refinery Facility.
- (2) CORRECTIVE ACTION PLAN is a compliance plan that details the actions a Facility will execute to correct any deficiencies identified in an Independent Audit report.

- (3) DATA QUALITY FLAGS are indicators that designate the status, quality, or reliability of the data measured by the Fenceline Air Monitoring System.
- (A) FACILITY WITH OPERATIONS RELATED TO PETROLEUM REFINERIES (RELATED FACILITY) is any establishment that has operations related to the refinery processes located on properties adjacent to or contiguous with a Petroleum Refinery, including electricity generating facilities, Hydrogen Production Plants, sulfuric acid plants, Sulfur Recovery Plants, and Terminals, which receive more than 50 percent of their product input either directly or indirectly from, or provide more than 50 percent of their product output either directly or indirectly to, any of the Petroleum Refineries subject to this rule in 2022 calendar year.
- (5) FACILITY is any Petroleum Refinery or Related Facility.
- (6) FENCELINE AIR MONITORING PLAN (FAMP) is a compliance plan that provides detailed information about air monitoring instrumentation, maintenance and quality control procedures, backup systems, auditing, and data reporting methods for the affected Facility. The FAMP includes:
 - (A) The plan for the installation of the Fenceline Air Monitoring System specified in subparagraphs (d)(1)(A) through (d)(1)(D);
 - (B) The plan to comply with the web-based fenceline data display and notification program specified in subdivision (h); and
 - (C) The quality assurance project plan that details the project objectives, procedures, and tasks performed to ensure the Fenceline Air Monitoring System is producing reliable data.
- (27) FENCELINE AIR MONITORING SYSTEM is a combination of equipment that measures and records air pollutant concentrations at or near the property boundary of a petroleum refinery Facility; data systems that process and store historical data; and public web-based fenceline data display and notification systems, where data are displayed and through which public fenceline notifications are issued.
- (8) HYDROGEN PRODUCTION PLANT is an establishment that produces hydrogen by steam hydrocarbon reforming, partial oxidation of hydrocarbons, or other processes.
- (9) INDEPENDENT AUDIT is an assessment conducted by a Qualified Independent
 Party with relevant technical expertise in Fenceline Air Monitoring Systems that
 was not involved in the implementation of the FAMP, including the installation,
 operation, maintenance, and quality assurance procedures of the Fenceline Air
 Monitoring System at the Facility being audited.

- (10) NOTIFICATION THRESHOLD is a level above which Facilities are required to send a fenceline notification.
- (311) PETROLEUM REFINERY is an facility establishment, as defined in the Standard Industrial Classification Manual as Industry No. 2911, that is permitted to processes petroleum and primarily produces transportation fuels, including gasoline, diesel, and jet fuel.
- (12) QUALIFIED INDEPENDENT PARTY is a person, research institution, educational institution, or consulting firm with the relevant technical expertise that is not an employee of a Facility.
- (4<u>13</u>) REAL-TIME is the actual or near actual time during which <u>air pollutant levels</u> occur at or near the property boundary of a <u>petroleum refinery Facility</u> or in a nearby community.
- (514) RULE 1180 <u>AND RULE 1180.1</u> <u>REFINERY</u> FENCELINE AIR MONITORING PLAN GUIDELINES are a written framework to be used by the Executive Officer to evaluate a FAMP.
- (15) ROOT SPECIFIC CAUSE ANALYSIS is an analysis conducted by a Facility to determine the cause of an air pollutant detected above an applicable Notification Threshold, which includes the investigation into the source of the air pollutant.
- (16) SULFUR RECOVERY PLANT are units within a Petroleum Refinery, or a separate establishment, that recovers elemental sulfur or sulfur compounds from sour or acid gases and/or sour water generated by Petroleum Refineries.
- (17) TERMINAL is an establishment used to store crude oil, petroleum products, and/or petrochemical products in above-ground storage tanks.

(d) Plan Requirements

- (1) No later than August 1, 2018, the owner or operator of a petroleum refinery shall submit to the Executive Officer a written fenceline air monitoring plan for establishing and operating a real-time fenceline air monitoring system.
- (21) The fenceline air monitoring plan shall The owner or operator of a Facility shall revise an existing FAMP or shall prepare a FAMP pursuant to the schedule in subdivision (e), in accordance with the Rule 1180 and Rule 1180.1 Fenceline Air Monitoring Plan Guidelines, and provide the following detailed information:
 - (A) Equipment to be used to continuously monitor, record, and report air pollutant levels for the <u>air pollutants</u> specified in Table 1 Air Pollutants and Notification Thresholds to be Addressed by Fenceline Air Monitoring

(Adopted December 1, 2017 Amended [Date of Rule Adoption])

- PlansFAMPs (Table 1), in <u>rReal-tTime</u>, at or near the property boundary of the <u>petroleum refineryFacility</u>;
- (B) A technical justification for not including Real-Time fenceline air monitoring for any of the air pollutants specified in Table 1, consistent with the criteria in the Rule 1180 and Rule 1180.1 Fenceline Air Monitoring Plan Guidelines;
- (C) Equipment to be used to continuously monitor, record, and report wind speed and wind direction, installed in at least one location per Facility, unless adequate coverage has been demonstrated to the satisfaction of Executive Officer;
- (B) Siting and equipment specifications:
- (D) Equipment specifications and Facility maps with locations of fenceline air monitoring equipment;
- (ĐE) Procedures for <u>fFenceline aAir mMonitoring equipmentSystem</u> maintenance and failures. The procedures for <u>equipmentSystem</u> maintenance and failures shall include a plan that describes the maintenance activities necessary to maintain proper performance of the <u>fFenceline aAir mMonitoring equipment System</u> and a plan that <u>deals with addresses equipment system</u> failures. At a minimum, the maintenance and failure plan shall describe the following:
 - (i) Routine maintenance requirements for equipment;
 - (ii) A planned schedule for routine maintenance—performed on equipment;
 - (iii) <u>Estimated Llength</u> of time that <u>equipment the Fenceline Air</u> <u>Monitoring System will would not be operating during routine maintenance activities; and</u>
 - (iv) Temporary <u>air monitoring measures-measurements</u> that <u>will-would</u> be <u>implementedtaken</u> in the event of an <u>equipment system</u> failure or during routine maintenance activities and used until the <u>fFenceline aAir mMonitoring sSystem</u> is restored to normal operating conditions.;
- (E) Procedures for implementing quality assurance by a qualified independent party, including quality control and audits of the fenceline air monitoring systems;

(Adopted December 1, 2017 Amended [Date of Rule Adoption])

- (F) Procedures for implementing the <u>fenceline air monitoring planFAMP</u>, including, information pertaining to the installation, operation, maintenance, and quality assurance <u>and quality control</u>, for the <u>fFenceline aAir mMonitoring sSystem</u>;
- (G) Methods for disseminating on of data collected by the equipment specified in subparagraphs (d)(21)(A) and (d)(21)(C) to the public, local response agencies, and SCAQMD—the Executive Officer as expeditiously as possible, but no later than 15 minutes after the data is collected;
- (H) Methods for making the most recent five calendar years of electronic historical data collected by the equipment specified in subparagraphs (d)(1)(A) and (d)(1)(C) available within 60 calendar days after the conclusion of each quarter for public download in an easily downloadable, accessible, and interpretable electronic format that is approved by the Executive Officer;
- (I) Methods for making the most recent five calendar years of electronic historical data collected by the equipment specified in subparagraphs (d)(1)(A) and (d)(1)(C) available to be electronically transmitted to the Executive Officer within 60 calendar days after the conclusion of each quarter in a format that is approved by the Executive Officer;
- (J) Notification Thresholds for each air pollutant listed in Table 1, unless the air pollutant was excluded in the approved or partially approved FAMP; and
- (K) Any other information specified in the Rule 1180 and Rule 1180.1 Fenceline Air Monitoring Plan Guidelines.
- (2) The owner or operator of a Facility may include the use of emerging technologies in a FAMP that is compliant with the requirements of this rule.
- (3) The fenceline air monitoring plan required by paragraph (d)(1) shall address real-time air monitoring for the air pollutants specified in Table 1 on a continuous basis. The fenceline air monitoring system required by subdivision (e) shall monitor for all pollutants identified in Table 1. The owner or operator of a petroleum refinery must provide an explanation for not including real time air monitoring for any of the pollutants specified in Table 1 in the fenceline air monitoring plan. Explanations for not including real time air monitoring for any of the pollutants specified in Table 1 must be consistent with the criteria in the Rule 1180 Fenceline Air Monitoring Guidelines.

(4) The review and approval of the fenceline air monitoring plan shall be subject to plan fees as specified in Rule 306—Plan Fees.

(e) Plan Submittal Deadlines

- (1) At least 12 calendar months prior to commencing operations at a new Facility, the owner or operator of a Facility shall submit to the Executive Officer a written FAMP for establishing and operating a Real-Time Fenceline Air Monitoring System.
- (2) No later than seven calendar months after [*Date of Rule Adoption*], the owner or operator of a Facility with an existing Fenceline Air Monitoring Plan (FAMP) shall submit a revised FAMP to include:
 - (A) Any Related Facility with the same board of directors or parent corporation, that will be included in the Facility's FAMP, if applicable;
 - (B) Any air pollutant in Table 1 that was not addressed in the Facility's previous FAMP; and
 - (C) Any requirement in paragraph (d)(1) that was not addressed in the Facility's previous FAMP.
- (3) No later than 12 calendar months after [Date of Rule Adoption], the owner or operator of a Related Facility that does not have the same board of directors or parent corporation as a Facility with an existing FAMP, shall submit to the Executive Officer a written FAMP for establishing and operating a Real-Time Fenceline Air Monitoring System.
- (45) The owner or operator of a petroleum refinery Facility shall submit an updated revised fenceline air monitoring planFAMP to the Executive Officer as follows:
 - (A) Ten (10) <u>calendar</u> days after the date of any unplanned <u>facility</u>, <u>equipment</u>, <u>process</u>, <u>or administrative</u> modification that <u>eould result in changes to</u> an approved <u>or partially approved</u> <u>fenceline air monitoring plan-FAMP does not adequately address</u>;
 - (B) Forty-five (45) <u>calendar</u> days before the date of implementation of any planned <u>facility</u>, <u>equipment</u>, <u>process</u>, <u>or administrative</u> modification that <u>could result in changes to</u> an approved <u>fenceline air monitoring plan or</u> partially approved FAMP does not adequately address;
 - (C) Sixty (60) <u>calendar</u> days after the date of receiving information that an approved fenceline air monitoring plan or partially approved FAMP does

(Adopted December 1, 2017 Amended [Date of Rule Adoption])

- not adequately measure any <u>air</u> pollutant(s) identified in Table 1 that are emitted from the petroleum refinery <u>Facility</u>:
- (D) Sixty (60) calendar days from the initial Fenceline Air Monitoring System downtime or malfunction that required a revised FAMP pursuant to paragraph (i)(4);
- (E) Sixty (60) calendar days after the Independent Audit is submitted to the Executive Officer if the Independent Audit report indicates there are deficiencies in the FAMP;
- (F) Sixty (60) calendar days after the Executive Officer notifies the Facility in writing of deficiencies in the FAMP; and
- (G) Sixty (60) calendar days after the Executive Officer provides the Facilities written notice that Real-Time monitoring of Polycyclic Aromatic Hydrocarbons (PAHs) is feasible.
- (D) Failure to comply with the requirements of subparagraphs (d)(5)(A) through (d)(5)(C) shall result in revocation of an approved fenceline air monitoring plan. Thirty (30) days after revocation of an approved fenceline air monitoring plan_the owner or operator of a petroleum refinery shall submit a new fenceline air monitoring plan to the Executive Officer pursuant to paragraphs (d)(1) through (d)(4) and (d)(6) through (d)(7). The updated fenceline air monitoring plan shall not be subject to the implementation schedule in subdivision (e). An updated implementation schedule subject to approval by the Executive Officer shall be included in the new fenceline air monitoring plan but in no case shall be longer than 180 days.
- (6) The owner or operator of a petroleum refinery may include the use of emerging technologies in a fenceline air monitoring plan that is compliant with the requirements of this rule.
- (7) All fenceline air monitoring plans shall be consistent with the Rule 1180 Refinery Fenceline Air Monitoring Plan Guidelines.
- (ef) Fenceline Air Monitoring System Requirements-Installation Compliance Schedule
 - (1) The owner or operator of a Facility shall complete installation and begin operation of a Real-Time Fenceline Air Monitoring System or modify the operation of the Fenceline Air Monitoring System in accordance with thean approved or partially approved FAMP:

- (A) Beginning no later than one year 15 calendar months after a fenceline air monitoring plan FAMP submitted pursuant to paragraph (e)(1), (e)(2), or (e)(3) is approved, or partially approved, by the Executive Officer; the owner or operator of a petroleum refinery shall complete installation and begin operation of a real-time fenceline air monitoring systems in accordance with the approved fenceline air monitoring plan.
- (B) No later than six calendar months after the Executive Officer approves, or partially approves, a revised FAMP required pursuant to paragraph (e)(4); and
- (C) Prior to commencing operations at a new Facility.

(fg) Plan Review Process

- The Executive Officer shallwill notify the owner or operator of a Facility in writing whether the fenceline air monitoring planFAMP submitted pursuant to paragraph (e)(1) or (e)(3), or the revised FAMP submitted pursuant to paragraph (e)(2) or (e)(4), is approved, partially approved, disapproved, or partially disapproved as follows: Determination of approval status for the fenceline air monitoring plan shall be based on, at a minimum, submittal of information that satisfies the criteria in subdivision (d) and the Rule 1180 Refinery Fenceline Air Monitoring Plan Guidelines.
 - (A) The FAMP will be approved if the owner or operator of a Facility submits all of the information in subdivision (d) and the Rule 1180 and Rule 1180.1

 Fenceline Air Monitoring Plan Guidelines and all sections are approved; and
 - (B) The Executive Officer will partially approve a FAMP if the section described in subparagraph (c)(6)(A), (c)(6)(B), or (c)(6)(C), is approved.
- (A2) If the FAMP or revised FAMP is disapproved pursuant to paragraph (g)(1), the owner or operator of a Facility shall resubmit the a revised fenceline and air monitoring plan FAMP, subject to plan fees specified in Rule 306, within 30 calendar days after notification of disapproval of the plan. The resubmitted revised plan shall include any information necessary to address deficiencies identified in the disapproval letter.
- (<u>B3</u>) The Executive Officer will either approve the revised and resubmitted fenceline air monitoring plan FAMP submitted pursuant to (g)(2) or modify the plan and approve it as modified. If the Facility does not submit the revised FAMP within 30 calendar

- days after notification of disapproval of the plan as required in paragraph (g)(2), the Executive Officer will modify the plan and approve it as modified. The owner or operator of a Facility may appeal the fenceline air monitoring plan FAMP modified by the Executive Officer to the Hearing Board pursuant to Rule 216 Appeals and Rule 221 Plans.
- (24) A fenceline air monitoring planThe Executive Officer will make the FAMP or revised FAMP that is submitted pursuant to subdivision (d) shall be made available, by the Executive Officer, available for public review no less than fourteen (14) calendar days prior to approval.
- (5) The owner or operator of a Facility shall pay compliance plan review fees as specified in Rule 306 Plan Fees for the review, approval, and modifications of FAMPs and revised FAMPs.
- (h) Web-based Fenceline Data Display and Notification Program
 - (1) The owner or operator of a Facility shall maintain a web-based fenceline data display and notification program according to the Rule 1180 and Rule 1180.1 Fenceline Air Monitoring Plan Guidelines to display and store at least five calendar years of the most recent data collected from the Fenceline Air Monitoring Systems, and make, at a minimum, the following information publicly available:
 - (A) Description of measurement techniques, Notification Thresholds, type of Notification Threshold (health standard-based or information-based), and all instances when an air pollutant was measured above a Notification Threshold;
 - (B) Effective 30 calendar days from [Date of Rule Adoption] for a Facility with an existing FAMP on [Date of Rule Adoption], or upon commencing operation of a new Fenceline Air Monitoring System for a Facility without an existing FAMP on [Date of Rule Adoption], Real-Time and historic concentrations, of all air pollutants measured on the Fenceline Air Monitoring System with Data Quality Flags;
 - (C) Effective 30 calendar days from [Date of Rule Adoption] for a Facility with an existing FAMP on [Date of Rule Adoption], or upon commencing operation of a new Fenceline Air Monitoring System for a Facility without an existing FAMP on [Date of Rule Adoption], Real-Time and historic wind speed and wind direction data measured on the Fenceline Air Monitoring System;

- (D) Effective 30 calendar days from [Date of Rule Adoption] for a Facility with an existing FAMP on [Date of Rule Adoption], or upon commencing operation of a new Fenceline Air Monitoring System for a Facility without an existing FAMP on [Date of Rule Adoption], Definition of Data Quality Flags;
- (E) The most recently approved, or partially approved, FAMP and quality assurance project plan prominently labeled to indicate the approval status of each section described in subparagraphs (c)(6)(A), (c)(6)(B), and (c)(6)(C);
- (F) Report(s) generated from Independent Audit conducted pursuant to subdivision (j);
- (G) Root Specific Cause Analysis Analyses as required pursuant to paragraphs (k)(2), (k)((3), and (k)(4);
- (H) Quarterly reports as required pursuant to paragraph (k)(5);
- (I) Corrective Action Plans as required pursuant to paragraph (j)(4); and
- (J) Description of the air pollutants monitored by the Fenceline Air Monitoring

 Systems, their general health impacts, and a link to the Office of Health

 Hazard Assessment (OEHHA) Air Chemical database website.
- (2) The web-based fenceline data display and notification program operated by the owner or operator of a Facility shall automatically generate and send a notification as soon as technically feasible, but no later than 15 minutes after, any air pollutant listed in Table 1 is detected at a level that exceeds the applicable Notification Thresholds in the approved, or partially approved, FAMP, regardless of the cause of the air pollutant emissions and shall include:
 - (A) A unique identification number for each notification generated;
 - (B) Facility name;
 - (C) Location, site, date, and time of the exceedance;
 - (D) Air pollutant name, concentration measured, and the Notification Threshold; and
 - (E) A link to the OEHHA Air Chemical database website to the specific air pollutant detected above the threshold;
- (3) Effective 90 calendar days from [Date of Rule Adoption] for a Facility with an existing FAMP on [Date of Rule Adoption], or upon commencing operation of a new Fenceline Air Monitoring System for a Facility without an existing FAMP on [Date of Rule Adoption], The owner or operator of a Facility shall automatically

generate and send a follow-up notification as soon as technically feasible, but no later than 15 minutes after, the first occurrence when the measured concentration of the air pollutant exceeds the follow-up Notification Threshold during an exceedance event. The follow-up Notification Threshold shall be determined as:

Follow – up Notification Threshold = Applicable Notification Threshold $\times 2^{X}$ Where X = 1, 2, 3, 4, and 8

The follow-up notifications shall include:

- (A) The corresponding unique identification number;
- (B) Facility name;
- (C) Location, site, date, and time of the exceedance;
- (D) Air pollutant name, concentration measured, and the Notification Threshold; and
- (E) A link to the OEHHA Air Chemical database website to the specific air pollutant detected above the threshold;
- (4) The owner or operator of a Facility shall send a notification at the conclusion of the exceedance event that required a notification pursuant to (h)(2) after the air pollutant has been continuously detected at a level below the applicable Notification Threshold for a minimum of 30 minutes or two consecutive measurements, which The notification shall include:
 - (A) The corresponding unique identification number;
 - (B) The maximum concentration of the air pollutant, -detected during the period the Notification Threshold was exceeded, using the same averaging time as the Notification Threshold; and
 - (C) The duration for which the Notification Threshold was exceeded; or
 - (D) If the fenceline notification was sent in error, the notification shall include an explanation as to the cause of the erroneous fenceline notification.
- (5) The web-based fenceline data display and notification program operated by the owner or operator of a Facility shall include a mechanism for the public to:
 - (A) Opt-in to receive fenceline notifications and to opt-out of fenceline notifications;
 - (B) Select separate email and/or text message notification options; and

- (C) Provide comments or feedback to the Facility and a mechanism for the Facility to respond.
- (gi) Notifications Fenceline Air Monitoring System Downtime or Malfunction
 - (1) Upon installation and operation of a <u>fFenceline aAir mMonitoring sSystem</u> as required by paragraph (d)(5) or subdivision (ef), the owner or operator of a petroleum refinery <u>Facility</u> shall comply with the following notification requirements <u>by:</u>
 - (A) Calling 1-800-CUT-SMOG[®] to notify the Executive Officer <u>at least</u> 48 hours prior to the planned maintenance <u>or modification of the Fenceline Air Monitoring System described in the FAMP activity subject to subparagraph (d)(2)(D) and (d)(5)(B) by providing the name of the <u>petroleum refinery Facility</u>, the name of the monitor, and the planned date(s) of the occurrence(s); and</u>
 - (B) Calling 1-800-CUT-SMOG[®] to notify the Executive Officer within two hours of discovering, and no more than eight hours after the start of downtime or malfunction, that the Fenceline Air Monitoring Systemequipment described in the fenceline air monitoring planFAMP subject to subdivision (d) failed to accurately provide #Real-#Time air monitoring information for more than one hour. The owner or operator shall also-provide the:
 - <u>nName</u> of the petroleum refinery Facility; the name of the air monitor,
 - (ii) Part(s) of the impacted Fenceline Air Monitoring System;
 - (iii) Impacted data;
 - (iv) the dDate and time of the occurrence; and
 - (v) the $\underline{r}\underline{R}$ eason for the lapse in collecting and/or reporting the $\underline{r}\underline{R}$ eal- $\underline{t}\underline{T}$ ime air monitoring information.
 - The owner or operator of the petroleum refinery—Facility shall submit a written notification to the Executive Officer of any equipment failure—Fenceline Air Monitoring System downtime or malfunction that also—results in a failure to accurately provide continuous, real-textentation as required by the approved, fenceline air monitoring plan—or partially approved, FAMP subject to subdivision (d) for 24-hours or longer. The written notification shall be submitted to the Executive Officer within 24 hours of discoverying, and no

more than 30 hours of the start of the equipment failure Fenceline Air Monitoring System downtime or malfunction and shall include the following:

- (A) An explanation description of activities actions currently being taken to remedy the equipment failure Fenceline Air Monitoring System downtime or malfunction;
- (B) Estimated time needed to restore the fenceline air monitoring equipment

 Fenceline Air Monitoring System or if already restored, the time the

 Fenceline Air Monitoring System was returned to normal operating

 conditions that comply with the approved or partially approved fenceline

 and community air monitoring planFAMP; and
- (C) Temporary <u>fenceline</u> air monitoring measures_<u>subject to subparagraph</u> (d)(2)(D) from the approved fenceline air monitoring plan to be being implemented until the <u>fFenceline aAir mMonitoring sSystem</u> is restored to normal operating conditions.
- (3) When the Fenceline Air Monitoring System is experiencing a known downtime or malfunction, the owner or operator of a Facility shall indicate the data is unavailable for the missed or inaccurate measurements on their web-based fenceline data display and notification program.
- The owner or operator of a petroleum refinery shall submit an updated fenceline air monitoring plan to the Executive Officer iIf an equipment failure Fenceline Air Monitoring System downtime or malfunction results in a failure to accurately provide continuous, rReal-tTime fenceline air monitoring information for more than 30 consecutive calendar days—and the Executive Officer determines and notifies the owner or operator of a Facility that a revised FAMP is required to address the downtime or malfunction, the owner or operator of a Facility shall submit a revised FAMP to the Executive Officer, pursuant to the schedule in subparagraph (e)(4)(D)_{To}.

(j) Independent Audits

- (1) The owner or operator of a Facility shall cause an Independent Audit to be conducted and completed according to an audit protocol approved by the Executive Officer.
- (2) The Independent Audit shall:
 - (A) Identify any deficiencies in the Fenceline Air Monitoring System and quality assurance procedures; and

- (B) Produce an Independent Audit report that shall be:
 - (i) Signed by the party that conducted the Independent Audit, certifying under penalty of law, based on information and belief formed after reasonable inquiry, that the statements and information in the audit report and in all attachments and other materials are true, accurate, and complete; and
 - (ii) Submitted to the Executive Officer and made available on the webbased fenceline data display and notification program within 90 calendar days after the audit has been completed.
- (3) The owner or operator of a Facility shall cause an Independent Audit to be performed according to the following schedule:
 - (A) For a Fenceline Air Monitoring System installed before [*Date of Rule Adoption*], an Independent Audit shall be completed by January 1, 2029, and once every 36 calendar months thereafter; and
 - (B) For a Fenceline Monitoring System installed on or after [Date of Rule Adoption], an Independent Audit shall be completed within 12 calendar months after the installation and operation of the Fenceline Air Monitoring System and subsequent Independent Audits shall be completed once every 36 calendar months thereafter-; and
 - (C) A Facility with a Fenceline Monitoring System installed before [Date of Rule Adoption] that was required to amend their FAMP to include Related Facilities shall complete the Independent Audits for their Related Facility pursuant to the schedule in subparagraph (j)(3)(A).

(4) <u>Corrective Action Plan</u>

If the Independent Audit report identifies deficiencies in a Fenceline Air Monitoring System, the owner or operator of the Facility shall:

- (A) Develop a Corrective Action Plan within three calendar months of the audit report, describing:
 - (i) All actions that will be taken to address all deficiencies; and
 - (ii) Any deficiency included in the Independent Audit report that the owner or operator of the Facility is proposing to exempt from corrective action because any corrective action will negatively affect safety;
- (B) Submit the Corrective Action Plan to the Executive Officer for review and make it available on the Facility's web-based fenceline data display and

- notification program within one business day of approval by the Executive Officer;
- (C) Perform all corrective action(s) pursuant to the schedule in an approved Corrective Action Plan; and
- (D) Maintain a record indicating when the corrective action(s) —have been completed.
- (5) Corrective Action Plan Approval Process

The Executive Officer shall notify the owner or operator of a Facility in writing whether the Corrective Action Plan submitted pursuant to paragraphs (j)(4) is approved or disapproved.

- (A) If the Corrective Action Plan is disapproved, the owner or operator of a

 Facility shall submit a revised Corrective Action Plan within 14 calendar
 days after notification of disapproval of the plan. The revised plan shall
 include any information necessary to address deficiencies identified in the
 disapproval letter; and
- (B) The Executive Officer will either approve the revised Corrective Action

 Plan or modify the plan and approve it as modified. If the facility does not submit the revised Corrective Action Plan within 30 calendar days after notification of disapproval of the plan as required in subparagraph (j)(5)(A), the Executive Officer will modify the plan and approve it as modified. The owner or operator of a Facility may appeal the Corrective Action Plan modified by the Executive Officer to the Hearing Board pursuant to Rule 216 Appeals and Rule 221 Plans.
- (6) Follow-up Independent Audit

The owner or operator of a Facility shall:

- (A) Cause a party to conduct and complete a follow-up Independent Audit within three calendar months of completing the corrective action(s) pursuant to subparagraph (j)(4)(C) to:
 - (i) Determine if all of the actions specified in the Corrective Action
 Plan were completed;
 - (ii) Determine if the corrective action(s) resolved the deficiencies identified in the Independent Audit report; and
 - (iii) Produce a follow-up Independent Audit report that shall be:
 - (A) Signed by the party that conducted the follow-up Independent Audit, certifying under penalty of law, based on

- information and belief formed after reasonable inquiry, that the statements and information in the follow-up Independent Audit report and in all attachments and other materials are true, accurate, and complete; and
- (B) Submitted to the Executive Officer and made available on the web-based fenceline data display and notification program within 90 calendar days after the follow-up Independent Audit has been completed;
- (B) Develop a Corrective Action Plan pursuant to paragraph (j)(4) that shall be approved pursuant to paragraph (j)(5) if the follow-up Independent Audit report identifies deficiencies in a Fenceline Air Monitoring System.
- (7) Revised FAMP

The owner or operator of a Facility shall submit a revised FAMP to the Executive Officer pursuant to the schedule in subparagraph (e)(4)(E) if the Executive Officer notifies the Facility in writing that the Independent Audit or follow-up Independent Audit indicates deficiencies in the FAMP.

(8) Plan Review Fees

The owner or operator of a Facility shall pay compliance plan review fees as specified in Rule 306 – Plan Fees for the review—and_, approval, and modifications of any Corrective Action Plan specified in subdivision (j).

- (ik) Recordkeeping, Reporting, and Root Specific Cause Analysis
 - (1) The owner or operator of a petroleum refinery Facility shall maintain records of all information required under this rule for at least five <u>calendar</u> years and shall make the information available to SCAQMD personnel the Executive Officer upon request. Records for at least the two most recent <u>calendar</u> years shall be kept onsite.
 - (2) Root Specific Cause Analysis

When an air pollutant listed in Table 1 is measured above the Notification Threshold on a Facility Fenceline Air Monitoring System, the owner or operator of any Facility utilizing the Fenceline Air Monitoring System that measured the air pollutant shall:

- (A) Initiate a Root-Specific Cause Analysis upon discovery, but no later than 24 hours after discovery, to determine the source(s) of the air pollutant using techniques such as:
 - (i) Visual inspection:

- (ii) Optical gas imaging;
- (iii) Leak inspection using EPA Method 21; or
- (iv) Other test or monitoring method approved by the Executive Officer;
- (B) If the <u>root</u>-specific cause was determined to be from an on-site source, initiate corrective action(s) to stop the exceedance or prevent a similar exceedance, if needed, as soon as practicable, but no later than 24 hours after identifying the <u>root</u>-specific cause;
- (C) If the root specific cause was determined to be from an off-site source, notify the Executive Officer by calling 1-800-CUT-SMOG® upon discovery, but no later than 24 hours after discovery of such determination, providing the basis of such determination, and the suspected off-site source(s);
- (D) If the root specific cause was determined to be from an on-site source, submit a Root-Specific Cause Analysis report to the Executive Officer and make it available on the web-based fenceline data display and notification program within 14 calendar days of identifying the root specific cause. The report shall include, at a minimum:
 - (i) Cause and duration of the air pollutant emissions;
 - (ii) Determination of the source(s) of air pollutant emissions and methodology used to determine the source;
 - (iii) Any mitigation and corrective action(s) taken to stop the exceedance or taken to prevent a similar recurrence;
 - (iv) If a corrective action(s) would take more than 14 calendar days, the reason(s) why; and
 - (v) Any monitoring data requested by the Executive Officer.;
- (E) If corrective action(s) is required pursuant to subparagraph (k)(2)(B), the owner or operator of the Facility shall:
 - (i) Conduct a reinspection of the source within 14 calendar days of completing the corrective action(s) to assess if the corrective action(s) reduced or eliminated the source(s) of the air pollutant; and
 - (ii) Submit a report to the Executive Officer and make the report available on the web-based fenceline data display and notification program within 28 calendar days of completing the corrective action(s) describing how the corrective action(s) addressed the source(s) of the air pollutant.

- (3) If the owner or operator of the Facility is notified by the Executive Officer to be the off-site source of an air pollutant measurement that exceeds the Notification Threshold, the owner or operator of the Facility shall:
 - (A) Initiate a Root-Specific Cause Analysis upon notification, but no later than 24 hours after being notified that their Facility is the cause of the air pollutant emissions using techniques in clauses (k)(2)(A)(i) to (k)(2)(A)(iv);
 - (B) Initiate corrective action(s), if applicable, as soon as practicable, but no later than 24 hours of identifying the root-specific cause;
 - (C) Submit a Root-Specific Cause Analysis report to the Executive Officer and make it available on the web-based fenceline data display and notification program within 14 calendar days of identifying the root-specific cause. The report shall include at a minimum the information in clauses (k)(2)(D)(i) to (k)(2)(D)(iv) (k)(2)(D)(v); and
 - (D) If corrective action(s) is required pursuant to subparagraph (k)(3)(B), the owner or operator of the Facility shall:
 - (i) Conduct a reinspection of the source within 14 calendar days of completing the corrective action(s) to assess if the corrective action(s) reduced or eliminated the source(s) of the air pollutant; and
 - (ii) Submit a report to the Executive Officer and make the report available on the web-based fenceline data display and notification program within 28 calendar days of completing the corrective action(s) describing how the corrective action(s) addressed the source(s) of the air pollutant.
- (4) For the purpose of this provision, an air pollutant measured above the applicable

 Notification Threshold in Table 1 on a Facility Fenceline Air Monitoring System

 within a seven calendar-day period shall be considered one event. If three events

 require Root-Specific Cause Analyses within the same calendar year indicate the
 same cause, or indicate the cause cannot be determined, for the same air pollutant
 detected above the Notification Threshold by the same monitor of a Fenceline Air

 Monitoring System, the owner or operator of a Facility shall:
 - (A) Cause a Qualified Independent Party with relevant technical expertise in refinery operations or Fenceline Air Monitoring Systems to initiate a Root Specific Cause Analysis, which may include installing additional temporary monitors to identify the source of the air pollutants, within 14 calendar days of the most recent instance when the Notification Threshold was exceeded

- to determine the root specific cause and corrective action(s) that could prevent future emissions;
- (B) Cause the Qualified Independent Party to produce a Root-Specific Cause

 Analysis report, certified under penalty of law, based on information and
 belief formed after reasonable inquiry, that the statements and information
 in the Root-Specific Cause Analysis report and in all attachments and other
 materials are true, accurate, and complete;
- (C) Submit a Root Specific Cause Analysis report, certified by the Qualified Independent Party pursuant to paragraph (k)(4)(B), to the Executive Officer and make it available on the web-based fenceline data display and notification program within 14 calendar days of the Root-Specific Cause Analysis conducted pursuant to that includes, at a minimum:
 - (i) Cause and duration of the air pollutant emissions;
 - (ii) Determination of the source(s) of air pollutant emissions and methodology used to determine the source;
 - (iii) Any mitigation and corrective action(s) taken to stop the exceedance or taken to prevent a similar recurrence;
 - (iv) If a corrective action would take more than 14 calendar days, the reason(s) why; and
 - (v) Any monitoring data requested by the Executive Officer.;
- (D) Initiate corrective action(s) to stop the exceedance or prevent a similar recurrence, if applicable, as soon as practicable, but no later than 24 hours of the Qualified Independent Party identifying the root-specific cause; and
- (E) If the Root Specific Cause Analysis conducted by the Qualified Independent
 Party required corrective action(s), the owner or operator of a Facility shall:
 - (i) Conduct a reinspection of the source within 14 calendar days of completing the corrective action(s) to assess if the corrective action(s) reduced or eliminated the source(s) of the air pollutant; and
 - (ii) Submit a report to the Executive Officer and make the report available on the web-based fenceline data display and notification program within 28 calendar days of completing the corrective action(s) describing how the corrective action(s) addressed the source(s) of the air pollutant.

(5) Quarterly Report

The owner or operator of a Facility with an approved or partially approved FAMP shall submit a quarterly report to the Executive Officer and make the report available on the web-based fenceline data display and notification program within 60 calendar days after the conclusion of each quarter. The report shall be consistent with the Rule 1180 and Rule 1180.1 Fenceline Air Monitoring Plan Guidelines, in a format approved by the Executive Officer, and at a minimum include a description of:

- (A) Summary of the air pollutant concentrations indicating the concentration trend for each air pollutant;
- (B) Data processing calculations, such as conversion calculations of instrument signal to pollutant concentration;
- (C) Summary of calibration data;
- (D) Description of data completeness, accuracy, and precision;
- (E) Quality assurance/quality control measures;
- (F) Instrument maintenance and performance checks;
- (G) Any instance when an air pollutant was measured above a Notification Threshold;
- (H) Any instance when a Fenceline Air Monitoring System downtime or malfunction required a notification to Executive Officer pursuant to subdivision (i) or corrective action(s); and
- (I) Review and resolve any Data Quality Flags and finalize the data.

(il) Community Air Monitoring Fees

- (1) Pursuant to CA Health and Safety Code §42705.6, a No later than January 31, 2025, an owner or operator of a petroleum refinery Petroleum Refinery shall pay anthe applicable installation fee for refinery related community air monitoring systems based on the fee schedule established in Table 2—Refinery-Related Community Air Monitoring System Fees.
- (2) No later than January 31, 2025, for phase one implementation and January 31, 2026, for phase two implementation, an owner or operator of a Related Facility, or for a Petroleum Refinery with Related Facilities with the same board of directors or parent corporation, the owner or operator of the Petroleum Refinery, shall pay the applicable installation fee for community air monitoring systems established in Table 3.

- (2) No later than July 1, 2018, the owner or operator of a petroleum refinery shall make an initial minimum payment to the SCAQMD as specified in Table 2.
- (3) No later than January 30, 2019, the owner or operator of a petroleum refinery—shall make a final payment to the SCAQMD for the remaining balance of the installation fee as specified in Table 2. The remaining balance shall be equal to the installation fee minus the initial minimum payment required by paragraph (j)(2).
- (4<u>3</u>) An owner or operator of a Facility shall pay the Aannual operating and maintenance fees for the community air monitoring system(s) shall be paid pursuant to Rule 301–Permitting and Associated Fees, when applicable.
- The refinery-related community air monitoring fees required by paragraphs $(\underline{j}\underline{l})(1)$, and (1)(2), and (1)(3) are in addition to permit and other fees otherwise authorized to be collected from such facilities.
- (6) No later than January 1, 2025, and every five years thereafter, the Executive Officer shall conduct a refinery-related community air monitoring assessment to evaluate adequate coverage and/or need for equipment upgrades.

(m) Compliance

- (1) For a Petroleum Refinery with Related Facilities with the same board of directors or parent corporation, compliance with this rule shall be the responsibility of the owner or operator of the Petroleum Refinery.
- Once a FAMP is approved or partially approved by the Executive Officer, the owner or operator of a Facility must comply with all portions of the FAMP.

(kn) Exemptions

- An owner or operator of a petroleum refinery that has a maximum capacity to process less than 40,000 barrels per day of crude oil refinery subject to Rule 1180.1 is exempt from the requirements of this rule.
- (2) An owner or operator of a Terminal with total tank storage capacity less than 310,000 barrels is exempt from the requirements of this rule.
- (3) An owner or operator of a Facility is exempt from the requirement of operating an existing Real-Time Fenceline Air Monitoring System for 96 hours in a calendar year, provided:
 - (A) The operation of existing fenceline air monitoring equipment is disrupted by the required installation of new fenceline air monitoring equipment to measure any air pollutant in Table 1 that was not addressed in the Facility's previous FAMP; and

- (B) The owner or operator of the facility complies with the notification requirement pursuant to subdivision (i).
- (4) An owner or operator of a Related Facility located entirely within the boundary of a Petroleum Refinery is exempt from the requirements of this rule provided the Petroleum Refinery's existing Real-Time Fenceline Air Monitoring Systems adequately cover the entire Facility's fenceline or property.
- (5) An owner or operator of the following Facilities are exempt from monitoring the specified air pollutant from Table 1:
 - (A) An owner or operator of a Facility is exempt from monitoring hydrogen fluoride if hydrogen fluoride is not used or stored at the Facility;
 - (B) An owner or operator of a Related Facility is exempt from monitoring black carbon and metal compounds; and
 - (C) An owner or operator of a Terminal is exempt from monitoring all the air pollutants in Table 1 other than the volatile organic compounds and hydrogen sulfide.

Table 1– Air Pollutants and Notification Thresholds to be Addressed by Fenceline Air Monitoring PlansFAMPs

Tenecime All Wolffording Flans Avil 5					
Air Pollutants	Health Standard-Based Notification Threshold*	<u>Information-Based</u> <u>Notification Threshold</u>			
Criteria Air Pollutants					
Sulfur Dioxide	<u>75 ppb</u>	<u>N/A</u>			
Oxides of Nitrogen Oxides	100 ppb	N/A			
Particulate Matter					
<u>PM2.5</u>	35 μg/m³ (24-hour avg.)	<u>N/A</u>			
<u>PM10</u>	50 μg/m³ (24-hour avg.)	<u>N/A</u>			
Volatile Organic Compounds					
Total VOCs	N/A	720 nnh			
(Non-Methane Hydrocarbons)	<u>IN/A</u>	<u>730 ppb</u>			
Formaldehyde	<u>44 ppb</u>	<u>N/A</u>			
Acetaldehyde	<u>260 ppb</u>	<u>N/A</u>			
Acrolein	<u>1.1 ppb</u>	<u>N/A</u>			
1,3 Butadiene	<u>297 ppb</u>				
<u>Naphthalene</u>	<u>N/A</u>	<u>N/A</u>			
Polycyclic Aromatic Hydrocarbons	<u>N/A</u>	<u>N/A</u>			
(PAHs)					
Styrene	<u>5,000</u> <u>ppb</u>	<u>N/A</u>			
Benzene	<u>8 ppb</u>	<u>N/A</u>			
Toluene	<u>1,300 ppb</u>	<u>N/A</u>			
<u>Ethylbenzene</u>	<u>N/A</u>	<u>N/A</u>			
Xylenes	<u>5,000 ppb</u>	<u>N/A</u>			
<u>Cadmium</u>	<u>N/A</u>	<u>N/A</u>			
Manganese	$0.17 \mu \text{g/m}^3 (8\text{-hour avg.})$	<u>N/A</u>			
Nickel	$0.2 \mu g/m^3$	<u>N/A</u>			
Other					
Hydrogen Sulfide	<u>30 ppb</u>	<u>N/A</u>			
Carbonyl Sulfide	<u>270 ppb</u>	<u>N/A</u>			
Ammonia	<u>4,507 ppb</u>	<u>N/A</u>			
Black Carbon	N/A	<u>N/A</u>			
Hydrogen Cyanide	<u>309 ppb</u>	<u>N/A</u>			
Hydrogen Fluoride+	<u>289 ppb</u>	<u>N/A</u>			

^{*} Notification Thresholds are based on 1-hour averaging time unless otherwise noted.

⁺ If the facility uses hydrogen fluoride.

Table 2 – Refinery-Related Community Air Monitoring System Fees<u>for Petroleum</u>
<u>Refineries</u>

	Effective Dates and Fee Require		quirement s		
Facility ID	Facility Name and Location	Location	No later than July 1, 2018, petroleum refineries shall make the following initial minimum payment required by paragraph (j)(2)	No later than January 30, 2019, petroleum refineries shall make the following final payment required by paragraph (j)(3)	No later than January 31, 2025
<u>174655</u>	Andeavor Corporation (Carson)Tesoro Refining & Marketing Co, LLC	Carson	\$4 29,078	\$1,001,181	\$753,192
800436	Andeavor Corporation (Wilmington) Tesoro Refining & Marketing Co, LLC	Wilmington	\$214,539	\$ 500,591	<u>\$376,596</u>
800030	Chevron U.S.A, Inc. (El Segundo)Chevron Products Co.	El Segundo	\$429,078	\$1,001,181	\$753,192
	Delek U.S. Holdings, Inc. (Paramount)		\$ 107,269	\$250,295	
<u>171109</u>	Phillips 66 Company (Carson)Phillips 66 Company/Los Angeles Refinery	<u>Carson</u>	\$214,539	\$ 500,591	<u>\$376,596</u>
<u>171107</u>	Phillips 66 Company (Wilmington)Phillips 66 Company/LA Refinery Wilmington Pl	Wilmington	\$214,539	\$ 500,591	<u>\$376,596</u>
181667	PBF Energy, Torrance Refining Company (Torrance) Torrance Refining Company LLC	Torrance	\$429,078	\$1,001,181	\$753,192

			Effective Date	es and Fee Re	quirement s
Facility ID	Facility Name and Location	Location	No later than July 1, 2018, petroleum refineries shall make the following initial minimum payment required by paragraph (j)(2)	No later than January 30, 2019, petroleum refineries shall make the following final payment required by paragraph (j)(3)	No later than January 31, 2025
800026	Valero Energy (Wilmington) (Permitted as Ultramar Inc.)	Wilmington	\$214,539	\$ 500,591	<u>\$376,596</u>

<u>Table 3 – Refinery-Related Community Air Monitoring System Fees for Related Facilities</u>

			Effective Date and Fee Requirement	
Facility ID	Facility Name	Location	No later than January 31, 2025	No later than January 31, 2026
3417	Air Products & Chemicals, Inc.	Carson	<u>\$76,982</u>	<u>\$179,626</u>
<u>101656</u>	Air Products and Chemicals, Inc.	Wilmington	<u>\$76,982</u>	<u>\$179,626</u>
<u>151798</u>	Tesoro Refining and Marketing Co, LLC (Sulfur Recovery Plant)	<u>Carson</u>	<u>\$76,982</u>	<u>\$179,626</u>
800057	Kinder Morgan Liquids Terminals, LLC)	<u>Carson</u>	<u>\$104,882</u> \$103,786	<u>\$244,724</u> <u>\$242,168</u>
<u>174694</u>	Tesoro Logistics, Carson Crude Terminal	Carson	<u>\$104,882</u> \$103,786	<u>\$244,724</u> <u>\$242,168</u>

ATTACHMENT G

Adopted [Date of Adoption]

[RULE INDEX TO BE ADDED AFTER RULE ADOPTION]

PROPOSED RULE 1180.1. FENCELINE AND COMMUNITY AIR MONITORING FOR OTHER REFINERIES

(a) Purpose

The purpose of this rule is to require Real-Time Fenceline Air Monitoring Systems and to establish a fee schedule to fund Refinery-related Community Air Monitoring Systems that provide air quality information to the public about levels of various criteria air pollutants, volatile organic compounds, and other air pollutants, at or near the property boundaries of refineries and in nearby communities.

(b) Applicability

This rule applies to Refineries that refine crude oil, Alternative Feedstocks, or both crude oil and Alternative Feedstocks, including, but not limited to, Asphalt Plants including their successors. Applicable Rule 1180.1 facilities are included in Table 2 – Refinery-Related Community Air Monitoring System Fees (Table 2). This rule does not apply to facilities subject to Rule 1180 – Fenceline and Community Air Monitoring for Petroleum Refineries and Related Facilities.

(c) Definitions

- (1) ASPHALT PLANT is a facility permitted to process petroleum, that primarily produces asphaltic materials, as defined in the Standard Industrial Classification Manual as Industry No. 2911.
- (2) ALTERNATIVE FEEDSTOCK is any feedstock, intermediate, product or byproduct material containing organic material that is not derived from crude oil product, coal, natural gas, or any other fossil-fuel based organic material.
- (3) COMMUNITY AIR MONITORING SYSTEM is a combination of equipment that measures and records air pollutant concentrations in communities near a Refinery.
- (4) CORRECTIVE ACTION PLAN is a compliance plan that details the actions a Refinery will execute to correct any deficiencies identified in an Independent Audit report.
- (5) DATA QUALITY FLAGS are indicators that designate the status, quality, or reliability of the data measured by the Fenceline Air Monitoring System.

- (6) FENCELINE AIR MONITORING PLAN (FAMP) is a compliance plan that provides detailed information about air monitoring instrumentation, maintenance and quality control procedures, backup systems, auditing, and data reporting methods for the affected Refinery. The FAMP includes:
 - (A) The plan for the installation of the Fenceline Air Monitoring System specified in subparagraphs (d)(1)(A) through (d)(1)(D);
 - (B) The plan to comply with the web-based fenceline data display and notification program specified in subdivision (h); and
 - (C) The quality assurance project plan that details the project objectives, procedures, and tasks performed to ensure the Fenceline Air Monitoring System is producing reliable data.
- (7) FENCELINE AIR MONITORING SYSTEM is a combination of equipment that measures and records air pollutant concentrations at or near the property boundary of a Refinery; data systems that process and store historical data; and public webbased fenceline data display and notification systems, where data are displayed and through which public fenceline notifications are issued.
- (8) INDEPENDENT AUDIT is an assessment conducted by a Qualified Independent Party with relevant technical expertise in Fenceline Air Monitoring Systems that was not involved in the implementation of the FAMP, including the installation, operation, maintenance, and quality assurance procedures of the Fenceline Air Monitoring System at the Refinery being audited.
- (9) NOTIFICATION THRESHOLD is a level above which Refineries are required to send a fenceline notification.
- (10) QUALIFIED INDEPENDENT PARTY is a person, research institution, educational institution, or consulting firm with the relevant technical expertise that is not an employee of a Refinery.
- (11) REAL-TIME is the actual or near actual time during which air pollutant levels occur at or near the property boundary of a Refinery or in a nearby community.
- (12) REFINE is to convert crude oil or Alternative Feedstock to produce more usable products such as gasoline, diesel fuel, aviation fuel, lubricating oils, asphalt or petrochemical feedstocks, or any other similar product.
- (13) REFINERY is a facility that is permitted to Refine crude oil as defined in the Standard Industrial Classification Manual as Industry No. 2911 and/or a facility that is permitted to Refine Alternative Feedstocks. Refinery does not include petroleum refineries subject to Rule 1180.

- (14) RULE 1180 AND RULE 1180.1 FENCELINE AIR MONITORING PLAN GUIDELINES are a written framework to be used by the Executive Officer to evaluate a FAMP.
- (15) ROOT-SPECIFIC CAUSE ANALYSIS is an analysis conducted by a Refinery to determine the cause of an air pollutant detected above an applicable Notification Threshold, which includes the investigation into the source of the air pollutant.

(d) Plan Requirements

- (1) The owner or operator of a Refinery shall revise an existing FAMP or shall prepare a FAMP pursuant to the schedule in subdivision (e) in accordance with the Rule 1180 and Rule 1180.1 Fenceline Air Monitoring Plan Guidelines and provide the following detailed information:
 - (A) Equipment to be used to continuously monitor, record, and report air pollutant levels for the air pollutants specified in Table 1 Air Pollutants and Notification Thresholds to be Addressed by FAMPs (Table 1), in Real-Time, at or near the property boundary of the Refinery;
 - (B) A technical justification for not including Real-Time fenceline air monitoring for any of the air pollutants specified in Table 1, consistent with the criteria in the Rule 1180 and Rule 1180.1 Fenceline Air Monitoring Plan Guidelines;
 - (C) Equipment to be used to continuously monitor, record, and report wind speed and wind direction, installed in at least one location per Refinery, unless adequate coverage has been demonstrated to the satisfaction of Executive Officer;
 - (D) Equipment specifications and facility maps with locations of fenceline air monitoring equipment;
 - (E) Procedures for Fenceline Air Monitoring System maintenance and failures. The procedures for system maintenance and failures shall include a plan that describes the maintenance activities necessary to maintain proper performance of the Fenceline Air Monitoring System and a plan that addresses system failures. At a minimum, the maintenance and failure plan shall describe the following:
 - (i) Routine maintenance requirements;
 - (ii) A planned schedule for routine maintenance;
 - (iii) Estimated length of time that the Fenceline Air Monitoring System would not be operating during routine maintenance activities; and

- (iv) Temporary measurements that would be taken in the event of a system failure or during routine maintenance activities and used until the Fenceline Air Monitoring System is restored to normal operating conditions—;
- (F) Procedures for implementing the FAMP, including, information pertaining to the installation, operation, maintenance, and quality assurance and quality control, for the Fenceline Air Monitoring System;
- (G) Methods for disseminating data collected by the equipment specified in subparagraphs (d)(1)(A) and (d)(1)(C) to the public, local response agencies, and the Executive Officer as expeditiously as possible, but no later than 15 minutes after the data is collected;
- (H) Methods for making the most recent five calendar years of electronic historical data collected by the equipment specified in subparagraphs (d)(1)(A) and (d)(1)(C) available within 60 calendar days after the conclusion of each quarter for public download in an easily downloadable, accessible, and interpretable electronic format that is approved by the Executive Officer;
- (I) Methods for making the most recent five calendar years of electronic historical data collected by the equipment specified in subparagraphs (d)(1)(A) and (d)(1)(C) available to be electronically transmitted to the Executive Officer within 60 calendar days after the conclusion of each quarter in a format that is approved by the Executive Officer;
- (J) Notification Thresholds for each air pollutant listed in Table 1, unless the air pollutant was excluded in the approved or partially approved FAMP; and
- (K) Any other information specified in the Rule 1180 and Rule 1180.1 Fenceline Air Monitoring Plan Guidelines.
- (2) The owner or operator of a Refinery may include the use of emerging technologies in a FAMP that is compliant with the requirements of this rule.

(e) Plan Submittal Deadlines

(1) No later than 12 calendar months after [*Date of Rule Adoption*], or 12 calendar months prior to commencing operations at a new Refinery, the owner or operator of the Refinery without an existing FAMP shall submit to the Executive Officer a written FAMP for establishing and operating a Real-Time Fenceline Air Monitoring System.

- (2) The owner or operator of a Refinery shall submit a revised FAMP to the Executive Officer as follows:
 - (A) Ten (10) calendar days after the date of any unplanned modification that an approved or partially approved FAMP does not adequately address;
 - (B) Forty-five (45) calendar days before the date of implementation of any planned modification that an approved or partially approved FAMP does not adequately address;
 - (C) Sixty (60) calendar days after the date of receiving information that an approved or partially approved FAMP does not adequately measure any air pollutant(s) identified in Table 1 that are emitted from the Refinery;
 - (D) Sixty (60) calendar days from the initial Fenceline Air Monitoring System downtime or malfunction that required a revised FAMP pursuant to paragraph (i)(4);
 - (E) Sixty (60) calendar days after the Independent Audit report is submitted to the Executive Officer if the Independent Audit report indicates there are deficiencies in the FAMP;
 - (F) Sixty (60) calendar days after the Executive Officer notifies the Refinery in writing of deficiencies in the FAMP; and
 - (G) Sixty (60) calendar days after the Executive Officer provides the Refineries written notice that Real-Time monitoring of Polycyclic Aromatic Hydrocarbons (PAHs) is feasible.
- (f) Fenceline Air Monitoring System Installation Compliance Schedule
 - (1) The owner or operator of a Refinery shall complete installation and begin operation of Real-Time Fenceline Air Monitoring System or modify the operation of the Fenceline Air Monitoring System in accordance with thean approved or partially approved FAMP:
 - (A) Beginning no later than 24 calendar months after a FAMP submitted pursuant to paragraph (e)(1) is approved, or partially approved, by the Executive Officer;
 - (B) No later than six calendar months after the Executive Officer approves, or partially approves, a revised FAMP required pursuant to paragraph (e)(2); and
 - (C) Prior to commencing operations at a new Refinery.

(g) Plan Review Process

- (1) The Executive Officer will notify the owner or operator of a Refinery in writing whether the FAMP submitted pursuant to paragraph (e)(1), or the revised FAMP submitted pursuant to paragraph (e)(2), is approved, partially approved, disapproved, or partially disapproved as follows:
 - (A) The FAMP will be approved if the owner or operator of a Refinery submits all of the information in subdivision (d) and the Rule 1180 and Rule 1180.1 Fenceline Air Monitoring Plan Guidelines and all sections are approved; and
 - (B) The Executive Officer will partially approve a FAMP if the section described in subparagraph (c)(6)(A), (c)(6)(B), or (c)(6)(C) is approved.
- (2) If the FAMP, or revised FAMP is disapproved pursuant to paragraph (g)(1), the owner or operator of a Refinery shall submit a revised FAMP, within 30 calendar days after notification of disapproval of the plan. The revised plan shall include any information necessary to address deficiencies identified in the disapproval letter.
- (3) The Executive Officer will either approve the revised FAMP submitted pursuant to (g)(2) or modify the plan and approve it as modified. If the Refinery does not submit the revised FAMP within 30 calendar days after notification of disapproval of the plan as required in paragraph (g)(2), the Executive Officer will modify the plan and approve it as modified. The owner or operator of a Refinery may appeal the FAMP modified by the Executive Officer to the Hearing Board pursuant to Rule 216 Appeals and Rule 221 Plans.
- (4) The Executive Officer will make the FAMP or revised FAMP that is submitted pursuant to subdivision (d) available for public review no less than 14 calendar days prior to approval.
- (5) The owner or operator of a Refinery shall pay compliance plan review fees as specified in Rule 306 Plan Fees for the review, approval, and modifications of FAMPs and revised FAMPs.

(h) Web-based Fenceline Data Display and Notification Program

(1) The owner or operator of a Refinery shall maintain a web-based fenceline data display and notification program according to the Rule 1180 and Rule 1180.1 Fenceline Air Monitoring Plan Guidelines to display and store at least five calendar years of the most recent data collected from the Fenceline Air Monitoring Systems, and make, at a minimum, the following information publicly available:

- (A) Description of measurement techniques, Notification Thresholds, type of Notification Threshold (health standard-based or information-based), and all instances when an air pollutant was measured above a Notification Threshold;
- (B) Real-Time and historic concentrations of all air pollutants measured on the Fenceline Air Monitoring System with Data Quality Flags;
- (C) Real-Time and historic wind speed and wind direction data;
- (D) Definition of Data Quality Flags;
- (E) The most recently approved, or partially approved, FAMP and quality assurance project plan-prominently labeled to indicate the approval status of each section described in subparagraphs (c)(6)(A), (c)(6)(B), and (c)(6)(C);
- (F) Report(s) generated from Independent Audit conducted pursuant to subdivision (j);
- (G) RootSpecific Cause AnalysisAnalyses as required pursuant to paragraphs (k)(2), (k)(3), and (k)(4);
- (H) Quarterly report as required pursuant to paragraph (k)(5);
- (I) Corrective Action Plans as required pursuant to paragraph (j)(4); and
- (J) Description of the air pollutants monitored by the Fenceline Air Monitoring Systems, their general health impacts, and a link to the Office of Health Hazard Assessment (OEHHA) Air Chemical database website.
- (2) The web-based fenceline data display and notification program operated by the owner or operator of a Refinery shall automatically generate and send a notification as soon as technically feasible, but no later than 15 minutes after, any air pollutant listed in Table 1 is detected at a level that exceeds the applicable Notification Thresholds in the approved, or partially approved, FAMP regardless of the cause of the air pollutant emissions and shall include:
 - (A) A unique identification number for each notification generated;
 - (B) Refinery name;
 - (C) Location, site, date, and time of the exceedance;
 - (D) Air pollutant name, concentration measured, and the Notification Threshold; and
 - (E) A link to the OEHHA Air Chemical database website to the specific air pollutant detected above the threshold.
- (3) The owner or operator of a Refinery shall automatically generate and send a followup notification as soon as technically feasible, but no later than 15 minutes after,

the first occurrence when the measured concentration of the air pollutant exceeds the follow-up Notification Threshold during an exceedance event. The follow-up Notification Threshold shall be determined as:

> Follow – up Notification Threshold = Applicable Notification Threshold $\times 2^{X}$ Where X = 1, 2, 3, 4, and 8

The follow-up notifications shall include:

- (A) The corresponding unique identification number;
- (B) Refinery name;
- (C) Location, site, date, and time of the exceedance;
- (D) Air pollutant name, concentration measured, and the Notification Threshold; and
- (E) A link to the OEHHA Air Chemical database website to the specific air pollutant detected above the threshold.
- (4) The owner or operator of a Refinery shall send a notification at the conclusion of the exceedance event that required a notification pursuant to (h)(2) after the air pollutant has been continuously detected at a level below the applicable Notification Threshold for a minimum of 30 minutes, or two consecutive measurements, which The notification shall include:
 - (A) The corresponding unique identification number;
 - (B) The maximum concentration of the air pollutant, detected during the period the Notification Threshold was exceeded, using the same averaging time as the Notification Threshold; and
 - (C) The duration for which the Notification Threshold was exceeded; or
 - (D) If the fenceline notification was sent in error, the notification shall include an explanation as to the cause of the erroneous fenceline notification.
- (5) The web-based fenceline data display and notification program operated by the owner or operator of a Refinery shall include a mechanism for the public to:
 - (A) Opt-in to receive fenceline notifications and to opt-out of fenceline notifications;
 - (B) Select separate email and/or text message notification options; and
 - (C) Provide comments or feedback to the Refinery and a mechanism for the Refinery to respond.

- (i) Fenceline Air Monitoring System Downtime or Malfunction
 - (1) Upon installation and operation of a Fenceline Air Monitoring System as required by subdivision (f), the owner or operator of a Refinery shall comply with the following notification requirements:
 - (A) Calling 1-800-CUT-SMOG® to notify the Executive Officer at least 48 hours prior to the planned maintenance or modification of the Fenceline Air Monitoring System described in the FAMP by providing the name of the Refinery, the name of the monitor, and the planned date(s) of the occurrence(s); and
 - (B) Calling 1-800-CUT-SMOG® to notify the Executive Officer within two hours of discovering, and no more than eight hours after the start of downtime or malfunction, that the Fenceline Air Monitoring System described in the FAMP subject to subdivision (d) failed to accurately provide Real-Time air monitoring information for more than one hour. The owner or operator shall provide the:
 - (i) Name of the Refinery;
 - (ii) Part(s) of the impacted Fenceline Air Monitoring System;
 - (iii) Impacted data;
 - (iv) Date and time of the occurrence: and
 - (v) Reason for the lapse in collecting and/or reporting the Real-Time air monitoring information.
 - (2) The owner or operator of the Refinery shall submit a written notification to the Executive Officer of any Fenceline Air Monitoring System downtime or malfunction that results in a failure to accurately provide continuous, Real-Time fenceline air monitoring information as required by the approved, or partially approved, FAMP subject to subdivision (d) for 24-hours or longer. The written notification shall be submitted to the Executive Officer within 24 hours of discovery, and no more than 30 hours of the start of the Fenceline Air Monitoring System downtime or malfunction and shall include the following:
 - (A) A description of actions being taken to remedy the Fenceline Air Monitoring System downtime or malfunction;
 - (B) Estimated time needed to restore the Fenceline Air Monitoring System or if already restored, the time the Fenceline Air Monitoring System was returned to normal operating conditions that comply with the approved or partially approved FAMP; and

- (C) Temporary fenceline air monitoring measures being implemented until the Fenceline Air Monitoring System is restored to normal operating conditions.
- (3) When the Fenceline Air Monitoring System is experiencing a known downtime or malfunction, the owner or operator of a Refinery shall indicate the data is unavailable for the missed or inaccurate measurements on their web-based fenceline data display and notification program.
- (4) If a Fenceline Air Monitoring System downtime or malfunction results in a failure to accurately provide continuous, Real-Time fenceline air monitoring information for more than 30 consecutive calendar days and the Executive Officer determines and notifies the owner or operator of a Refinery that a revised FAMP is required to address the downtime or malfunction, the owner or operator of a Refinery shall submit a revised FAMP to the Executive Officer, pursuant to the schedule in subparagraph (e)(2)(D).

(j) Independent Audits

- (1) The owner or operator of a Refinery shall cause an Independent Audit to be conducted and completed according to an audit protocol approved by the Executive Officer.
- (2) The Independent Audit shall:
 - (A) Identify any deficiencies in the Fenceline Air Monitoring System and quality assurance procedures; and
 - (B) Produce an Independent Audit report that shall be:
 - (i) Signed by the party that conducted the Independent Audit, certifying under penalty of law, based on information and belief formed after reasonable inquiry, that the statements and information in the audit report and in all attachments and other materials are true, accurate, and complete; and
 - (ii) Submitted to the Executive Officer and made available on the webbased fenceline data display and notification system within 90 calendar days after the audit has been completed.
- (3) The owner or operator of a Refinery shall cause an Independent Audit to be completed within 12 calendar months after the installation and operation of the Fenceline Air Monitoring System and subsequent Independent Audits shall be completed once every 36 calendar months thereafter.

(4) Corrective Action Plan

If the Independent Audit report identifies deficiencies in a Fenceline Air Monitoring System, the owner or operator of the Refinery shall:

- (A) Develop a Corrective Action Plan within three calendar months of the audit report, describing:
 - (i) All actions that will be taken to address all deficiencies; and
 - (ii) Any deficiency included in the Independent Audit report that the owner or operator of the Refinery is proposing to exempt from corrective action because any corrective action will negatively affect safety;
- (B) Submit the Corrective Action Plan to the Executive Officer for review and make it available on the Refinery's web-based fenceline data display and notification program within one business day of approval by the Executive Officer;
- (C) Perform all corrective action(s) pursuant to the schedule in an approved Corrective Action Plan; and
- (D) Maintain a record indicating when the corrective actions have been completed.

(5) Corrective Action Plan Approval Process

The Executive Officer shall notify the owner or operator of a Refinery in writing whether the Corrective Action Plan submitted pursuant to paragraphs (j)(4) is approved or disapproved.

- (A) If the Corrective Action Plan is disapproved, the owner or operator of a Refinery shall submit a revised Corrective Action Plan within 14 calendar days after notification of disapproval of the plan. The revised plan shall include any information necessary to address deficiencies identified in the disapproval letter; and
- (B) The Executive Officer will either approve the revised Corrective Action Plan or modify the plan and approve it as modified. If the facility does not submit the revised Corrective Action Plan within 30 calendar days after notification of disapproval of the plan as required in subparagraph (j)(5)(A), the Executive Officer will modify the plan and approve it as modified. The owner or operator of a Refinery may appeal the Corrective Action Plan modified by the Executive Officer to the Hearing Board pursuant to Rule 216 Appeals and Rule 221 Plans.

(6) Follow-up Independent Audit

The owner or operator of a Refinery shall:

- (A) Cause a party to conduct and complete a follow-up Independent Audit within three calendar months of completing the corrective action(s) pursuant to subparagraph (j)(4)(C) to:
 - (i) Determine if all of the actions specified in the Corrective Action Plan were completed;
 - (ii) Determine if the corrective action(s) resolved the deficiencies identified in the Independent Audit report; and
 - (iii) Produce a follow-up Independent Audit report that shall be:
 - (A) Signed by the party that conducted the follow-up Independent Audit, certifying under penalty of law, based on information and belief formed after reasonable inquiry, that the statements and information in the follow-up Independent Audit report and in all attachments and other materials are true, accurate, and complete; and
 - (B) Submitted to the Executive Officer and made available on the web-based fenceline data display and notification program within 90 calendar days after the follow-up Independent Audit has been completed;
- (B) Develop a Corrective Action Plan pursuant to paragraph (j)(4) that shall be approved pursuant to paragraph (j)(5) if the follow-up Independent Audit report identifies deficiencies in a Fenceline Air Monitoring System.

(7) Revised FAMP

The owner or operator of a Refinery shall submit a revised FAMP to the Executive Officer pursuant to the schedule in subparagraph (e)(2)(E) if the Executive Officer notifies the Refinery in writing that the Independent Audit or follow-up Independent Audit indicates deficiencies in the FAMP.

(8) Plan Review Fees

The owner or operator of a Refinery shall pay compliance plan review fees as specified in Rule 306 – Plan Fees for the review, and approval, and modifications of any Corrective Action Plan specified in subdivision (j).

- (k) Recordkeeping, Reporting, and RootSpecific Cause Analysis
 - (1) The owner or operator of a Refinery shall maintain records of all information required under this rule for at least five calendar years and shall make the

information available to the Executive Officer upon request. Records for at least the two most recent calendar years shall be kept onsite.

(2) RootSpecific Cause Analysis

When an air pollutant listed in Table 1 is measured above the Notification Threshold on a Refinery Fenceline Air Monitoring System, the owner or operator of any Refinery that utilizes the Fenceline Air Monitoring System that measures the air pollutant shall:

- (A) Initiate a RootSpecific Cause Analysis upon discovery, but no later than 24 hours after discovery, to determine the source(s) of air pollutant using techniques such as:
 - (i) Visual inspection;
 - (ii) Optical gas imaging;
 - (iii) Leak inspection using EPA Method 21; or
 - (iv) Other test or monitoring method approved by the Executive Officer;
- (B) If the <u>rootspecific</u> cause was determined to be from an on-site source, initiate corrective action(s) to stop the exceedance or prevent a similar exceedance, if needed, as soon as practicable, but no later than 24 hours after identifying the <u>rootspecific</u> cause;
- (C) If the <u>rootspecific</u> cause was determined to be from an off-site source, notify the Executive Officer by calling 1-800-CUT-SMOG® upon discovery, but no later than 24 hours after discovery of such determination, providing the basis of such determination, and the suspected off-site source(s);
- (D) If the <u>rootspecific</u> cause was determined to be from an on-site source, submit a <u>RootSpecific</u> Cause Analysis report to the Executive Officer and make it available on the web-based fenceline data display and notification program within 14 calendar days of identifying the <u>rootspecific</u> cause. The report shall include, at a minimum:
 - (i) Cause and duration of the air pollutant emissions;
 - (ii) Determination of the source(s) of air pollutant emissions and methodology used to determine the source;
 - (iii) Any mitigation and corrective action(s) taken to stop the exceedance or taken to prevent a similar recurrence;
 - (iv) If a corrective action(s) would take more than 14 calendar days, the reasons why; and
 - (v) Any monitoring data requested by the Executive Officer.;

- (E) If a corrective action(s) is required pursuant to subparagraph (k)(2)(B), the owner or operator of the Refinery shall:
 - (i) Conduct a reinspection of the source within 14 calendar days of completing the corrective action(s) to assess if the corrective action(s) reduced or eliminated the source(s) of the air pollutant; and
 - (ii) Submit a report to the Executive Officer and make the report available on the web-based fenceline data display and notification program within 28 calendar days of completing the corrective action(s) describing how the corrective action(s) addressed the source(s) of the air pollutant.
- (3) If the owner or operator of the <u>a</u>Refinery is notified by the Executive Officer to be the off-site source of an air pollutant measurement that exceeds the Notification Threshold, the owner or operator of the Refinery shall:
 - (A) Initiate a RootSpecific Cause Analysis upon notification, but no later than 24 hours of being notified that their Refinery is the cause of the air pollutant emissions using techniques in clauses (k)(2)(A)(i) to (k)(2)(A)(iv);
 - (B) Initiate corrective action(s), if applicable, as soon as practicable, but no later than 24 hours of identifying the rootspecific cause;
 - (C) Submit a RootSpecific Cause Analysis report to the Executive Officer and make it available on the web-based fenceline data display and notification program within 14 calendar days of identifying the rootspecific cause. The report shall include at a minimum the information in clauses (k)(2)(D)(i) to (k)(2)(D)(iv)(k)(2)(D)(v); and
 - (D) If corrective action(s) is required pursuant to subparagraph (k)(3)(B), the owner or operator of the Refinery shall:
 - (i) Conduct a reinspection of the source within 14 calendar days of completing the corrective action(s) to assess if the corrective action(s) reduced or eliminated the source(s) of the air pollutant; and
 - (ii) Submit a report to the Executive Officer and make the report available on the web-based fenceline data display and notification program within 28 calendar days of completing the corrective action(s) describing how the corrective action(s) addressed the source(s) of the air pollutant.
- (4) For the purpose of this provision, an air pollutant measured above the applicable Notification Threshold in Table 1 on a Refinery Fenceline Air Monitoring System within a seven calendar-day period shall be considered one event. If three events

require RootSpecific Cause Analyses within the same calendar year indicate the same cause, or indicate the cause cannot be determined, for the same air pollutant detected above the Notification Threshold by the same monitor of a Fenceline Air Monitoring System, the owner or operator of a Refinery shall:

- (A) Cause a Qualified Independent Party with relevant technical expertise in refinery operations or Fenceline Air Monitoring Systems to initiate a RootSpecific Cause Analysis, which may include installing additional temporary monitors to identify the source of the air pollutants, within 14 calendar days of the most recent instance when the Notification Threshold was exceeded to determine the rootspecific cause and corrective action(s) that could prevent future emissions;
- (B) Cause the Qualified Independent Party to produce a RootSpecific Cause Analysis report, certified under penalty of law, based on information and belief formed after reasonable inquiry, that the statements and information in the RootSpecific Cause Analysis report and in all attachments and other materials are true, accurate, and complete;
- (C) Submit the RootSpecific Cause Analysis report, certified by the Qualified Independent Party pursuant to paragraph (k)(4)(B), to the Executive Officer and make it available on the web-based fenceline data display and notification program within 14 calendar days of the RootSpecific Cause Analysis conducted pursuant to that includes, at a minimum:
 - (i) Cause and duration of the air pollutant emissions;
 - (ii) Determination of the source(s) of air pollutant emissions and methodology used to determine the source;
 - (iii) Any mitigation and corrective action(s) taken to stop the exceedance or taken to prevent a similar recurrence;
 - (iv) If a corrective action would take more than 14 calendar days, the reason(s) why; and
 - (v) Any monitoring data requested by the Executive Officer.;
- (D) Initiate corrective action(s) to stop the exceedance or prevent a similar recurrence, if applicable, as soon as practicable, but no later than 24 hours of the Qualified Independent Party identifying the rootspecific cause; and
- (E) If the RootSpecific Cause Analysis conducted by the Qualified Independent Party required corrective action(s), the owner or operator of a Refinery shall:

- (i) Conduct a reinspection of the source within 14 calendar days of completing the corrective action(s) to assess if the corrective action(s) reduced or eliminated the source(s) of the air pollutant; and
- (ii) Submit a report to the Executive Officer and make the report available on the web-based fenceline data display and notification program within 28 calendar days of completing the corrective action(s) describing how the corrective action(s) addressed the source(s) of the air pollutant.

(5) Quarterly Report

The owner or operator of a Refinery with an approved or partially approved FAMP shall submit a quarterly report to the Executive Officer and make the report available on the web-based fenceline data display and notification program within 60 calendar days after the conclusion of each quarter. The report shall be consistent with the Rule 1180 and Rule 1180.1 Fenceline Air Monitoring Plan Guidelines, in a format approved by the Executive Officer, and at a minimum include a description of:

- (A) Summary of the air pollutant concentrations indicating the concentration trend for each air pollutant;
- (B) Data processing calculations, such as conversion calculations of instrument signal to pollutant concentration;
- (C) Summary of calibration data;
- (D) Description of data completeness, accuracy, and precision;
- (E) Quality assurance/quality control measures;
- (F) Instrument maintenance and performance checks;
- (G) Any instance when an air pollutant was measured above a Notification Threshold;
- (H) Any instance when a Fenceline Air Monitoring System downtime or malfunction required a notification to Executive Officer pursuant to paragraph (i)(1) or corrective action(s); and
- (I) Review and resolve any Data Quality Flags and finalize the data.

(l) Community Air Monitoring Fees

(1) No later than January <u>3</u>1, 2025, for phase one implementation and January <u>3</u>1, 2026, for phase two implementation, an owner or operator of a Refinery shall pay the applicable installation fee for community air monitoring systems established in Table 2.

- (2) An owner or operator of a Refinery shall pay the annual operating and maintenance fees for the Community Air Monitoring System(s) pursuant to Rule 301–Permitting and Associated Fees.
- (3) The community air monitoring fees required by paragraphs (l)(1) and (l)(2) are in addition to permit and other fees otherwise authorized to be collected from such Refineries.

(m) Compliance

(1) Once a FAMP is approved or partially approved by the Executive Officer, the owner or operator of a Refinery must comply with all portions of the FAMP.

(n) Exemptions

- (1) An owner or operator of a petroleum refinery subject to Rule 1180 is exempt from the requirements of this rule.
- (2) An owner or operator of a Refinery is exempt from the requirement of operating an existing Real-Time Fenceline Air Monitoring System for 96 hours in a calendar year, provided:
 - (A) The operation of existing fenceline air monitoring equipment is disrupted by the required installation of new fenceline air monitoring equipment to measure any air pollutant in Table 1 that was not addressed in the Refinery's previous FAMP; and
 - (B) The owner or operator of the Refinery complies with the notification requirement pursuant to subdivision (i).

Table 1- Air Pollutants and Notification Thresholds to be Addressed by FAMPs

Air Pollutants	Health Standard-Based Notification Threshold*	Information-Based Notification Threshold
Criteria Air Pollutants		
Sulfur Dioxide	75 ppb	N/A
Oxides of Nitrogen Oxides	100 ppb	N/A
Particulate Matter		
PM2.5	35 μg/m³ (24-hour)	N/A
PM10	50 μg/m³ (24-hour)	N/A
Volatile Organic Compounds		
Total VOCs (Non-Methane Hydrocarbons)	N/A	730 ppb
Formaldehyde	44 ppb	N/A
Acetaldehyde	260 ppb	N/A
Acrolein	1.1 ppb	N/A
1,3 Butadiene	297 ppb	N/A
Naphthalene	N/A	N/A
Polycyclic aromatic hydrocarbons (PAHs)	N/A	N/A
Styrene	5,000 ppb	N/A
Benzene	8 ppb	N/A
Toluene	1,300 ppb	N/A
Ethylbenzene	N/A	N/A
Xylenes	5,000 ppb	N/A
Other Air Pollutants		
Hydrogen Sulfide	30 ppb	N/A
Carbonyl Sulfide	270 ppb	N/A
Ammonia	4,507 ppb	N/A
Hydrogen Cyanide	309 ppb	N/A

^{*} Notification Thresholds are based on 1-hour averaging time unless otherwise noted.

Table 2 – Refinery-Related Community Air Monitoring System Fees

Effective Dates and Fee Requirements Phase One Phase Two Implementation Implementation Refinery Permit Name Location (No later than (No later than ID January <u>3</u>1, 2025) January <u>3</u>1, 2026) AltAir 187165 Paramount, Paramount \$230,947 \$538,876 LLC LTR dba World Oil 800080 South Gate \$230,947 \$538,876 Refining Valero Wilmingto 800393 Wilmington \$230,947 \$538,876 Asphalt Plant

PROPOSED AMENDED RULE 1180 AND RULE 1180.1 FENCELINE AIR MONITORING PLAN GUIDELINES



SOUTH COAST AIR QUALITY MANAGEMENT DISTRICT

Diamond Bar, California

January 2024

Table of Contents

1.	. Background	1
2.	. Fenceline Air Monitoring Plan	4
3.	. Fenceline Air Monitoring Systems	6
	Multi-Pollutant Monitoring	9
	Chemical Species of Interest	10
	Criteria for Exclusion	19
	Continuous and Real-Time Measurement of Air Pollutants	19
	Selection of Fenceline Air Monitoring Technologies	20
	Alternative Fenceline Air Monitoring Technologies	22
	Fenceline Sampling Location(s) and Coverage	22
	Emerging Technologies	25
4.	. Meteorological Measurements	26
5.	. Quality Assurance/Quality Control (QA/QC)	26
6.	. Independent Audit	28
7.	. Data Display and Dissemination	29
	a. Real-Time or Near-Real-Time Data	30
	b. Historical Data	30
	c. Quarterly Report	30
	d. Specific Cause Analysis	31
8.	. Notification System	32
	a. Notification Thresholds	32
	b. Notification System Design	35
9.	. Future Updates to Rules 1180 and 1180.1 Fenceline Air Monitoring Plan Guidelines .	38
Α	ppendix A - FAMP Checklist	40
Α	ppendix B - Other Resources	43

1. Background

The South Coast Air Quality Management District (South Coast AQMD) Governing Board adopted amended Rule 1180 – Fenceline and Community Air Monitoring for Petroleum Refineries and Related Facilities (Rule 1180) and adopted Rule 1180.1 – Fenceline and Community Air Monitoring for Other Refineries (Rule 1180.1) on January 5, 2023. (date of adoption).—The main purpose of Rule 1180 and Rule 1180.1 is to require real-time fenceline air monitoring systems and to establish a fee schedule to fund refinery-related community air monitoring systems that provide air quality information to the public and local response agencies about levels of various criteria air pollutants, volatile organic compounds, and other compounds at or near the property boundaries of petroleum—refineries and related facilities. For the purpose of this guidance document, the term facility will be used to refer to petroleum refineries and related facilities subject to Rule 1180 and refineries subject to Rule 1180.1.

Rules 1180 and 1180.1 requires that refinery facility owner or operators submit a written fenceline a Air m Monitoring pPlan (air monitoring plan FAMP) for establishing and operating a real-time fenceline air monitoring system. Therefore, South Coast AQMD staff developed the Rule 1180 – Refinery Fenceline Air Monitoring Plan Guidelines (Guidelines) these Guidelines to serve as a written framework to be used by the Executive Officer to evaluate air monitoring plans FAMPs required by Rules 1180 and 1180.1. In addition, these Guidelines inform facility owners or operators about the elements necessary to complete a FAMP.

By design, these Guidelines will inform petroleum refinery operatorowners or operators subject to the Rules 1180 about the elements necessary to complete an air monitoring plan. South Coast AQMD recognizes the need for flexibility when designing an air monitoring planFAMP, therefore, each plan will be evaluated on a case-by-case basis and should be tailored to each facility's size, operations, specific location, and its—surrounding receptors. Therefore, aA fenceline air monitoring system must be representative of the size of the affected facility and its emissions and must achieve adequate coverage along the entire facility fenceline, whenever feasible. Rule 1180.1 is similar to Rule 1180 in its air monitoring requirements; therefore, staff revised existing Rule 1180 Guidelines to include guidelines for Rule 1180.1. The guidelines provide criteria that would be used to allow the exclusion of certain types of monitoring.

A fundamental requirement of Rules 1180 and 1180.1 is requires that fenceline air monitoring plan FAMPs must and quality assurance project plans (QAPPs) provide detailed information about the installation, operation, and maintenance, and quality assurance and quality control (QA/QC) of a fenceline air monitoring system. A fenceline air monitoring system is defined as a combination of equipment that measures and records air pollutant concentrations at or near the property boundary of a petroleum refinery facility; data systems that process and store historical data; and public web-based fenceline data display and notification systems, where data are displayed and through which public fenceline notifications are issued. An effective fenceline air monitoring system should shall be capable of measuring concentrations at the fenceline from routine emissions—from refineries and—detecting leaks, as well as unplanned releases from

Rule 1180 and Rule 1180.1 Fenceline Air Monitoring Plan Guidelines

refinery facility equipment and other sources of refinery facility-related emissions. For this purpose, fenceline air monitoring system must cover the entire facility. The fenceline air monitoring system would inform refinery facility operators and the public about potential air pollution impacts to nearby communities from refinery operations. The following diagram (Figure 1) outlines the facility fenceline program. Each of the parts will be discussed in this guidance document.

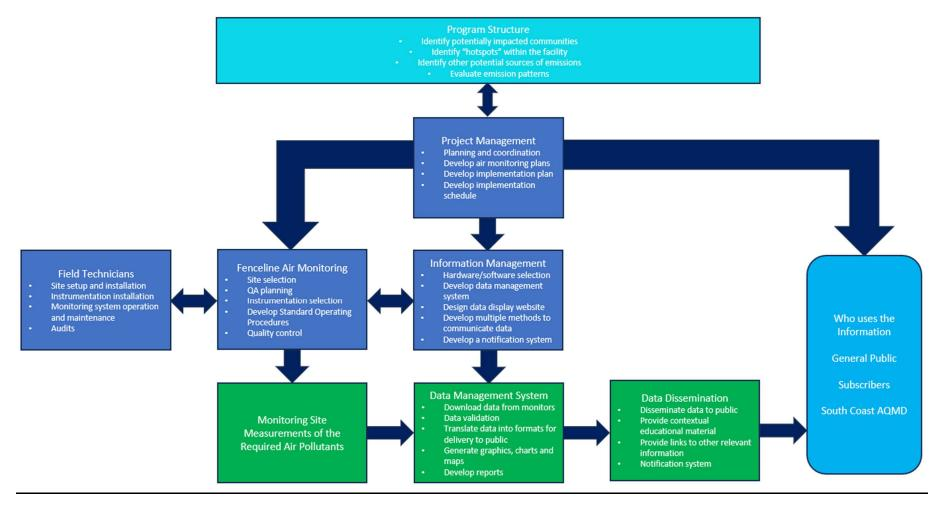


Figure 1: Overview of the Facility Fenceline Air Monitoring Programs

2. Fenceline Air Monitoring Plan

Developing an air monitoring plan requires three important steps; There are three main steps in developing a FAMP: (1) identifying ication of emissions sources and affected communities, (2) deriving developing a fenceline air monitoring system that can provide real-time information about certain air pollutant levels, and (3) effectively communicating this information using data management technology and displays. The below diagram (Figure 12 - Overview of Key Steps to Developing an Air Monitoring PlanFAMP), below outlines important considerations for developing a fenceline air monitoring systemthese steps.

Emissions Sources and Affected Communities

-Identify potential sources of emissions from the facility, nearby affected communities and other potential sources of emissions

Fenceline Air Monitoring System

-Develop a fenceline air monitoring system that provides real-time information about air pollutant levels

-Use state-of-the-art technology (e.g., open path technology)

Information Management and Displays

- -Develop a data management system for air monitoring information
- -Develop a website w/ dashboards capable of delivering real-time information to the public

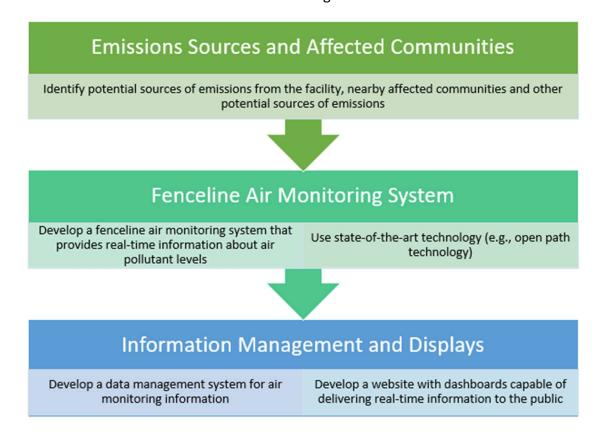


Figure 2: Overview of Key Steps to Developing a FAMP

An approvable fenceline air monitoring plan shall meet the following key objectives:

- Provide information about measurements of various air pollutant levels (i.e., determined by air pollutant concentration) measured in real-time (when feasible) in durations and in short enough time resolutions to adequately address significant emissions changes from refinery facility operations;
- Gather accurate air quality and meteorological data to identify both the time(s) and location(s) factors that may impact of various air pollutant levels near refinery facility operations and provide a comparison of these levels to other pollutant levels monitored in the Basin;
- Track long-term air pollutant levels, variations, and trends over time at or near the property boundaries of petroleum-refineries-and in nearby communities;
- Provide context to the data so that local communities can <u>distinguish</u> <u>understand</u> <u>differences</u> (<u>if any</u>) in <u>air</u> quality in their location from other locations in the Basin and understand the potential health impacts associated with local air quality near petroleum refineryfacility operations;
- <u>Notify subscribers</u> <u>Provide a notification system for communities near refineries</u> when emissions exceed <u>pre-determined</u> thresholds (e.g., <u>reference exposure levels (RELs) or</u>

Rule 1180 and Rule 1180.1 Fenceline Air Monitoring Plan Guidelines

<u>other-the relevant health-based notification standards or information-based notification</u> standards listed in the rules, whichever is lower); and

Provide quarterly reports summarizing the measurements, data completeness, and quality assurance.

Thus, a FAMP shall address these objectives.

Rules 1180 and 1180.1 sets forth requirements for air monitoring plans FAMPs and QAPPs. Please see Appendix A for Fenceline Air Monitoring Plan Checklist. The air monitoring plan FAMP shall include details of detailed information for the following the following:

- An evaluation of routine emission sources at the refinery facility (e.g., utilizing remote sensing or other measurement techniques or modeling studies, such as those used for health risk assessments);
- An analysis of the distribution of operations and processes within the refinery facility to determine potential emission sources and their location;
- An assessment of air pollutant distribution in surrounding communities (e.g., mobile surveys, gradient measurements, and/or modeling studies used for health risk assessments);
- A summary of fenceline air monitoring instruments and ancillary equipment that are proposed to continuously measure, monitor, record, and report air pollutant levels in real-time near the petroleum refinery facility perimeter (i.e., fenceline);
- A summary of instrument specifications, detectable pollutants, minimum and maximum detection limits for all air monitoring instruments;
- Proposed monitoring equipment siting and selected pathways (when applicable) for fenceline instruments, including the justification for selecting specific locations based on the assessments mentioned above;
- Operation and maintenance requirements for the proposed monitoring systems;
- An implementation schedule consistent with the requirements of Rules 1180 and 1180.1;
- Procedures for implementing quality assurance and quality control of data;
- A web-based system for disseminating information collected by the fenceline air monitoring system;
- Details of the proposed-public notification system; and
- Demonstration of independent oversight Independent audit.

This information will assist the Executive Officer in determining be used by the Executive Officer to determine the approval status of anwhether to approve the air monitoring planFAMP and QAPP during the plan review process required byset forth in paragraph (f) of Rules 1180 and 1180.1.

3. Fenceline Air Monitoring Systems

Pursuant to the requirements of Rule 1180 discussed above, dDevelopment of a fenceline air monitoring system shall take into account consider the geospatial layout of the refinery facility

Rule 1180 and Rule 1180.1 Fenceline Air Monitoring Plan Guidelines

site, potential release sources, local meteorology, atmospheric dispersion characteristics of the compounds of concern, the relative risk to likely receptors based on these criteria, and other considerations—outlined below. Fenceline air monitoring systems should achieve maximum possible fenceline coverage, whenever feasible.

Fenceline Air Monitoring Coverage (or Spatial Coverage)				
R	Identify the facility's proximity to sensitive receptors affected by the refinery operation and provide the information below.			
	Distance from facility to closest sensitive receptor(s)			
	Location of downwind and upwind communities			
	 Eminent sources of non-refinery emissions surrounding the facility (e.g. non-refinery industrial facilities) 			
	→ Dispersion modeling [‡]			
R	Describe historical facility emission patterns and pollutant hotspots based on the following:			
	On-site location of operations and processes within the facility's perimeter			
	On-site location of emissions sources and level of emissions			
	→ Facility plot plans and topography			
	→ Dispersion modeling [†]			
R	Select sampling locations along the perimeter of the facility based on the information above. Also, provide the following:			
	Descriptions where equipment will be sited (e.g., GIS coordinates) and measurement pathways			
	→ Elevations of equipment and pathways			
	A description of how the monitoring system will cover all nearby downwind communities			
Fenceline Air Monitoring Equipment Description				
R	Select open-path air monitoring equipment that is capable of continuously measuring air pollutants in real-time and provide the following:			
	 Specifications for the open path instruments (e.g., detection limits, time resolution, etc.) 			

	 Explanation of the operation and maintenance requirements for selected equipment 	
	Substantiate any request to use alternative technologies	
R	Monitor for the pollutants listed in Table 1 of Rule 1180 and include the following:	
	Specify pollutant detection limits for all instruments and paths measured	
	 Substantiate any exclusion of chemical compounds listed in Table 1 of Rule 1180 or the use of an alternative air monitoring technology 	
Quality	y Assurance	
R	Develop a Quality Assurance Project Plan (QAPP) that describes the following:	
	 Quality assurance procedures for data generated by the fenceline air monitoring system (e.g. procedures for assessment, verification and validation data) 	
	→ Standard operating procedures (SOP) for all measurement equipment	
	→ Routine equipment and data audits	
Data Presentation to the Public		
R	Design a data display website that includes the following:	
	Educational material that describes the objectives and capabilities of the fenceline air monitoring system	
	A description of all pollutants measured and measurement techniques	
	A description of background levels for all pollutants measured and provide context to levels measured at the fenceline	
	Procedures to upload the data and ensure quality control	
	→ Definition of QC flags	
	Hyperlinks to relevant sources of information	
	 A means for the public to provide comments and feedback; Procedures to respond 	
	 Archived data that with data quality flags, explains changes due to QA/QC and provides chain of custody information 	
	 Quarterly data summary reports, including relationship to health thresholds, data completeness, instrument issues, and quality control efforts 	

Notific	tification System	
₹	Design a notification system for the public to voluntarily participate in that includes the following:	
	Notifications for activities that could affect the fenceline air monitoring system (e.g., planned maintenance activities or equipment failures)	
	 Notifications for the availability of periodic reports that inform the community about the air and provide updates on the performance and maintenance of the fenceline air monitoring system 	
	 Triggers for exceedances in thresholds (e.g. Acute Reference Exposure Levels (RELs)) 	
	Communication methods for notifications, such as, website, mobile applications, automated emails/text messages and social media	

[‡]Dispersion modeling shall be conducted using U.S. EPA's Preferred and Recommended Air Quality Dispersion Model (e.g., Health Risk Assessment)

Details about each of these key considerations are explained below.

Multi-Pollutant Monitoring

The purpose of Rules 1180 and 1180.1 is to provide air quality information to the public onregarding levels of applicable certain air pollutants such as criteria air pollutants, volatile organic compounds, metals, and other air pollutants, at or near the facility property boundaries and in nearby communities. Multi-pollutant monitoring is a means to provides air quality information for multiple air pollutants and, therefore, can broaden the understanding of air quality conditions and pollutant interactions. This can, furthering the capabilities toof evaluateing air quality models, development of emissions control strategies, and support research, including (i.e., health studies). Petroleum rRefineries and activities associated with them emit a wide range of air pollutants, including criteria pollutants (sulfur dioxide (SO₂), nitrogen dioxide (NO_{x2}), carbon monoxide (CO), and particulate matter (PM)); volatile organic compounds (VOCs), including photochemically reactive VOCs that contribute to formation of tropospheric ozone (e.g., ethylbenzene, formaldehyde); carcinogenic hazardous air pollutants (e.g., benzene, 1,3butadiene, naphthalene, polycyclic aromatic hydrocarbons, formaldehyde); non-carcinogenic air toxics (hydrogen fluoride, hydrogen cyanide); persistent bio-accumulative toxics (mercury), air toxic metals (e.g., -at a minimum-nickel, cadmium, manganese) and other air pollutants (e.g., hydrogen sulfide, and carbonyl sulfide, and particulate matter).

Chemical compounds associated with health risk and those measured at other ambient air monitoring locations All of the air pollutants list in Table 1 from the applicable rule, e.g., Rule 1180 or Rule 1180.1, should shall be identified in the air monitoring plans FAMPs. Identification of the health risk drivers can be informed by the health risk assessment studies performed at the refineries, as well as other information regarding potential health risk near refineries. Exclusion of any of these chemical compounds in pollutants identified in Table 1 of the rules must be

Rule 1180 and Rule 1180.1 Fenceline Air Monitoring Plan Guidelines

thoroughly explained and justified within-in the facility's the air monitoring plan (FAMP). Other chemicals may also be detected by the fenceline air monitoring systems (e.g., ozone by the open path optical remote sensing analyzers) and may be included in the reporting for additional public information.

Additional chemicals may be of interest to monitor as a part of the fenceline air monitoring system, for example, if certain annual emissions exceed 10,000 lbs/year. Other chemicals may also be inherently monitored by the open-path systems and may be included in the reporting for additional public information.

Chemical Species of Interest

The California Environmental Protection Agency's (CalEPA) Office of Environmental Health Hazard Assessment (OEHHA) is collaborating with the California Air Resources Board (CARB) and the Interagency Refinery Task Force to identify and develop information on chemicals emitted from refineries and their health effects in order to assist air agencies in developing plans for air monitoring at refineries in California. OEHHA, which is part of CalEPA, published a the draft report in September 2017 report in March 2019. The report that presentsed a comprehensive list of chemicals emitted from California refineries, including emissions that occur routinely in daily operations, as well as accidental and other non-routine emissions. The list prioritizes the chemicals according to their emissions levels and toxicity. Those at or near the top of the list would, providing a list of chemicals that would be top candidates for air monitoring near refineries according to the volume of the chemicals emitted and their toxicity. The presence of a chemical on this comprehensive list does not necessarily mean it is released from all refineries, at all times, or in significant quantities.

The potential compounds emitted from refineries that pose the highest health risk in nearby communities shouldshall be identified along with the appropriate monitoring technologies selected to measure them. This assessment The identification of compounds and selection of monitoring technologies should be informed by the OEHHA report on Refinery Chemical Emissions and Health Effects Report. The chemical compounds of interest for Rules 1180 and 1180.1 are based on the 2019 OEHHA report as presented in Table 1 below, however, black carbon and the metal compounds are not required to be monitored by Rule 1180 related facilities and Rule 1180.1 refineries.

The petroleum refinery air monitoring plan must explain exclusion or replacement of monitoring for any of the compounds identified in Table 1 below. For example, in certain instances a petroleum refinery operator may propose to exclude monitoring for specific compounds that are not likely to be measured at or above the detection limits of the fenceline air monitoring

10

¹ OEHHA, "Analysis of Refinery Chemical Emissions and Health Effects," March 2019.—[Online]. Available at https://oehha.ca.gov/media/downloads/faqs/refinerychemicalsreport032019.pdf.

equipment. In these instance, the petroleum refinery operator would be required to provide an alternative measurement methodology or evidence (e.g., historical air monitoring data or operational information) to support the proposed exclusion. A petroleum refinery may submit a revised fenceline air monitoring plan if changes to the fenceline air monitoring system are supported based on new information.

<u>Table 1 -</u> Refinery-Related Air Pollutants to be Addressed by Fenceline Air Monitoring PlanFAMPs

Air Pollutants
Criteria Air Pollutants
—Sulfur Dioxide
— <u>Oxides of</u> Nitrogen- <i>Oxides</i>
Particulate Matter
Volatile Organic Compounds
—Total VOCs (Non-Methane Hydrocarbons)
—Formaldehyde
—Acetaldehyde
—Acrolein
—1,3-Butadiene
<u>Naphthalene</u>
Polycyclic aromatic hydrocarbons *
—Styrene
<u>Benzene</u>
<u>Toluene</u>
<u>Ethylbenzene</u>
— BTEX Compounds (Benzene, Toluene, Ethylbenzene,
Xylenes)
<u>Metals *</u> *
<u>Cadmium</u>
<u>Manganese</u>
<u>Nickel</u>
Other Compounds
—Hydrogen Sulfide
—Carbonyl Sulfide
—Ammonia
—Black Carbon <u>*</u>
Hydrogen Cyanide
Hydrogen Fluoride+*

*When real-time monitoring is feasible

**Not required for Rule 1180 related facilities and Rule 1180.1 refineries

*-If the facility uses hydrogen fluoride.

Sulfur Dioxide (SO₂)

Heating and burning of fossil fuel releases the sulfur present in these materials and result in the formation of SO_2 . SO_2 is the criteria pollutant that is the indicator of SO_2 concentrations in the ambient air and can have direct health impacts and can cause damage to the environment. As a result, SO_2 is routinely measured in ambient air monitoring networks. The major sources of SO_2 at refineries are fuel fired in furnaces and boilers, FCCFluid Catalytic Cracking units (FCCUs), Sulphur Recovery Units, flares, etc. As a result, measurement of this compound will help identify potential contribution of refineries to the ambient concentrations of SO_2x in nearby communities.

<u>Oxides of Nitrogen-Oxides (NoOx)</u>

Both gasoline and diesel-powered vehicles are the main source of NOx emissions; however, substantial emissions are also added by stationary sources such as petroleum-refineries. Nitrogen oxides-NOx-is includes nitric oxide (NO) and NO2, a group of highly reactive gases that contribute to the formation of secondary particles particulate matter, as well as tropospheric ozone. Scientific evidence links NO2 exposures with adverse respiratory effects and is one of the criteria pollutants, making it a compound that is routinely measured in ambient air monitoring networks. NO2 measurements also typically include measurement of NO and NO3. Measurement of these constituents will help determine if refineries add significant concentrations of NO3 to nearby urban environments.

Particulate Matter (PM₁₀ and PM_{2.5})

PM is a mixture of liquid droplets and solids such as dust, dirt, soot, and smoke in the air. These particles exist in a large variety of shapes, sizes, and chemical compositions. Fine particles commonly contain ionic species (e.g., sulfate, nitrate, and ammonium), acid (e.g., hydrogen ion, H+), organic and elemental carbon, and trace elements (e.g., aluminum, silicon, sulfur, chlorine, potassium, calcium, titanium, vanadium, chromium, manganese, nickel, copper, zinc, selenium, bromine, arsenic, cadmium, and lead). PM_{2.5} can also contain larger amounts of polycyclic aromatic hydrocarbons (PAHs) such as naphthalene, chrysene, phenanthrene, and anthracene than PM₁₀.

<u>Particulates have been detected at many emissions points in refineries (abrasive blasting, asbestos abatement, boilers, cooling towers, crude units, heaters, cokers, FCCUs, incinerators, and flares) and in non-routine emissions outdoors.</u>

There are point monitors for particulate matter which employ methods such as beta attenuation, light scattering/absorption, and tapered element oscillating microbalance. These instruments range from hourly to minute averages and cover a range of PM types including PM_{2.5}, PM₁₀, and speciated particulate matter. Real-time PM monitoring instruments and methods are in use throughout regulatory air monitoring networks.

Volatile Organic Compounds (VOCs)

VOCs include non-methane hydrocarbons (NMHC) and oxygenated NHMC_NMHC_such as alcohols, aldehydes, and organic acids. They_VOCs are emitted by a large number variety of sources, but many hydrocarbons are associated with fuels and the production of fuels and .VOCs, mainly hydrocarbons, originate from production processes, storage tanks, transport pipelines and waste areas. As a result, measurement of these compounds is critical to determine the impacts that refineries have on nearby communities. Facilities are required to measure fenceline concentrations of total VOCs and specific VOCs listed in Table 1 of the respective rule using Open Path Ultraviolet Differential Optical Absorption Spectroscopy (UV-DOAS) and Fourier Transform Infrared Spectroscopy (FTIR) technologies unless other technologies have been approved in the facility's FAMPs.

While measurements of NMHC could provide valuable information about potential refinery emissions, for a refinery it is possible to distinguish a few and well-defined number of specified VOCsTable 1 of the respective rules, lists specific VOCs that must be monitored. These VOCs required for monitoring to represent refinery facility fugitive emissions and/or health risk drivers. Measurement of these specified VOCs must be carried out continuously, using open path technologies at the fenceline of the refineries. In addition to individual VOC concentrations, total VOC measurements are also required at the facility fenceline. Total VOC's in this guideline is described as Non-Methane Hydrocarbons, and CARB defines Non-Methane Hydrocarbons as the sum of all hydrocarbon air pollutants except methane². Various hydrocarbon species absorb strongly around the 3000 cm-1 infrared spectral region. The absorption features of these hydrocarbons are similar, with the absorption strength scaling to the mass of the alkane species. As a result, Total VOCs can be readily quantified by open path FTIR technology by conducting spectral retrieval in the above-mentioned spectral region (the exact retrieval spectral window may vary slightly by vendor and retrieval approach).

Unless it is demonstrated in the fenceline air monitoring plan that an alternative measurement technique (e.g. point monitors) can be effectively utilized. Automated gas chromatographs (Aauto-GCs) is the best point monitor option to measure offer sub-ppb sensitivity for monitoring of select VOCs pollutant concentrations semi-continuously at a monitoring site (for example, hourly time resolution, with data for previous hour being available within 15-20 minutes past the hour). This technology has been developed by a number of several manufacturers. The and U.S. EPA have has evaluated the current state and availability of several commercially available auto-GCs in order to determine their suitability for use in air monitoring stations and have has published the results in the Photochemical Air Monitoring Station (PAMS) Gas Chromatography

January 2024

² California Air Resources Board Glossary available at https://ww2.arb.ca.gov/about/glossary

Rule 1180 and Rule 1180.1 Fenceline Air Monitoring Plan Guidelines

Evaluation Study Report³. Other <u>emerging</u> methods for continuous measurement of <u>speciated selected</u> VOCs include, but <u>are</u> not limited to, <u>in-situ-DOAS and FTIR optical analyzers</u>. <u>systems and quantum cascade laser-These</u> instruments <u>that can effectively measure can reliably measure selected VOCs simultaneously with high time resolution (e.g., 1 minute or less), but with higher detection limits, compared to auto-GCs. The use of these measurement techniques can potentially provide real-time and continuous air quality data, hHowever, a substantial number of these auto-GCs units-and/or(or other point monitors) would need to be deployed to achieve sufficient spatial coverage along the property boundary or fenceline of a petroleum refinery facility. For this reason, open-path technologies used at the fenceline air monitoring of VOCs at the facility fenceline is preferred.</u>

In some cases, more traditional measurement techniques could be utilized, if the air monitoring plan successfully demonstrates the effectiveness of the measurement technique. For example, VOCs could be measured by the collection of ambient air using evacuated canister sampling and subsequent analysis on a gas chromatograph (GC). This method relies on acquiring air samplethat often require a considerable amount of time depending on the measured concentrations (e.g., several hours with canisters to several days with adsorption cartridges) and subsequent chemical analysis in a certified laboratory. The sample collection time can vary from instantaneous grab samples to averaging times of 24 hours. If this sampling technique is selected, periodic 24 hour samples (e.g., 1 in 6 days) and instantaneous grab samples (e.g., 5- or 10-minute samples) that are triggered by elevated readings of continuous NMHC are required. The continuous NMHC measurement must achieve the temporal and spatial coverage requirements of the rule, while the periodic and triggered samples will provide information on the speciation of the measured VOCs.

Measurement of hydrocarbons will help determine if refineries add significant concentrations to nearby urban environments and can indicate leaks and emissions from refinery sources. The following are potential compounds of interest and are separated out based on their measurement and/or analytical techniques. techniques to measure and/or analyze them are described below.

Aldehydes

Aldehydes emitted into ambient air include, but are not limited to, formaldehyde, acetaldehyde, and acrolein-that. These three aldehydes are identified as toxic air contaminants (TACs) and could be emitted from a refinery facility. These compounds aldehydes are the products of incomplete combustion of natural gas and are both precursors of atmospheric radicals that accelerate the formation of ozone and toxic air pollutants that may cause respiratory symptoms and cancer. These compounds aldehydes could be measured continuously at the fenceline of the refineries

³ RTI International and EC/R Incorporated, "Gas Chromatograph (GC) Evaluation Study," 2014 available at https://www.epa.gov/sites/default/files/2019-11/documents/labevalreport.pdf

Rule 1180 and Rule 1180.1 Fenceline Air Monitoring Plan Guidelines

using open-path technologies. A more detailed listing of aldehydes with potential health concerns is provided by OEHHA.

Aromatic Hydrocarbons

Benzene, toluene, ethylbenzene, and xylenes, referred to as BTEX, are Some of the aromatic hydrocarbons known as BTEX (referring to benzene, toluene, ethylbenzene, and xylenes) that occur naturally in crude oil and are associated with emissions from petroleum refineries. The BTEX compounds are products of incomplete combustion of natural gas, and can also be emitted as fugitive emissions from petroleum storage and transfer. Emissions also occur from different other combustion sources, such as wood combustion, and stationaery and motor vehicle fossil fuel combustion. and eElevated levels of BTEX compounds are expected in the vicinity of major roadways. Monitoring the concentrations of Tthis group of aromatic VOCs areis important because not only they pose a risk to human health, they also and play a role in the formation of tropospheric ozone.

Analytical methods for BTEX compounds in air include absorption traps and subsequent separation by gas chromatography (GC) with detection by flame ionization optical absorption or mass chromatography, as well as and automatic-GC monitors. Optical methods such as Open Path UV-DOAS and OP-Open Path FTIR monitors are more advanced techniques for real-time measurements; however, UV-DOAS instruments are particularly-more sensitive inat detecting of BTEX compounds at low concentrations and with good time resolution compared to OP-Open Path FTIR instruments, and should be used for fenceline monitoring of BTEX. In the future, as technologies evolve and improve, it is possible that technologies instruments other than UV-DOAS will improve to achieve similar detection limits.

Other Hazardous Air Pollutant VOCs

Other VOC air toxics of concern that are often reported in refineries' emission inventories include 1,3-butadiene and styrene that have been detected in routine and non-routine refinery emissions: and therefore, these chemicals must be measured and reported. A more detailed listing of potential VOCs of with potential health concerns is provided by the OEHHA. In addition, and the AB-2588 Health Risk Assessment reports could that will help inform assist in identifying other air toxics specifically to emitted at each facility. Depending on emissions from each facility, measurement of other VOC-volatile air toxics may be appropriate. Such VOC compounds includeing, but are not limited to, methanol, phenol, naphthalene, and hexane. For example, the plan could include a requirement that these toxic gases shall be monitored and reported, if the emissions exceed 10,000 lbs/year and/or selected monitoring technologies are capable of detecting them.

Naphthalene

Rule 1180 and Rule 1180.1 Fenceline Air Monitoring Plan Guidelines

Naphthalene is a volatile white crystalline solid that exists in air in the form of vapor or adsorbed to particulates. It is released into the atmosphere from coal and oil combustion and from the use of mothballs. Naphthalene emissions have been detected at several refinery process units (separators, boilers, cooling towers, crude units, heaters, storage tanks, cokers, FCCUs, wastewater treatment, incinerators, and vents) and naphthalene has been detected in both routine and non-routine emissions. Open Path UV-DOAS instruments currently installed at the refineries for fenceline air monitoring would be capable of monitoring naphthalene.

Diethanolamine

Diethanolamine is a hydrocarbon found in air, water vapor, and particulate phases and has been detected at multiple refinery process units. Diethanolamine can be detected in air by drawing the air sample through sampling tubes for analysis with gas chromatography. However, diethanolamine has tendencies to absorb water and to supercool. Supercooling is a process of lowering the temperature of a liquid below its freezing point without it becoming a solid. As a result, diethanolamine has a short-lived gaseous phase. -Due to the nature of the compound, it would not remain in the vapor state long enough to be transported to the fenceline. For this reason, refineries will not be required to measure diethanolamine at the fenceline.

<u>Polycyclic Aromatic Hydrocarbons (PAHs)</u>

PAHs are a group of over 100 different chemicals that are formed during incomplete combustion of organic matter at high temperature. -Examples of incomplete combustion include fossil fuel burning, combustion in motor vehicle engines, waste incineration, oil refining, and coke and asphalt production. Due to their carcinogenic/mutagenic effects, 16 PAHs are currently listed as priority air pollutants in the Office of Environmental Health Hazard Assessment report, "Analysis of Refinery Chemical Emissions and Health Effects," finalized in March 2019 (OEHHA report). Typical analytical methods used to monitor PAHs require multistep sampling preparations and are not suited for continuous monitoring. There are studies for developing continuous monitoring of PAHs⁴. However, at the time of this writing, staff is not aware of any real-time technology for fenceline monitoring. Staff will report to the -Stationary Source Committee when Polycyclic Aromatic Hydrocarbons (PAHs) real-time monitoring is deemed feasible and provide guidance on the installation, operation, and maintenance of the real-time monitoring system before the Executive Officer provides a facility written notice for revising the FAMP to include PAHs real-time fenceline monitoring.

Metals: Cadmium, Manganese, and Nickel

Cadmium, manganese, and nickel are identified in the OEHHA report as candidates for air monitoring. Their toxicity-weighted emission scores make them among the highest priority air pollutants to be monitored at the refineries. Exposure to and bioaccumulation of metals have been shown to lead to numerous health problems. Those metals are associated with many facility process units. For example, manganese emissions could be associated with boilers, cooling

⁴ M. R. a. D. B. Franck Amiet, "Continuous Monitoring of Polycyclic Aromatic Hydrocarbons Using Automatic Thermal Desorption-Gas Chromatography," 2016.

Rule 1180 and Rule 1180.1 Fenceline Air Monitoring Plan Guidelines

towers, crude units, heaters, storage tanks, cokers, FCCUs, incinerators, etc. However, the FCCU is the only source that could have a large-scale release of metals as part of spent catalyst. The Electrostatic Precipitator (ESP) is a control equipment to remove PM from the FCCU flue gas. There were incidents of a refinery ESP failure or explosion that resulted in a large amount of spent FCCU catalyst with high PM and metal emissions being released to the nearby community. A speciated metals analyzer is commonly utilized for real-time monitoring of multiple metals in air samples, including cadmium, manganese, and nickel.

Hydrogen Sulfide (H₂S)

Hydrogen sulfide is a colorless, flammable, extremely hazardous gas with a "rotten egg" smell. It can result from the breakdown of organic matter in the absence of oxygen such as in swamps and sewers. It can also, occurs naturally in crude petroleum and natural gas, and is produced at oil refineries as a by-product of refining crude oil. -As a result, low-level concentrations can occur continuously at petroleum-refineries and its measurement will help identify potential leaks at refineries and address community odor concerns.

Carbonyl Sulfide (COS)

Carbonyl sulfide (COS) is naturally found in crude oil and is a chemical intermediate and a byproduct of oil refining with a distinct sulfide odor. It is classified as a California Toxic Air Contaminant (TAC) and a federal hazardous air pollutant (HAP). COS can be released into atmosphere as fugitive emissions from refineries and at high concentration levels may cause narcotic effects in humans. COS can be measured using open-path technologies and shouldshall be measured and reported at the fenceline, if the selected open-path monitors can detect it at desirable levels.

Ammonia (NH₃)

While the main sources of ammonia are natural, primarily from the decay of organic matter, petroleum-refineries can also emit considerable amounts, particularly from catalyst regenerator vent releases. It is colorless, pungent-smelling, and corrosive and even though it is unlikely to have adverse effect on health at background levels, exposure to high concentrations following an accidental release or in occupational settings may induce adverse health impacts. Ammonia can be measured using open-path technologies and shall be measured and reported at the fenceline.

Black Carbon (BC)

Black carbon (BC) is a product of incomplete combustion of fossil fuels, biofuels, and biomass, and it is emitted directly into atmosphere in form of particles, mostly in the PM2.5_PM2.5_size range. BC is a major component of "soot", a complex mixture that also contains some organic carbon (OC). It is emitted in high quantities by diesel engines and biomass burning. Although BC is often associated with emissions from heavy-duty diesel engines, a portion of all combustion emissions contains these constituentsBC. BC has been routinely used to estimate the contribution of diesel particulate matter (DPM) to total PM. DPM is the major contributor to air toxic health risk in the South Coast Air Basin, however, it cannot be directly measured through

Rule 1180 and Rule 1180.1 Fenceline Air Monitoring Plan Guidelines

atmospheric measurements and has to be estimated, usually based on BC measurements. In order to help determine if refineries add significant BC concentrations to nearby urban environments and discern the contribution of refineries to observed BC levels in the community, BC is measured using point sensor technologies so full fenceline coverage is not achievable. For this reason, the petroleum refinery owners or operators are advised required to determine potential BC hotspots on the facility fenceline (or within the facility), and perform BC measurements.

Hydrogen Cyanide (HCN)

Hydrogen cyanide is colorless, highly flammable and can be explosive when exposed to air in high concentrations. It is released from various industrial activities, including refining. At high concentrations, such as from accidental releases, it is highly toxic. HCN can be effectively measured using open-path technologies and should be measured and reported at the fenceline if the selected open-path monitors can detect it at desirable levels.

Hydrogen Fluoride (HF)

Hydrogen fluoride (HF) is a pungent, highly corrosive acid used at some oil refineries in a process called alkylation that boosts gasoline octane. HF also is used at chemical plants to manufacture compounds including refrigerants. The chemical poses a health risk to nearby residents and businesses because in the event of an accidental release, it can form a dense, fuming cloud capable of etching glass and causing severe damage to human skin and lung tissue. The facilities with alkylation units may—already have monitors in place for detecting HF, such as could be associated with an accidental releases. Such monitors should ideally be placed near the alkylation unit, to ensure a rapid detection of accidental leaks to subsequently provide warning and real-time alerts to inform health concerns for the protection of refineryfacility workers and the nearby communities in the vicinity of the refineryfacility. All facilities that use hydrogen fluoride must monitor the ambient concentrations of HF or demonstrate in the air monitoring plan that HF concentrations are adequately monitored and reported at the alkylation unit to be exempt from HF measurements at the fenceline.

Sulfuric Acid

Sulfuric acid is a colorless, oily liquid that exists in air, water vapor, and particulates. It is corrosive to metals and organic materials and emits toxic sulfur trioxide-containing fumes or vapors when heated. In refineries, sulfuric acid is used as a catalyst during alkylation and in various treatment processes. Sulfuric acid has a very high boiling point, around 356°C; therefore, it is not very volatile. If sulfuric acid is released into the atmosphere, it would quickly fall to the ground as a liquid. Due to the nature of the compound, it would not remain in the vapor state long enough to be transported to the fenceline. For this reason, refineries will not be required to measure sulfuric acid at the fenceline.

Criteria for Exclusion

<u>In certain cases, the facility owner or operator can request to exclude a compound identified in</u> Table 1 if:

- The compounds are not associated with the processes at the facility:
 - A facility that does not store or use hydrogen fluoride;
 - A facility that does not have a FCCU, which is considered the only source of high concentrations of cadmium, manganese, and nickel which could be emitted as part of spent catalyst; or
 - A facility, such as a tank terminal, which does not have combustion equipment;
 or
- Technologies are not yet developed to perform real-time monitoring for the compound (e.g., PAHs). At the time of writing this Guidance Document, staff is not aware of any real-time technology for fenceline monitoring PAHs. That would serve as technical justification to not include real-time monitoring for PAHs in the FAMP; or
- Other technical justifications approved by the Executive Officer.

Continuous and Real-Time Measurement of Air Pollutants

Continuous air monitoring at or near the property boundaries of petroleum refineries can significantly improve rapid detection and communication of potential hazardous releases to refinery facility owner or operators, responders, and the public in addition to providing long-term data, which would be used to determine trends in emissions air quality near refinery fenceline (e.g., diurnal, seasonal routine emissions-variations), and provide additional insight into facility emissions. Therefore, the fenceline monitoring equipment shall be operated continuously with a required time resolution of five-minute averaging when feasible. High time resolution monitoring reduces the chance of pollutant hot spots being undetected over the measured area and can provide real-time emissions information to refinery facility personnel and the nearby communities. Due to the configuration of some open-path systems, e.g., an optical tent monitoring system or open path fenceline air monitor on a panning head, the measurements cycle for each fenceline path might take longer. The optical tent is a novel remote sensing system employing dual scanning Long-Path Differential Optical Absorption Spectroscopy (LP-DOAS), currently operational at a refinery in South Coast AQMD. Comprising of two open-path instruments, each scanning five light paths, this system continuously measures concentrations of selected VOCs along the refinery fenceline and inside the refinery. Such set-up provides benefits of early detection of pollution plumes, in certain instances before they reach the refinery fenceline; and augmented ability to pin-point the source(s) of unwanted emissions within the refinery. If achieving the desired time-resolution is not feasible, refinery facility owner or operators shall provide rationale in the air monitoring plan-FAMP for any proposed time resolutions averaging time greater than five minutes averaging (e.g., based on the equipment employed; the reasons for selecting such equipment; the number of paths covered by each open-

path system; other potential benefits of the proposed measurement set-up; or other operational limitations justifications).

Selection of Fenceline Air Monitoring Technologies

A petroleum refineryfacility fenceline air monitoring system is a combination of equipment that measures and records air pollutant concentrations at or near the property boundary of a petroleum refineryfacility. Multiple technologies may need to be employed to ensure adequate compound identification and fenceline spatial coverage. Conventional fenceline air monitoring techniques rely on point monitors that only provide concentration information from a single point in the survey area, greatly-increasing the chances of missing surface emissions hotspots or emissions plumes. Therefore, eEven after collecting data from multiple points in the survey area, the point sampling approaches may lack the spatial or temporal data necessary to obtain a complete picture of the emissions from large area sources. As a result, adequate number and spatial distribution of point monitors must be considered for fenceline air monitoring. Open path monitoring systems require a clear line of sight along the fenceline in order to provide accurate measurements. If facility demonstrates that such line of sight is not available, a facility may request approval to install point sensors instead of open path monitoring systems at selected portions of the fenceline.

Open-path technology is a well-established method to measure path-integrated trace gas absorptions and concentrations in the open atmosphere making it ideal for long-term fenceline monitoring of pollutant concentrations at levels emitted from refineries or other large area sources. Open-path technology is a type of Optical Remote Sensing (ORS) that measures air pollutant concentration levels along an open_-path, significantly improving the spatial coverage. ORS instruments use a light signal to continuously detect and measure concentrations of several chemical compounds simultaneously along the distance covered by the light signal in real-time. As a result, open-path technologies can provide greater temporal and spatial resolution compared to conventional air monitoring techniques; for example e.g., narrow pollutant plumes can be detected by an open-path fenceline air monitoring system that might otherwise be missed by point monitors. The light source emits light towards a detector, either at the opposite end of the light path (bi-static configuration) or co-located with the light source (mono-static configuration) if the light is reflected back by a reflector, providing path-averaged concentrations of multiple pollutants, simultaneously. Although the open-path ORS techniques have been used for over 20 years and are well-established, they are constantly improving and gaining use for large area source monitoring applications over large areas that are not conductive conducive to traditional point source testing methods. Improvements often include changes to technologies that improve detection limits, or the type of compounds detected.

<u>A</u> <u>Ppath-averaged monitoring approach presents</u> <u>Aanother advantage of open-path measurements is the capability of monitoring pollutant concentrations due to point source and fugitive emissions at or near the property boundary of a <u>petroleum refineryfacility</u> operation. Fugitive emissions are emissions of gases or vapors from leaks and other unintended or</u>

Rule 1180 and Rule 1180.1 Fenceline Air Monitoring Plan Guidelines

accidental releases of emissionspollutants. Leaks from pressurized process equipment generally occur through valves, pipe connections, mechanical seals, or related equipment, usually originating from the process area and storage tanks. Fugitive emissions also occur from storage tanks. These tanks are used to store crude oil prior to refining, intermediates between refining processes, and refined product streams. Except for a few process storage tanks, the storage tanks are generally located together in what is referred to as the "tank farm." Due to the large number of potential leak sources that are scattered over a wide area at large refineries, and difficulties in detecting and repairing these leaks (which may become significant collectively), these emissions are best monitored over a large area or path, using the—open—path systems. U.S. EPA has published a comprehensive assessment of various open-path ORS technologies, outlining the advantages and limitations of each measurement method. In addition, South Coast AQMD conducted a comprehensive ORS technology demonstrations study to assess open-path capabilities for fenceline air monitoring⁵.

In summary, for fenceline monitoring, open-path technologies through ORS, offer more advantages for fenceline air monitoring over compared to traditional point monitors. They provide continuous, real-time measurements of multiple pollutants along an open path, thus enhancing its temporal and spatial coverage. This kind of coverage might not be possible with that might evade conventional point monitors. With the ability to monitor fugitive emissions across a wider area, open-path systems showcase a greater efficacy in identifying and addressing potential leak sources, therefore, making open-path technologies a more feasible effective long-term solution for facility fenceline air monitoring. Based on the advantages that open-path technologies provide over conventional air monitoring techniques, South Coast AQMD staff recommends the use of open-path technology, when applicableavailable, and appropriate for implementing a fenceline air monitoring system required by Rules 1180 and 1180.1. For open path monitoring systems, if the fenceline does not provide a clear line of sight, it may pose an infeasible condition for optimal open path measurements. In this case, the facility may request approval to install point sensors instead of open path monitoring systems.

The air monitoring plan-FAMP must provide specifications for the fenceline instruments selected for a fenceline air monitoring system, such as detection limits of the equipment for each chemical and time-resolution capabilities. Prior to the installation of open path systems, expected detection limits for open-path instrumentation (described by different manufacturers as Method Detection Limits (MDLs) or Method Quantification Limits (MQLs)) for Rule 1180 or Rule 1180.1 compounds should be listed in facility's FAMP. These predicted MDLs are mainly the result of theoretical estimates based on spectroscopic specifications of the fenceline air monitoring equipment and estimated light path length. In real-life, actual MDLs of an open path system are dynamic quantities that are also depended on atmospheric conditions (e.g., MDL will increase as atmospheric visibility decreases), the presence of interfering or unknown compounds, the unique

21

⁵ South Coast Air Quality Management District, "Optical Remote Sensing Studies," 2015. [Online]. available at http://www.aqmd.gov/ors-study.

characteristics of each spectroscopic system, the atmospheric path length, and equipment performance. Real-life MDLs can be higher or lower than projected and can also change with time. Therefore, it is necessary to periodically re-evaluate and update open path MDLs for all measured compounds. Ideally, MDLs should be calculated for each open-path measurement. For open-path analyzers that do not provide this capability, MDL re-evaluation should be conducted for each Rule 1180 compound for each open path system every two weeks (at a minimum) or more frequently. Also, the air monitoring plan-FAMP must demonstrate that the instruments can adequately measure the pollutants identified in Table 1. The selected open-path instruments should be able to record and store the measured spectral absorption, background and reference spectra and any other data used for concentration retrievals, and associated average concentrations of measured pollutants for retrospective investigations. Where open path monitors are being operated, aAll factors that could affect air pollutant measurements where open-path monitors are being operated, such as the maximum path length the instruments are capable of measuring and potential interferences, must be discussed in the air monitoring plan <u>FAMP.</u> In certain instances, a <u>refinery-facility</u> owner or operator may demonstrate that other air monitoring techniques and/or technologies (e.g., emerging technologies) could be used in place of open-path technology depending on the for certain pollutant(s) that are monitored.

Alternative Fenceline Air Monitoring Technologies

In certain instances, alternative monitoring technologies may be appropriate to cover areas along the perimeter of a refineryfacility (for example, along the portions of the fenceline where open-path monitoring is not feasible, or for pollutants that cannot be reliably measured by open-path technologies). In these instances, the refineryfacility owner or operator may propose an alternative air monitoring technology(s). The refineryfacility owner or operator must demonstrate the proposed alternative air monitoring technology(s) will meet the requirements of Rules 1180 and 1180.1 and provide adequate sensitivity and adequate-temporal and spatial coverage for the compounds identified in Table 1.

Fenceline Sampling Location(s) and Coverage

Air monitoring plans must specify The FAMP must achieve the complete fenceline, where feasible, spatial coverage, whenever feasible, and provide the following information related to the locations selected for the fenceline air monitoring equipment:

- Areas along the perimeter that are likely to detect compounds associated with petroleum refineryfacility operations;
- 2. Locations of facility equipment or operations that may be emitting these compounds;
- 2.3. Proximity of proposed fenceline monitoring equipment to residences in the community and other sensitive receptors, such as schools, dayta care centers, hospitals, clinics, nursing homes, and recreation areas;
- 3.4. Where equipment will be sited (e.g., GIS coordinates);
- 4.5. Elevations at which equipment will be placed; and
- 6. Length of each path that will be monitored with fenceline instruments; and

5.7. A map of the facility indicating where the proposed monitors will be located.

The air monitoring plan FAMP must provide a discussion that explains the rationale for choosing these the siting of the refinery facility fenceline monitoring equipment—equipment—siting specifications. When considering a suitable fenceline technology for sites along the refinery perimeter, the refinery facility owner or operator must address key considerations when siting the monitoring equipment, such as, the distance necessary to accurately measure emissions spatial coverage of monitors needed to detect emissions and critical transport areas around the perimeter of the petroleum refinery facility. These considerations are further discussed below.

To ensure the highest level of accuracy when measuring emissions levels at or near the property boundary of a <u>petroleum refineryfacility</u>, the fenceline air monitoring system <u>shouldshall</u> be designed considering the following key factors: <u>local meteorological conditions</u>, <u>topography</u>, pollutant hotspots, spatial coverage of monitors, and emerging technologies.

Local Meteorological Conditions

Meteorological conditions can significantly affect the concentration of air pollutants in a region. <u>Therefore</u>, it is important that the <u>petroleum refineryfacility owner or</u> operators consider the typical meteorological conditions (e.g., wind patterns, temperature, rainfall, cloud cover, etc.) of a site. For example, if a facility is in an area that is prone to fog, the facility <u>owner or</u> operator should ensure the equipment for the fenceline air monitoring system is not sensitive or easily impeded by low-lying cloud cover, and that visibility is being monitored produced by fog.

Evaluating historical meteorological data is imperative in air monitoring equipment site selection and in determining whether certain candidate equipment locations are likely to experience higher measured pollutant concentrations from an emissions source. –Wind can be the most critical meteorological element for the transport of refineryfacility emissions to the surrounding communities. -Often, peak concentrations occur during stable, low wind speed conditions when pollutants can build up and meanderdrift in any direction, highlighting the importance of complete or near-complete fenceline coverage, where feasible. To the extent feasible, both longand short-term wind measurements shouldshall be assessed in the air monitoring planFAMP. Frequency distributions of winds and associated graphic analyses (i.e., wind roses) can be analyzed to evaluate predominant wind patterns, as well as diurnal and seasonal variability.

Topography

Concentrations of pollutants can be greater in valleys than for areas of higher ground. This is because, under certain weather conditions, pollutants can become trapped in low lying areas under certain weather conditions. Therefore, the topography of the refinery facility can affect the distribution and dispersion of pollutants from refinery facility operations. The petroleum refinery operator should design the fenceline air monitoring system to ensure fenceline air monitoring equipment is sited such that it captures at the most critical transport and dispersion areas along the perimeter of the facility would increase the likelihood for detection of fugitive emissions. The facility owner or operator should consider the topography of the facility when siting the fenceline

air monitoring equipment such that the monitors are placed at locations and altitudes to maximize the likelihood of detecting pollution plumes crossing the facility fenceline.

Pollutant Hotspots

Facility owners or operators must identify potential pollutant hotspots within the facility to ensure fenceline monitoring of these emissions. This process ensures effective information dissemination to neighboring communities with adequate spatial coverage. It is essential for the refinery operators to identify potential pollutant hotspots within the facility to ensure fenceline monitoring of these emissions and to provide effective information to the neighboring communities with sufficient spatial coverage. Therefore, in developing the air monitoring plan FAMP, the refinery facility owner or operator should survey the facility with special attention to areas where emissions are most likely, such as, tank storage, processing, wastewater treatment, and loading areas. Information gathered from the survey should be used to establish the facility's overall emissions profile. The survey should also consider geographical and topographical parameters, as well as the elevation of potential pollutant hotspots.

Spatial Coverage of Monitors

The fenceline monitoring system shouldshall be designed to ensure adequate coverage of the area along the facility perimeter, to the extent feasible. Considerations, such as, the proximity of refineryfacility emissions sources to sensitive receptors (i.e., residents, schools, hospitals, etc.) and type of pollutants to be measured could require additional open-path-monitors for a facility. In addition, an existing fenceline monitoring system installed and maintained by another Rule 1180 or 1180.1 facility along a shared fenceline may be considered when evaluating adequate coverage. Also, iInformation available from dispersion modeling, gradient sampling, and mobile measurements, should also be taken into considered when assessing adequate coverage of a facility perimeter with a fenceline air monitoring system.

For metal monitors, since the only source of significant metal emissions are the FCCU and ESP, the facility owner or operators could propose in their FAMP, with sufficient technical justification, that adequate coverage may be achieved with a limited number of air monitors located near those units.

Sampling locations should be away from certain supporting structures and have an open, unobstructed path. Ideally, eEach air monitoring path should have an unobstructed line of sight be at least 1 meter vertically and horizontally from any supporting structure, and be away from dusty or dirty areas, whenever possible. Additionally, locations and heights of monitoring paths should be selected to maximize the potential of capturing unwanted emissions, which may require positioning of analyzer shelters and/or reflectors at elevations of 15 feet or higher, depending on facility layout.

-Moreover, the <u>air monitoring planFAMP</u>s must identify potential disruption of airflow and the potential effect on measured concentrations caused by obstacles or traffic. Also, potential interferences caused by meteorological (e.g., fog or rain) or process issues (e.g., process steam) associated with the selected location(s) must be addressed. The air monitoring plan <u>shouldshall</u>

Rule 1180 and Rule 1180.1 Fenceline Air Monitoring Plan Guidelines

describe how the proposed fenceline air monitoring system will effectively provide relevant information for all nearby <u>communities</u>, <u>especially</u> downwind communities, given the expected meteorological conditions. Due to the high prevalence of marine fog in the areas where the <u>Basin South Coast AQMD</u> refineries are located, heaters and fans may be required to keep the instrument optics and reflector mirrors free of moisture to maximize data recovery.

Emerging Technologies

Some emerging next-_generation monitoring technologies <u>could_possiblymight</u> meet the requirements for <u>this ruleRules 1180 or 1180.1</u>. For example, <u>it is possible that PM_{2.5} low-cost</u> sensors could <u>potentiallyone day</u> allow cost-effective, real-time monitoring at numerous fixed locations along the perimeter (i.e., the fenceline) of a <u>petroleum_refineryfacility.</u>— Despite substantial progress, at this time, none of these methods can provide the level of sensitivity and accuracy <u>required_necessary</u> to measure the <u>air pollutants required_listed by in Table 1</u> at the levels <u>at or below_expected_during_normal_refineryoperations_the health-standard_based_notification_thresholds</u>. However, gaseous sensors <u>are expected_tomay improve in the nearfuture, at which point and fenceline air monitoring plans-the FAMPs couldwould be augmented revised to <u>employ include the potential use of these sensors.</u>, <u>therefore</u>, South Coast AQMD may would consider approving emerging technologies <u>in the future.</u> <u>for future compliance with Rules 1180.</u></u>

SCAQMD has established an Air Quality Sensor Performance Evaluation Center (AQ-SPEC) to inform the public about commercially available low-cost sensors. Under this program, the performance of these sensors is compared against Federal Reference Method (FRM), Federal Equivalent Method (FEM), and Best Available Technology (BAT) instruments to determine their performance relative to more established measurement techniques. Some of these commercially available low-cost sensors can provide measurements for criteria pollutants (e.g., 5PM2.5, PM₁₀PM10, ozone, NO₂, and CO) which correlate well with FRM, FEM, and BAT methods, however, the situation is different for gaseous air toxics, where sensors with sufficiently low detection limits for specific compounds (e.g., benzene) are generally not available at this time. Total VOC concentrations can be measured using sensors based on Photon Ionization Detection (PID) at parts per billion (ppb) levels, although they do not provide VOC speciation and are not considered "low-cost" sensors. These sensors can serve as a temporary measurement technique in the event of an equipment failure or during extended maintenance activities until the fenceline air monitoring system is restored to normal operating conditions. However, as a substitute for the ORS-based approach, the refinery operators would have to deploy a network of traditional point monitors simultaneously at the fenceline of a facility. This would likely result in substantially increased sampling and analysis costs in order to achieve same level of temporal and spatial resolution and speciation of the target pollutants achieved with the ORS methods. In comparing the costs of an ORS based measurement approach with traditional point monitoring approaches for long-term fenceline measurements, an ORS-based approach is likely to be more cost-effective.

5.4. Meteorological Measurements

Exposures to air contaminants within an urban area can vary greatly due to proximity to emission sources; the magnitude and specific mix of emissions; structures and terrain influences; and meteorological conditions. Variability in wind speed and direction in particular, pose significant challenges for the analysis of data from air quality monitoring programs and exposure assessments that rely on the ability to determine upwind and downwind locations in relation to emissions sources at any time. Therefore, aAn understanding and assessment of the general meteorological patterns in and around each facility is a critical component in not only the design of the measurement systems but also and when interpreting the measurement results, including the transport and dispersion of air pollutants from the refineryfacility to the community. Openpath measurements can also be affected by atmospheric visibility. Therefore, visibility monitors should also be included in fenceline air monitoring installations. Therefore, the sub-paragraph (d)(2)(D) of Rule 1180 requires fenceline monitoring locations to continuously record wind speed and wind direction data.

The <u>Air Monitoring Plan FAMP</u> must provide information on siting considerations and equipment to be employed for real-time meteorological data collection at high time resolution (at minimum, matching the time resolution of the air <u>quality pollutant</u> monitors), in order to provide high quality data. -Wind sensor quality, siting, and quality assurance shall meet the specifications and guidelines that are typically required by air quality regulatory measurements and modeling purposes (for reference, see the U.S. EPA Quality Assurance Handbook for Air Pollution Measurement Systems, Volume IV: Meteorological Measurements⁶.

6.5. Quality Assurance/Quality Control (QA/QC)

The measurements from the fenceline air monitoring system shall reflect a commitment to quality data that is outlined in the air monitoring plan. Facilities must ensure that the data is high quality. The air monitoring plan FAMP shall address:

- -qQuality assurance, including training of personnel; development and maintenance of proper documentation [i.e., instrument manuals, Standard Operating Procedures (SOP), and a Quality Assurance Project Plan (QAPP)];
- FRoutine maintenance and calibration checks;
- ‡Technical audits;;
- <u>dD</u>ata verification and validation; and
- <u>dD</u>ata quality assessment.

A QAPP for each refinery facility fenceline monitoring project must be developed that outlines the QA/QC plan, following U.S._EPA guidelines. The QAPP provides a blueprint for conducting and documenting a study or program that produces quality results and must outline the specific

⁶ U.S. EPA, "Quality Assurance Handbook for Air Pollution Measurement Systems," 2008. [Online]. Available at https://www.epa.gov/sites/default/files/2021-04/documents/volume_iv_meteorological_measurements.pdf.

⁷ U.S. EPA, "Guidance for Quality Assurance Project Plans," December 2002. [Online]. Available at: https://www.epa.gov/sites/default/files/2015-06/documents/g5-final.pdf.

Rule 1180 and Rule 1180.1 Fenceline Air Monitoring Plan Guidelines

goals of the monitoring networks and instrumentation, the data quality that is required and how that relates to when data generated by the instrumentation is accepted, and how the data will be reviewed and managed by the refineries. The QAPP shouldshall provide clear definitions and procedures for QA/QC that are necessary to indicate why some data may be missing, suspect, or invalid. in the QA/QC plan for facilities to determine when data is missing, suspect, or invalid.

The critical functions to be addressed in the QAPP are summarized below. -These functions were based on U.S. EPA guidelines.:

- **Project bBackground and mManagement:** The QAPP should shall provide background information and define the problem(s) to be addressed and the general goals of the fenceline and community monitoring system, and describe including:
 - project organization Organization tree that provides all personnel working on the project;
 - qQuality objectives and acceptance criteria for measurement data;; and
 - Plans for documentation, record keeping, and data dissemination.
- **Technical Approach:** The QAPP shouldshall demonstrate that the appropriate approaches and methodologies are employed forperforming data measurements, and data handling, and quality control are selected and address the design and implementation of the measurement systems.
- Assessment/Oversight: The QAPP should offershall provide appropriate QA/QC steps for ensuring the effectiveness of the monitoring plan. It shall cover-covering experimental design; representativeness of the data; instrument operation and data acquisition; calibration check procedures, data quality indicators, independent systems and performance audits; and peer -review.
- **Data Validation and Usability:** The QAPP <u>shouldshall</u> describe what steps <u>willshall</u> be taken to ensure that the individual data elements conform to the criteria specified in the monitoring plans.

All monitoring data must be collected, managed, and archived in a standard electronic format <u>as approved by the Executive Officer</u> after necessary data processing and validation. Processing the data involves collecting the data, assuring its quality, storing the data in a standardized format, and interpreting the data for communication to the public. The most critical steps in this process include, <u>but are not limited to</u>:

- Automatically retrieving data from the fenceline monitors containing the measured levels of each air pollutant along with meteorological parameters data from the meteorological stations and data from visibility monitors;
- Validating data file completeness and integrity;
- Transferring file contents to a database;
- Flagging data that do not meet pre-defined quality control limits;

Rule 1180 and Rule 1180.1 Fenceline Air Monitoring Plan Guidelines

- Copying quality assured data and indices into a database for use by data display and dissemination program;
- Generating and recording logs to monitor system operation;
- Notifications Notifying the public when measured concentrations are above pre-defined concentrations limits the notification thresholds.

To ensure that the collected data meets the highest quality possible, each piece of monitoring equipment must be operated in strict accordance with an in-depth operating protocol. To achieve the appropriate level of detail and standardization, and to consequently ensure that the monitoring equipment provides high quality data, Standard Operating Procedures (SOPs) must be prepared for each specific measurement method. The SOPs should_shall_be informed by general operating instructions that are typically provided by the manufacturers of equipment, by operational experience and audits, and by general operational guidelines and performance specifications that are available for U.S. EPA and State approved methods. The SOPs should_shall address specific topics such as calibration procedures and quality control procedures; including (indicating standards and checks, acceptance criteria, and schedule); as well asand data reduction (indicating procedures; including validation procedures, reporting, and schedule).

Rule 1180 requires that the measurements from the fenceline monitoring system be available to the public on a real-time basis with Quality Assurance/Quality Control (QA/QC) measures implemented to provide confidence in the data collected. Rules 1180 and 1180.1 require that measurements from the fenceline monitoring system be available to the public in real-time, with implemented QA/QC measures to ensure confidence in the data. Publicly available quarterly measurement reports shouldshall reflect a higher level of data validation, including a manual review of the data by qualified personnel. The real-time and near-real-time disseminated measurement data should not be considered final, but it is important that the preliminary real-time measurement data distributed to the public be of an acceptable quality. Also, it is important that instrument failures downtimes or malfunctions are detected quickly, with automated screening where feasible, to prevent grossly invalid data from being presented to the public. This can be accomplished by utilizing built-in status flags on the instrument operational parameters and by providing real-time data screening for outliers, impossible values, stuck values, negative values, rates of change, excessive short-term noise, etc.

6. Independent Audit

South Coast AQMD staff has been working with each facility to assure appropriate instrumentation, standardization of data acquisition and reporting, and appropriate procedure implementation to produce high-quality data. However, there is a need to have an independent party conduct a systematic review of the entire fenceline air monitoring network and ensure that the collected facility data meets the stringent quality assurance criteria of QAPP.

Based on the results of a Request for Proposals (RFP), South Coast AQMD selected a qualified contractor to develop an auditing protocol and implement the first independent audit of all fenceline air monitoring systems subject to Rule 1180. Staff anticipates the audit methodology

Rule 1180 and Rule 1180.1 Fenceline Air Monitoring Plan Guidelines

will be developed in the second quarter of 2024, followed by audits initiated later in 2024. The audit protocol, or some portions of the protocol, developed through this process will also be used as the basis for conducting an independent audit for facilities subject to Rule 1180.1, and for periodic ongoing independent audits of facilities subject to Rule 1180 and 1180.1.

Rules 1180 and 1180.1 require recurring audits to ensure the systems provide accurate data. The independent audit shall be performed by a qualified independent party according to the independent audit protocol to identify any deficiencies in the fenceline air monitoring system and quality assurance procedures.

Audit reports shall be signed by the qualified independent party, submitted to the South Coast AQMD, and made available to the public via the web-based fenceline notification system by the facility within 90 days after the audit has been performed.--The qualified independent party shall certify under the penalty of law, based on information and belief formed after reasonable inquiry, that the statements and information in audit report and in all attachments and other materials are true, accurate, and complete.

7. Data Display and Dissemination

The primary goal of Rules 1180 and 1180.1 is to collect real-time emissions air pollutant data and share that data with the community, local responders, and industry, to the extent feasible and as quickly as possible, so that it can be used they can use the data to evaluate and adaptively manage the impacts of refineries' emissions on the community. Therefore, it is essential that the collected data must beis made available and displayed online in a relevant, useful, and understandable manner to the public in real-time or near-real-time and clearly identified as preliminary data. To provide context to this complex data set for the public, the designed website shall contain information regarding the species measured and the measurement techniques and corresponding MDLs, a discussion of levels of concern for each measured species, typical background levels, potential non-refinery sources that could contribute to measured concentrations, and definitions of data QC flags. This should be written with clarity and thoroughness and with links provided to additional sources of information. In addition, the FAMP and the data website should include details of how the public can report experiences and provide comments and feedback for improvement of the website and other data dissemination tools, and the monitoring activities in general.

The air monitoring data must be provided in a manner that the public can readily access and understand. Websites for all facilities shall be designed in a user-friendly format. In order to make the data provided as accessible as possible, the project websites should use data visualization tools to graphically depict information using maps and time series plots of measured pollutants and wind data. In order to provide context to this complex data set for the public, the designed website shall contain information regarding the species measured and the measurement techniques, discussion of levels of concern for each measured species, typical background levels, potential non-refinery sources that could contribute to measured concentrations, and definitions of data QC flags.

The facility owner or operator must maintain a web-based data display to display, store, and make, at a minimum, the following information publicly available:

a. Real-Time or Near-Real-Time Data

The real-time or near-real-time data must be submitted to SCAQMDmade publicly available on the facility's fenceline monitoring data display webpage, in a real-time or near-real-time manner, in an approved format. The refineryfacility owner or operators must also publish quarterly reports, root-specific cause analysis, and other information specified by Rules 1180 and 1180.1 subdivision (gh) written at a public-friendly level on the data dissemination website. The air monitoring plan-FAMP must include information and examples of how the quality—controlled data will be displayed and the steps taken to-provide context to the real-time measurements to the public. Also, the air monitoring plan-FAMP shall address means for providing automated, reliable, useful, and understandable information, including, the intent and any limitations of in the data collected and an explanation of how background concentrations and/or contributions from other sources may affect measured concentrations.

b. Historical Data

The facility owner or operators must make historical data publicly available on facility's fenceline monitoring data display webpage, including a graphical data display, with the ability to download electronic data that includes all historical measurements for the five most recent calendar years from each monitor for all air pollutants measured as one-hour averages, including time, date, and windspeed data. The data must be made available to the public in a timely and accessible manner that is easy to find on the website and can be understood by the general public. In addition, the facility owner or operators must make electronic real-near time and historical data available to the Executive Officer in an approved format.

bc. Quarterly Report

The <u>refinery facility owner or operators must provide make quarterly data reports publicly available on facility's fenceline monitoring data display webpage. The quarterly report should include:</u>

- <u>• after rigorous review of cCalibration data</u>; data processing calculations (such as conversion calculations of instrument signal to pollutant concentration),
- dData consistency;
- fField data sheets and logbooks;
- iInstrument performance checks,; and
- eEquipment maintenance documentation; and
- <u>eCalibration forms.</u>

All changes to the reported real-time data must be explained in quarterly reports. The major goals of the outreach program include:

- Developing multiple communication venues to ensure widespread access to environmental information and to appeal to the various communication preferences (e.g., text messages, email, website, etc.) among the end users;
- Promoting access to and awareness of the measurements and use of the real time air pollution data through an active outreach and education program;
- Developing contextual material to assist interpretation and understanding of the realtime data and its limitations;
- Designing an effective public outreach program (e.g., informational meetings, workshops, etc.) that informs the public about the health impacts associated with emissions levels detected by the fenceline air monitoring system and informs decision related to reducing community exposure;
- Identifying designated personnel to address SCAQMD's and public questions about monitoring equipment and readings.

The air monitoring data must be provided in a manner that the public can readily access and understand. Websites for all refineries should be designed in a user-friendly format. In order to make the data provided in this outreach as accessible as possible, the project websites should use data visualization tools to graphically depict information using maps and time series plots of measured pollutants and wind data. In order to provide context to this complex data set for the public, the designed website should contain information regarding the species measured and the measurement techniques, discussion of levels of concern for each measured species, typical background levels, potential non-refinery sources that could contribute to measured concentrations, and definition of data QC flags. This should be written at a public-friendly level with clarity and thoroughness and with links provided to additional sources of information. In addition, the air monitoring plan and the data website should include details of how the public can report experiences and provide comments and feedback for improvement of the website and other data dissemination tools, and the monitoring activities in general.

ed. RootSpecific Cause Analysis

When an air pollutant exceeds the notification threshold, Rules 1180 and 1180.1 require the facility owner or operator to conduct a root_specific cause analysis. -The root_specific cause analysis is the process of discovering the root_specific cause of the emissions_pollutant concentrations exceeding the thresholds. The rules provides specifications on the analysis, which primarily include:

- Timeline for:
 - o Initiating the analysis;
 - o Conducting corrective action, if applicable, and
 - o Making the root-specific cause analysis report available on the online platform;
- Key elements to include in the analysis; and
- Corrective action.

8. Notification System

The website shouldshall offer an opt-in notification system that is integrated with the data collected by the air monitoring network. The notification system shall automatically generates and issues notifications to subscribers when the concentration of anyeach of the pollutant levels exceeds the corresponding thresholds pursuant to the approved air monitoring planFAMP.

For text message notifications, the subscriber shall be able to opt-in to receive notifications via a short message service (SMS) or multimedia message service (MMS). A disclaimer must be provided, indicating that the subscriber may be subject to fees based on their phone service provider. The disclaimer must also indicate that messages may be delayed or not received based on their phone coverage. A mechanism to opt-out of the text message notifications is also required. The subscriber is responsible to opt-out of the text message notifications if they desire to do so.

a. Notification Thresholds

Resources that should inform the thresholds include In establishing health-standard based notification thresholds, South Coast AQMD reviewed the National Ambient Air Quality Standards (NAAQS), California Ambient Air Quality Standards (CAAQS), and the acute, chronic, or carcinogenic Reference Exposure Levels (RELs) as assessed by California Office of Environmental Hazard Assessment⁸ (OEHHA⁹). Except for six pollutants, air pollutants identified in Table 1 of Rules 1180 and 1180.1 have health standards available for establishing a health--standard-based notification threshold. The six air pollutants without health standards are total VOCs, ethylbenzene, black carbon, naphthalene, PAHs, and cadmium. Informational notification thresholds based on fenceline air monitoring data collected since the beginning of Rule 1180 fenceline air monitoring in 2020 have been established for total VOC. This notification threshold will indicate when air pollutant measurements are well above the levels typically detected at the fenceline. No informational notification thresholds have been established for ethylbenzene as its historical fenceline air monitoring data were mostly below the air monitoring systems' method detection limits. South Coast AQMD was not able to develop informational based thresholds for naphthalene, PAHs, and cadmium as there is no historical data available. Regarding Black Carbon, given its inclusion as part of the PM_{2.5} measurements with established notification thresholds based on health standards, the staff is not currently considering proposing an informationalbased notification threshold specifically for Black Carbon

The table below lists the health standard-based or informational-based notification threshold for each required—air pollutant. One-hour rolling average data are utilized to determine if the notification thresholds would be exceeded, except that eight-hour rolling averages are used for

⁸ OEHHA, "OEHHA Acute, 8-hour and Chronic Reference Exposure Level (REL) Summary," August 2020. [Online]. Available at: http://www.oehha.ca.gov/air/allrels.html

⁹-OEHHA, 2008; http://www.oehha.ca.gov/air/allrels.html

Rule 1180 and Rule 1180.1 Fenceline Air Monitoring Plan Guidelines

manganese and 24-hour rolling averages are used for PM_{2.5} and PM₁₀. South Coast AQMD will revise these thresholds and amend Rules 1180 and 1180.1 if the applicable standards and RELs are updated, or when sufficient historical data become available.

<u>Table 2 Air Pollutants and Notification Thresholds*</u>

<u>Air Pollutants</u>	Health Standard-Based Notification Threshold (ppb)	Information-Based Notification Threshold (ppb)
<u>Sulfur Dioxide</u>	<u>75</u>	<u>N/A</u>
Oxides of Nitrogen-Oxides	<u>100</u>	<u>N/A</u>
Particulate Matter	35 μg/m ³ (PM _{2.5}) and 50	
	μg/m³ (PM ₁₀) (24-hr)	
<u>Total VOCs</u>	<u>N/A</u>	<u>730</u>
(Non-Methane Hydrocarbons)		
<u>Formaldehyde</u>	<u>44</u>	<u>N/A</u>
<u>Acetaldehyde</u>	<u>260</u>	<u>N/A</u>
<u>Acrolein</u>	<u>1.1</u>	<u>N/A</u>
1,3 Butadiene	<u>297</u>	
<u>Naphthalene</u>	<u>N/A</u>	<u>N/A</u>
Polycyclic aromatic hydrocarbons	<u>N/A</u>	<u>N/A</u>
(PAHs)		
<u>Styrene</u>	<u>5,000</u>	<u>N/A</u>
<u>Benzene</u>	<u>8</u>	<u>N/A</u>
<u>Toluene</u>	<u>1,300</u>	<u>N/A</u>
<u>Ethylbenzene</u>	<u>N/A</u>	<u>N/A</u>
<u>Xylenes</u>	<u>5,000</u>	<u>N/A</u>
<u>Cadmium</u>	<u>N/A</u>	<u>N/A</u>
<u>Manganese</u>	<u>0.17 μg/m³ (8-hr)</u>	<u>N/A</u>
<u>Nickel</u>	<u>0.2 μg/m³</u>	<u>N/A</u>
<u>Hydrogen Sulfide</u>	<u>30</u>	<u>N/A</u>
Carbonyl Sulfide	<u>270</u>	<u>N/A</u>
Ammonia	<u>4,507</u>	<u>N/A</u>
Black Carbon	<u>N/A</u>	<u>N/A</u>
Hydrogen Cyanide	<u>309</u>	<u>N/A</u>
Hydrogen Fluoride	<u>289</u>	<u>N/A</u>

^{*}One-hour rolling average data are utilized to determine notification thresholds exceedances, except that eight-hour rolling averages are used for manganese and 24-hour rolling averages are used for PM_{2.5} and PM₁₀.

An REL is an airborne concentration level of a chemical at or below which no adverse health effects are anticipated for a specified exposure duration as developed by RELs are based on the most sensitive, relevant, adverse health effect reported in the medical and toxicological literature. RELs are designed to protect the most sensitive individuals in the population by the inclusion of margins of safety. Therefore, exceeding the REL does not automatically indicate an adverse health impact. The REL is not the threshold where population health effects would first be seen. However, levels of exposure above the REL levels may have an increasing but undefined probability of resulting in an adverse health impact, particularly in sensitive individuals (e.g., the very young, the elderly, pregnant women, and those with acute or chronic illnesses). OEHHA has developed acute RELs for assessing potential non-cancer health impacts for short-term, one-hour peak exposures to air pollutants including facility emissions., therefore For example, if the onehour average concentration of any of the measured pollutants exceed its corresponding acute REL, notifications should be sent out to the subscribers. By definition, an acute REL is an exposure that is not likely to cause adverse health effects in a human population, including sensitive subgroups, exposed to that concentration for the specified exposure duration on an intermittent basis. Chronic RELs are developed for assessing non-cancer impacts from long term exposure, at or below which no adverse health impacts are anticipated following long-term exposure. Longterm exposure for these purposes has been defined by U.S. EPA as at least 12 percent% of a lifetime, or about eight years for humans. However, for assessment and reporting programs, such as those required by AB 2588, 1-year emissions assessments are typically used for modeling ambient conditions in nearby communities for long term exposures. Therefore, chronic RELs must be compared to annual average concentrations of measured toxic pollutants and be reported in the periodic reports once one year of data is available.

b. Notification System Design

The notification system should shall be designed to provide information to the public, via email, text message, or other approved communication venues with, at minimum, the ability to be notified regarding: methods, with a mechanism for the public to opt-in or opt-out. Examples of methods for communicating the data to the public include the following:

- Website data displays;
- Mobile application;
- Automated email/fax/text notification system;
- Social media feeds;
- Public data displays in community locations; and
- Automated call-in phone system

At a minimum, the notification system shall notify the public of the following:

- (1) data availability and release of periodic reports. The maximum concentration of the air pollutant detected during the period of an exceedance;
- (2) exceedances of thresholds established in approved fenceline air monitoring plans The notification thresholds of the air pollutant;

Rule 1180 and Rule 1180.1 Fenceline Air Monitoring Plan Guidelines

- •—
- (3) monitoring system status
- Duration of the exceedance.

For each exceedance, an initial notification -shall be generated and issued within 15 minutes of the exceedance occurrence and a follow up notification is required within 15 minutes of the conclusion of the exceedance to inform the public the required information. The timely notifications will inform the public when certain pollutants exceed those concentration thresholds or may pose a potential health concern, allowing the public to consider further actions to protect their health. The notifications would also provide information to refinery facility owners or operators to so they can rapidly identify and mitigate reduce any previously undetected and/or accidental emissions. The notification system shall also send a notification if a fenceline notification was sent in error with an explanation as to the cause of the false fenceline notification. This can have a significant impact reduce on the reduction of refinery fugitive emissions.

Websites should not simply provide graphical information about current conditions. Air monitoring plans should include a plan for how residents can access historical data directly and in a user-friendly manner. The archived data should include data quality control flags, explain changes, and provide information to identify data that should be removed or was removed after QA/QC. The data must also be made available to SCAQMD in an approved format.

The air monitoring plan should also identify alternative methods of accessing without a computer for those members of the community who may not have internet access (e.g., automated phone systems for dial-in information, or public displays, hard copies of periodic reports in libraries or community centers, etc.). Based on the needs of the communities, providing information in other languages should be strongly considered.

Some examples of methods for communicating the data to the public include the following:

- Website data displays;
- Mobile application;
- Automated email/fax/text notification system;
- Social media feeds;
- Public data displays in community locations;
- Automated call-in phone system;
- Television and radio reports; and
- Published data summary reports.

As provided by state law, emergency response agencies such as local fire agencies, have the primary responsibility for scene management during an accidental release of emissions or other emergency incidents. The refinery operators must identify the primary local agency that provide emergency preparedness and response services for each refinery, and coordinate with the first

Rule 1180 and Rule 1180.1 Fenceline Air Monitoring Plan Guidelines

responders to integrate with and augment the existing public alert systems and communication mechanisms to provide the public with access to timely alerts and public safety information during refinery upsets and accidental releases of pollutants and not to conflict or duplicate the first response alert systems in case of an accidental release of emissions.

The California Air Resources Board (CARB) Monitoring and Laboratory Division and the California Air Pollution Control Officers Association (CAPCOA) have completed the first volume and a draft a second volume of the Refinery Emergency Air Monitoring Assessment Report. The Objective 1: Delineation of Existing Capabilities report, released in May 2015, provides a comprehensive inventory of emergency air monitoring assets and capabilities located in and around California's major oil refineries. The draft report for Objective 2: Evaluation of Air Monitoring Capabilities, Gaps, and Potential Enhancements became available in September 2017. Also in September 2017 OEHHA released a related draft report: Analysis of Refinery Chemical Emissions and Health Effects. These are available from the CARB Refinery Air Monitoring website.

Text message notification system

Refineries are required to offer options for interested parties to opt in or opt out of receiving text notifications when they exceed a notification threshold. Depending on the availability of smartphones at the end user's location, the type of messaging can vary. It could range from receiving simple text messages with up to 160 characters (commonly known as SMS) to receiving longer messages containing links to other websites (e.g., OEHHA Air Chemical Database website) to provide more information in the form of MMS. Therefore, the system shall allow subscribers to opt-in to receive text messages in the form of either SMS or MMS. Interested parties are responsible for re-opting in if their phone numbers change; this is not the responsibility of the notification-issuing facility. The text message notification system should, at a minimum, provide this information:

• For SMS notifications:

- Facility name, location, site, date, and time of the exceedance.
- Air pollutant name, concentration measured, and the notification threshold.

• For MMS notifications:

- o Include all of the information in the SMS notification.
- Add a link to the OEHHA Air Chemical Database website for the specific air pollutant detected above the threshold.
- Add a link to the facility's website that contains additional information about the event.
- <u>Include a disclaimer that text messages are handled by individual cell phone carriers,</u> which is outside the control of the facilities.

9. Other Regulatory Programs

The U.S. EPA adopted a rule in December 2015 (40 CFR §63.658) with fenceline monitoring provisions that require sampling for benzene at refinery property boundaries. Considering that open-path technologies are currently the best available and the most accurate method for

Rule 1180 and Rule 1180.1 Fenceline Air Monitoring Plan Guidelines

fenceline monitoring of benzene and other pollutants, SCAQMD will assist the refineries in seeking U.S. EPA approval for monitoring systems proposed as part of Rule 1180 through the refinery's fenceline air monitoring plan to also meet U.S. EPA requirements for monitoring of benzene.

11.9. Future Updates to Rules 1180 and 1180.1 Fenceline Air Monitoring Plan Guidelines

Revisions and updates to this guidance are expected and will be required as new instrumentation, methodologies and monitoring strategies are developed. -The resolution for the 20234 Rule 1180 amendment and Rule 1180.1 adoption included a commitment to technology assessment. Staff will assess real-time monitoring technologies for any air pollutant listed in Table 1 of the rules by January 1, 2029, and every five years thereafter, and report the results of the assessment to the South Coast AQMD Stationary Source Committee.

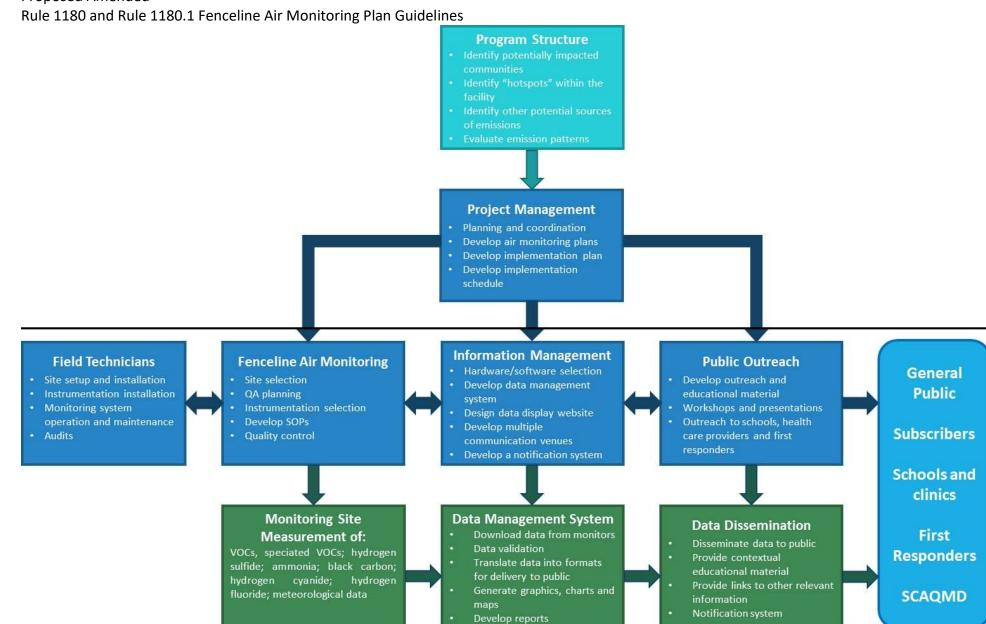


Figure 22 Overview of the Refinery Fenceline Air Monitoring Programs

Appendix A - FAMP Checklist

<u>Fencel</u>	ine Air Monitoring Coverage (or Spatial Coverage)
þ	Identify the facility's proximity to sensitive receptors affected by the facility operation and provide the information below.
	 Distance from facility to closest sensitive receptor(s)
	 Location of downwind and upwind communities
	 Significant sources of non-refinery emissions surrounding the facility (e.g. non-refinery industrial facilities)
	 Dispersion modeling†
þ	Describe historical facility emission patterns and pollutant hotspots based on the following:
	 On-site location of operations and processes within the facility's perimeter
	 On-site location of emissions sources -and level of emissions
	 Facility plot plans and topography
	 Dispersion modeling†
þ	Select sampling locations along the perimeter of the facility based on the information aboveAlso, provide the following:
	 Locations where equipment will be sited (e.g., GIS coordinates) and measurement pathways
	 Elevations of equipment and pathways
	 A description of how the monitoring system will provide adequate coverage, especially for all nearby downwind communities
<u>Fencel</u>	ine Air Monitoring Equipment Description
þ	Select fenceline air monitoring equipment that is capable of continuously measuring air pollutants in real-time and provide the following:
	 Specifications for the fenceline instruments (e.g., detection limits, time resolution, etc.)
	 Explanation of the operation and maintenance requirements for selected equipment
	 Justification to use alternative technologies

þ	Monitor for the pollutants listed in Table 1 of Rule 1180 or Rule 1180.1 and include the following:	
	 Pollutant detection limits for all instruments and the defining factors, such as paths measured for open path systems 	
	 Justification of any exclusion of chemical compounds listed in Table 1 of Rules 1180 and 1180.1 or measurement of a surrogate compound 	
Quality	<u>r Assurance</u>	
þ	<u>Develop a Quality Assurance Project Plan (QAPP) that describes the following:</u>	
	 Quality assurance procedures for data generated by the fenceline air monitoring system (e.g., procedures for assessment, verification and validation data) 	
	 Standard operating procedures (SOP) for all measurement equipment 	
	 Routine equipment and data audits 	
Data Presentation to the Public		
þ	Design a data display website that includes the following:	
	 Educational material that describes the objectives and capabilities of the fenceline air monitoring system 	
	 A description of all pollutants measured and measurement techniques 	
	 A description of background levels for all pollutants measured and provide context to levels measured at the fenceline 	
	 The most recently approved, or partially approved, FAMP and QAPP 	
	 Definition of each data quality flag 	
	 Report(s) generated from independent audit(s), including corrective action plan(s) or revised corrective action plan(s) if applicable 	
	 Root Specific cause analysis 	
	 Hyperlinks to relevant sources of information 	
	 A means for the public to provide comments and feedback; Procedures to respond 	
	 Real-time and at least five years of historic concentration data of all air pollutants measured on the fenceline air monitoring system including data quality flags, quarterly reports, audits, etc. 	

Rule 1180 and Rule 1180.1 Fenceline Air Monitoring Plan Guidelines

	 Real-time and at least five years of historic concentration wind speed and wind direction data
	 Quarterly data summary reports, including relationship to notification thresholds, data completeness, instrument issues, and quality control efforts
Notific	ation System
þ	Design a notification system for the public to voluntarily participate in that includes the following:
	 Notifications for activities that could affect the fenceline air monitoring system (e.g., planned maintenance activities or equipment downtime)
	 Notifications for the availability of periodic reports that inform the community about air quality
	 Triggers Notifications for exceedances in thresholds (e.g. Acute Reference Exposure Levels (RELs))
	 Communication methods for notifications, such as, automated emails, text messages, and other approved communication methods

[†] Dispersion modeling shall be conducted using U.S. EPA's Preferred and Recommended Air Quality
Dispersion Model (e.g., Health Risk Assessment)

Rule 1180 and Rule 1180.1 Fenceline Air Monitoring Plan Guidelines

Appendix B - Other Resources

Bay Area Air Quality Management District, 2016. –Air Monitoring Guidelines for Petroleum Refineries.

http://www.baaqmd.gov/~/media/files/planning-and-research/public-hearings/2016/9-14-and-12-15/042016-hearing/1215-amg-041416-pdf.pdf?la=en

Bay Area Air Quality Management District, 2016. -Regulation 12, Rule 15: -Petroleum Refining Emissions Tracking.

[http://www.baaqmd.gov/~/media/files/planning-and-research/rules-and-regs/reg-12/rg1215-pdf.pdf?la=en]

U.S. EPA, 2015. -AP-42: -Compilation of Air Pollutant Emission Factors, Volume I: Stationary Point and Area Sources, Chapter 5: -Petroleum Industry.

[https://www3.epa.gov/ttn/chief/ap42/ch05/index.html]

U.S. EPA, 2015. -40 CFR §63.658, Petroleum Refinery Sector Risk and Technology Review and New Source Performance Standards, Final Rule.

[https://www.gpo.gov/fdsys/pkg/FR-2015-12-01/pdf/2015-26486.pdf]

U.S. EPA Requirements for Quality Assurance Project Plans (EPA QA/R-5, EPA/240/B-01/003) [https://www.epa.gov/sites/production/files/2016-06/documents/r5-final 0.pdf]

U.S. EPA Guidance for the Data Quality Objectives Process (EPA QA/G-4, EPA/600/R-96/055) [https://archive.epa.gov/epawaste/hazard/web/pdf/epaqag4.pdf]

U.S. EPA Guidance on Technical Audits and Related Assessments for Environmental Data Operations (EPA QA/G-7, EPA/600R-99/080)

[https://www.epa.gov/sites/production/files/2015-07/documents/g7-final.pdf]

Network Design for State and Local Monitoring Stations (SLAMS), National Air Monitoring Stations (NAMS), and Photochemical Assessment Monitoring Stations (PAMS).

Code of Federal Regulations. Title 40, Part 58, Subpart E, Appendix D.

Quality Assurance Handbook for Air Pollution Measurement Systems, Volume II, Part 1 (EPA-454/R-98-004)

[https://goo.gl/HGCNrR]

Compendium of Methods for the Determination of Toxic Organic Compounds in Ambient Air (EPA/625/R-96/010b)

[https://www3.epa.gov/ttn/amtic/airtox.html]

Guidance for Preparing Standard Operating Procedures (SOPs) (EPA QA/G-6, EPA/240/B-01/004)

[https://www.epa.gov/sites/production/files/2015-06/documents/g6-final.pdf]

Proposed Amended
Rule 1180 and Rule 1180.1 Fenceline Air Monitoring Plan Guidelines

U.S._EPA Handbook: Optical Remote Sensing for Measurement and Monitoring of Emissions
Flux

[https://www3.epa.gov/ttnemc01/guidInd/gd-052.pdf]

Draft CARB/CAPCOA Refinery Air Monitoring Assessment Reports
[https://www.arb.ca.gov/fuels/carefinery/crseam/crseam.htm]

Draft OEHHA Report: Analysis of Refinery Chemical Emissions and Health Effects

[https://oehha.ca.gov/air/analysis-refinery-chemical-emissions-and-health-effects]

ATTACHMENT I

SOUTH COAST AIR QUALITY MANAGEMENT DISTRICT

Final Staff Report for:

Proposed Amended Rule 1180 – Fenceline and Community Air Monitoring for Petroleum Refineries and Related Facilities; and

Proposed Rule 1180.1 – Fenceline and Community Air Monitoring for Other Refineries

January 2024

Deputy Executive Officer

Planning, Rule Development and Implementation Sarah L. Rees, Ph.D.

Assistant Deputy Executive Officer

Planning, Rule Development and Implementation Michael Krause

Planning and Rules Manager

Planning, Rule Development and Implementation Heather Farr

Authors: Mojtaba Moghani, Ph.D.– Air Quality Specialist

Jennifer Vinh – Air Quality Specialist

Contributors: Olga Pikelnaya, Ph.D. – Rule 1180 Implementation Manager

Catalina Tsai, Ph.D. – Air Quality Specialist Yifan Yu, Ph.D. – Air Quality Specialist Farzaneh Khalaj, Ph.D. – Air Quality Specialist Xian-Liang (Tony) Tian, Ph.D. – Program Supervisor

Daniel Penoyer – Air Quality Specialist

Reviewed by: Yanrong Zhu – Program Supervisor

Kevin Ni – Acting Program Supervisor, CEQA Barbara Radlein – Planning and Rules Manager Daphne Hsu – Principal Deputy District Counsel

SOUTH COAST AIR QUALITY MANAGEMENT DISTRICT GOVERNING BOARD

Chair: VANESSA DELGADO

Senator (Ret.)

Senate Rules Committee Appointee

Vice Chair: MICHAEL A. CACCIOTTI

Council Member, South Pasadena

Cities of Los Angeles County/Eastern Region

MEMBERS:

ANDREW DO Supervisor, First District

County of Orange

CURT HAGMAN Supervisor, Fourth District County of San Bernardino

GIDEON KRACOV Governor's Appointee

PATRICIA LOCK DAWSON

Mayor, Riverside

Cities of Riverside County Representative

LARRY MCCALLON Mayor Pro Tem, Highland Cities of San Bernardino County

HOLLY J. MITCHELL Supervisor, Second District County of Los Angeles

VERONICA PADILLA-CAMPOS Speaker of the Assembly Appointee

V. MANUEL PEREZ Supervisor, Fourth District County of Riverside

NITHYA RAMAN Council Member, Fourth District City of Los Angeles Representative

CARLOS RODRIGUEZ Council Member, Yorba Linda Cities of Orange County

JOSÉ LUIS SOLACHE Mayor, Lynwood Cities of Los Angeles Counties/Western Region

EXECUTIVE OFFICER:

WAYNE NASTRI

TABLE OF CONTENTS

EXECUTIVE SUMMARY	ES-1
CHAPTER 1: BACKGROUND	1
INTRODUCTION	1-1
REGULATORY BACKGROUND	1-1
PUBLIC PROCESS	1-5
CHAPTER 2: FENCELINE AND COMMUNITY AIR MONITO	RING2-0
APPLICABILITY	2-1
TARGET COMPOUND LIST	2-11
FENCELINE AIR MONITORING TECHNOLOGIES	2-14
POTENTIAL FENCELINE MONITORING CONFIGURATIONS A' 31	T NEW FACILITIES 2-
COMMUNITY AIR MONITORING	2-36
CHAPTER 3: PROPOSED AMENDED RULE 1180	3-0
INTRODUCTION	3-1
PROPOSED AMENDED RULE 1180	3-1
CHAPTER 4: PROPOSED RULE 1180.1	4-0
INTRODUCTION	4-1
PROPOSED RULE 1180.1	4-2
CHAPTER 5: IMPACT ASSESSMENT	5-0
AFFECTED SOURCES	5-1
EMISSION IMPACTS	5-2
SOCIOECONOMIC IMPACT ASSESSMENT	5-2
CALIFORNIA ENVIRONMENTAL QUALITY ACT (CEQA)	5-2
DRAFT FINDINGS UNDER HEALTH AND SAFETY CODE	5-2
INCREMENTAL COST-EFFECTIVENESS	5-3
COMPARATIVE ANALYSIS	5-4
APPENDIX A RESPONSE TO COMMENTS	5-1
PUBLIC WORKSHOP COMMENTS	
COMMENT LETTER #1	7
COMMENT LETTER #2:	
COMMENT LETTER #3	23
COMMENT LETTER #4	2.7

Table of Contents

COMMENT LETTER #5	31
COMMENT LETTER #6	35
COMMENT LETTER #7	46
COMMENT LETTER #8	48
COMMENT LETTER #9	51
COMMENT LETTER #10	55

LIST OF TABLES

Table 1-1:Fenceline Air Monitoring Data Display Website Links
Table 1-2: Summary of Working Group Meetings and Public Workshops
Table 2-1: Potential Related Facilities that Were Initially Identified
Table 2-2: PAR 1180 Facilities
Table 2-3: PR 1180.1 Facilities
Table 2-4: Existing Rule 1180 vs. OEHHA Priority List of Air Pollutants2-13
Table 2-5: Real-Time Fenceline Air Monitoring Technologies Used by Rule 1180 Facilities. 2-16
Table 2-6: Number of Potential Total VOC Notifications for Selected Facilities2-24
Table 2-7: PM 2.5 and PM 10 24-Hour Standards
Table 2-8: Air Pollutants and Notification Thresholds
Table 2-9: Follow-up Notification Scenarios
Table 2-10: Follow-up Notification Thresholds
Table 2-11: AER Three-Year Average Emissions for PAR 1180 and PR 1180.1 Facilities 2-30
Table 2-12: FCCU and ESP in PAR 1180 and PR 1180.1 Facilities
Table 2-13: Number of Community Air Monitoring Stations Each Existing Facility Funds 2-38
Table 2-14: Proposed Community Monitoring Stations for Each New Facility to Fund 2-39
Table 3-1: Web-based Fenceline Data Display Requirements
Table 3-2: PAR 1180 Refinery-Related Community Air Monitoring System Itemized Costs . 3-19
Table 3-3: PAR 1180 Refinery-Related Community Air Monitoring System Fees 3-20
Table 3-4: PAR 1180 Related Community Air Monitoring System Fees for Related Facilities 3-21
Table 4-1: Summary of Differences Between PAR 1180 and PR 1180.1
Table 4-2: PAR 1180 Refinery-Related Community Air Monitoring System Itemized Costs 4-3
Table 4-3: PR 1180.1 Community Air Monitoring Fees
Table 5-1: PAR 1180 Affected Sources
Table 5-2: PR 1180.1 Affected Sources
Table 5-3: Comparison of PAR 1180 and PR 1180.1 with5-1
Table 5-4: Comparison of PAR 1180 and PR 1180.1 with SJV APCD Rule 4460 and BAAQMD Regulation 12 Rule 15

LIST OF FIGURES

Figure 2-1: Current Rule 1180 Facilities
Figure 2-2: Proposed Amended Rule 1180 Facilities with Adjacent Boundaries Map2-3
Figure 2-3: Air Products Wilmington Adjacent to Valero
Figure 2-4: Rancho LPG Holdings Adjacent to Phillips 66 Wilmington
Figure 2-5: Proposed Amended Rule 1180 Related Facilities in Wilmington/Carson Area After Evaluation
Figure 2-6: Alternative Feedstock Facility and Asphalt Plants Subject to PR 1180.12-10
Figure 2-7: Map of PR 1180.1 Facilities
Figure 2-8: Rule 1180 and OEHHA's Final Report Timeline
Figure 2-9: MATES V Program Monitoring Stations
Figure 2-10: NATTS Network Including Two South Coast AQMD Stations2-18
Figure 2-11: Naphthalene Measurements in Different MATES Studies2-19
Figure 2-12: XRF Technology
Figure 2-13: LTR dba World Oil Refining Facility
Figure 2-14: Related Facilities at Tesoro Refining and Marketing Company LLC2-33
Figure 2-15: Valero Asphalt Plant (Yellow Shading)
Figure 2-16: AltAir Paramount Facility
Figure 2-17: Kinder Morgan Liquids Terminals Facility
Figure 2-18: Existing Rule 1180 Community Air Monitoring Stations2-37
Figure 3-1: Plan Review Process Flowchart
Figure 3-2: Overview of Process for Notifications for Fenceline Air Monitoring System Downtime or Malfunction
Figure 3-3: PAR 1180 Independent Audit Schedule
Figure 3-4: Summary of Corrective Action Plan Development, Approval, and Post-Approval Actions
Figure 3-5: Specific Cause Analysis Process Flow

EXECUTIVE SUMMARY

Proposed Amended Rule 1180 – Fenceline and Community Air Monitoring for Petroleum Refineries and Related Facilities (PAR 1180) and Proposed Rule 1180.1 – Fenceline and Community Air Monitoring for Other Refineries (PR 1180.1) aim to enhance air quality monitoring and provide public access to information about pollutants in the vicinity of refineries.

Rule 1180 – Refinery Fenceline and Community Air Monitoring (Rule 1180) was adopted in December 2017 to require major petroleum refineries to conduct real-time fenceline air monitoring for specified air pollutants at or near the property boundaries. The rule also includes a fee schedule to fund refinery-related community air monitoring systems. –It was adopted to provide valuable information as quickly as possible about the potential presence of air contaminants, including some toxics, resulting from petroleum refinery operations to petroleum refineries, nearby communities, and South Coast AQMD staff. Rule 1180 applies to petroleum refineries permitted to process petroleum, as defined in the Standard Industrial Classification Manual as Industry No. 2911, with an exemption for petroleum refineries with a maximum capacity to process less than 40,000 barrels per day (bpd) of crude oil.

In 2020, Comite Progreso de Lamont and others filed a lawsuit in Fresno County Superior Court (Court) against San Joaquin Valley Air Pollution Control District (SJVAPCD) regarding its fenceline and community air monitoring rules. The Court ordered SJVAPCD to remove compliance exemptions for non-crude oil refining facilities and to remove the 40,000-bpd exemption. South Coast AQMD commenced rule development to amend Rule 1180 in November 2022 to address the 40,000-bpd exemption. On December 19, 2022, East Yard Communities for Environmental Justice filed a lawsuit against South Coast AQMD in Los Angeles Superior Court (Case No. 22STCP04398) claiming the air district has not fulfilled its duty to implement Health and Safety Code Section 42705.6 due to the exemption for refineries with a refining capacity less than 40,000 bpd from the fenceline and community air monitoring requirements. The parties stipulated to a settlement. South Coast AQMD agreed to develop a proposed or proposed amended rule that removes the exemption for petroleum refineries with a capacity of less than 40,000 barrels per day.

Staff proposes to amend Rule 1180 and adopt PR 1180.1 primarily to address the issues identified in the South Coast AQMD and SJVAPCD lawsuits. Seven petroleum refineries are currently subject to Rule 1180 and have been operating fenceline monitoring systems since the second quarter of 2020. PAR 1180 will broaden the applicability to include several facilities with operations related to petroleum refineries. PR 1180.1 will require three facilities, two asphalt refineries and one refinery that processes alternative feedstocks, to install fenceline monitoring systems and includes a fee schedule to cover South Coast AQMD's cost to design, develop, install, operate, and maintain refinery-related community air monitoring systems. In addition, PAR 1180 and PR 1180.1 will: 1) require additional air pollutants identified in the Office of Environmental Health Hazard Assessment report, "Analysis of Refinery Chemical Emissions and Health Effects," finalized in March 2019 (OEHHA report); 2) set notification thresholds for more air pollutants; 3) require root specific cause analysis and corrective actions when air pollutants are detected above notification thresholds; and 4) provide additional specifications on compliance schedule, webbased fenceline data display and notification program, independent audits, and quarterly reports. The public process for PAR 1180 and PR 1180.1 included five Working Group Meetings and a Public Workshop.

CHAPTER 1: BACKGROUND

INTRODUCTION
REGULATORY HISTORY
PUBLIC PROCESS

INTRODUCTION

The South Coast AQMD Governing Board adopted Rule 1180 in December 2017 to require real-time fenceline air monitoring for specified compounds at or near the property boundaries and to provide data as quickly as possible to the public. The rule also includes a fee schedule to fund refinery-related community air monitoring systems. Rule 1180 applies to petroleum refineries permitted to process petroleum, as defined in the Standard Industrial Classification Manual as Industry Number 2911, with an exemption for petroleum refineries with a maximum capacity to process less than 40,000 barrels per day of crude oil.

The following section provides a detailed background on state laws, Rule 1180, comparable rules by other air districts, and the lawsuits that triggered the rule development process for PAR 1180 and PR 1180.1.

REGULATORY BACKGROUND

In October 2017, California State Legislature passed Assembly Bill 1647 (Muratsuchi) (AB 1647) to add California Health and Safety Code Section 42705.6, which established mandates for fenceline air monitoring at petroleum refineries and air monitoring in nearby communities. Prior to or after the passage of AB 1647, several air districts adopted refinery fenceline and community air monitoring rules that align with the requirements of Health and Safety Code Section 42705.6.

Rule 1180

Rule 1180 was adopted by the South Coast AQMD Governing Board on December 1, 2017, and the rule applies to petroleum refineries that have a maximum capacity to process more than 40,000 bpd of crude oil.

In the South Coast AQMD, there are seven facilities that are currently subject to Rule 1180:

- Tesoro Carson (Tesoro Refining and Marketing Company, LLC), Carson, CA
- Tesoro Wilmington (Tesoro Refining and Marketing Company, LLC), Wilmington, CA
- Torrance (Torrance Refining Company); Torrance, CA
- Chevron (Chevron Products Co); El Segundo, CA
- Phillips 66 Company; Carson, CA
- Phillips 66 Company; Wilmington, CA
- Valero (Ultramar Inc.); Wilmington, CA

Rule 1180 requires that refinery owners and operators submit a written Fenceline Air Monitoring Plan (FAMP) for establishing and operating a fenceline air monitoring system. The "Refinery Fenceline Air Monitoring Plan Guidelines" (Guidelines) provided by the South Coast AQMD specifies criteria for developing an approvable FAMP and for FAMP evaluation. The Guidelines are referenced by facilities for the elements necessary to complete an air monitoring plan and by the Executive Officer for the evaluation of the air monitoring plans.

¹ In this amendment as The revised version of the Guidelines to be adopted are titled, "Rule 1180 and Rule 1180.1 Air Monitoring Plan Guidelines."

Rule 1180 also establishes a fee schedule, to be paid by the petroleum refineries, for the cost of designing, developing, installing, operating, and maintaining refinery-related community air monitoring systems. Staff prepared Rule 1180 Community Air Monitoring Plan² (CAMP) that outlines the South Coast AQMD's strategy and approach for conducting air monitoring in communities adjacent to the above-mentioned refineries, as part of Rule 1180 implementation.

In August 2018, all refineries submitted their draft FAMPs to South Coast AQMD. Staff identified deficiencies during the initial review and worked with each refinery individually to improve its plans. South Coast AQMD staff determined that the revised fenceline coverages are adequate to satisfy the requirements of Rule 1180; therefore, all refineries received partial approvals of the fenceline air monitoring portion of the FAMPs. As of December 15, 2023, all but one of the QAPPs have been approved. QAPP adjustments and modifications may be required based on the results of any audit and as the Rule 1180 program develops over time.

South Coast AQMD staff has been working with all refineries on all other elements of the fenceline monitoring plans, namely: back-up monitoring and maintenance, data presentation to the public, public notifications and notification thresholds, and a Quality Assurance Project Plan (QAPP). The revised FAMPs and QAPPs for all refineries can be found on the South Coast <u>AQMD</u> website³.

To comply with Rule 1180 and the Guidelines, the refineries established their data display webpages to provide real-time and historical air monitoring data, and notification systems that automatically generate and issue a notification when concentrations exceed the defined notification thresholds. All current Rule 1180 refineries have been providing data and notifications since the second quarter of 2020. The public have access to the data display websites and may subscribe for the notifications by using the links in the below.

_

South Coast AQMD, "Rule 1180 Community Air Plan," last modified April 2020, http://www.aqmd.gov/docs/defaultsource/fenceline_monitroing/r1180_draft_community_monitoring_plan_rev_2 04022020 final use updated1.pdf?sfvrsn=8.

South Coast AQMD, "Rule 1180 - Refinery Community and Fenceline Air Monitoring," http://www.aqmd.gov/home/rules-compliance/rules/support-documents/rule-1180-refinery-fenceline-monitoring-plans#:~:text=Rule%201180%20requires%20petroleum%20refineries,pollutants%20and%20toxic%20air%20con taminants.

Table 1-1:Fenceline Air Monitoring Data Display Website Links

Facility Name and Location	Fenceline Air Monitoring Data Display Website
Tesoro Carson (Tesoro Refining and Marketing Company, LLC)	
Tesoro Wilmington (Tesoro Refining and Marketing Company, LLC)	https://marathonlosangelesrefineryfencelinemonitoring.com/
Chevron, El Segundo (Chevron Products Co.)	https://www.elsegundo1180.com/
Phillips 66 Company Carson	
Phillips 66 Company Wilmington	https://p66losangeles1180.com/
Torrance (Torrance Refining Company)	https://torc.data.spectrumenvsoln.com/
Valero (Ultramar Inc.)	https://wilmingtonrefinerymonitoring.org/

Overall success of the Rule 1180 monitoring

Staff investigates every time an air pollutant is detected above the notification threshold and evaluates the concentration of the pollutant, the location of the exceedance, and meteorological conditions, e.g., wind speed and direction. In addition, staff conducts an inspection at the refinery. Inspections may include the use of handheld total volatile analyzers, Jerome meters, and an optical gas imaging camera. Rule 1180 notifications may indicate refinery events, with certain instances resulting in the issuance of Notice of Violations with citing rules including Rule 3002 – Requirements, Rule 463 – Organic Liquid Storage, and Rule 1178 – Further Reductions of VOC Emissions from Storage Tanks at Petroleum Facilities.

Data from Rule 1180 fenceline and community monitors have been used to locate sources of odors and resulted in early detection and mitigation of leaks. In October 2021, South Coast AQMD investigated odors from Dominguez Channel. Over 4,700 odor complaints were received from residents in Carson, Gardena, Long Beach, Redondo Beach, Torrance and Wilmington. A variety of technologies and strategies, including Rule 1180 monitors, were used to monitor the air in the impacted areas. Results showed elevated levels of hydrogen sulfide caused strong odors. Although refineries were initially considered as a possible source of the odor, data from the Rule 1180 monitors indicated refineries were not the main source of the elevated levels of hydrogen sulfide measured during the odor event. The Rule 1180 community and fenceline monitors, providing continuous real-time measurements of several air pollutants, were instrumental in distinguishing determining that refineries were not the primary contributors during the odor event. This underscores the pivotal role of these monitors in accurate source attribution and effective mitigation strategies for odor-related issues.

San Joaquin Valley Air Pollution Control District (SJVAPCD) Lawsuit

In December 2019, SJVAPCD adopted Rule 4460 – Petroleum Refinery Fence-line Air Monitoring and Rule 3200 – Petroleum Refinery Community Air Monitoring Fees which included an exemption for facilities with a refining capacity 40,000-bpd or less, mirroring South Coast AQMD's Rule 1180 exemption. In 2020, Comite Progreso de Lamont and others filed a lawsuit in Fresno County Superior Court against SJVAPCD's regulations citing the 40,000-bpd or less

exemption. The court ordered SJVAPCD to remove compliance exemptions for non-crude oil refining facilities and to remove the 40,000-bpd exemption. In October 2022, SJVAPCD amended the Rules 4460 and 3200 to: 1) require monitoring for the list of air pollutants recommended by OEHHA, unless a refinery can provide sufficient justification for not monitoring a specified pollutant; 2) remove the exemption for refineries not currently engaged in refining crude oil; and 3) remove the 40,000-bpd exemption.

South Coast AQMD Lawsuit

On December 19, 2022, East Yard Communities for Environmental Justice filed a lawsuit against South Coast AQMD in Los Angeles Superior Court (Case No. 22STCP04398) claiming the air district has not fulfilled its duty to implement Health and Safety Code Section 42705.6 due to the exemption for refineries with a refining capacity less than 40,000 bpd from the fenceline and community air monitoring requirements. East Yard Communities for Environmental Justice claimed that for at least three refineries with refining capacities less than 40,000 bpd, South Coast AQMD failed to:

- Require fenceline monitoring for each refinery,
- Install a community air monitoring system near each refinery,
- Prepare refinery fenceline and community air monitoring guidance documents, and
- Collect fees for community air monitoring systems from each refinery.

In April and May 2023, a settlement was signed and the order for dismissal was entered. South Coast AQMD agreed to propose a rule or propose an amended rule that removes the exemption for petroleum refineries with a capacity of less than 40,000 barrels per day and hold a Governing Board hearing by January 5, 2024, on whether to adopt such proposal. –Thus, PAR 1180 will remove the 40,000 bpd-exemption and PR 1180.1 will address the refineries previously exempted by Rule 1180 necessitating fenceline air monitoring, and related community monitoring requirements for those refineries.

Bay Area Air Quality Management District (BAAQMD) Fenceline Monitoring Rule

In April 2016, BAAQMD adopted Regulation 12, Rule 15 – Refining Emissions Tracking. In 2020 and 2021, two of the five petroleum refineries in BAAQMD's jurisdiction subject to this rule submitted permit applications to modify their facility operation to process alternative feedstocks with the intention of producing "renewable" products. On November 3, 2021, BAAQMD amended Regulation 12, Rule 15 to change the definition of "Petroleum Refinery" to "Refinery" and add alternative feedstock to the definition of "Refinery". The revised refinery definition is "Refinery: An establishment that is located on one or more contiguous or adjacent properties that processes any petroleum or alternative feedstock, to produce more usable products such as gasoline, diesel fuel, aviation fuel, lubricating oils, asphalt or petrochemical feedstocks, or any other similar product."

Senate Bill 674 (SB 674)

On February 16, 2023, Senator Lena Gonzalez (Long Beach), introduced SB 674 – The Refinery Air Pollution Transparency and Reduction Act. SB 674 would extend the requirements of AB 1647 (Muratsuchi, Chapter 589, Statutes of 2017) – Petroleum refineries: air monitoring systems by expanding the definition of refineries to include non-crude oil feedstock refineries and related facilities and requiring refineries to improve public notification processes, reporting, data accessibility, and to conduct third-party audits and rootspecific cause analyses of any threshold exceedances. Staff had aligned PAR 1180 and PR 1180.1 with SB 674 for most of its proposed

requirements and provided comments to Senator Gonzalez's SB 674 staff to align remaining requirements. On September 14, 2023, SB 674 was moved to the inactive file for this legislative session. –It can be moved off the inactive file and continue the legislative process in 2024. For these reasons, PAR 1180 and PR 1180.1 are no longer being developed in parallel with SB 674; however, staff has maintained many of the requirements from SB 674.

PAR 1180 and PR 1180.1

PAR 1180 and PR 1180.1 will address issues identified in the South Coast AQMD and SJVAPCD lawsuit. The rules will also update the air pollutants that require monitoring to reflect additional air pollutants identified in the Office of Environmental Health Hazard Assessment report "Analysis of Refinery Chemical Emissions and Health Effects" finalized in March 2019 (OEHHA report). The applicability provision of PAR 1180 will be expanded to include facilities with operations related to petroleum refineries located on contiguous or adjacent properties. PR 1180.1 will apply to facilities that are not subject to PAR 1180, including two asphalt refineries and one refinery that processes alternative feedstocks. PAR 1180 and PR 1180.1 will specify community air monitoring fees. In addition, both rules will:

- Set notification thresholds for several of the newly included air pollutants and several air pollutants with historical fenceline monitoring data;
- Require <u>root specific</u> cause analysis and corrective actions when air pollutants are detected above notification thresholds; and
- Provide additional specifications on compliance schedule, web-based fenceline data display and notification program, independent audits, and quarterly reports.

Lastly, PAR 1180 and PR 1180.1 will require facilities to submit a FAMP for establishing and operating the fenceline air monitoring system. -The Guidelines provide criteria for developing an approvable FAMP. -Amendments to the Guidelines are necessary to clarify they apply to both Rule 1180 and PR 1180.1 and reflect the proposed changes in PAR 1180.

PUBLIC PROCESS

PAR 1180 and PR 1180.1 were developed through a public process that included a series of working group meetings designed to provide the public and stakeholders an opportunity to discuss important details about the proposed rule and provide input to South Coast AQMD staff during the rule development process. The working group meetings were attended by a variety of stakeholders including representatives from industry, environmental groups, community groups, and public agency representatives. Table 1-2 summarizes the main topics discussed during five working group meetings, the public workshop, and the community public workshop.

Table 1-2: Summary of Working Group Meetings and Public Workshops

Meeting title	Date	Highlights
Working Group Meeting #1	January 25, 2023	 Rule background Regulatory history Overview of the applicability provision and target compound list

Meeting title	Date	Highlights
Working Group Meeting #2	April 19, 2023	 Continued proposed amendments on the applicability provision and target compound list Community air monitoring SB 674
Working Group Meeting #3	May 30, 2023	 Response to stakeholder comments PAH monitoring technology Quality Assurance/Quality Control (QA/QC) and monitoring system performance Pollutants without an established threshold Rule and guideline proposal updates
Working Group Meeting #4	July 11, 2023	 Response to stakeholder comments Establishing notification thresholds Information-based notification thresholds Health standard-based notification thresholds Exclusion criteria for metals Community monitoring QA/QC Proposed rule language
Public Workshop and Community Public Workshop	August 22, 2023 (10:00 a.m. and 6:00 p.m.)	 Release preliminary draft rule language Proposed revision to the Guidelines Key issues
Working Group Meeting #5	October 12, 2023 (1:00 p.m. and 6:00 p.m.)	 Release revised preliminary draft rule language Update on SB 674 Revisions to rule language Applicability Compliance schedules Fenceline and community notifications

Meeting title	Date	Highlights
		 Independent audits Root Specific cause analysis

CHAPTER 2: FENCELINE AND COMMUNITY AIR MONITORING

APPLICABILITY

TARGET COMPOUND LIST

POTENTIAL FENCELINE MONITORING CONFIGURATIONS AT NEW FACILITIES

COMMUNITY AIR MONITORING

APPLICABILITY

Standard Industrial Classification (SIC) code 2911

Rule 1180 applies to petroleum refineries defined in SIC 2911⁴ as establishments primarily engaged in producing gasoline, kerosene, distillate fuel oils, residual fuel oils, and lubricants, through fractionation or straight distillation of crude oil, redistillation of unfinished petroleum derivatives, cracking, or other processes.

PAR 1180 and PR 1180.1

In the settlement agreement to the 2022 lawsuit against South Coast AQMD agreed to remove the 40,000-bpd exemption in proposed rulemaking. Thus, all petroleum refineries identified under SIC 2911 will be subject to the proposed fenceline monitoring rules, including two asphalt refineries located within the South Coast AQMD. In addition, staff proposes to include facilities that refine alternative feedstocks, which would be similar to the requirements in comparable BAAQMD and SJVAPCD rules. Currently, this proposal would apply to one alternative feedstock refinery in the South Coast AQMD. Staff also proposes to include facilities with operations related to petroleum refineries (e.g., Hydrogen Production Plants, Sulfur Recovery Plants, and Terminals) located on contiguous or adjacent properties.

PAR 1180 will apply to the existing major petroleum refineries, including facilities with operations related to petroleum refineries located on contiguous or adjacent properties (related facilities). PR 1180.1 will apply to refineries that refine crude oil and/or alternative feedstocks that are not included in PAR 1180. PR 1180.1 is focused on smaller refineries previously exempted by Rule 1180. The existing petroleum refineries will remain subject to PAR 1180 and the same requirements, including the list of air pollutants to be monitored, will apply, even if they transition some or all of their operation to refining alternative feedstocks. PAR 1180 and PR 1180.1 applicability provision will be discussed in next sections with more details.

PAR 1180 Facilities

Currently seven facilities are subject to Rule 1180 requirements as shown in Figure 2-1. Note the figure only shows the approximate boundaries of the facilities.

⁴ NAICS Association, "SIC Industry: 2911 Petroleum Refining," https://www.naics.com/sic-industry description/?code=2911.



Figure 2-1: Current Rule 1180 Facilities

In addition, PAR 1180 will include several related facilities that have operations related to petroleum refineries and are located on properties contiguous or adjacent to a petroleum refinery. These related facilities are two hydrogen production plants, a sulfur recovery plant, and tank terminals.

Whether a facility is a related facility, and thus, subject to PAR 1180, depends in part on whether in the 2022 calendar year, they received more than 50 percent of their product input either directly or indirectly from, or provide more than 50 percent of their product output either directly or indirectly to, any of the Petroleum Refineries subject to this rule. Staff established the 2022 calendar year to make this determination, as that is the most current full calendar year of data the facilities could evaluate. Staff requested facilities to submit documentation, included a signed letter on company letterhead, if they claimed the facility's operations do not involve more than 50 percent of their input or output to petroleum refineries subject to PAR 1180. The more than 50 percent criteria were used because the intent of PAR 1180 is to measure air pollutant concentrations at the petroleum refineries fenceline, even if the air pollutant concentrations are occurring at a separate facility. Over time, some petroleum refineries have sold off parts of their operations. These facilities must exceed the 50 percent threshold to be subject to the rule. The intent of including "indirectly" in the definition is to capture instances where the origin of the input source is from a major petroleum refinery within the South Coast AQMD jurisdiction, or the main output destination is a major petroleum refinery within the South Coast AQMD jurisdiction but there is an intermediate facility that stores or receives the product. For instance, assume facility A receives product input from a terminal that holds products from one of the major petroleum refineries. The product received from the terminal would be included in the calculation of the petroleum refinery product input for facility A.

PAR 1180 will apply to related facilities adjacent or contiguous to petroleum refineries and require monitoring at and for those related facilities. Monitoring at and near these facilities allows regulators and the public to understand the air quality impact of refineries more fully. Contiguous properties mean they are either in physical contact or separated solely by a public roadway, or

other public right-of-way. U.S. EPA provides guidance on defining "contiguous" and determining⁵ what qualifies as a "public right of way," including adjacent properties separated by a railroad track.⁶ The railroad track is deemed comparable to a roadway; hence, it does not disrupt the continuity between the adjacent properties.

The following figure shows the boundaries of the major petroleum refineries in the Wilmington /Carson area and the adjacent facilities with related operations that staff initially considered in the assessment for the applicability. The table below shows the reported 2022 total emissions and storage capacities for those facilities.

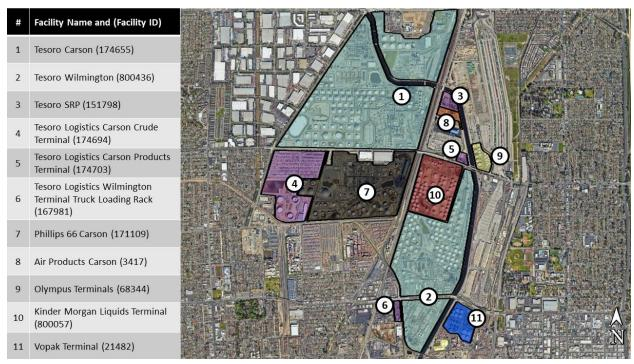


Figure 2-2: Proposed Amended Rule 1180 Facilities with Adjacent Boundaries Map

⁵ U.S. EPA, "Applicability of Title V Permitting Requirements to Gasoline Bulk Terminals Owned by Williams Energy Ventures, Inc.," May 19, 1999, https://www.epa.gov/sites/default/files/2015-07/documents/we1999.pdf.

⁶ U.S. EPA, Environmental Administrative Decisions: Decisions of the United States Environmental Protection Agency, 1995.

Table 2-1: Potential Related Facilities that Were Initially Identified (Listed by Its Reported 2022 Emissions in Ascending Order)

Facility ID	Facility Name	2022 Total Emissions (tpd)	Storage Capacity (barrels)
21482	Vopak Terminal	N/A	1,669,000
195925	Olympus Terminal	0.0005	1,289,000
158910	Rancho LPG Holdings	0.0006	305,714
174703	Tesoro Logistics Carson Product Terminal	0.0007	80,857
174694	Tesoro Logistics Carson Crude Terminal	0.0013	2,028,000
167981	Tesoro Logistics, Wilmington Terminal Truck Loading Rack	0.0016	24,200
3417	Air Products Carson	0.007	N/A
101656	Air Products Wilmington	0.009	N/A
800057	Kinder Morgan Liquids Terminals	0.022	4,821,678
151798	Tesoro Sulfur Recovery Plant (SRP)	0.06	N/A

Related facilities are identified in three categories: hydrogen plants, SRPs, and tank terminals. The primary emissions from tank terminals are VOCs, which are significantly lower than the VOC emissions from petroleum refineries. According to the 2022 emissions annual emissions reports, petroleum refineries reported 6,900 - 29,900 lbs (0.01 - 0.41 tons per day) VOC emissions and tank terminals contiguous or adjacent to the petroleum refineries reported 80 - 10,195 lbs (0.0001 - 0.014 tpd) of VOC emissions. Smaller tank terminals with total tank capacity less than 310,000 barrels reported even less emissions than other tank terminals with less than 500 lbs (0.0007 tpd) VOC emissions and less than 1,200 lbs (0.0016 tpd) total emissions in 2022.

PAR 1180 will exempt tank terminals with total tank capacity less than 310,000 barrels. These smaller tank terminals emit only two to seven percent of the VOC emissions of that of a petroleum refinery. In addition to the lower emissions, the smaller tank terminals are located adjacent to the petroleum refineries which already have fenceline monitoring systems in place. Many of the smaller terminals already have monitors on several sides of their fenceline, which may provide adequate coverage to detect any potential air pollutant emissions from the terminals. Furthermore, VOC emissions from tank terminals are controlled by other South Coast AQMD rules such as Rule 1178 – Further Reductions of VOC Emissions from Storage Tanks at Petroleum Facilities and Rule 463 – Organic Liquid Storage. These rules contain control measures including best available rim seal systems and covers or sleeves on all roof components that are gasketed, bolted, or equipped with wipers to reduce emissions from openings. Additionally, domes are required on

tanks storing high volatile material and enhanced leak detection technology is utilized to reduce fugitive emissions.

Related Facilities Under Common Ownership with Tesoro

Tesoro Refining and Marketing Company LLC (Tesoro) has two petroleum refineries, one located in Wilmington and the other in Carson, and four potential related facilities located on contiguous properties including Carson Crude Terminal, Carson Product Terminal, Tesoro Sulfur Recovery Plant (SRP), and Tesoro Logistics Wilmington Terminal. SRP reported the highest total emissions in 2022 among those Tesoro potential related facilities, and will be subject to PAR 1180. Carson Products Terminal, Carson Crude Terminal, and Wilmington Terminal Truck Loading Rack, reported similar total emissions in 2022 (516, 584, and 1,000 lbs, respectively). Carson Crude Terminal has the capacity to hold approximately two million barrels of crude and will be expanded with an additional six tanks in the future. Due to its capacity and potential for more air pollutant emissions, Carson Crude Terminal will be subject to PAR 1180. Carson Products Terminal and Wilmington Terminal Truck Loading Rack are much smaller in tank capacity (80,857 barrels and 24,200 barrels respectively) with a lower potential for air emissions; therefore, staff is not proposing to include them in PAR 1180. With the proposed low-emission-based capacity exemption of 310,000 barrels, Carson Products Terminal and Wilmington Terminal Truck Loading Rack will not be subject to PAR 1180.

Other Related Facilities

Figure 2-2 shows the following potentially related facilities adjacent to Tesoro Carson Refinery and Tesoro Wilmington Refinery: Air Products at Carson; Olympus Terminals; Vopak Terminal Los Angeles; and Kinder Morgan Liquids Terminal LLC. Figure 2-3 shows Air Products at Wilmington adjacent to Valero Refinery, and Figure 2-4 shows Rancho LPG Holdings contiguous to Phillips 66 Wilmington.

Both Air Product facilities supply the majority of their produced hydrogen to the local petroleum refineries. In the case of Air Products Wilmington, that hydrogen plant used to be owned by a refinery. The Air Product hydrogen plants will be subject to PAR 1180.

Kinder Morgan Liquids Terminal is a large tank terminal with a total of 63 tanks, whose operations involve both the local petroleum refineries and refineries outside the South Coast AQMD jurisdiction. There is a potential for this facility to have operations related to the local petroleum refineries at a level that exceeds 50 percent. Staff is assessing if Kinder Morgan Liquids Terminal will be subject to PAR 1180. Kinder Morgan Liquids Terminal was unable to substantiate that their terminal has operations related to the local refineries at a level that is below 50 percent before the January 5, 2024 hearing on amending Rule 1180. Local refineries provided estimates of their operations that suggest Kinder Morgan Liquids Terminal has operations related to the local petroleum refineries that exceed 50 percent. Assuming Rule 1180 is amended as proposed, after such amendment, Kinder Morgan Liquids Terminal can either provide documentation that definitively demonstrates they are not a related facility as defined in the rule, or they have 12 months to develop and submit a FAMP. If Kinder Morgan Liquids Terminal can demonstrate they are below the threshold and not subject to the rule, they would not be subject to the fees in Table 3 intended to partially fund a community air monitoring station. In that case, Monitoring and Analysis Division (MAD) staff would have to consider the funding that is available when designing and siting the new community air monitoring systems to ensure there is adequate coverage within the community to detect elevated air pollutant concentrations from the facilities.

Olympus Terminal and Vopak Terminal have both provided information documenting that their operations do not relate to the petroleum refineries at a level that exceeds 50 percent. In the case of Vopak Terminal, as of 2023, their operations have shifted entirely away from products manufactured at the local petroleum refiners to products shipped from overseas. Staff is not proposing to include those terminals in PAR 1180 as their operations are not largely related to the Rule 1180 petroleum refineries.

Rancho <u>LPG</u> Holdings stores liquid petroleum gas (LPG). The gas is obtained from multiple facilities, including the local petroleum refineries. The facility is a small facility with less than ten employees. They have two large tanks with capacities of 150,000 barrels each and four smaller tanks with a capacity of 60,000 gallons (5,714 barrels) each. The capacity of the tanks at this facility are smaller than tank capacities at the petroleum refineries. For example, each tank at the Carson Crude Terminal holds over 400,000 barrels of crude oil. Staff is not proposing to include Rancho Holdings in PAR 1180; that facility will be exempted under the low-emission-based capacity exemption of 310,000 barrels.



Figure 2-3: Air Products Wilmington Adjacent to Valero



Figure 2-4: Rancho LPG Holdings Adjacent to Phillips 66 Wilmington.

Based on staff's assessment, PAR 1180 will apply to the facilities listed in Table 2-2. The facilities subject to PAR 1180 in the Wilmington and Carson area are shown in <u>Figure 2-5Figure 2-5</u>.

Table 2-2: PAR 1180 Facilities

Facility ID	Facility Name	Location	Type of Facility	
Major Petroleum Refineries				
174655	Tesoro Carson (Tesoro Refining & Marketing Co, LLC)	Carson	Petroleum Refinery	
800436	Tesoro Wilmington (Tesoro Refining & Marketing Co, LLC)	Wilmington	Petroleum Refinery	
171109	Phillips 66 Carson (Phillips 66 Company/Los Angeles Refinery)	Carson	Petroleum Refinery	
171107	Phillips 66 Wilmington (Phillips 66 Company/LA Refinery Wilmington Pl)	Wilmington	Petroleum Refinery	
800030	Chevron, (Chevron Products Co.)	El Segundo	Petroleum Refinery	
181667	Torrance (Torrance Refining Company LLC)	Torrance	Petroleum Refinery	
800026	Valero (Ultramar Inc.)	Wilmington	Petroleum Refinery	
Related Facilities				
174694	Tesoro Logistics, Carson Crude Terminal	Carson	Tank Terminal	
800057	Kinder Morgan Liquids Terminal LLC	Carson	Tank Terminal	
3417	Air Products Carson (Air Products and Chemicals)	Carson	Hydrogen Plant	
101656	Air Products Wilmington (Air Products and Chemicals)	Wilmington	Hydrogen Plant	
151798	Tesoro SRP (Tesoro Refining & Marketing Co, LLC)	Carson	Sulfur Recovery Plant	

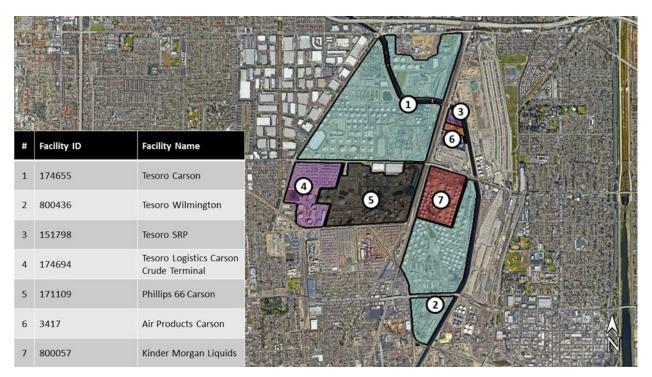


Figure 2-5: Proposed Amended Rule 1180 <u>Related</u> Facilities in Wilmington/Carson Area After Evaluation

PR 1180.1 Facilities

PR 1180.1 was developed to require fenceline monitoring at refineries that are not subject to PAR 1180. -PR 1180.1 would apply to smaller refineries that were previously exempt from Rule 1180 (i.e., refineries with a refining capacity of 40,000 bpd or less) and refineries that process non-crude oil, alternative feedstocks.

In the South Coast AQMD, AltAir Paramount is currently the only facility processing alternative feedstocks that will be subject to PR 1180.1. Any new refinery permitted to process alternative feedstocks, regardless of its throughput capacity, would be subject to PR 1180.1, existing PAR 1180 facilities would continue to comply with Rule 1180 even if they transition to alternative feedstocks at a partial or full capacity.

Two smaller petroleum refineries that produce asphalt from crude oil in the South Coast AQMD and are classified under SIC 2911 will be subject to PR 1180.1. These two facilities are currently exempted from Rule 1180 as their maximum process capacities are less than 40,000 bpd.

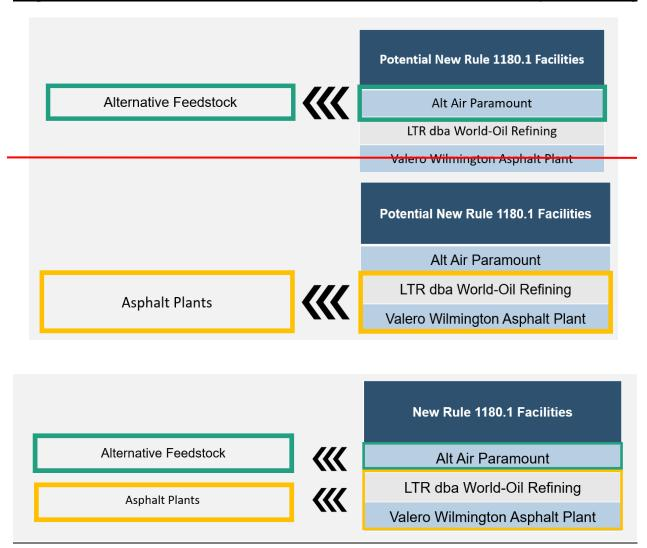


Figure 2-6: Alternative Feedstock Facility and Asphalt Plants Subject to PR 1180.1

Staff initially (in WGM#1) believed that World Oil Recycling (DeMenno-Kerdoon) (Facility ID 800037) would be subject to PR 1180.1. Staff later (in WGM#2) determined World Oil Recycling would not be subject to PR 1180.1 because: 1) the facility is not identified under SIC 2911; 2) establishments primarily re-refining used lubricating oils are classified under SIC 2992; and 3) AB 1647 fenceline monitoring requirements do not apply to SIC 2992 establishments.

Table 2-3 summarizes the facilities that would be subject to PR 1180.1 at the time of the rule adoption.

Facility ID	Facility Name	Location	Туре
800393	Valero Wilmington Asphalt Plant	Wilmington	Asphalt Plant
800080	LTR dba World Oil Refining	South Gate	Asphalt Plant
187165	AltAir Paramount LLC	Paramount	Alternative Feedstock

Table 2-3: PR 1180.1 Facilities

The following map shows the locations of the PR 1180.1 facilities.

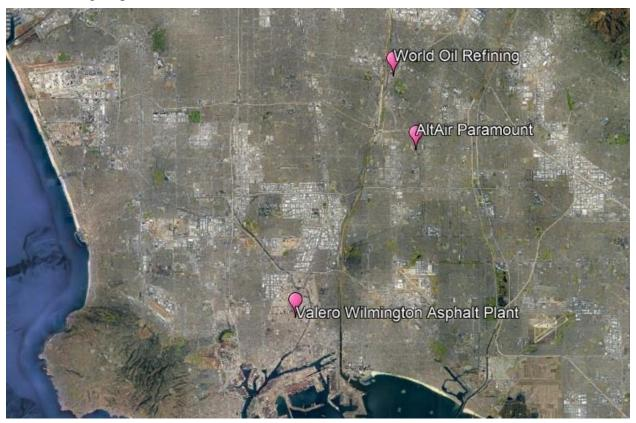


Figure 2-7: Map of PR 1180.1 Facilities

TARGET COMPOUND LIST

Rule 1180 target compound list was based on the Office of Environmental Health Hazard Assessment (OEHHA) report "Analysis of Refinery Chemical Emissions and Health Effects." At the <u>time of the Rule 1180</u> adoption on December 1, 2017, only the September 2017 draft OEHHA report was available. Based on the September 2017 draft report, current Rule 1180 requires 18 pollutants to be addressed by a refinery fenceline air monitoring plan. In March 2019, OEHHA

finalized the report and updated the compound list⁷. Figure <u>2-8</u> below presents the timeline of <u>PR</u> the original Rule 1180 development and OEHHA Final Report (Analysis of Refinery Chemical Emissions and Health Effects).



Figure 2-8: Rule 1180 and OEHHA's Final Report Timeline

In the OEHHA Final Report, 188 chemicals are identified as emitted from California refineries and 18 air pollutants are listed as the top candidates for air monitoring based on their toxicity level, average levels of emissions from refineries statewide, and involvement in multiple refinery processes and incidences (hereafter the updated list will be called "OEHHA priority list"). Out of the 18 air pollutants identified in the OEHHA priority list, eight air pollutants are not addressed in Rule 1180: Particulate Matter (PM), Naphthalene, Polycyclic Aromatic Hydrocarbons (PAHs), diethanolamine, sulfuric acid, nickel, manganese, and cadmium. The table below provides a comparison for the compares chemicals included in Rule 1180 versus the OEHHA priority list, air pollutants highlighted in red are not currently required to be monitored by Rule 1180:

OEHHA, "Analysis of Refinery Emissions and Health Effects," March 2019, https://oehha.ca.gov/media/downloads/faqs/refinerychemicalsreport032019.pdf.

Table 2-4: Existing Rule 1180 vs. OEHHA Priority List of Air Pollutants

	2019 OEHHA <u>Priority</u> list of Air Pollutants Included in Rule 1180?
Acetaldehyde	Y
Acrolein	<u> </u>
Ammonia	Y
Benzene	Y
Black Carbon	<u>¥N/A</u>
1,3-butadiene	Y
Cadmium	N
Carbonyl Sulfide	<u>¥N/A</u>
Diethanolamine	N
Ethylbenzene	Y
Formaldehyde	Y
Hydrogen Cyanide	<u>¥N/A</u>
Hydrogen Fluoride	Y
Hydrogen Sulfide	Y
Manganese	N
Naphthalene	N
Nickel	N
Nitrogen Oxide	Y
Polycyclic aromatic hydrocarbons (PAH)	N
Particulate Matter	N (Only BC is currently measured)
Styrene	<u>¥N/A</u>
Sulfur Dioxide	Y
Sulfuric Acid	N
Toluene	Y
Total VOCs (Non-Methane Hydrocarbons)	<u>¥N/A</u>
Xylenes	¥ <u>N/A</u>

^{*} Not listed in the 2019 OEHHA priority list, but included in the existing Rule 1180

Staff is proposing to update the existing air pollutants list for PAR 1180 and PR 1180.1 based on the OEHHA 2019 report. However, PAR 1180 and PR 1180.1 will not require the monitoring of certain air pollutants if it is not feasible based on existing technology. There are technical challenges for real-time, continuous monitoring for some air pollutants, such as PAHs, which will be discussed in the Fenceline Air Monitoring Technologies section. In addition, staff is proposing criteria for the potential exclusion of an air pollutant from monitoring requirements; for example, when the chemical is not emitted from the process and/or cannot be measured during normal operation or equipment breakdowns.

FENCELINE AIR MONITORING TECHNOLOGIES

Use of Point and Open Path Monitors

A petroleum refinery fenceline air monitoring system is a combination of equipment that measures and records air pollutant concentrations at or near the property boundary of a petroleum refinery. Conventional air monitoring approaches rely on point monitors that are limited to, which providing provide information about concentrations at single point, thereby, increasing the chances of missing emissions hotspots or plumes. Given the potential challenges of spatial data that is provided by point monitors it is necessary to employ additional technologies that contribute to a more comprehensive understanding of emissions from sizable facilities such as petroleum refineries.

Open-path technology is a well-established method to measure path-integrated trace gas absorptions and concentrations in the open atmosphere making it ideal for long-term fenceline air monitoring of air pollutant concentrations from refineries or other facilities that extend across a large area. Open-path technology is a type of Optical Remote Sensing (ORS) that measures air concentrations along an open-path, significantly improving spatial coverage. ORS instruments use a light signal to continuously detect and measure concentrations of air pollutants along the distance covered by the light signal in real-time. As a result, open-path technologies can provide greater spatial resolution compared to conventional air monitoring techniques; for example, narrow pollutant plumes can be detected by an open-path fenceline air monitoring system, which might otherwise be missed by point monitors. The light source emits light towards a detector either at the opposite end of the light path (bi-static configuration) or co-located with the light source (mono-static configuration) if the light is reflected by a reflector, providing path-averaged concentrations of multiple pollutants, simultaneously. Although the open-path ORS techniques have been used for over 20 years and are well-established, they are constantly improving and gaining use for monitoring sizable facilities that are not conducive to traditional point source testing methods. Improvements often include changes to technologies that improve detection limits, or the type of air pollutants detected.

Another advantage of open-path measurements is the capability of monitoring pollutant concentrations from point source and fugitive emissions at or near the property boundary of a petroleum refinery operation. Fugitive emissions can occur from gaseous or vapor leaks in pressurized process equipment (e.g., valves, pipe connections, mechanical seals, or related equipment) and from other accidental releases. -Fugitive emissions can also emanate from storage tanks used to store crude oil, intermediates generated during the refining processes, and product streams. These emissions are best identified using open-path systems given the numerous potential sources, their distribution over large areas and the challenges with immediate detection and repair of the equipment that is the source of emissions.

The U.S. EPA has published a comprehensive assessment of various open-path ORS technologies, outlining the advantages and limitations of each measurement method⁸. South Coast AQMD also conducted a comprehensive technology demonstration study to evaluate several ORS technologies for various applications, including fenceline air monitoring⁹. Based on the advantages that open-

⁸ U.S. EPA, "EPA Handbook: Optical Remote Sensing for Measurement and Monitoring of Emissions Flux," December 2011, available at https://www3.epa.gov/ttnemc01/guidlnd/gd-052.pdf.

South Coast AQMD, "SCAQMD Optical Remote Sensing Program,", 2015, available at http://www.aqmd.gov/ors-study.

path technologies provide over conventional air monitoring techniques, staff recommends the use of open-path technology for implementing a fenceline air monitoring system required by PAR 1180 and PR 1180.1. For open path monitoring systems, if the fenceline does not provide a clear path that is at least 500 meters long, it may pose an infeasible condition for optimal open path measurements. In this case, the facility may request approval to install point sensors instead of open path monitoring systems.

In accordance with the Guidelines, a refinery owner or operator has the option to use other air monitoring techniques and/or technologies depending on the pollutant(s) that are monitored. Alternative or emerging monitoring technologies may be acceptable only to cover areas along the perimeter of a refinery that are not suited for other monitors such as open-path technologies or traditional point monitors. The refinery operator or owner must demonstrate the proposed alternative air monitoring technology(ies) will meet the requirements of PAR 1180 and PR 1180.1 and provide adequate sensitivity and adequate temporal and spatial coverage for the air pollutants being monitored.

Technologies Currently Used for Rule 1180 Monitoring

Rule 1180 refineries utilize open-path instruments and point monitors for real-time fenceline air monitoring. Open-path instruments transmit light energy across a long open path and the absorption of light relates to the average concentration of gases of interest along the path according to the Beer-Lambert absorption law. Measurement methods include Fourier-transform infrared spectroscopy (FTIR) and Ultra-Violet Differential Optical Adsorption Spectrometer (UV-DOAS). Point monitors are used to measure black carbon and hydrogen sulfide; black carbon is detected by an aethalometer that measures the attenuation of a beam of light transmitted through a filter, while the filter is continuously collecting an aerosol sample; and for hydrogen sulfide, cavity ringdown spectroscopy (CRDS), UV fluorescence, or reaction-based detectors may be used. Table 2-5 shows the existing technologies used by refineries to comply with Rule 1180.

Table 2-5: Real-Time Fenceline Air Monitoring Technologies Used by Rule 1180 Facilities

Existing Rule 1180 Air pollutants	Monitoring Technology
Acetaldehyde	Open-path FTIR
Acrolein	Open-path FTIR
Ammonia	Open-path FTIR
Benzene	Open-path FTIR, Open-path UV <u>-</u> DAOS ¹
Black Carbon	Aethalometer
1,3-butadiene	Open-path FTIR
Carbonyl Sulfide	Open-path FTIR
Ethylbenzene	Open-path FTIR, Open-path UV- DOAS ¹
Formaldehyde	Open-path FTIR
Hydrogen Cyanide	Open-path FTIR
Hydrogen Fluoride	Open-path FTIR
Hydrogen Sulfide	CRDS, UV Fluorescence, or reaction-based detector
Nitrogen Oxide	Open-path FTIR
Styrene	Open-path FTIR
Sulfur Dioxide	Open-path FTIR, Open-path UV- DOAS ¹
Toluene	Open-path FTIR, Open-path UV- DOAS ¹
Total VOCs	Open-path FTIR
Xylenes	Open-path FTIR, Open-path UV- DOAS ¹

¹ For these compounds, some facilities use open-path FTIR monitoring, which has poorer detection capabilities, for back-up monitoring when open-path UV-DOAS instruments are not working

PAH monitoring

PAHs consist of up to 24 hydrocarbons; mainly formed from incomplete combustion of fossil fuels. Based on the OEHHA 2019 report on refinery chemical emissions and health effects, PAH emissions from refineries are relatively small and the emissions result from routine and non-routine refinery operations. PAHs are not in the top ten routine and non-routine chemical pollutants emitted by California refineries. Based on staff's research, naphthalene is the only PAH that can

be reliably measured using real-time monitoring technologies at this time, namely open-path UV-DOAS.

South Coast AQMD monitors PAH for the Multiple Air Toxics Exposure Study (MATES) and National Air Toxics Trends Stations (NATTS) programs; however, those measurements rely on time-integrated samples collected on a certain schedule (e.g., once every six days), and cannot be conducted using real-time monitoring technologies. PAHs are measured according to EPA Compendium Method TO-13A. Ambient air is drawn through a Poly-Urethane Foam (PUF) sampler over a 24-hour sampling period. Considerable sampler preparation is required prior to sampling, then PAHs are extracted from the PUF sampler and samples are analyzed by gas chromatography—mass spectrometry (GC/MS) in the laboratory. Sample results are usually obtained within 2-3 weeks after sample collection.

MATES

South Coast AQMD has conducted five MATES campaigns. The last MATES campaign (MATES V) in 2018 and 2019 took measurements at ten fixed monitoring sites, and PAHs were measured at the Central LA and Rubidoux stations. Prior MATES studies also measured PAHs at other stations. For example, MATES IV measured PAH at the Long Beach station, which is closer to refinery operations. MATES are designed to provide update to our inventory of toxic air contaminants for modeling localized risks. The studies use advanced monitoring technologies, and technologies providing near real-time data. Staff engages with the local communities, particularly those near refineries.



Figure 2-9: MATES V Program Monitoring Stations

NATTS program

The goal of the federal NATTS program is to develop long-term air toxics monitoring data of consistent quality. NATTS network was initiated in 2003 and the current network configuration has 26 sites across the United States. There are typically over 100 pollutants monitored at each NATTS station, although only 19 of those are required by the NATTS program. South Coast AQMD monitors PAHs at two monitoring locations, Central Los Angeles, and Rubidoux, using the data for both NATTS and MATES programs.

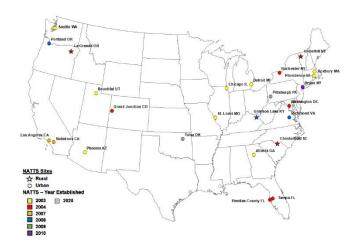


Figure 2-10: NATTS Network Including Two South Coast AQMD Stations

Figure 2-11 shows measurements of naphthalene, which is a PAH. Complete measurements can be found in the MATES V Final Report. OEHHA data and South Coast AQMD data shows naphthalene is the most emitted PAH. As shown in the graph, the PAH concentrations have declined compared to previous MATES studies (as shown in the graph, measurements were taken only at Central L.A, Long Beach, Rubidoux, and West Long Beach during different MATES studies). During the MATES IV campaign, the Long Beach station, which is closest to refineries, was added to measure PAHs and measured PAH concentrations were similar to the <u>concentrations</u> measured by other two stations.

¹⁰ South Coast AQMD, "Multiple Air Toxics Exposure Study in the South Coast AQMD," August 2021, http://www.aqmd.gov/docs/default-source/planning/mates-v/mates-v-final-report-9-24-21.pdf.

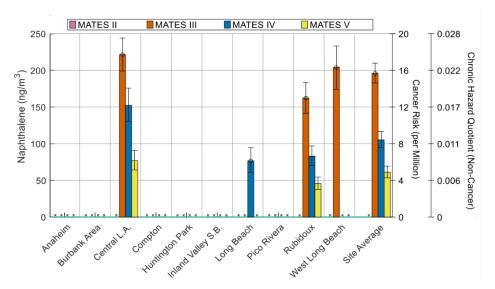


Figure 2-11: Naphthalene Measurements in Different MATES Studies (Error bars denote the 95% confidence interval)

In summary, there is no real-time air monitoring technology currently available to measure the sum of the concentrations of PAHs. PAHs measurements by MATES and NATTS programs take considerable amount of time for sample preparation and lab testing. The measurements indicate that naphthalene is the most emitted PAH and the PAHs concentrations have declined over the years. Naphthalene is the only PAH that can be monitored in real-time and current open-path systems installed at the refinery fenceline can reliably detect and report naphthalene in real-time.

Staff will continue to monitor and assess the development of real-time air monitoring technologies for PAHs and report the results of the assessment to the Stationary Source Committee every five calendar years. If at any point staff determines real-time air monitoring is feasible, the facilities would be required to revise their FAMPs and QAPPs and start monitoring for PAHs according to the timeline specified by PAR 1180 and PR 1180.1. Staff will report to the Stationary Source Committee when PAHs real-time monitoring is deemed feasible and provide guidance on the installation, operation, and maintenance of the real-time monitoring system before the Executive Officer notifies the facility in writing to revise the FAMP to include real-time fenceline monitoring. The Stationary Source Committee will provide an opportunity for the public, the regulated facilities, and other experts in air monitoring technologies to provide comments on the proposed technology.

Metal Monitoring

X-Ray Fluorescence (XRF) technology for metal monitoring

Cadmium, manganese, and nickel are identified in the OEHHA 2019 report as candidates for air monitoring. Their toxicity-weighted emissions scores are among the highest of emissions from refineries. Exposure and bioaccumulation of metals have been shown to lead to numerous health

_

¹¹ Error bars denote the 95% confidence interval.

problems. Those metals are associated with many refinery process units. However, a Fluid Catalytic Cracking Unit (FCCU) is the only unit capable of emitting high concentrations of metals as part of spent catalyst. A speciated metals analyzer is commonly utilized for real-time monitoring of multiple metals in air samples, including cadmium, manganese, and nickel.

XRF technology can be used to detect particulate metals. As shown in the figure below, in the XRF chamber, the X-ray tube emits high energy X-rays that bombard the filter tape deposit. The metal atoms in the tape deposit are excited by the incoming radiation and emit X-rays with energies characteristic of the elements present in the sample. These sample X-rays are detected, and the resulting pulses are processed by a digital pulse processing unit. The digital pulse processor relays the counts/channel/second to a software package located on the computer. Each spectrum, plotted as intensity versus energy, is interpreted by the software's least-squares fitting package to determine the metals contributing to the spectral peak intensities of the sample deposit. This spectral deconvolution process uses multiple reference spectra stored in an electronic reference spectra library to fit the unknown spectrum.

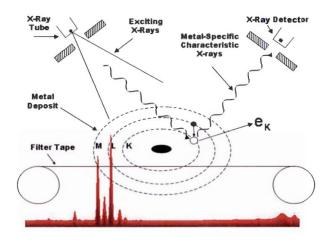


Figure 2-12: XRF Technology

Modern, high time resolution multi-metals monitoring of ambient air can achieve detection limits almost as low as traditional laboratory methods. A manufacturer's specification for a specific model of a real-time multi-metal detector indicates the following method detection limits for the air pollutants being considered for inclusion in Rule 1180: manganese 1.2 ng/m3, nickel 0.78 ng/m3, and cadmium 21 ng/m3 for 15--minutes measurements¹². Sampling rates are near real-time, as frequent as once every five minutes; however, detection limits might be lower for a longer sampling time. The real-time technologies can include daily calibration drift checks. Sampling and analysis methodologies for the technology are available and some technologies have been validated by the U.S. EPA Environmental Technology Verification (ETV) program, including the Cooper Environmental Services, LLC Xact 625 Particulate Metals Monitor¹³, which was tested and certified in 2012. The ETV program works to further environmental protection by accelerating

SailBri Cooper, Inc, "Xact® 625i Ambient Continuous Multi-Metals Monitor," https://sci-monitoring.com/product/xact-625i-ambient-continuous-multi-metals-monitor/

¹³ U.S. EPA, Environmental Technology Verification Report, Cooper Environmental Services LLC Xact 625
Particulate Metals Monitor, September 2012, https://archive.epa.gov/nrmrl/archive-etv/web/pdf/p100fk6b.pdf

the development, acceptance, and use of cost-effective technologies. The program is designed to provide high-quality, peer-reviewed data on technology performance. Stakeholders have expressed concerns over monitoring requirements that could result in unverified technologies being required, including concerns over real-time metal monitoring. Validation received through programs such as the U.S. EPA ETV program, which was issued over a decade ago of the Xact Particulate Metal Monitor, demonstrates that the technology is mature and proven.

The South Coast AQMD staff has extensive experience with technology for continuous metals monitoring and has operated Xact Particulate Metal Monitors since 2017, both at fixed air monitoring locations and onboard of a monitoring platform. This metal monitor has been found to generate reliable data and can operate over long periods of time provided routine maintenance and quality control checks are conducted regularly. The performance of the latest version of the Xact monitor (model 625i) was assessed by comparing its monitoring data with the results from the Inductively Coupled Plasma – Mass Spectrometry (ICP-MS) analysis of co-located integrated samples collected during a year-long campaign in Eastern Coachella Valley. This comparison demonstrated the levels measured by the Xact Metal Monitor were comparable to those measured by the reference method for most metals.

A facility expressed concern regarding potential radiation exposure to workers from XRF technology proposed for metal detection. XRF detectors for fenceline monitoring would be placed in a shelter on the refinery property for the safety of the community and workers. Safety procedures are set by federal and state regulations, manufacturer recommendations, and workplace policies to protect workers. XRF detectors are used in a wide variety of industries to measure the elemental composition of materials including for metals and are safely utilized in many South Coast AQMD community air monitoring stations.

Sulfuric Acid and Diethanolamine Monitoring

Sulfuric acid is a colorless, oily liquid that exists in the air in water vapor and particulates. It is corrosive to metals and organic materials and emits toxic sulfur trioxide-containing fumes or vapors when heated. In refineries, sulfuric acid is used as a catalyst during alkylation and in various treatment processes. This chemical has also been detected in large amounts in refinery air emissions and reported in multiple fire and non-fire incidents. However, sulfuric acid has a very high boiling point, around 356 degrees Celsius (°C); therefore, it is not very volatile. If sulfuric acid is released into the atmosphere, it would quickly fall to the ground as a liquid. Due to the nature of the compound, it would not remain in the vapor state long enough to be transported to the fenceline. For this reason, refineries will not be required to measure sulfuric acid at the fenceline. ¹⁴

Diethanolamine is a hydrocarbon found in air in water vapor and particulate phases. In refineries, diethanolamine has been detected at multiple refinery process units. Diethanolamine can be measured in air by drawing the air sample through sampling tubes for analysis with ion chromatography. However, diethanolamine has the tendency to absorb water and to supercool, which is a process of lowering the temperature of a liquid below its freezing point without it becoming a solid. As a result, diethanolamine has a short-lived gaseous phase. Due to the nature of the compound, it would not remain in the vapor state long enough to be transported to the fenceline. Furthermore, currently there is no real-time air monitoring technology for

¹⁴ PubChem, "Sulfuric Acid," https://pubchem.ncbi.nlm.nih.gov/compound/1118.

diethanolamine. For these reasons, refineries will not be required to measure diethanolamine at the fenceline. ¹⁵

Total VOC (Non-Methane Hydrocarbons) Monitoring

The Rule 1180 and Rule 1180.1 Guidance Document has been updated with the following clarification as to how the facilities must monitor and report the Total VOC:

Various hydrocarbon species absorb strongly around the 3000 cm-1 infrared spectral region. The absorption features of these hydrocarbons are similar, with the absorption strength scaling to the mass of the alkane species. As a result, Total VOCs can be readily quantified by open path FTIR technology by conducting spectral retrieval in the abovementioned spectral region (the exact retrieval spectral window may vary slightly by vendor and retrieval approach).

Acrolein Monitoring

Current real-time monitoring technology for acrolein is open path FTIR. The typical method detection limit for acrolein by this technology is 2-10 ppb, which is higher than its notification threshold of 1.1 ppb. Petroleum refineries are not required to provide notifications for acrolein if the measurements are below the method detection limit. provided they meet all other requirements in the approved and partially approved FAMP. Unless a newer real-time technology with lower method detection level for acrolein could be identified through a public process, this implementation will continue to be allowed. If measured acrolein concentrations are above both the method detection limit and the notification threshold, notifications must be sent to the public. Unless a newer real-time technology with lower method detection level for acrolein could be identified through a public process, this implementation will continue to be allowed.

Establishing Information-Based Notification Thresholds

The notification thresholds for air pollutants to be addressed by FAMPs are in Table 1 of PAR 1180 and PR 1180.1. For most of the air pollutants, Health Standard-Based notification thresholds are established based on acute RELs by OEHHA, NAAQS, or CAAQS. However, Health Standard-Based notification thresholds have not been established for six air pollutants as they do not have an acute REL, NAAQS, or CAAQS. These six are total VOCs, ethylbenzene, black carbon, naphthalene, PAHs, and cadmium. Staff is proposing to establish an information-based notification threshold for pollutants without a Health Standard-Based notification threshold using historical data if data is available. The purpose of establishing information-based notification thresholds is to notify communities when higher than typical pollutant concentrations are present and eonsequently, to alert facilities to investigate and ensure normal operation.

Monitoring for total VOCs, ethylbenzene, and black carbon has been required by Rule 1180 since the second quarter of 2020. Staff analyzed the historical data in the refineries' quarterly reports to establish Information-Based notification thresholds.

Ethylbenzene

Facilities reported the quarterly concentration mean and maximum concentration for ethylbenzene for each path in parts per billion (ppb) in their respective quarterly reports. The majority of

¹⁵ PubChem, "Diethanolamine," https://pubchem.ncbi.nlm.nih.gov/compound/diethanolamine#section=Vapor-Pressure.

quarterly concentration means and maxima from the first quarter of 2022 through the first quarter of 2023 were below the method detection limit (MDL). MDLs in the quarterly reports range of 0.3 ppb to 17 ppb. Since concentrations were mostly found to be below MDL for ethylbenzene, staff proposes not to establish an information-based notification threshold for ethylbenzene. It is likely that ethylbenzene would be co-emitted with other pollutants. Benzene, toluene, ethylbenzene, and xylene (BTEX) pollutants are usually emitted together since these air pollutants all occur naturally in crude oil. Benzene, toluene, and xylene have health-based notification thresholds and would serve as indicators of potential ethylbenzene emission. For these reasons, staff is not proposing to include an information-based notification threshold for ethylbenzene.

Black Carbon

Facilities reported quarterly average of black carbon hourly concentrations and quarterly maximum of black carbon hourly concentrations. Staff initially considered using that data to establish an information-based notification threshold for black carbon. Considering black carbon is included as part of the PM2.5 measurements, for which health standard-based notification thresholds are established, staff will not include an information-based notification threshold for black carbon.

Black carbon is not listed as a candidate for air monitoring in OEHHA 2019 final report, "Analysis of Refinery Chemical Emissions and Health Effects," which is the basis for required air pollutants listed newly added in Table 1. The major petroleum refineries who already have black carbon monitoring systems installed are required to continue to monitor for black carbon.

Total Volatile Organic Compounds (VOCs)

The quarterly maximum of total VOC hourly concentrations provided in the quarterly reports for the first quarter of 2022 through the first quarter of 2023 of three refineries were used to establish the total VOC notification threshold. These data are the most recent and available data measured with the FTIR system at the time of amending the rule. Staff based the determination on data collected by three of the refineries, whose quarterly reports offered the most detailed data summary. These three refineries had 1-hour time series graphs used for the evaluation. The 90th percentile of the maximum quarterly VOC concentrations was calculated, resulting in a 730 ppb notification threshold. Table 2-6Table 2-6 shows the number of notifications each facility would have received based on the corresponding threshold, using the 1-hour time-series graphs provided in the quarterly report. Thresholds above and below the proposed 730 ppb threshold were included to evaluate whether thresholds above or below the 90th percentile would be more suitable. These thresholds above and below the proposed 730 ppb threshold were determined using the time series graphs. Both 300 ppb and 400 ppb are approximately the 20th percentile and 1,300 ppb and 9,000 ppb were the two highest maxima found. Based on these data, staff believes that concentrations above the 90th percentile would indicate above normal concentrations to trigger facilities to assess their operation.

Table 2-6: Number of Potential Total VOC Notifications for Selected Facilities

	Proposed	Number of Notifications per Quarter				
Facility	Threshold (Hourly Concentration in ppb)	2022				2023
		Q1	Q2	Q3	Q4	Q1
	300	16	>20	>20	0	2
	400	6	>20	>20	0	1
Phillips 66 Carson	730	0	>20	>20	0	0
	1,300	0	12	13	0	0
	9,000	0	2	3	0	0
	300	2	0	0	0	1
	400	2	0	0	0	0
Phillips 66 Wilmington	730	0	0	0	0	0
	1,300	0	0	0	0	0
	9,000	0	0	0	0	0
	300	1	0	0	0	0
	400	1	0	0	0	0
Valero	730	1	0	0	0	0
	1,300	0	0	0	0	0
	9,000	0	0	0	0	0

Manganese and Particulate Matter (PM) Notification Thresholds

There are no one-hour RELs, CAAQS, or NAAQS standards available for manganese and particulate matter (PM); however, current standards include an 8-hour REL for manganese, and a 24-hour NAAQS and CAAQS for PM. Staff proposes to establish a notification threshold for manganese and PM based on the 8-hour and 24-hour standards respectively and allowing facilities to use the averages with a rolling period consistent with the corresponding standard for notifications. The notification will be required within 15 minutes of the monitors detecting the pollutant above the threshold using the rolling average.

National Ambient Air Quality Standards for PM was revised in 2012 and retained in the most recent review in 2020. Table 2-7 shows federal and state 24-hour standard for PM2.5 and PM10.

Staff proposes to set 24-hour rolling average thresholds for PM2.5 and PM10 as 35 $\mu g/m^3$ and 50 $\mu g/m^3$ respectively and require a notification to the public when measured PM2.5 and PM10 concentration level of 24-hour rolling average exceeds the threshold.

Table 2-7: PM 2.5 and PM 10 24-Hour Standards

	PM2.5	PM10
National Ambient Air Quality Standard (24-hour) (µg/m³)	35	150
California Ambient Air Quality Standard (24-hour) (µg/m³)	N/A	50

Manganese has an 8-hour OEHHA REL at $0.17~\mu g/m^3$. The last 8-hour OEHHA REL revision was in 2008. Staff proposes to set an 8-hour rolling average threshold for manganese ats $0.17~\mu g/m^3$ and require a notification sent to the public when measured manganese concentration level of 8-hour rolling average exceeds the threshold.

Table 2-8 shows the proposed notification thresholds required of each air pollutant:

Table 2-8: Air Pollutants and Notification Thresholds

Air Pollutants	Health Standard-Based Notification Threshold	Information-Based Notification Threshold				
Criteria Air Pollutants						
Sulfur Dioxide	75 ppb	N/A				
Oxides of Nitrogen-Oxides	100 ppb	N/A				
Particulate Matter						
PM10	50 μg/m³	N/A				
PM2.5	35 μg/m³	N/A				
Volatil	e Organic Compounds					
Total VOCs (Non-Methane Hydrocarbons)	N/A	730 ppb				
Formaldehyde	44 ppb	N/A				
Acetaldehyde	260 ppb	N/A				
Acrolein	1.1 ppb	N/A				
1,3 Butadiene	297 ppb	N/A				
Naphthalene	N/A	N/A				
Polycyclic aromatic hydrocarbons (PAHs)	N/A	N/A				
Styrene	5,000 ppb	N/A				
Benzene	8 ppb	N/A				
Toluene	1,300 ppb	N/A				
Ethylbenzene	N/A	N/A				
Xylenes	5,000 ppb	N/A				
	Metals					
Cadmium	N/A	N/A				
Manganese	$0.17 \mu g/m^3 (8-hour avg.)$	N/A				
Nickel	$0.2~\mu g/m^3$	N/A				
Other Air pollutants						
Hydrogen Sulfide	30 ppb	N/A				
Carbonyl Sulfide	270 ppb	N/A				
Ammonia	4,507 ppb	N/A				
Black Carbon	N/A	N/A				
Hydrogen Cyanide	309 ppb	N/A				
Hydrogen Fluoride+	289 ppb	N/A				

⁺ If the facility uses hydrogen fluoride.

Follow-up Notifications

Staff is proposing to require follow-up notifications in both rules if the initially measured concentration, which was above the notification threshold, increases over time to the and exceeds specified levels. According to the rule language, the owner or operator of a facility shall automatically generate and send a follow-up notification as soon as technically feasible, but no later than 15 minutes after each instance where the measured concentration of the air pollutant exceeds the follow-up notification thresholds (the same averaging time applies to follow-up notifications):

Follow – up Notification Threshold = Applicable Notification Threshold $\times 2^{X}$

(Where X = 1, 2, 3, 4, and 8)

For example, with a notification threshold of 100 ppb, the follow-up notification thresholds will be 200 ppb, 400 ppb, 800 ppb, 1600 ppb, and 25,600 ppb respectively. This approach allows for a maximum of five additional notifications to the originally generated notification to alert the public if the measured air pollutant concentration substantially increases. The follow-up notification threshold is capped at 256 times of the applicable notification threshold. Staff expects corrective actions would have been taken before the monitored concentration would reach this level.

The table below, shows four scenarios for an air pollutant with a notification threshold of 100 ppb. Each scenario is considered as one event as described in subdivision (k) in PAR 1180.

Table 2-9: Follow-up Notification Scenarios

Notification Threshold = 100 ppb			
Follow up notification thresholds: 200 ppb, 400 ppb, 800 ppb, 1,600 ppb, and 25,600 ppb			
Scenario #1:			
Measured Concentration $#1 = 120$			
Measured Concentration #2 = 350			
Measured Concentration #3 = 620			
Measured Concentration #4 = 1200			
Result: Facility will send a notification (#1) with three follow up notifications (#2, #3, and #4)			
Scenario #2:			
Measured Concentration $#1 = 350$			
Measured Concentration #2 = 1200			
Result: Facility will send a notification (#1) with one follow up notification (#2)			
Scenario #3:			
Measured Concentration $#1 = 1200$			
<u>Measured Concentration #2 = 500</u>			
Result: Facility will send one notification (#1) with no follow up notification			
Scenario #4:			
Measured Concentration $#1 = 120$			
Measured Concentration #2 = 70			
Measured Concentration #3 = 230			
Measured Concentration #4 = 160			
Measured Concentration #5 = 580			
Result: Facility will send a notification (#1) with two follow up notifications (#3 and #5)			

In scenario #1, the initial notification is triggered by the exceedance of the applicable notification threshold as indicated in Table 1. After the initial notification, no additional notification is required if the concentration stays above the notification threshold but below the first follow-up notification threshold. If the concentration drops below the any of the notification thresholds and then increases back above the threshold, only the first occurrence when the threshold is exceeded will trigger a notification. Each time the measured concentration exceeds the corresponding follow-up notification threshold, a subsequent notification, with a maximum of five follow-ups, will be sent to the public. In cases similar to scenarios #2 and #3, where the measured concentration is already above the applicable follow-up notification threshold, one notification will be sent to the public (Scenario #3) unless the concentration further increases, surpassing another follow-up notification threshold (Scenario #2).

Scenario #4 illustrates a case where concentration levels fluctuate between the notification threshold and follow-up notification thresholds. It even falls below the initial notification threshold. In this scenario, a notification will be sent each time the measured concentration exceeds any applicable notification or follow-up notification thresholds. As indicated in the table, the first notification will be sent for exceeding the applicable notification threshold. The second and third notifications will be sent each time the concentration exceeds the applicable follow-up notification threshold, which is 230 ppb and 580 ppb in this case. Should the concentration level remain below the notification threshold for more than 30 minutes (measured concentration #2), that would trigger a follow-up notification that the exceedance event has ended. Measured concentration #3 would be considered the start of a new exceedance notification event and a notification will be sent once the concentration level exceeds 100 ppb notification threshold.

The following table includes the follow-up notification thresholds for air pollutants.

3rd 5th 4th 6th Initial **Air Pollutants** Notificatio Notification Notificatio Notificatio Notification **Notificatio** n(X=1)(X=2)n(X=3)n (X=4) (X=8)**Criteria Air Pollutants Sulfur Dioxide** 75 ppb 150 ppb 300 ppb 600 ppb 1,200 ppb 19,200 ppb Oxides of 100 ppb 200 ppb 400 ppb 800 ppb 1,600 ppb 25,600 ppb Nitrogen-Oxides **Particulate Matter** $35 \mu g/m^3$ $70 \mu g/m^3$ $140 \mu g/m^3$ $280 \, \mu g/m^3$ $560 \mu g/m^3$ **PM10** $8,960 \mu g/m^3$ PM2.5 $12,800 \, \mu g/m^3$ $50 \mu g/m^3$ $100 \, \mu g/m^3$ $200 \, \mu g/m^3$ $400 \mu g/m^3$ $800 \, \mu g/m^3$ **Volatile Organic Compounds Total VOCs** 1,460 ppb 2,920 ppb 5,840 ppb 11,680 ppb 186,880 ppb 730 ppb 88 ppb 176 ppb 704 ppb **Formaldehyde** 44 ppb 352 ppb 11,264 ppb 1,040 ppb Acetaldehyde 260 ppb 520 ppb 2,080 ppb 4,160 ppb 66,560 ppb 8.8 17.6 ppb 281.6 ppb Acrolein 1.1 ppb 2.2 ppb 4.4 ppb 1,3 Butadiene 297 ppb 594 1,188 2,376 4,752 ppb 76,032 ppb N/A N/A N/A Naphthalene N/A N/A N/A **PAHs** N/A N/A N/A N/A N/A N/A Styrene 5,000 ppb 10,000 ppb 20,000 ppb 40,000 ppb 80,000 ppb 128,000 ppb Benzene 8 ppb 16 32 64 128 ppb 2,048 ppb

Table 2-10: Follow-up Notification Thresholds

Toluene	1,300 ppb	2,600	5,200	10,400	20,800 ppb	332,800 ppb
Ethylbenzene	N/A	N/A	N/A	N/A	N/A	N/A
Xylenes	5,000 ppb	10,000	20,000	40,000	80,000 ppb	128,000 ppb
			Metals			
Cadmium	N/A	N/A	N/A	N/A	N/A	N/A
Manganese	0.17 μg/m ³	$0.34 \ \mu g/m^3$	$0.68~\mu g/m^3$	1.36 µg/m³	$2.72 \mu g/m^3$	$43.52 \mu g/m^3$
Nickel	$0.2~\mu g/m^3$	$0.4~\mu g/m^3$	$0.8~\mu g/m^3$	$1.6 \mu g/m^3$	$3.2 \mu g/m^3$	$51.2 \mu g/m^3$
	Other Compounds					
Hydrogen Sulfide	30 ppb	60 ppb	120 ppb	240 ppb	480 ppb	7,680 ppb
Carbonyl Sulfide	270 ppb	540 ppb	1,080 ppb	2,160 ppb	4,320 ppb	69,120 ppb
Ammonia	4,507 ppb	9,014 ppb	18,028 ppb	36,056 ppb	72,112 ppb	1,153,792 ppb
Black Carbon	N/A	N/A	N/A	N/A	N/A	N/A
Hydrogen Cyanide	309 ppb	618 ppb	1,236 ppb	2,472 ppb	4,944 ppb	79,104 ppb
Hydrogen Fluoride+	289 ppb	578 ppb	1,156 ppb	2,312 ppb	4,624 ppb	73,984 ppb

Exclusion criteria

A facility is required to demonstrate one or more of the following criteria to exclude a compound from the required monitoring:

- The pollutant is not emitted and never has been emitted through the facility's activities and processes;
- Real-time air monitors capable of reliably measuring the pollutant are not available; or
- Other technical justifications.

The facility must submit a FAMP and QAPP to obtain approval for excluding a compound.

Exclusion criteria - technical feasibility

Air pollutants may be considered for exclusion if there is no feasible real-time monitoring technology capable of real-time or near-real time measurements. Staff will discuss the feasibility of real-time detection technologies for air pollutants in the relevant section of the staff report. Staff will monitor the progress of real-time and near-real-time air monitoring technologies and conduct a technology assessment every five calendar years for any air pollutant listed in Table 1 in PAR 1180 and PR 1180.1 that had been deemed infeasible to detect in any previously approved, or partially approved, fenceline air monitoring plan and report the results of the assessment to the Stationary Source Committee.

Exclusion criteria – air pollutant not part of the process

Compounds that are not used and have never been used at a facility can be excluded based on facility's activities and processes. For example, an asphalt plant that does not use, and has never used, hydrofluoric acid could request to exclude it from their FAMP. For a facility with operations related to the petroleum refinery, monitoring may not be required for compound(s) not generated at that site.

In the case of PAR 1180 where related facilities are required to have fenceline monitoring, a petroleum refinery will be responsible for submitting the FAMP and conducting fenceline monitoring if they share the same ownership. In that case, the refineries would amend their existing FAMP and QAPP instead of submitting new plans for each related facility and South Coast AQMD would evaluate the plan and facilities holistically when considering what would qualify as adequate coverage. For example, a refinery could request to exclude NOx monitoring of its neighboring tank terminal if the terminal only stores VOC containing materials, has no combustion sources or nitric acid process, and the refinery already has adequate coverage with its existing NOx monitors. Each facility will have to justify excluding compounds when they submit their FAMP which are subject to Executive Officer approval.

Exclusion criteria for metals

Currently, Rule 1180 does not require monitoring for the following metal pollutants that were newly included in the 2019 OEHHA report: cadmium, manganese, and nickel. Staff assessed the reported metal emissions at PAR 1180 and PR 1180.1 facilities to determine if there is a potential for metal emissions and therefore a need to install fenceline metal monitoring technology. Table 2-11 shows the 3-year (2019-2021) average of annual emissions for each metal reported by facilities subject to PAR 1180 and PR 1180.1. PAR 1180 facilities emitted significantly higher concentrations of cadmium, manganese, and nickel. Higher throughput and use of refinery gas for combustion contributed to higher metal emissions based on facilities' Annual Emission Report (AER).

Table 2-11: AER Three-Year Average Emissions for PAR 1180 and PR 1180.1 Facilities

	PAR 1180 Facilities	PR 1180.1 Facilities
	(lbs/year)	(lbs/year)
Cadmium	1 - 44	0.01 - 0.04
Manganese	24 – 719	0.00 - 6.39
Nickel	4 - 205	0.02 - 0.41

The FCCU is the unit with the largest potential for metal emissions as part of spent catalyst. The Electrostatic Precipitator (ESP) is a control equipment to remove PM from the FCCU flue gas. A FCCU/ESP breakdown could result in high PM and metal emissions. In November 2022, there was an incident at PBF Martinez refinery in the San Francisco Bay Area. Initial assessments estimated 20 tons of spent FCCU catalyst released into the neighborhood due to the ESP failure. In February 2015, an explosion occurred in the ExxonMobil Torrance refinery's (now operating as the Torrance Refining Company) ESP, which scattered catalyst dust up to a mile away into the nearby community. The table below shows that FCCUs and ESPs are operated by most of PAR 1180 facilities but not by any PR 1180.1 facility.

PAR 1180 FCCU ESP Tesoro Carson Yes Yes No No **Tesoro Wilmington** P66 - Carson No No P66 – Wilmington Yes Yes Chevron Yes Yes Yes Yes Torrance Valero Yes Yes Related Facilities (As shown in No No Table 2-2) PR 1180.1 AltAir Paramount No No LTR dba World Oil Refining No No Valero Asphalt Plant No No

Table 2-12: FCCU and ESP in PAR 1180 and PR 1180.1 Facilities

Since PR 1180.1 facilities do not operate an ESP or FCCU, metals (cadmium, manganese, and nickel) are excluded from Table 1 of PR 1180.1. For the same reason, PAR 1180 related facilities are not required to monitor metals. For PAR 1180 petroleum refineries that operate a FCCU and ESP, staff is considering requiring at least one fenceline metal monitor for each FCCU and ESP. The location and number of the metal monitoring technology installations will be determined upon approval of the FAMP.

Technology Assessment

Revisions and updates to the rules and guidelines are expected as new instrumentation, methodologies, and monitoring strategies are developed. Staff will include in the Resolution for the Public Hearing a commitment to conduct a technology assessment every five years. The technology assessment may include, but is not limited to, the assessment of real-time monitoring technologies, real-time monitoring protocols, quality assurance and quality control protocols, additional compounds to be monitored, and fenceline air monitoring and community air monitoring fees. Staff will perform the technology assessment through a public process by January 1, 2029, and every five years thereafter, and report the results of the assessment to the South Coast AQMD Stationary Source Committee.

POTENTIAL FENCELINE MONITORING CONFIGURATIONS AT NEW FACILITIES

World Oil Refining

On April 12, 2023, staff conducted a site visit of the LTR dba World Oil Refining facility (Facility ID 800080). LTR dba World Oil Refining is a small refinery situated on a compact site for refinery

operations with a refining capacity of 8,500 bpd of crude oil. Staff identified the potential to have an open path coverage for some of the facility's perimeter and will work with the facility to identify the most complete fenceline coverage as appropriate. Point sensor monitoring for certain pollutants, such as hydrogen sulfide will be considered.



Figure 2-13: LTR dba World Oil Refining Facility

Tesoro Refining and Marketing Company LLC

On April 20, 2023, staff conducted a site visit of four facilities contiguous or adjacent to Tesoro Carson and Tesoro Wilmington. They are Tesoro Sulfur Recovery Plant (SRP) (Facility ID 151798), Tesoro Logistics Carson Crude Terminal (Facility ID 174694), Tesoro Logistics Carson Product Terminal (Facility ID 174703), and Tesoro Logistics Wilmington Terminal Truck Loading Rack (Facility ID 167981) as shown in <u>Figure 2-14Figure 2-14</u>. As discussed previously, due to the small storage capacity of the Carson Product Terminal and the Wilmington Terminal Truck Loading Rack, staff is not proposing to include those two facilities in PAR 1180.

Existing Rule 1180 fenceline monitoring at the perimeter of Tesoro Carson, Tesoro Wilmington, and Philips 66 Carson could address the coverage for the shared fenceline with those contiguous facilities if a shared fenceline is agreed upon by the owners or operators of the existing fenceline air monitoring systems and approved by the South Coast AQMD. Tesoro Refining and Marketing Company may be able to demonstrate there is adequate coverage along certain sides of their related operations based on existing monitors. For othersome contiguous facilities, preliminary analysis identified that open path coverage is potentially feasible. For example, there is potential to have an open path monitor that covers the west and south perimeter of Tesoro Logistics Carson Crude Terminal, and an open path coverage for the north and east perimeter of Tesoro SRP. Point monitors for hydrogen sulfide would also be needed for north and east perimeter Tesoro SRP due to the high emissions by stated in its annual emission reports. Facilities are responsible for proposing specific monitoring sites and fenceline coverage in their FAMP.

¹⁶ California Energy Commission, "California Oil Refinery History," last modified May 22, 2023, https://www.energy.ca.gov/data-reports/energy-almanac/californias-petroleum-market/californias-oil-refineries/california-oil.



Figure 2-14: Related Facilities at Tesoro Refining and Marketing Company LLC

Valero Asphalt Plant

On May 12, 2023, staff conducted a site visit of the Valero Asphalt Plant (Facility ID 800393), which will be subject to PR 1180.1. The eastern perimeter of facility parallels Tesoro Wilmington refinery's fenceline with an open path monitoring coverage, separated by a roadway, as shown in Figure 2-15Figure 2-15. The facility may be able to demonstrate there is adequate coverage on the east side of the property based on existing monitors. For the west and south side perimeter, preliminary analysis identified feasible options for open path and point monitors.



Figure 2-15: Valero Asphalt Plant (Yellow Shading)

AltAir Paramount

On August 24, 2023, staff conducted a site visit at AltAir Paramount (Facility ID 187165), which will be subject to PR 1180.1. For this facility, fenceline coverage via open path technologies is highly feasible, as there are few to no obstructions around the perimeter. On the southern end, a railway owned by AltAir Paramount and other facilities may need to be evaluated to find the most suitable location to install fenceline air monitoring equipment. Staff will work with the facility to identify the most feasible fencelinee air monitoring systems through the FAMP submittal and approval process.



Figure 2-16: AltAir Paramount Facility

Kinder Morgan Liquids Terminals

Staff conducted a site visit at Kinder Morgan Liquids Terminals (Facility ID 800057) on October 11, 2023, which is subject to PAR 1180. Kinder Morgan Liquids Terminals is adjacent to the Tesoro Wilmington Refinery (Figure 2-17Figure 2-17) and shares a fenceline on the southern and eastern sides of the facility. The west side of the facility has a street and railway, which are both a public right-of-way, which would make Kinder Morgan Liquids Terminals an adjacent facility to Phillips 66. While the western border shares a boundary with Phillips 66 Carson, the distance between fencelines may be too far to share fenceline monitors with Phillips 66 Carson and would require further evaluation. Both the western border and northern border are great candidates for open path technologies.



Figure 2-17: Kinder Morgan Liquids Terminals Facility

COMMUNITY AIR MONITORING

Existing refinery community air monitoring

Pursuant to Health and Safety Code Section 42705.6, Rule 1180 requires facilities to install and operate a real-time fenceline air monitoring system in accordance with their approved fenceline air monitoring plan, and pay fees to install, operate, and maintain the refinery-related community air monitoring system. Using these funds, the South Coast AQMD conducts air monitoring in communities adjacent to the refineries according to the Community Air Monitoring Plan (CAMP).¹⁷ The locations of community air monitors are shown in the figure below <u>Figure 2-18</u>Figure 2-18.

_

fvrsn=8.

¹⁷ South Coast AQMD, "Rule 1180 Community Air Plan," last modified April 2020, http://www.aqmd.gov/docs/default-source/fenceline_monitroing/r1180_draft_community_monitoring_plan_rev_2_04022020_final_use_updated1.pdf?s

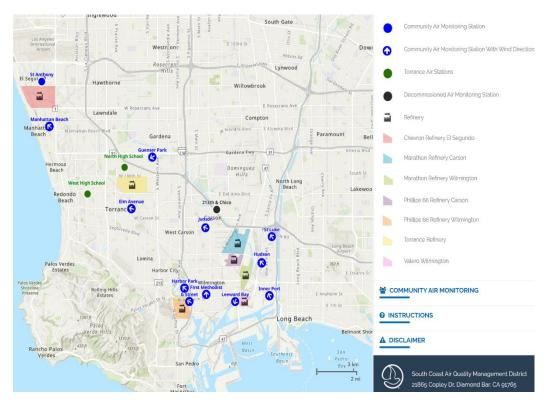


Figure 2-18: Existing Rule 1180 Community Air Monitoring Stations

Air monitoring equipment is placed in climate-controlled enclosures and meets short- and long-term monitoring needs. Long-term monitoring is essential to assess trends and potential air quality impacts from refinery emissions, and the equipment selected for this purpose must be able to detect typical urban variations of the target pollutants. Short-term monitoring is necessary to evaluate the immediate impact of fugitive emissions (e.g., leaks) and other releases in the surrounding communities and will require monitoring equipment with high time-resolution and reporting ability to report data in real-time or near real-time. Air monitoring sSite selection is another important part of community air monitorsconsideration. Locations were selected to be representative of typical air quality conditions in communities around the refineries, in order to characterize air quality and potential impacts that may result from refinery-related operations. Other community air monitoring site selection considerations include proximity to sensitive receptors and environmental justice communities, proximity to refinery and non-refinery sources, meteorology, long-term site availability, meteorology, infrastructure access and safety, and site suitability for air quality monitoring.

Ten fully equipped and two partially equipped (monitoring fewer air pollutants) community air monitoring stations have been established as shown in the figure above. Rule 1180 community air monitoring network is providing continuous measurements of all required pollutants in near real-time via a dedicated data portal (https://xappprod.aqmd.gov/Rule1180CommunityAirMonitoring). Public notifications are provided when pollutant concentrations exceed pre-determined health-based notification threshold. -Section A3 of Rule 1180 CAMP provides a detailed description of the threshold selection process and rationale. (Note: notifications are currently not issued for black carbon, VOCs, and ethylbenzene due to a lack of existing short-term health-based standards).

Rule 1180 requires facilities to pay for the community air monitoring fees including an installation fee, specified in <u>Table</u> 2 of Rule 1180, and annual operating and maintenance fees, specified in

Rule 301 - Permitting and Associated Fees (Rule 301). <u>The Ttable</u> below lists the specified number of community monitoring stations each facility needs to cover with its fees. The number was determined during the 2017 rulemaking based on the facility's throughput capacity. <u>At this time, sStaff</u> has evaluated additional community coverage and the applicable fees that would be required with the inclusion of new facilities, which is included in Table 3 of PR 1180.

Table 2-13: Number of Community Air Monitoring Stations Each Existing Facility Funds

Existing Facility	Number of stations
Tesoro Carson	3
Tesoro Wilmington	3
Torrance Refining Company	2
Chevron – El Segundo	2
Phillips 66 Carson	2.
Phillips 66 Wilmington	2
Valero Wilmington	1

New proposed facilities community air monitoring

As presented in Table 2-14, staff is proposing to have at least one community monitoring station for each new facility subject to PR 1108.1. The number of community monitoring stations could be increased in the future if a facility exceeds the notification threshold continuously.

The MAD assessed if additional community air monitoring stations are needed to fully capture potential emission contributions from the five new PAR 1180 related facilities. The MAD team has identified two general areas in the Wilmington/Carson community where additional monitoring is necessary to fully characterize air pollution contributions from the five new PAR 1180 related facilities. The exact locations for new additional community monitoring will not be identified until after rule adoption, as the MAD team needs time to assess potential locations suitable for establishing air monitoring stations. This is the same process the MAD team undertook when Rule 1180 was first adopted to select the locations of the community air monitoring stations, which are now in operation. The areas where the MAD team will seek to locate the first of two new proposed community air monitoring stations include the neighborhoods north of the Tesoro SRP and the Carson Air Products plant. These neighborhoods would be the most influenced by emissions from these new proposed facilities, especially during calm meteorological conditions, and the current stations are not positioned to adequately access the impact of these new facilities. This community station will monitor all air pollutants listed in Table 2 of Rule 1180 except air toxic metals, which will only be measured at community stations funded by the petroleum refineries. The location of the second proposed community station will be to the west of the Carson Crude terminal. This neighborhood directly borders the new proposed facility and therefore would be directly influenced by its emissions. Currently there are no existing air monitoring stations in the vicinity of this community. This station will monitor for VOC and hydrogen sulfide, as it is believed that these are the pollutants that are emitted from the terminals. For PAR 1180 related facilities, staff is proposing to require SRP and two Air Products facilities to evenly fund one new community station. The terminals will fund a community station that only measures VOCs and hydrogen sulfide.

Table 2-14: Proposed Community Monitoring Stations for Each New Facility to Fund

New Facility Subject to PAR 1180 or PR 1180.1	Number of stations
LTR dba World Oil Refining	1
AltAir Paramount	1
Valero Wilmington Asphalt Plant	1
Tesoro Sulfur Recovery Plant (SRP)	
Air Products Carson	1
Air Products Wilmington	
Tesoro Logistics Carson Crude Terminal	1 (VOCs/hydrogen
Kinder Morgan Liquids Terminals	sulfide only)

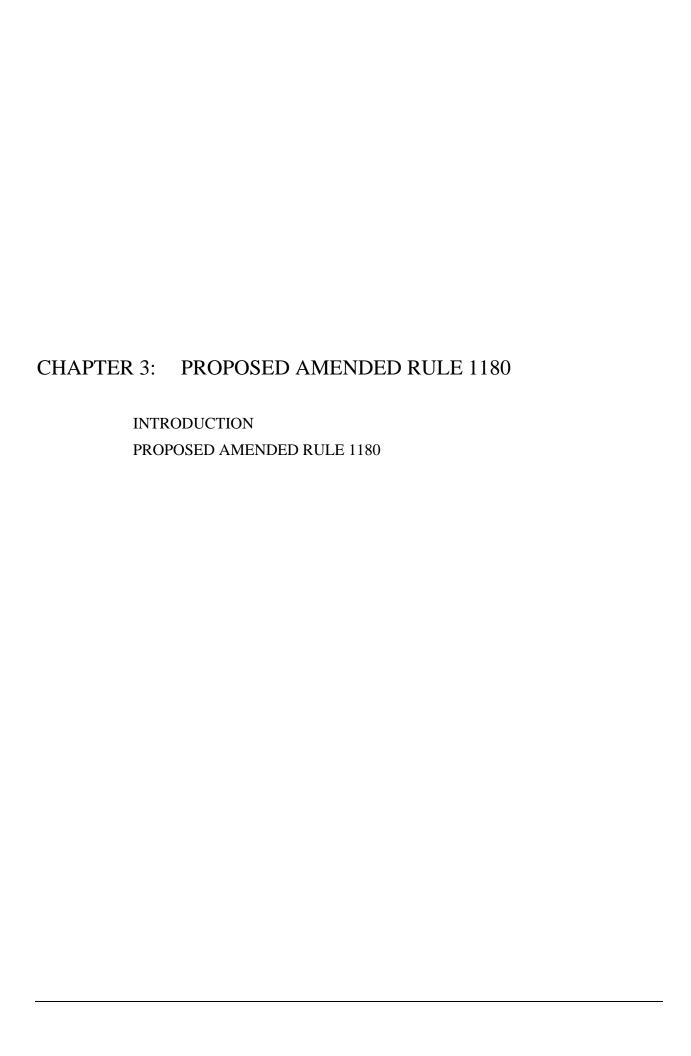
The <u>original</u> community monitoring fees established by Rule 1180 have already been paid <u>by the petroleum refineries</u> and thus have been removed from PAR 1180. PAR 1180 and PR 1180.1 provides the fees required for initial installation costs for newly required community monitors and initial annual operation and maintenance, including cost for labor, testing, part, etc. For existing Rule 1180 facilities, annual operating and maintenance fees for the refinery-related community air monitoring system designed, developed, installed, operated, and maintained by South Coast AQMD are included in Rule 301. Future amendments to Rule 301 will include the operating and maintenance fees for the PAR 1180 related facilities and the PR 1180 facilities.

Community Monitoring QA/QC

The community air monitoring is subject to QA/QC requirements and independent audits will be conducted at those sites. The air monitoring systems QAPP for refinery community air monitoring network has been developed with the following major elements.

- Quality Assurance Procedures for data generated by community air monitoring systems
 - Data quality objectives
 - o Routine maintenance, calibration, and verification for air monitoring equipment
 - o Data review, validation and verification
- Project management and responsibilities
- Documentation and recordkeeping
- Data transmittal, including data security
- Training

Similar to fenceline monitoring systems, the first independent audit for community monitoring systems is planned to begin in 2024-.



INTRODUCTION

PAR 1180 applies to petroleum refineries, as defined in the Standard Industrial Classification Manual as Industry No. 2911, and facilities with operations related to refinery processes located on properties contiguous or adjacent to a petroleum refinery (that is, related facilities). The amended rule requires petroleum refineries to install and operate continuous, fenceline air monitoring systems to monitor a comprehensive list of criteria pollutants, toxic air contaminants, and other pollutants in real-time. The amended rule does not apply to refineries that are subject to PR 1180.1. PAR 1180 also establishes a fee schedule, to be paid by the petroleum refineries and related facilities, for the cost of designing, developing, installing, operating and maintaining refinery-related community air monitoring systems. –The amended rule PAR 1180 implements Health and Safety Code § 42705.6.

PROPOSED AMENDED RULE 1180

The purpose of PAR 1180 is to require real-time fenceline air monitoring systems and to establish a fee schedule to fund refinery-related community air monitoring systems that collect and provide air quality information to South Coast AQMD and the public about levels of various criteria air pollutants, volatile organic compounds, metals, and other compounds, at or near the property boundaries of petroleum refineries and in nearby communities. PAR 1180 does not directly reduce emissions from the facilities but will provide information that will assist facilities to detect air emission leaks early; therefore, allowing the facilities to quickly mitigating leaks or upset conditions. PAR 1180 also incorporates enforcement requirements, such as root-specific cause analysis to quickly locate and mitigate the source of the any leaks. As previously discussed, PAR 1180 will establish fenceline air monitoring requirements for petroleum refineries and facilities with operations related to petroleum refineries located on contiguous or adjacent properties. The amended rule will require the submittal and approval of a fenceline air monitoring plan. -This plan must provide detailed information about the fenceline air monitoring systems such as siting, wind data collection, maintenance procedures, temporary measures for equipment failures, quality assurance and auditing, and data reporting methods. Additionally, the proposed amended rule will set forth requirements for the plan review process, notifications and recordkeeping. The proposed amended rule does not apply to refineries subject to PR 1180.1.

PAR 1180 (a) – Purpose

The purpose of PAR 1180 is to require real-time fenceline air monitoring systems and to establish a fee schedule to fund refinery-related community air monitoring systems that provide air quality information to the South Coast AQMD and the public about levels of various criteria air pollutants, volatile organic compounds, metals, and other compounds, which result from petroleum refinery emissions at or near the property boundaries of petroleum refineries and in nearby communities.

PAR 1180 (b) – Applicability

PAR 1180 applies to petroleum refineries, related facilities, and their successors. As detailed in Chapter 2, a related facility is any establishment that has operations related to the refinery processes located on properties adjacent to or contiguous with a petroleum refinery, which receive more than 50 percent of its product input either directly or indirectly from, or provide more than 50 percent of its product output either directly or indirectly to, any of the petroleum refineries subject to the rule in the 2022 calendar year. Some rRelated facilities include electricity generating facilities, hydrogen production plants, sulfuric acid plants, sulfur recovery plants, and terminals.

Terminals with total tank capacity less than 310,000 barrels are exempted from PAR 1180. Related facilities must provide documentation from the 2022 calendar year to demonstrate that PAR 1180 does not apply to their facility. A successor to a petroleum refinery and/or related facility is an entity that assumes ownership or operation of the refinery after its acquisition or transfer of ownership. For instance, if a facility subject to PAR 1180 is acquired by a new company, the facility will remain subject to the rule.

Petroleum refineries that were subject to Rule 1180 on December 1, 2017, will remain subject to PAR 1180, even if they have transitioned their operations entirely or partially to process alternative feedstock. Moreover, PAR 1180 does not apply to refineries subject to PR 1180.1.

Seven petroleum refineries and five related facilities have been identified to be subject to this rule.

PAR 1180 (c) – Definitions

Below lists the definitions that have been added in PAR 1180:

- Corrective Action Plan
- Data Quality Flags
- Facility with Operations Related to Petroleum Refineries (Related Facility)
- Facility
- Fenceline Air Monitoring Plan (FAMP)
- Hydrogen Production Plant
- Independent Audit
- Notification Threshold
- Qualified Independent Party
- Root-Specific Cause Analysis
- Sulfur Recovery Plant
- Terminal

Related Facility is a key definition added to define and expand which facilities are subject to the rule. Some definitions were added for terms affiliated with Related Facility. The definition for Facility was added as a term to refer to either a Petroleum Refinery or a Facility with Operations Related to Petroleum Refineries. Corrective Action Plan, Independent Audit and Root-Specific Cause Analysis are defined due to new requirements in the rule. Other new definitions clarify the terms that have been used in the rule and/or the Guidelines.

The Guidelines were revised to be a reference for both PAR 1180 and PR 1180.1 facilities.

Requirements

Subdivision (d) through (m) establish requirements for FAMP submittal, the fenceline air monitoring system, the plan review process, web-based fenceline data display and notification program, notifications for equipment failure, independent audits, recordkeeping and reporting, community air monitoring fees, and exemptions. PAR 1180 Table 1 identifies the air pollutants to be addressed by the FAMP.

PAR 1180 (d) – Plan Requirements

The FAMP shall address all air pollutants in PAR 1180 Table 1. This includes the following pollutants newly added to PAR 1180:

- Particulate Matter
- Naphthalene
- Polycyclic aromatic hydrocarbons (PAHs)
- Cadmium
- Manganese
- Nickel

The FAMP must also adhere to the Guidelines and provide all of the information listed in subparagraphs (d)(1)(A) to (d)(1)(K). The FAMP must have three parts which are: 1) the plan for the installation of the Fenceline Air Monitoring System; 2) the plan to comply with the web-based fenceline data display and notification program; and 3) the quality assurance project plan that details the project objectives, procedures and tasks to be performed to ensure the Fenceline Air Monitoring System is producing reliable data.

In addition, the FAMP must state how the facility will collected and make available for download historical data from the most recent five calendar years, that includes all historical measurements from each monitor for all air pollutants measured as one-hour averages. The historical measurements must include time, date, and windspeed data, must be made available to the public in a timely and accessible manner that is easy to find on the website, and can be understood by the general public, according to subparagraph (d)(1)(G) and (d)(1)(H). And according to subparagraph (d)(1)(I), the facility owner or operator must make the collected historical data available to the Executive Officer in an approved format.

Some other revisions are for clarification and streamlining purposes. For example, some specifications regarding the FAMP from the existing guidelines are now explicitly provided in paragraph (d)(1). The rationale for health standard-based notification thresholds is explained in Chapter 2.

PAR 1180 (e) – Plan Submittal Deadlines

For new facilities, the owner or operator of the facility must submit a written FAMP outlining the operation of a real-time fenceline air monitoring system at least 12 calendar months prior to operation commencement.

For facilities with an existing FAMP, the owner or operator of the facility must submit a revised FAMP within seven calendar months of [Date of Rule Adoption]. Facilities with an existing FAMP may need to revise their FAMP to address related facilities, additional air pollutants, and/or any requirement in paragraph (d)(1) that was not addressed in the Facility's previous FAMP.

For related facilities without an existing FAMP, the owner or operator of the Facility must submit a FAMP no later than 12 calendar months after [Date of Rule Adoption].

Paragraph (e)(4) lists the scenarios in which the FAMP must be revised and submitted to the Executive Officer. The feasibility of real-time monitoring for air pollutants listed in Table 1 will be evaluated by the South Coast AQMD every five years and the results will be reported to the Stationary Source Committee. The five-year requirement does not preclude staff from evaluating new technologies as they are developed. For example, if at any time, real-time technology is deemed feasible for PAHs, the Executive Officer will provide written notification to the facilities, and the facilities must submit a revised FAMP. The feasibility of real-time PAH monitoring technologies will include an assessment of the robustness, precision and accuracy of the technology.

PAR 1180 (f) – Fenceline Air Monitoring Compliance Schedule

Subdivision (f) provides deadlines for installation and operation of the fenceline air monitoring system. The facility must complete installation and begin operation of the system within 15 calendar months after a FAMP submitted pursuant to paragraph (e)(1), (e)(2), or (e)(3) is approved or partially approved. The facility must complete installation and begin operation of the system within six calendar months after a FAMP submitted pursuant to paragraph (e)(4) is approved or partially approved.

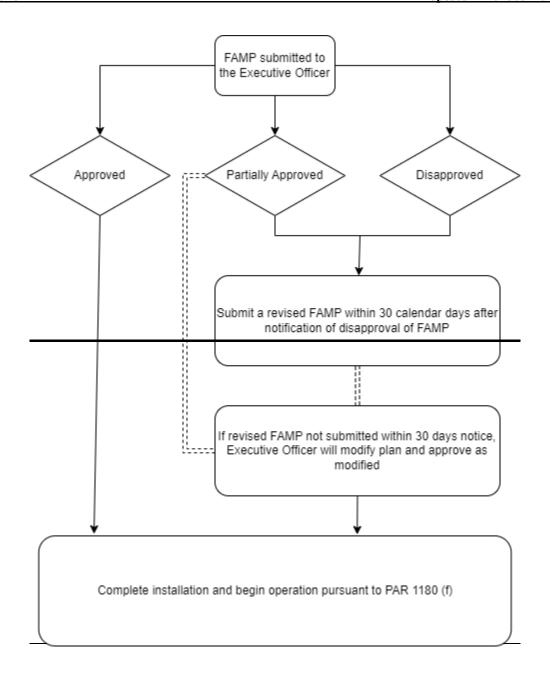
PAR 1180 (g) – Plan Review Process

Subdivision (g) outlines the FAMP review process. The Executive Officer will notify facility owners or operators in writing regarding the approval status of their submitted FAMP or revised FAMP. The Executive Officer will make a determination based on the information submitted by the facility. Facilities are required to submit a FAMP that complies with paragraph (d)(1) and the Guidelines. A FAMP is comprised of three main sections: which are plan for the installation of the air monitoring system layout specified in subparagraphs (d)(1)(A) through (d)(1)(D), data dissemination plan, and quality assurance project plan. A FAMP is partially approved if the plan section for air monitoring layout is approved Each section can be approved separately, that is, a FAMP can be partially approved. Currently, all submitted FAMPs have been partially approved. Staff will determine if full approval could be granted to the existing FAMPs after an independent audit of the applicable fenceline air monitoring systems.

If a FAMP or revised FAMP is disapproved, the facility owner or operator must submit a revised FAMP within 30 calendar days of receiving the disapproval notification. The updated plan must include all necessary information to address the deficiencies identified in the disapproval letter.

The Executive Officer will either approve the revised FAMP or modify it and approve it. In the case of dissatisfaction in the modified FAMP, the facility owner or operator has the option to appeal to the Hearing Board.

Staff proposes a new requirement under paragraph (g)(3). If the facility does not submit the revised FAMP within 30 calendar days after notification of disapproval of the plan, the Executive Officer will modify the plan and approve it as modified. By allowing the Executive Officer to modify the plan, this proposal would ensure no further delays. A summary of the plan review process is shown in Figure 3-1 below.



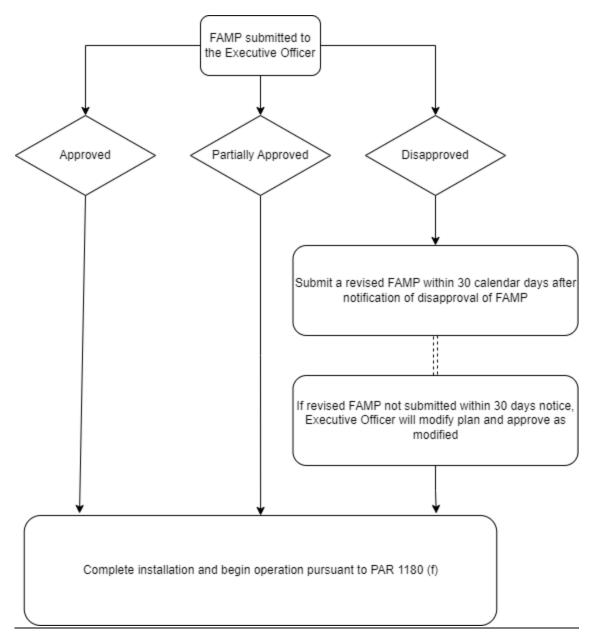


Figure 3-1: Plan Review Process Flowchart

Any FAMP or revised FAMP submitted under subdivision (e) will be made available for public review by the Executive Officer 14 calendar days prior to approval.

The review, approval, and modifications of FAMPs and revised FAMPS are subject to plan fees as specified in Rule 306 – Plan Fees.

PAR 1180 (h) – Web-based Fenceline Data Display and Notification Program

Subdivision (h) is a new subdivision for existing requirements specified in the existing guidelines. It lists the features that the web-based fenceline data display and notification program must have publicly available. The owner or operator of a facility is required to maintain a web-based fenceline data display and notification program. The owner or operator of a facility with an existing FAMP must meet requirements in subparagraphs (h)(1)(B), (h)(1)(C), and (h)(1)(D) within 30 calendar

days from the date of rule adoption and requirements in paragraph (h)(3) within 90 calendars from the date of rule adoption. The owner or operator of a facility without an existing FAMP, e.g., a new related facility that does not have the same board of directors or parent corporation as a facility with an existing FAMP must meet requirements in subparagraphs (h)(1)(B), (h)(1)(C), (h)(1)(D), and in paragraph (h)(3) upon commencing operation of a new Fenceline Air Monitoring System. A petroleum refinery that will include new related facilities in an existing FAMP must meet the requirements in subparagraphs (h)(1)(B), (h)(1)(C), (h)(1)(D), and paragraph (h)(3) pursuant to the compliance schedule in the rule; however, real-time and historical data for the new related facilities will not be available until the fenceline air monitoring systems have been installed and are in operation. Table 3-1 lists the data display requirements for the web-based fenceline data display programs.

Table 3-1: Web-based Fenceline Data Display Requirements

Data Display Requirement	Requirement to Comply Rule Reference
Description of all instances when an air pollutant was measured above a notification threshold, measurement techniques, notification thresholds, and type of notification threshold (health-based or information-based)	Pursuant to subparagraph (h)(1)(A)
Real-Time and historic concentrations, which includes at least five calendar years of data of all air pollutants measured on the fenceline air monitoring system including data quality flags	As required pursuant to paragraph (k)(1),
Real-time and historic wind speed and wind direction data	Pursuant to subparagraph (h)(1)(C)
Definition of data quality flags	Pursuant to paragraph (c)(3). Examples of Data Quality Flags include: Valid, Invalid, Suspect/Questionable
The most recently approved, or partially approved, FAMP and QAPP	As described in paragraph (c)(6) and subparagraph (c)(6)(C). A link to the document shall be accessible via the webbased system
Report(s) generated from Independent Audit conducted	Pursuant to subdivision (j)
Root Specific cause analysis	As required pursuant to paragraph (k)(2), (k)(3), and (k)(4)
Quarterly report	As required pursuant to paragraph (k)(5)

Data Display Requirement	Requirement to ComplyRule Reference
Corrective Action Plans	Pursuant to paragraph (j)(4)
Description of the air pollutants monitored by the fenceline air monitoring systems, their general health impacts, and a link to the Office of Health Hazard Assessment (OEHHA) online Air Chemical Database website	Pursuant to subparagraph (h)(1)(J)

The web-based fenceline notification system operated by the owner or operator of a facility shall automatically generate and send a notification as soon as technically feasible, but no later than 15 minutes after, any air pollutant in Table 1 is detected at a level that exceeds the applicable notification threshold in the approved or partially approved FAMP. At a minimum, the web-based fenceline data display and notification program shall include:

- A unique identification number for each notification generated
 - o The nomenclature/naming system is toat the owner or operator of the facility's discretion
 - The identification number must be unique to each <u>notification</u> event related to the <u>notification</u> exceedance
 - O A notification event in this context means the event that is initially triggered when a pollutant exceeds a notification threshold, potentially has additional notifications if the concentration increases past any of the follow-up notification levels and ends once it is measured below the notification threshold for 30 consecutive minutes.
- Facility name
- Location, site, date, and time of the exceedance
- Air pollutant name, concentration measured, and the notification threshold, and
- A link to the OEHHA Air Chemical database website to the specific air pollutant detected above the threshold
 - O Take benzene as an example, the link provided would be the following: https://oehha.ca.gov/air/chemicals/benzene

Notifications are also required as soon as technically feasible, but no later than 15 minutes from, each time the measured concentration of the air pollutant exceeds the follow-up notification threshold determined as below:

Follow – up Notification Threshold
= Applicable Notification Threshold
$$\times 2^{X}$$

Where X = 1, 2, 3, 4, and 8

These notifications have the same requirements as the initial exceedance notification, and would have the same identification number as the initial exceedance.

When the air pollutant is detected has been continuously detected at a level below the applicable notification threshold for 30 minutes or for two consecutive measurements, a follow up notification is required and shall include, at a minimum, what is listed in paragraph (h)(4).

The web-based fenceline data display and notification program must also include a mechanism for the public to opt-in to receive notifications or opt-out of fenceline notifications via email and/or text message. There must also be a mechanism for the public to provide comments or feedback to the facility, and for the facility to respond.

For text message notifications, the Guidelines include requirements for the web-based fenceline data display and notification program to include disclaimers to alert potential users of issues receiving text-based notifications:

- 1. The user holds sole responsibility for any fees that are incurred by the phone service provider by receiving text message notifications and
- 2. Text message notifications may be delayed due to available phone services or issues related to compatibility with different phone service providers.

PAR 1180 (i) – Fenceline Air Monitoring System Downtime or Malfunction

Subdivision (i) requires facilities to notify the Executive Officer about downtimes and malfunctions of the fenceline air monitoring system. This also includes downtimes and malfunctions of the web-based system.

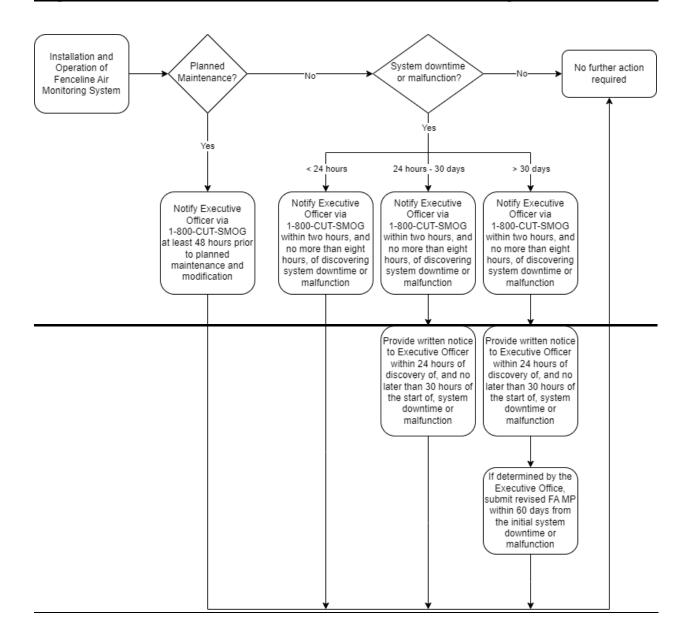
The owner or operator must call 1-800-CUT-SMOG® to notify the Executive Officer:

- 1. -At least 48 hours prior to a planned maintenance or modification. The notification must include the facility name, name of <u>the</u> monitor, and planned date(s) of occurrence(s). must be provided.
- 2. Within two hours of discovering, and no more than eight hours, of the start of downtime or malfunction, of discovering that fenceline air monitoring system described in the FAMP fails to provide Real-Time monitoring information for more than one hour. The notification must include the facility name, the part(s) of the impacted fenceline air monitoring system, the impacted data, the date(s) and time(s) of the occurrence(s), and the reason for the lapse in collecting and/or reporting the real-time air monitoring information.

Written notification to the Executive Officer is required if the fenceline air monitoring system downtime or malfunction lasts 24 hours or longer. The written notification must be submitted to the Executive Officer within 24 hours of discovery and no more than 30 hours from the start of the fenceline air monitoring system downtime or malfunction. Subparagraphs (i)(2)(A), (i)(2)(B), and (i)(2)(C) of PAR 1180 lists the information needed in the written notification. A revised FAMP must be submitted to the Executive Officer if the fenceline air monitoring system described in the FAMP fails to provide continuous, real-time monitoring information for more than 30 consecutive calendar days. An updated FAMP must be submitted no later than 60 calendar days from the initial fenceline air monitoring system downtime or malfunction. See PAR 1180(e)(4)(D).

The definition of a "Fenceline Air Monitoring System" in the rule includes the equipment that measures and records air pollutant concentrations and the data systems that process and store historical data; and public web-based fenceline data display and notification systems where data

are displayed and through which public fenceline notifications are issued. Therefore, a data system or fenceline notification system failure, downtime, or malfunction will be subject to the same notification requirement for equipment failure. A summary of the notifications required for fenceline air monitoring system failure is detailed in the figure below (<u>Figure 3-2</u>).



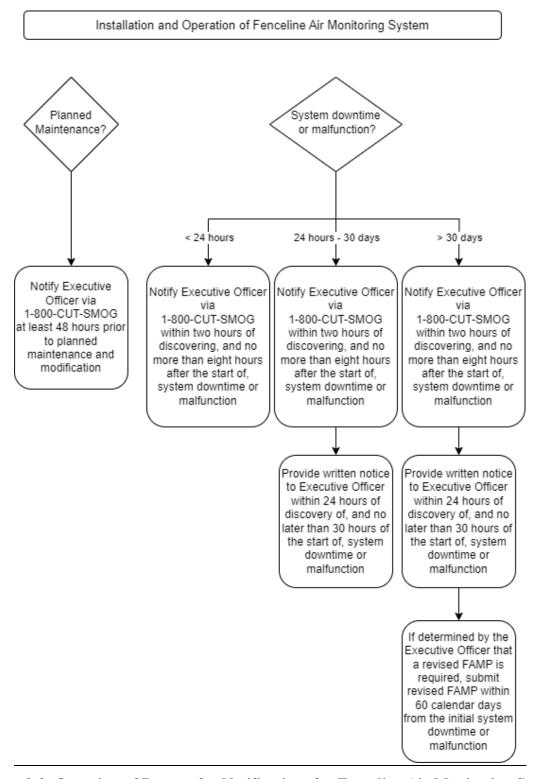


Figure 3-2: Overview of Process for Notifications for Fenceline Air Monitoring System

Downtime or Malfunction

PAR 1180 (j) – Independent Audits

Subdivision (j) is separated into the following categories and their corresponding paragraphs:

- 1. Independent audit requirements (j)(1) and (j)(2),
- 2. Independent audit schedule (j)(3),
- 3. Corrective action plan development and submittal (j)(4),
- 4. Corrective action plan approval process (j)(5),
- 5. Follow-up independent audit (j)(6),
- 6. Revised FAMP (j)(7), and
- 7. Plan review fees (j)(8)

South Coast AQMD will oversee an initial audit for the fenceline monitoring system at petroleum refineries. This initial audit is not covered by rule language. Based on the results of a Request for Proposals (RFP), South Coast AQMD selected a qualified contractor to develop an auditing protocol and implement the first independent audit of all existing Rule 1180 fenceline air monitoring systems.

PAR 1180 requires Ccurrent facility owners or operators must to cause an independent audit of their fenceline air monitoring systems to be conducted and completed according to an audit protocol approved by the Executive Officer. The independent audit shall be conducted by a qualified independent party, who will identify any deficiencies in the fenceline air monitoring system and quality assurance procedures and document the findings in an audit report. A qualified independent party for an independent audit must be a party that has relevant technical expertise in fenceline air monitoring systems but was not employee of the facility nor involved in the installation or operation of the fenceline monitoring system at the refinery. (Note, an installer or operator of a fenceline air monitoring system could be considered a qualified independent party for purposes of conducting a root specific cause analysis pursuant to subdivision subparagraph (jk)(4) (analysis after three exceedance events), so long as they meet the definition of qualified independent party set forth in PAR 1180(c)(12).-)

The audit report must be submitted to the Executive Officer and made available to the web-based fenceline data display and notification system within 90 calendar days after the audit has been completed.

There are separate schedules depending Audit schedules depend on the date of the fenceline air monitoring system installation. data and operations related to a facility See summarized Figure 3-3 Figure 3-3 summary below. Additional time will be allowed for related facilities that did not have fenceline air monitoring systems installed prior to this rule amendment. In addition, note, there are considerations for related facilities with the same parent company as a petroleum refinery that already operates a fenceline air monitoring system shall be included in the petroleum refinery's revised FAMP. For those facilities, the petroleum refinery will follow the same schedule as all facilities with fenceline air monitoring systems installed prior to rule adoption. Once the fenceline air monitoring systems have been installed at their related facilities, the audit schedule will align with the audit schedule for the petroleum refinery. Staff did not want to have the petroleum refinery and their related terminals or SRP on different audit schedules, so the fenceline air monitoring systems must be reviewed as one large system.

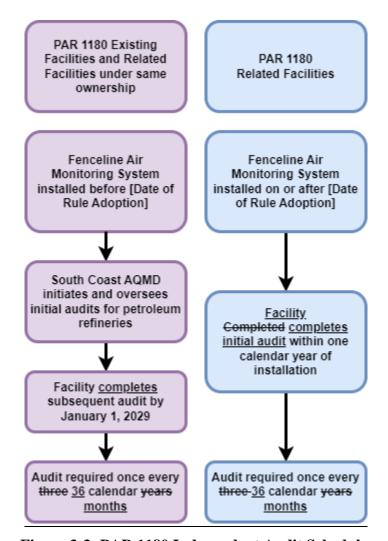


Figure 3-3: PAR 1180 Independent Audit Schedule

If the independent audit report identifies deficiencies, the facility owner or operator must develop a corrective action plan. The plan must address all deficiencies, unless corrective action would negatively affect safety. In that case, the facility may ask for an exemption from corrective action. Figure below summarizes the requirements for the corrective action plan.

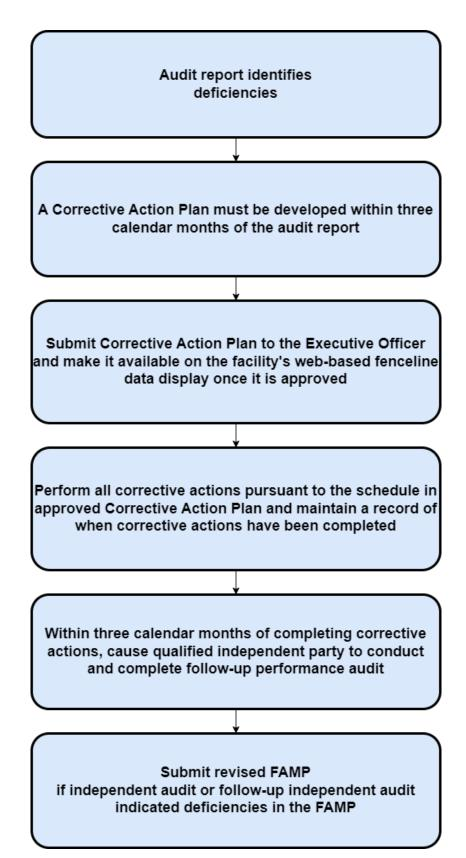


Figure 3-4: Summary of Corrective Action Plan Development, Approval, and Post-Approval Actions

The Executive Officer will notify the owner or the operator of a facility in writing whether a corrective action plan is approved or disapproved. If disapproved, the facility is required to submit a revised corrective action plan within 14 calendar days after notification of disapproval of the corrective action plan. Deficiencies outlined in the disapproval letter must be addressed and included in the revised corrective action plan. If the owner or operator, however, does not respond to the disapproval letter within 30 calendar days, the Executive Officer will modify and approve it as modified.

Within three calendar months of completing all corrective actions, the owner or operator of a facility must cause a follow-up independent audit and audit report. This audit report must be signed by the qualified independent party that the statements in the audit report and all attachments and materials are true, accurate, and complete. In addition, the audit report must be submitted to the Executive Officer and made available on the web-based fenceline data display and notification system within 90 calendar days after the follow-up audit has been performed. If the follow-up independent audit identifies more deficiencies, a corrective action plan must be developed and approved according to the corrective action plan development process in paragraph (j)(4) and approval process in paragraph (j)(5).

If the independent audit identifies deficiencies in the FAMP, the owner or operator of the facility must submit a revised FAMP to the Executive Officer within 60 calendar days according to subparagraph (e)(4)(E).

PAR 1180 (k) – Recordkeeping, Reporting, and Root-Specific Cause Analysis

Subdivision (k) requires the facility to keep five calendar years of records for all information required in this rule and requires the information to be made available to the Executive Officer upon request. Records for at least the two most recent years must be kept onsite.

<u>Figure 3-5</u> below summarizes the requirements for the <u>root specific</u> cause analysis when an air pollutant listed in Table 1 is measured above the notification threshold on a facility fenceline air monitoring system.

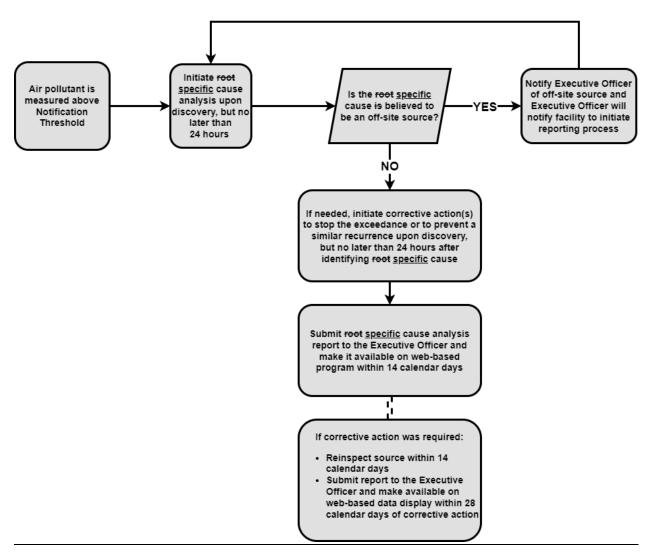


Figure 3-5: Root-Specific Cause Analysis Process Flow

The <u>root specific</u> cause analysis must be initiated upon discovery, but no later than 24 hours of the measured exceedance, where <u>t</u>The source(s) of the air pollutant must be determined using techniques such as: visual inspection, optical gas imaging, leak inspection using EPA Method 21, and/or any other test or monitoring method approved by the Executive Officer. Corrective actions must also be initiated, if possible, upon discovery, but no later than 24 hours of the measured exceedance.

If the source of the exceedance is determined to be an off-site source, the facility must notify the Executive Officer and provide the basis of the determination by calling 1-800-CUT SMOG® no later than 24 hours of determination of cause the sourceand provide the basis of the determination. The Executive Officer will notify the responsible facility. If the responsible facility is a PAR 1180 facility, it must initiate the root specific cause analysis process outlined in subparagraph (k)(3)(A), (k)(3)(B), and (k)(3)(C). The owner or operator of the Facility shall: 1) initiate a root specific cause analysis within 24 hours of being notified their facility is the cause of the air pollutant emissions, 2) initiate corrective actions, if applicable, no later than 24 hours of identifying the root specific

cause, and 3) submit a <u>root specific</u> cause analysis report to the South Coast AQMD and make it available on the web-based program within 14 calendar days of identifying the <u>root specific</u> cause.

The <u>root_specific</u> cause analysis report prepared by the responsible party must be submitted to the Executive Officer and made available on the web-based program within 14 calendar days of identifying the <u>root_specific</u> cause. Subparagraph (k)(2)(D) lists what the <u>root_specific</u> cause analysis report must include at a minimum.

If the <u>root_specific</u> cause analysis required corrective action, the owner or operator of a facility must conduct a reinspection of the source within 14 calendar days of the corrective action. Subsequently, the owner or operator of the facility must submit the reinspection report to the Executive Officer and make the report available on the refinery fenceline monitoring webpage within 28 calendar days of the corrective actions.

One event is defined as an instance where an air pollutant in Table 1 is measured above the applicable notification threshold on a facility fenceline air monitoring system within a sevencalendar-day period. -If three separate events that require root-specific cause analyses within the same calendar year indicate the same cause, or the cause cannot be determined, for the same air pollutant by the same monitor of the fenceline air monitoring system, the owner or operator of the facility shall cause a qualified independent party within 14 calendar days to conduct a root specific cause analysis of the most recent occurrence. A root-specific cause analysis may involve installation of additional, temporary monitors to identify the source of the air pollutants. The qualified independent party must have relevant technical expertise in refinery operations or fenceline air monitoring systems. The root specific cause analysis shall determine the corrective actions that could prevent recurring exceedances of the air pollutant threshold. Similarly, the root specific cause analysis report must be certified by a qualified independent party and submitted to the Executive Officer within 14 calendar days of the root specific cause analysis that was conducted. If there are corrective actions, they must be initiated as soon as practicable, but no later than 24 hours of identifying the specific cause. Additionally, a reinspection of the source must be completed within 14 calendar days of the corrective action and a report of the corrective actions and root-specific cause analysis must be submitted to the Executive Officer and posted on the refinery fenceline monitoring webpage within 28 calendar days of the corrective action.

Quarterly reports are an existing requirement specified by the existing guidelines. Current Rule 1180 facilities are posting the quarterly reports on their data display websites. For streamlining, staff moved the specifications to the rule and require a report due date 60 calendar days after the conclusion of each quarter.

PAR 1180 (l) – Community Air Monitoring Fees

Subdivision (1) lists the fees associated with the installation of a refinery-related community air monitoring system in addition to permit and other fees authorized to be collected. Petroleum refineries have paid the phase one and phase two fees pursuant to existing requirements. -These existing requirements have been deleted from PAR 1180 as they have been met. PAR 1180 provides the new required fees that addresses the cost of installing new community air monitors. Petroleum refineries must pay the fee no later than January 31, 2025. Related facilities must pay the fees by two phases, no later than January 31, 2025, for phase one implementation, and January 31, 20162026, for phase two implementation. Petroleum refineries are responsible for paying fees for themselves and their related facilities as stated in the requirements in subdivision (1). For instance, Tesoro Refining and Marketing Company, LLC is responsible to pay fees for the

petroleum refineries, Tesoro Carson (Facility ID 174655) and Tesoro Wilmington (Facility ID 800436), and their related facilities, Tesoro SRP (Facility ID 151798) and Tesoro Carson Crude Terminal (Facility ID 174694). Annual operating and maintenance fees for the community air monitoring system are to be paid pursuant to Rule 301. -For existing Rule 1180 facilities, annual operating and maintenance fees are already included in Rule 301. Once the additional community monitoring systems are installed to support the related facilities, Rule 301 will be amended to include annual operating and maintenance fees for the PAR 1180 related facilities. Note, these fees are paid in addition to permit and other fees otherwise authorized to be collected from such facilities. Table below specifies the fees to be paid by each facility.

The detailed <u>fee estimated costs</u> for existing petroleum refineries air monitoring station upgrades (PAR 1180 Table 2), full <u>air monitoring</u> station for PAR 1180 related facilities, and VOC/<u>hydrogen</u> sulfide (H₂S) community air monitoring station are detailed in the table below:

Table 3-2: PAR 1180 Refinery-Related Community Air Monitoring System Itemized CostsFees

	PAR 1180 Petroleum Refineries	PAR 1180 Related Facilities Full Station	PAR 1180 Related Facilities VOC/H ₂ S
PM Analyzers	\$60,000	\$60,000	N/A
Optical Multi Pollutant Analyzers	N/A	\$250,000	\$250,000
Metal Monitor	\$220,000	N/A	N/A
H ₂ S Analyzer	N/A	20,000	20,000
BC Analyzer	N/A	N/A	N/A
Auto Gas Chromatography	N/A	\$80,000	\$80,000
Met Station	N/A	\$20,000	\$20,000
Data System	\$10,000*	\$30,000	\$30,000
Zero Air Generator	N/A	\$10,000	\$10,000
Dilution System	N/A	\$15,000	\$15,000
Installation Labor cost	\$19,728	\$32,993	\$28,912
South Coast AQMD Staff Labor cost	\$66,868	\$111,830	\$97,996
Site Preparation	N/A	\$140,000	\$140,000
Total	\$376,596	\$769,824	\$691,90 7 <u>8</u>

^{*}Data system upgrade

Table 3-3: PAR 1180 Refinery-Related Community Air Monitoring System Fees

Facility ID	Facility Name	Location	Number of Community Air Monitoring Stations	Fees Due no later than January <u>3</u> 1, 2025
174655	Tesoro Carson	Carson	2	\$753,192
800436	Tesoro Wilmington	Wilmington	1	\$376,596
800030	Chevron (El Segundo)	El Segundo	2	\$753,192
171109	Phillips 66 Company (Carson)	Carson	1	\$376,596
171107	Phillips 66 Company (Wilmington)	Wilmington	1	\$376,596
181667	Torrance Refining Company (Torrance)	Torrance	2	\$753,192
800026	Valero (Ultramar Inc.)	Wilmington	1	\$376,596

Effective Date and Fee

Table 3-4: PAR 1180 Related Community Air Monitoring System Fees for Related Facilities

Requirement Number of No later No later **Facility Facility Name Community Air** than than Location ID (Permit Name) **Monitoring** January 31, January 31, **Stations** 2025 2026 Air Products 3417 Carson (Air Prod Carson 1/3 full station \$76,982 \$179,626 & Chem Inc.) Air Products Wilmington (Air 101656 Wilmington 1/3 full station \$76,982 \$179,626 Products and Chemicals Inc.) Tesoro SRP (Tesoro Refining 151798 Carson 1/3 full station \$76,982 \$179,626 and Marketing Company, LLC) Kinder Morgan (Kinder Morgan 1/2 VOC+H₂S \$104,882103 \$244,724242 800057 Carson Liquids station ,786 ,168 Terminals, LLC) Tesoro Carson Terminal (Tesoro 1/2 VOC+H₂S \$104,882103 \$244,724242 174694 Carson Logistics, Carson station <u>,786</u> ,168 Crude Terminal)

PAR 1180 (m) - Compliance

Subdivision (m) clarifies that the petroleum refinery is ultimately the responsible party when it comes to complying with the requirements of the rule for the related facilities with the same board of directors or parent corporation as the petroleum refinery. That means the petroleum refinery will not only include their related facilities in the revised FAMP, but also will comply with the data display, notification, reporting, notification, independent audit, and all other requirements that are applicable to their related facilities. In addition, once a FAMP is approved or partially approved by the Executive Officer, the owner or operator of a facility must comply with all portions of the FAMP.

PAR 1180 (n) – Exemptions

The exemption subdivision includes provides exemptions to some or all provisions in the rule. The following parties are exempt from PAR 1180:

- 1. An owner or operator of a refinery subject to Rule 1180.1 (as staff developed Rule 1180.1 to include requirements for the smaller refineries);
- 2. An owner or operator of a terminal with a total tank storage capacity less than 310,000 barrels (because these terminals which has have low reported annual emissions as discussed in Chapter 2 for the under applicability); and
- 3. An owner or operator of a related facility located entirely within the boundary of a petroleum refinery,—(given the entire fenceline of their facilities are within the petroleum refinery's existing real-time fenceline air monitoring system).

There is also a limited exemption included to allow for downtime of an existing fenceline air monitoring systems if the downtime is needed to install new monitoring technologies required in this amendment.

1. An owner or operator of a facility is exempt from operating the fenceline air monitoring systems if the operation of existing fenceline air monitoring equipment is disrupted by the required installation of new fenceline air monitoring equipment to measure any air pollutant in Table 1 that was not addressed in the facility's previous FAMP and complies with the notification requirement pursuant to subdivision (h) for 96 hours in a calendar year.

Also included in the subdivision are several air pollutants that facilities do not need to monitor for as they are not emitted from their facilities. Based on the discussion in Chapter 2, the following parties are exempt from monitoring one or more compounds from Table 1 as listed below:

- 1. An owner or operator of a facility is exempt from monitoring hydrogen fluoride if hydrogen fluoride is not used or stored at the facility. This is not a new exemption, previously it was a footnote to Table 1;
- 2. An owner or operator of a related facility is exempt from monitoring black carbon and metal compounds (cadmium, manganese, and nickel); and
- 3. An owner or operator of a terminal is exempt from monitoring all the compounds in Table 1, besides volatile organic compounds (VOCs) and hydrogen sulfide.

CHAPTER 4: PROPOSED RULE 1180.1 INTRODUCTION PROPOSED RULE 1180.1

INTRODUCTION

PR 1180.1 holds several parallels to PAR 1180 since PR 1180.1 was developed to address refineries exempt by the original Rule 1180 adopted December 1, 2017. The original Rule 1180 exempted refineries that had a maximum <u>processing</u> capacity of <u>processing</u> less than 40,000 barrels per day of crude oil. PR 1180.1 will apply to smaller refineries and refineries processing alternative feedstocks, regardless of the throughput capacity. The differences between the two rules are summarized in <u>Table 4-1Table 4-1</u>.

Table 4-1: Summary of Differences Between PAR 1180 and PR 1180.1

Subdivision	Title	Difference from PAR 1180
a	Purpose	None
b	Applicability	Applies to smaller refineries that refine crude oil, Alternative Feedstocks, or both
c	Definitions	Includes Alternative Feedstock, Refine, and Refinery
d	Plan Requirements	None
e	Plan Submittal Deadlines	Timeline for plan submittals
f	Fenceline Air Monitoring Compliance Schedule	Installation schedule
g	Plan Review Process	None
h	Web-based Fenceline Data Display and Notification Program	None Timeline for implementation
i	Notifications to the Executive Officer for Fenceline Air Monitoring System Downtime	None
j	Independent Audit	None
k	Recordkeeping, Reporting, and Root Specific Cause Analysis	None
1	Community Air Monitoring Fees	Fee schedule
m	Compliance	Does not include the reference to related facilities
n	Exemptions	PAR 1180 Refineries are exempt
Table 1	Air Pollutants and Notification Thresholds to be Addressed by FAMPs	Metals and Black Carbon not required for 1180.1 facilities
Table 2	Refinery-Related Community Air Monitoring System Fees	Specifies the fees for each PR 1180.1 facility

PROPOSED RULE 1180.1

The differences between PAR 1180 and PR 1180.1 are discussed below. Several key concepts are derived from PAR 1180 and modified for PR 1180.1 refineries.

PR 1180.1 (a) – **Purpose**

The purpose of PR 1180.1 is the same as PAR 1180.

PR 1180.1 (b) – Applicability

One key difference between PAR 1180 and PR 1180.1 is the applicability provision. PR 1180.1 applies to Refineries that refine crude oil, alternative feedstocks, or both crude oil and alternative feedstocks. PR 1180.1 does not apply to Facilities subject to PAR 1180. In short, the intention of PR 1180.1 is to apply to the facilities refineries exempted by PAR 1180. Table 2-3Table 2-3Chapter 2 lists the refineries that will be subject to PR 1180.1.

PR 1180.1 (c) – **Definitions**

PR 1180.1 definitions include asphalt plant, alternative feedstock, refine, and refinery, which help differentiate the applicability provisions of PR 1180.1 and PAR 1180.

PR 1180.1 (d) - Plan Requirements

Similar to PAR 1180, PR 1180.1 subdivisions (d) through (k) establish requirements for fenceline air monitoring plan submittal, the fenceline air monitoring system, the air monitoring plan review process, web-based fenceline data display and notification program, notifications to the Executive Officer for Fenceline Air Monitoring System downtime, independent audits, recordkeeping, and reporting, specific cause analysis, community air monitoring fees, and exemptions. As summarized in <u>Table 4-1 Table 4-1</u>, PR 1180.1 is identical with PAR 1180 for majority of the requirements, including subdivision (d). The sections below discuss the key differences between PR 1180.1 and PAR 1180, which are the provisions on schedules for plan submittal, installation, and fees.

PR 1108.1 (e) – Plan Submittal Deadlines

PR 1180.1 refineries are all new facilities without an existing FAMP. They have 12 calendar months from [Date of Rule Adoption] to submit a FAMP (the initial FAMP). For future revisions of an existing FAMP for planned or unplanned administration or equipment changes, or deficiencies identified, the required timelines for PR 1180.1 refineries are the same as for PAR 1180 facilities.

PR 1180.1 (f) – Fenceline Air Monitoring System Installation Compliance Schedule

PR 1180.1 refineries would have up to 24 calendar months after their new FAMP is approved or partially approved to complete installation and begin operation of a real-time fenceline air monitoring system. If a FAMP revision is required pursuant to paragraph (e)(2), PR 1180.1 refineries shall complete installation no later than six calendar months after the Executive Officer approves or partially approves a revised FAMP.

Refineries subject to PR 1180.1 are granted additional installation time compared to PAR 1180 facilities. PR 1180.1 refineries will be designing and installing fenceline air monitoring systems for the first time. Establishing these installations and ensuring their effectiveness presents a considerable challenge, unlike PAR 1180 facilities, which already have established systems in place.

PR 1180.1 (g) – Plan Review Process

As summarized in Table 4-1, the requirements in PR 1180.1(g) is identical to PAR 1180 for these requirements.

PR 1180.1 (h) – Web-based Fenceline Data Display and Notification Program

The owner or operator of a PR 1180.1 refinery must comply with subparagraph (h)(1)(B), (h)(1)(C), and (h)(1)(D) and paragraph (h)(3) before commencing operation of a new Fenceline Air Monitoring System.

PR 1180.1 (i) - (k)

As summarized in Table 4-1, the requirements in PR 1180.1(i) – (k) are identical to PAR 1180 for these requirements.

PR 1180.1 (l) – Community Air Monitoring Fees

Subdivision (l) provides two implementation phases and deadlines for when Refineries must submit payment to the South Coast AQMD. The implementation has been divided into two phases to spread out the cost for a facility; a similar approach to the fees specified in was taken in 2017 for payments by existing petroleum refineries in the original Rule 1180. The Phase 1 implementation fee can cover the capital investment of the equipment and site preparation, while the Phase 2 implementation fee will fund the rest of the installation. Phase One implementation requires a minimum payment to be made to the South Coast AQMD no later than January 31, 2025. Phase Two implementation requires the remaining balance to be paid to South Coast AQMD no later than January 31, 2026. The combined cost amount of Phase One and Phase Two fees for each facility is the estimated cost for one community monitoring station. PR 1180 Table 2 lists the Phase One and Phase Two fees for each refinery. Note, the community air monitoring fees required by paragraph (l)(1) are in addition to permit and other fees authorized to be collected from refineries.

The detailed <u>fee costs</u> for PR 1180.1 refineries community air monitoring station<u>s</u> <u>upgrades</u> (PR 1180.1 Table 2), are <u>detailed provided</u> in the table below:

Table 4-2: PAR 1180 Refinery-Related Community Air Monitoring System Itemized FeesCosts

	PR 1180.1 Refineries
PM Analyzers	\$60,000
Optical Multi Pollutant Analyzers	\$250,000
Metal Monitor	N/A
H ₂ S Analyzer	\$20,000
BC Analyzer	N/A
Auto Gas Chromatography	\$80,000
Met Station	\$20,000
Data System	\$30,000

Zero Air Generator	\$10,000
Dilution System	\$15,000
Installation Labor cost	\$32,993
South Coast AQMD Staff Labor cost	\$111,830
Site Preparation	\$140,000
Total	\$769,823

Table 4-3: PR 1180.1 Community Air Monitoring Fees

Facility ID	Facility Name	Location	Phase One Implementation (No later than January <u>3</u> 1, 2025)	Phase Two Implementation (No later than January <u>3</u> 1, 2026)
187165	AltAir Paramount (Paramount)	Paramount	\$230,947	\$538,876
800080	LTR dba World Oil Refining (South Gate)	South Gate	\$230,947	\$538,876
800393	Valero Wilmington Asphalt Plant (Wilmington)	Wilmington	\$230,947	\$538,876

PR 1180.1 (m) – Compliance

Once a FAMP is approved or partially approved by the Executive Officer, the owner or operator of a Facility must comply with all portions of the FAMP.

PR 1180.1 (n) – Exemptions

Petroleum refineries subject to PAR 1180 are exempt from PR 1180.1. Additionally, the owner or operator of a refinery is exempt from the requirement of operating a real-time fenceline air monitoring system for 96 hours if new fenceline air monitoring equipment is installed to address any air pollutant in Table 1 orand the facility complies with the notification requirement in subdivision (i). This situation could occur if real-time PAH monitoring technology became available that the refineries were required to install.

CHAPTER 5: IMPACT ASSESSMENT

AFFECTED SOURCES
EMISSION IMPACTS
SOCIOECONOMIC IMPACT ASSESSMENT
CALIFORNIA ENVIRONMENTAL QUALITY ACT (CEQA)
DRAFT FINDINGS UNDER HEALTH AND SAFETY CODE
COMPARATIVE ANALYSIS

<u>Chapter 5</u> <u>Impact Assessment</u>

AFFECTED SOURCES

PAR 1180

PAR 1180 applies to petroleum refineries and facilities with operations related to petroleum refineries located on contiguous or adjacent properties. Based on South Coast AQMD permits and information provided by facilities, there are seven petroleum refineries and several facilities with operations related to petroleum refineries that would be affected by PAR 1180 as listed in the table below.

Table 5-1: PAR 1180 Affected Sources

Facility ID	Facility Name	Location	Type of Facility
	Petroleum Refinerie	es s	
174655	Tesoro Carson (Tesoro Refining & Marketing Co, LLC)	Carson	Petroleum Refinery
800436	Tesoro Wilmington (Tesoro Refining & Marketing Co, LLC)	Wilmington	Petroleum Refinery
171109	Phillips 66 Carson (Phillips 66 Company/Los Angeles Refinery)	Carson	Petroleum Refinery
171107	Phillips 66 Wilmington (Phillips 66 Company/LA Refinery Wilmington Pl)	Wilmington	Petroleum Refinery
800030	Chevron, (Chevron Products Co.)	El Segundo	Petroleum Refinery
181667	Torrance (Torrance Refining Company LLC)	Torrance	Petroleum Refinery
800026	Valero (Ultramar Inc.)	Wilmington	Petroleum Refinery
	Related Facilities		
151798	Tesoro SRP (Tesoro Refining & Marketing Co, LLC)	Carson	Related Operations
101656	Air Products Wilmington (Air Products and Chemicals)	Wilmington	Related Operations
3417	Air Products Carson (Air Products and Chemicals)	Carson	Related Operations
174694	Tesoro Logistics, Carson Crude Terminal	Carson	Related Operations
800057	Kinder Morgan Liquids Terminal LLC	Carson	Related Operations

PR 1180.1 applies to refineries that refine crude oil, alternative feedstocks, or both crude oil and alternative feedstocks that are not subject to PAR 1180. Based on South Coast AQMD permits, there are three refineries that would be affected by PR 1180.1:

Facility Facility Name Location Type ID 800393 Valero Wilmington Wilmington Asphalt Plant Asphalt Plant 800080 LTR dba World Oil South Gate Asphalt Plant Refining AltAir Paramount Alternative 187165 Paramount LLC Feedstock

Table 5-2: PR 1180.1 Affected Sources

EMISSION IMPACTS

PAR 1180 and PR 1180.1 do not directly reduce emissions from facilities. However, even though quantifiable emissions reduction will not result from the rules, indirect emissions benefits may be realized. Indirect emissions reductions are achieved through early detection of leaks or malfunctions and quick action to control such fugitive emissions or make corrections.

SOCIOECONOMIC IMPACT ASSESSMENT

A socioeconomic impact assessment will be conducted and released for public review and comment at least 30 calendar days prior to the South Coast AQMD Governing Board Hearing on PAR 1180 and PR 1180.1, which is anticipated to be heard on January 5, 2024 (subject to change). A Draft Socioeconomic Impact Assessment for the proposed project was released for public review and comment on December 5, 2023. For a copy of the Final Socioeconomic Impact Assessment, please refer to Attachment J of the January 5, 2024, Governing Board package.

CALIFORNIA ENVIRONMENTAL QUALITY ACT (CEQA)

Pursuant to the California Environmental Quality Act (CEQA) Guidelines Sections_15002(k) and 15061, the proposed project (PAR 1180, and PR 1180.1, and Proposed Amended Rule 1180 and Proposed Rule 1180.1 Fenceline Air Monitoring Plan Guidelines) is exempt from CEQA pursuant to CEQA Guidelines Sections 15061(b)(3) and 15306. Further, there is no substantial evidence indicating that any of the exceptions in CEQA Guidelines Section 15300.2 apply to the proposed project. A Notice of Exemption will be prepared pursuant to CEQA Guidelines Section 15062, and if the proposed project is approved, the Notice of Exemption will be filed with the county clerks of Los Angeles, Orange, Riverside, and San Bernardino counties, and with the State Clearinghouse of the Governor's Office of Planning and Research.

DRAFT FINDINGS UNDER HEALTH AND SAFETY CODE

Requirements to Make Findings

Health and Safety Code Section 40727 requires that prior to adopting, amending or repealing a rule or regulation, the South Coast AQMD Governing Board shall make findings of necessity,

authority, clarity, consistency, non-duplication, and reference based on relevant information presented at the public hearing and in the staff report.

Necessity

There is a need to adopt PAR 1180 and PR 1180.1 to address issues identified in the SJVAPCD and South Coast AQMD lawsuits, by removing the 40,000-bpd exemption, and including facilities with operations related to petroleum refineries located on contiguous or adjacent properties and refineries that refine alternative feedstocks. PAR 1180 and PR 1180.1 are also needed to provide more specifications on the compliance schedule, web-based fenceline data display and notification program, independent audits, and quarterly reports. Further, PAR 1180 and PR 1180.1 are needed to set notification thresholds for several new air pollutants and air pollutants with historical fenceline monitoring data and require root_specific cause analysis of threshold exceedances and corrective action and community air monitoring fees for new facilities and for existing Rule 1180 facilities.

Authority

The South Coast AQMD Governing Board has authority to adopt PAR 1180 and PR 1180.1 pursuant to Health and Safety Code Sections 40000, 40001, 40440, 40441, 40702, 40725 through 40728, 41508, 41700 and 42705.6.

Clarity

PAR 1180 and PR 1180.1 are written or displayed so that its meaning can be easily understood by the persons directly affected by it.

Consistency

PAR_1180 and PR 1180.1 are in harmony with and not in conflict with or contradictory to, existing statutes, court decisions or state or federal regulations.

Non-Duplication

PAR_1180 and PR 1180.1 do not impose the same requirements as any existing state or federal regulation and <u>it</u> is necessary and proper to execute the powers and duties granted to, and imposed upon, the South Coast AQMD.

Reference

By adopting PAR 1180 and PR 1180.1, the South Coast AQMD Governing Board will be implementing, interpreting, or making specific the provisions of the Health and Safety Code Sections 39002, 40001, 40702, and 42705.6 (refinery air monitoring) and Federal Clean Air Act Section 116 (Retention of State authority).

INCREMENTAL COST-EFFECTIVENESS

Health and Safety Code Section 40920.6 requires an incremental cost-effectiveness analysis for Best Available Retrofit Control Technology (BARCT) rules or emission reduction strategies when there is more than one control option that would achieve the emission reduction objective of the proposed amendments, relative to ozone, carbon monoxide, sulfur oxides, NOx, and their precursors. PAR 1180 and PR 1180.1 do not include new BARCT requirements; therefore, this provision does not apply to the proposed project.

<u>Chapter 5</u> <u>Impact Assessment</u>

COMPARATIVE ANALYSIS

Health and Safety Code Section 40727.2 requires a comparative analysis when South Coast AQMD proposes to adopt, amend, or repeal a rule or regulation. The comparative analysis is made relative to existing federal requirements, existing or proposed South Coast AQMD rules and air pollution control requirements and guidelines that apply to the same equipment or source type. As such, a comparative analysis for PAR 1180 and PR 1180.1 is provided in the following tables.

Table 5-3: Comparison of PAR 1180 and PR 1180.1 with Health and Safety Code § 42705.6 and U.S. EPA 40 CFR § 63.658

Rule Element	PAR 1180	PR 1180.1	Health and Safety Code § 42705.6 ¹⁸	US EPA-40 CFR § 63.658 ¹⁹
Applicability	Petroleum refineries and related facilities.	Refineries that refine crude oil, alternative feedstocks, or both crude oil and alternative feedstocks (facilities exempted by PAR 1180)	- Petroleum Refineries	Petroleum refineries that are a major source as defined by section 112(a) of the Clean Air Act; and emit or have equipment containing or contacting one or more specified hazardous air pollutants
Required air pollutants for monitoring	- Sulfur dioxide, oxides of nitrogen-oxides, PM10, PM2.5, total VOCs, formaldehyde, acetaldehyde, acrolein, 1,3 butadiene, naphthalene, PAHs, styrene, benzene, toluene, ethylbenzene, xylenes, metals (cadmium, manganese, nickel), hydrogen sulfide, carbonyl sulfide, ammonia, black carbon, hydrogen cyanide, hydrogen fluoride	 Sulfur dioxide, <u>oxides of</u> nitrogen <u>oxides</u>, PM10, PM2.5, total VOCs, formaldehyde, acetaldehyde, acrolein, 1,3 butadiene, naphthalene, PAHs, styrene, benzene, toluene, ethylbenzene, xylenes, hydrogen sulfide, carbonyl sulfide, ammonia, hydrogen cyanide 	Not specified (compounds emitted to the atmosphere from refinery processes, as determined by the district; in accordance with guidance developed by the district)	- Benzene

¹⁸ Health and Safety Code § 42705.6, available at: https://codes.findlaw.com/ca/health-and-safety-code/hsc-sect-42705-6/#

 $^{^{19} \ \}underline{\text{US-EPA-40 CFR}}\ \S\ 63.658, \\ \text{July 2022, available at: https://www.govinfo.gov/content/pkg/CFR-2022-title40-vol12/pdf/CFR-2022-title40-vol12-sec63-658.pdf$

Rule Element	PAR 1180	PR 1180.1	Health and Safety Code § 42705.6 ¹⁸	US EPA-40 CFR § 63.658 ¹⁹
Plan Requirements	A facility shall revise an existing Fenceline Air Monitoring Plan (FAMP) or shall prepare a FAMP in accordance with the Rule 1180 and Rule 1180.1 Fenceline Air Monitoring Plan Guidelines	- Same requirements as PAR 1180	 A district shall design, develop, install, operate, and maintain the refinery-related community air monitoring system, which shall be operated and maintained in accordance with guidance from the appropriate district The refinery-related community air monitoring system shall include equipment capable of measuring compounds emitted to the atmosphere from refinery processes, as determined by the appropriate district On or before January 1, 2020, the owner or operator of a petroleum refinery shall develop, install, operate, and maintain a fence-line monitoring system in accordance with guidance developed by the appropriate district 	- The owner of operator must develop and submit a site-specific monitoring plan for approval according to the requirements in paragraph (i) of this section
Plan Submittal Deadline	 At least 12 calendar months <u>prior to commencing</u> <u>operations at a new refinery</u> No later than seven calendar months after [Date of Rule 	Submit to the Executive Officer a written FAMP nNo later than one year12 calendar months after [Date of Rule Adoption], or at	 No provision 	 No provision

Rule Element	PAR 1180	PR 1180.1	Health and Safety Code § 42705.6 ¹⁸	US EPA-40 CFR § 63.658 ¹⁹
	Adoption] for a petroleum refinery with an existing FAMP to update their systems or include new related facilities with common ownership - No later than 12 calendar months after [Date of Rule Adoption] for a facility without an existing FAMP - Ten to sixty calendar days to submit a revised FAMP addressing issues specified in the rule, which include planned and unplanned modification, system malfunction, and deficiency identified by independent audit or root-specific cause analysis	least one year 12 calendar months prior to commencing operations at a new refinery - Ten to sixty calendar days to submit a revised FAMP addressing issues specified in the rule, which include planned and unplanned modification, system malfunction, and deficiency identified by independent audit or specific cause analysis - Same FAMP requirements as PAR 1180		

Rule Element	PAR 1180	PR 1180.1	Health and Safety Code § 42705.6 ¹⁸	US EPA-40 CFR § 63.658 ¹⁹
Monitoring Technologies or Test Methods	As specified in the Guidelines, Regreal-time monitoring (e.g., measurement every 5-minute) using: Point monitors measuring black carbon, hydrogen sulfide, PM/PM2.5, and metals Open-Path technologies including Fourier-transform infrared spectroscopy (FTIR) and Ultra-Violet Differential Optical Adsorption Spectrometer (UV-DOAS) for other air pollutants	As specified in the Guidelines, Rreal-time monitoring (e.g., measurement every 5-minute) using: Point monitors measuring; hydrogen sulfide, and PM/PM2.5 Open-Path technologies including Fourier-transform infrared spectroscopy (FTIR) and Ultra-Violet Differential Optical Adsorption Spectrometer (UV-DOAS) for other air pollutants	In accordance with guidance from the appropriate district	 Conduct sampling along the facility property boundary and analyze the samples in accordance with Methods 325A and 325B Alternative test methods capable of real time measurements, open path instruments Alternative method must be validated according to Method 301
Fenceline Air Monitoring System Installation and Ceompliance Sschedule	 Complete installation and begin operation of a real-time fenceline air monitoring system in accordance with the approved or partially approved FAMP: Beginning no later than 158 calendar months after a FAMP submitted No later than six calendar months after the Executive Officer approves, or partially approves, an updated FAMP Prior to commencing operations at a new facility 	 Complete installation and begin operation of a real-time fenceline air monitoring system in accordance with the approved or partially approved FAMP: Facility without an existing FAMP: no later than two-24 calendar years months after a FAMP submitted Facility with an existing FAMP: no later than six calendar months after a FAMP submitted 	 On or before January 1, 2020, the owner or operator of a petroleum refinery shall develop, install, operate, and maintain a fence-line monitoring system in accordance with guidance developed by the appropriate district 	- By January 29, 2018 refineries are required to install fenceline air monitoring systems

Rule Element	PAR 1180	PR 1180.1	Health and Safety Code § 42705.6 ¹⁸	US EPA-40 CFR § 63.658 ¹⁹
		- Prior to commencing operations at a new Refinery		
Plan Review Process	 The Executive Officer shall notify the owner or operator in writing whether the FAMP is approved, partially approved, or disapproved Determination of approval status for the fenceline air monitoring plan shall be based on, at a minimum, submittal of information that satisfies the criteria set forth in rule and guidelines 	- Same requirements as PAR 1180	- No provision	 The EPA administrator is required to approve site-specific monitoring plans within 90 days of receipt If the EPA Administrator disapproves the plan for deficiencies the petroleum refinery owner or operator is provided 90 days to resubmit the plan The plan is considered approved if the EPA administrator approves the plan in writing or fails to disapprove the plan in writing Approval of the site-specific plan will be based on completeness, accuracy and reasonableness of the request
Web-based Fenceline Data Display and Notification Program	 Maintain a web-based fenceline data display and notification program to display, store, which includes at least five calendar years of data and shall, at a minimum: Automatically generate and issue a notification no longer later than 15 minutes after any 	– Same requirements as PAR 1180	 The district and the owner or operator of a petroleum refinery shall collect real- time data from the refinery- related community air monitoring system and the fence-line monitoring system and shall maintain records of that data. To the extent 	– No provision

Rule Element	PAR 1180	PR 1180.1	Health and Safety Code § 42705.6 ¹⁸	US EPA-40 CFR § 63.658 ¹⁹
	air pollutant listed in Table 1 exceeds the applicable notification thresholds - Include a mechanism for public to opt-in to (and opt-out of) fenceline notifications - Send the fenceline notifications, by email and/or text message, to members of the public - Send follow-up notifications each time the measured concentration of the air pollutant exceeds follow-up notification threshold(s) - Send a follow-up notification after the air pollutant has been continuously detected at a level below the applicable Notification Threshold for 30 minutes or two consecutive measurements		feasible, the data generated by these systems shall be provided to the public as quickly as possible in a publicly accessible format.	
Fenceline Air Monitoring System Downtime or Malfunction	 Upon installation and operation, a fenceline air monitoring system shall comply with the following notification requirements: Call 1-800-CUT-SMOG® to notify the Executive Officer within 48 hours of planned maintenance activities 	Same requirements as PAR 1180	 No provision 	 No provision

Rule Element	PAR 1180	PR 1180.1	Health and Safety Code § 42705.6 ¹⁸	US EPA-40 CFR § 63.658 ¹⁹
	 Call 1-800-CUT-SMOG to notify the Executive Officer within 2 hours of discovering and no more than eight hours after the start of downtime or malfunction that the system that failed to accurately provide real-time air monitoring information for more than one hour Submit a written notification to the Executive Officer of any equipment failure that also results in a failure to accurately provide continuous, real-time air monitoring information for 24 hours or longer. Submit an updated FAMP to the Executive Officer if an equipment failure results in a failure to accurately provide continuous, real-time air monitoring information for more than 30 consecutive days 			
Independent Audit	 Initiate an Independent Audit according to a protocol approved by the Executive Officer to identify any deficiencies in the Fenceline Air Monitoring System and quality assurance procedures Conduct an Independent Audit no later than January 1, 2029, if Fenceline Monitoring System 	Cause an Independent Audit to be completed within 12 calendar months after the installation and operation of the Fenceline Air Monitoring System and Subsequent Independent Audits shall be completed once every 36 calendar months thereafter	 No provision 	 No provision

Rule Element	PAR 1180	PR 1180.1	Health and Safety Code § 42705.6 ¹⁸	US EPA-40 CFR § 63.658 ¹⁹
	installed before [Date of Rule Adoption]	Same other requirements as PAR 1180		
	 Complete within 12 calendar months -after the installation and operation of the Fenceline Air Monitoring System for a Fenceline Monitoring System installed on or after [Date of Rule Adoption 			
	Corrective Action Plan to be submitted to the Executive Officer for review within three calendar months of the audit report			
	 The Executive Officer shall notify the owner or operator of a facility in writing whether the Corrective Action Plan is approved or disapproved 			
	 If the Corrective Action Plan is disapproved, submit a revised Corrective Action Plan within 14 calendar days after notification of disapproval of the plan 			
	 Cause a qualified independent party conduct and complete a follow-up Independent Audit within three calendar months of completing the corrective actions 			

Rule Element	PAR 1180	PR 1180.1	Health and Safety Code § 42705.6 ¹⁸	US EPA-40 CFR § 63.658 ¹⁹
Recordkeepin g, Reporting, and Root Specific Cause Analysis	 The owner or operator of a facility is required maintain records of all information required under this rule for at least five calendar years Initiate Root—Specific Cause Analysis within 24 hours when an air pollutant listed in PAR 1180.1 Table 1 is measured above the Notification Threshold: Submit a Root—Specific Cause Analysis report to the South Coast AQMD and make it available on the web-based program within 14 calendar days Submit a quarterly report within 60 calendar days after the conclusion of each quarter 	- Same requirements as PAR 1180	The district and the owner or operator of a petroleum refinery shall collect real-time data from the refinery-related community air monitoring system and the fence-line monitoring system and shall maintain records of that data	 If the annual average value for benzene is greater than the action level, conduct a root cause analysis and corrective action Within 5 days of determining that the action level has been exceeded for any annual average, initiate a root cause analysis No longer than 50 days after completion of the sampling period, initiate a root cause analysis to determine the cause of such exceedance and to determine appropriate corrective action The root cause analysis and initial corrective action analysis shall be completed and initial corrective actions taken no later than 45 days after determining there is an exceedance
Community Air	Requires facilities to pay an installation fee for refinery-	- No later than <u>January 31,</u> 2025 July 1, 2024, shall make a payment to South Coast	 The owner or operator of a petroleum refinery shall be responsible for the costs 	– No provision

Rule Element	PAR 1180	PR 1180.1	Health and Safety Code § 42705.6 ¹⁸	US EPA 40 CFR § 63.658 ¹⁹
Monitoring Fees	related community air monitoring system No later than January 31, 2025, the owner or operator of a Petroleum Refinery shall make the payment to the South Coast AQMD as specified in Table 2 No later than January 31, 2025, for phase 1 and no later than January 31, 2026 for phase two, the owner or operator of a Related Facility shall make the payment to the South Coast AQMD as specified in Table 3 Annual operating and maintenance fees for the community air monitoring system are to be recovered pursuant to Rule 301–Permitting and Associated Fees	AQMD as specified in Table 2 for phase one implementation. - No later than January 31, 2026, January 30, 2025 shall make a payment to the South Coast AQMD as specified in Table 2 for phase two implementation - Remainder provides the same requirements as PAR 1180	associated with community air monitoring To the extent a refinery-related community air monitoring system is intentionally utilized by a district to monitor emissions from sources under its jurisdiction other than a petroleum refinery, the district shall ensure the costs of the system are shared in a reasonably equitable manner	
Exemptions	 An owner or operator of a refinery subject to Rule 1180.1 Terminal with total tank storage capacity less than 310,000 barrels Exempt from the requirement of operating an existing Real-Time Fenceline Air Monitoring System for 96 hours in a calendar year if new fenceline air monitoring equipment is installed to address any air 	 An owner or operator of a Refinery subject to Rule 1180 is exempt from the requirements of this rule Exempt from the requirement of operating a real-time fenceline air monitoring system for 96 hours if new fenceline air monitoring equipment is installed to address any air pollutant in Table 1 or and the facility 	- No provision	- No provision

Rule Element	PAR 1180	PR 1180.1	Health and Safety Code § 42705.6 ¹⁸	US EPA-40 CFR § 63.658 ¹⁹
	pollutant in Table 1 and the facility complies with the notification requirement in subdivision (i).	complies with the notification requirement in subdivision (i).		
	 An owner or operator of a Related Facility located entirely within the boundary of a Petroleum Refinery 			
	 Following Facilities are exempt from monitoring the specified compound from Table 1 as follows: 			
	 Exempt from monitoring hydrogen fluoride if hydrogen fluoride is not used or stored at the Facility; 			
	 Related facilities are exempt from monitoring black carbon and the metal compounds; and 			
	 A terminal is exempt from monitoring all the compounds in Table 1 other than the volatile organic compounds and hydrogen sulfide. 			

Table 5-4: Comparison of PAR 1180 and PR 1180.1 with SJV APCD Rule 4460²⁰ and BAAQMD Regulation 12 Rule 15²¹

Rule Element	SJV APCD Rule 4460	BAAQMD Regulation 12 Rule 15
Applicability	Petroleum refineries	Refineries and support facilities that processes any petroleum or alternative feedstock
Required air pollutants for monitoring	 Acetaldehyde, ammonia, benzene, 1,3-butadiene, cadmium, diethanolamine, ethylbenzene, formaldehyde, hydrogen fluoride, hydrogen sulfide, manganese, naphthalene, nickel, nitrogen oxide, polycyclic aromatic hydrocarbons (PAH), particulate matter (PM), sulfur Dioxide, sulfuric acid, toluene, xylene 	 Sulfur dioxide (SO2), alkanes or other organic compound indicators, 1, 3-butadiene, and ammonia benzene, toluene, ethyl benzene, and xylenes (BTEX) and hydrogen sulfide
Plan Requirements	 Install, operate, and maintain a fence-line air monitoring system, and collect monitoring data in real-time Make data available to the public as quickly as possible, and incorporate a public notification system in accordance with an APCO-approved fence-line air monitoring plan 	 Detailed information describing the equipment to be used to monitor, record, and report air pollutant levels, the siting, operation, and maintenance of this equipment, and procedures for implementing data quality assurance and quality control
Plan Submittal Deadline	 No later than May 1, 2023, the owner or operator of a petroleum refinery shall submit to the APCO a written fence- line air monitoring plan 	 On or before April 20, 2017, the owner/operator shall submit to the APCO a site-specific plan for establishing and operating a fence-line monitoring system

²⁰ Amended October 20, 2022

²¹ Amended November 3, 2021

Rule Element	SJV APCD Rule 4460	BAAQMD Regulation 12 Rule 15
Monitoring Technologies or Test Methods	Per guidelines, Rreal-time monitoring using: Open path monitors: -Ultrav-Violet Differential Optical Absorption Spectroscopy (UV-DOAS), Tunable Diode Laser Absorption Spectroscopy (TDLAS), and -Fourier Transform Infrared (FTIR) Point monitors: Gas, PM, total VOC monitoring and -Gas Chromatography - Mass Spectrometry (GC-MS)	Refinery operators must measure benzene, toluene, ethyl benzene, and xylenes (BTEX) and hydrogen sulfide concentrations at refinery fence-lines with open path technology time resolution of five minutes
Fenceline Air Monitoring System Installation compliance schedule	 Complete installation and begin operation of a real-time fence- line air monitoring system within 365 calendar days of APCO approval of proposed monitoring plans 	Within one year of the approval of an air monitoring the petroleum refinery owner or operator will ensure that a fenceline monitoring system is installed and operated in accordance with an approved air monitoring plan
Plan Review Process	 The APCO shall notify the owner or operator in writing whether the fence-line air monitoring plan is approved or disapproved If disapproved, the owner or operator shall revise and resubmit the fence-line and air monitoring plan within thirty (30) calendar days after notification of disapproval of the plan 	 Air monitoring plan subject to public review procedure for determining whether and air monitoring plan meets the applicable requirements of the rule including the following: A preliminary 45-day review by the APCO to identify any deficiencies that need to be corrected and an opportunity for public comment
Web-based Fenceline Data Display and Notification Program	 The air monitoring plan shall identify how the data will be provided to the public through a website. The website for displaying the data shall include the current real<u>-</u>time measurements, historical data, and quarterly data reports. The 	 The refinery operator must include in the Air Monitoring Plan how the data will be displayed and the steps taken to provide context of the measurements to the public

Rule Element	SJV APCD Rule 4460	BAAQMD Regulation 12 Rule 15
	air monitoring data shall be provided in a manner that the public can readily access and understand.	 The Air Monitoring Plan must also outline a methodology for the public to provide comments and feedback for improvement of the website
Fenceline Air Monitoring System Downtime or Malfunction	 Submit a written report for each calendar quarter and include the time and date of each period during which the fence-line air monitoring system was inoperative and the nature of system repairs and adjustments 	- No provision
Independent Audit	 According to the air monitoring plan: shall address quality assurance and quality control, including training of personnel, development and maintenance of proper documentation (i.e., instrument manuals, standard operating procedures (SOPs), a Quality Assurance Project Plan (QAPP), routine maintenance and calibration checks, technical audits, data verification and validation, and data quality assessment) 	Supporting data maintained by a Refinery shall be made available for inspection and audit by the APCO at the Refinery upon request
Recordkeeping and Reporting	 The owner or operator of a petroleum refinery shall maintain onsite records of all information, required under this rule for at least five (5) years and shall make the information readily available to the District upon request 	 Air monitoring Plan must describe how the refinery will provide the air monitoring data in a way that the public can readily access and understand Air Monitoring Plan must provide a means for public to provide input toward the way data are displayed Maintain records of all information required under the rule for a period of 5 years after the date of the records
Community Air Monitoring Fees	 In Rule 3200, Petroleum Refinery Community Air Monitoring Fees 	- No provision in the rule but specified in their guidelines
Exemptions	- No provision	 The requirements of this rule shall not apply to refineries processing less than 20,000 barrels per stream day of any organic feedstock

Appendix A RESPONSE TO COMMENTS	

PUBLIC WORKSHOP COMMENTS

Staff held the Public Workshop, with morning and evening sessions on August 22, 2023, to provide a summary of PAR 1180 and PR 1180.1. The following is a summary of the comments received on PAR 1180 and PR 1180.1 and staff responses.

Public Workshop – Morning Session

Commenter #1: Genghmun Eng – Citizen

Comment #PWM-1a: Black carbon monitoring should not be exempted for PAR 1180 related facilities and 1180.1 facilities.

Response to Comment #PWM-1a:

Black carbon is not listed as a candidate for air monitoring in OEHHA 2019 final report, "Analysis of Refinery Chemical Emissions and Health Effects," which is the basis for required air pollutants listed in Table 1. The major petroleum refineries who already have black carbon monitoring systems installed are required to continue to monitor for black carbon.

Comment #PWM-1b: Facilities using asphalt and asphaltic materials should be included in the rules.

Response to Comment #PWM-1b:

PAR 1180 and PR 1180.1 are adopted to comply with meet and exceed the requirements of Assembly Bill 1647 (Muratsuchi)—and—, codified in Health and Safety Code Section 42705.6. The law for requiring requires petroleum refinery refineries to conduct fenceline air monitoring and fund refinery-related community air monitoring.

PR 1180.1 applies to small petroleum refineries that were exempted by PAR 1180 and refineries that process alternative fuel stocks. PAR 1180 has expanded its applicability to related operations contiguous or adjacent to a petroleum refinery, which receive or provide more than 50 percent of their input derived from, or production output to, the local petroleum refineryrefineries. Overall, the rules are focused on the refineries as defined by SIC code 2911 and specified related operations, with a purpose of monitoring air pollutants from refinery operations.

Asphalt and asphaltic materials used by other industries are subjected to different rules for monitoring and controlling their emissions. For example, an asphalt aggregate plant is subject to several source specific rules. Depending on the operation and capacity, they could be subject to Regional Clean Air Incentives Market (RECLAIM) program for emissions control and monitoring, Rule 218 series for Continuous Emission Monitoring System if not in RECLAIM program, Rule 1155 for PM control, Rules 1110.2, 1146, 1146.1, 1146.2, and 1147.1 for the applicable combustion sources, or South Coast AQMD Regulation XXX – Title V Permits, if applicable.

Comment #PWM-1c: Where is the data source for previous PAHs measurements?

Response to Comment #PWM-1c:

Data related to PAHs measurements can be found in on the AQMD website under the Multiple Air Toxics Exposure Studies (MATES) here: https://www.aqmd.gov/home/air-quality-studies/health-studies.

Commenter #2: Moses Huerta – City of Paramount Resident

Comment #PWM-2: Can the requirement for independent audits "to be made available to the web-based fenceline data display and notification system within 90 days after the audit had been performed" be set to a shorter timeframe?

Response to Comment #PWM-2:

Facilities need adequate time to compile data, identify any potential issues, and finalize the report. For a comprehensive report such as the independent audit report, it is common for a rule to allow facilities 90 calendar days or a calendar quarter to submit the report. The South Coast AQMD will consider a shorter timeframe at the next rulemaking if it appears feasible based on the experience of future audits.

Commenter #3: Jane Williams – California Communities Against Toxics

Comment #PWM-3a: Do the rules specify subsequent requirement when corrective actions from root cause analysis are not completed in a timely manner?

Response to Comment #PWM-3a:

PAR 1180 and PR 1180.1 require the corrective actions, if applicable, to be initialized as soon as practicable but no later than 24 hours. The <u>root cause specific cause (previously named "root cause")</u> analysis report shall be made available within 14 days and include an explanation of the reason(s) for any corrective actions taking more than 14 calendar days. If the corrective actions are not conducted according to the timeline required by the rules, it constitutes a violation of the rules, and the South Coast AQMD's Compliance & Enforcement division may take an enforcement action towards the facility.

Comment #PWM-3b: The rule should specify test methods for required to measure the air pollutants in the staff report.

Response to Comment #PWM-3b:

Many South Coast AQMD rules include a subdivision that list the required South Coast AQMD, U.S. EPA or ASTM Test Methods that must be performed in the laboratory to demonstrate compliance with emission limits in the rule. Ambient air monitoring, like the monitoring required in PAR 1180 and 1180.1, differs from laboratory compliance testing. Ambient air monitoring relies on operating procedures and quality assurance/quality control procedures that are specific to the air monitoring instruments being used. PAR 1180 and PR 1180.1 require the FAMP to include procedures for the operation, maintenance, and quality assurance and quality control for the fenceline air monitoring system. The fenceline air monitoring plan guidelines suggest the type of monitor to use for each air pollutant and provide certain specifications (e.g., spatial coverage, time resolution,

detection limits, etc.) on the measurement method or procedure for each air pollutant. Measurement procedures may vary among vendors and additional specifications are highly dependent on the manufacturers' recommendations. As required by the rule, each FAMP includes measurement procedures for the systems utilized for implementing the FAMP. Those measurement procedures are reviewed and approved through the FAMP review process.

Commenter #4: McKina Alexander - City of Carson

Comment #PWM-4: How is an independent party for independent audit selected?

Response to Comment #PWM-4:

The rule does not specify how an independent party for the audit is selected. As specified in the definition for independent audit, an independent party for this purpose shall be a party with technical expertise with fenceline air monitoring systems that has not worked on the implementation of Rule 1180 or Rule 1180.1 fenceline air monitoring at the facility. The South Coast AQMD will oversee the development of the audit protocols and the initial audits of the fenceline air monitoring systems at the petroleum refineries, and. The South Coast AQMD selected National Physical Laboratory (NPL) through a Request for Proposal process.

Commenter #5: Elizabeth Camilla - Unknown

Comment #PWM-5a: Is there any audit of the root cause analysis to prevent a superficial root cause analysis that does not identify the real cause of an exceedance?

Response to Comment #PWM-5a

Currently, the rule does not have an audit of the root_specific cause (previously named "root cause") analysis. However, there are mechanisms to ensure each exceedance will be sufficiently addressed through the root_specific cause analysis. First, the root_specific cause analysis must be submitted to the South Coast AQMD and made available for the public through the facility sies data display website. The public can provide feedback to the South Coast AQMD regarding the analysis. South Coast AQMD enforcement staff also investigates each exceedance event and will review the root_specific cause analysis to ensure it=isthe exceedance event was sufficiently investigated. Furthermore, staff has proposed that if three root_specific cause analyses within the same calendar year indicate the same cause, or indicate the case cannot be determined, for the same air pollutant detected above the notification threshold by the same monitor, the facility will be subject to subsequent requirements. That is, the facility shall hire a qualified independent party to conduct a root_specific cause analysis within 14 calendar days, or revise the FAMP to-which may include installing additional temporary monitor(s) if the independent party cannot identify the root cause.

Comment #PW-5b: Please consider adding a requirement that the historic and real-time data on the online dashboards be publicly available to download.

Response to Comment #PWM-5b:

Staff acknowledges the importance of data accessibility and has added provisions under subdivision (d) of PAR 1180 and PR 1180.1 and specifications in the Rule 1180 And Rule 1180.1 Refinery—Fenceline Air Monitoring Plan Guidelines to ensure FAMPs include methods to enhance data accessibility for the public. Specifically, a FAMP must describe methods for making—historical data available for public download in an easily downloadable, accessible electronic format that is approved by the Executive officer. Furthermore, subdivision (hg) of both rules specify that the web-based fenceline data display and notification program shall make all real-time and historic data publicly available.

Public Workshop – Evening Session

Commenter #1: Jan Viktor – East Yard Communities for Environmental Justice

Comment #PWE-1: Importance of making data available quickly and to shorten audit timelines.

Response to Comment #PWE-2:

Staff understands the concern to make data available quickly; however, the facilities will need adequate time to ensure the data provided to the public is reliable and accurate. For more information, please refer to Response to Comment #PWM-2.

Commenter #2: Renate Boronowski – East Yard Communities for Environmental Justice

Comment #PWE-2: The community needs to understand health impacts to sensitive groups regarding notification thresholds.

Response to #PWE-2:

The health standard-based notification thresholds are established based on the acute reference exposure limit (RELs) by OEHHA, NAAQS, or CAAQS. The acute REL for OEHHA is based on short-term exposure meant to protect individuals from the adverse effects of exposure to an air pollutant. The NAAQS for pollutants are established to "protect public health, including the health of 'sensitive' populations, such as asthmatics, children, and the elderly." Similarly, the REL for CAAQS is defined as the "the maximum amount of a pollutant averaged over a specified period of time that can be present in outdoor air without any harmful effects on people or the environment." The acute REL for OEHHA is based on short term exposure meant to protect individuals from the adverse effects of exposure to an air pollutant.

Commenter #3: Whitney Amaya – East Yard Communities for Environmental Justice

Comment #PWE-3a: Requested to include all pollutants in the OEHHA list since they all have health impacts on communities.

Response to Comment #PWE-3a:

OEHHA states that the "candidate chemicals will differ based on location as well as year. Some top-candidate chemicals are only released in small amounts from individual

refineries."²² 18 air pollutants are listed as the top candidates for air monitoring based on their toxicity level, average levels of emissions from refineries statewide, and involvement in multiple refinery processes and incidences. Of the 18 air pollutants, eight of them are not required by this rule for several reasons. For example, some air pollutants, such as diethanolamine and sulfuric acid, do not stay in the vapor phase for a sufficient amount of time and would be unable to be detected in real-time at the fenceline. In addition, real-time monitoring technology does not exist for polycyclic aromatic hydrocarbons (PAHs) other than naphthalene. Moreover, the likelihood of measuring a high concentration of metals, such as cadmium, nickel, and magnesium, is unlikely if the facility does not operate equipment capable of emitting metals during normal or upset conditions, such as a fluid catalytic cracking unit.

Comment #PWE-3b: Consider shorter timelines for corrective actions.

Response to Comment #PWE-3b:

Staff understands the uncertainty of the timelines for corrective actions to be completed. The timeline in which all corrective actions must be completed is detailed in the corrective action plan and will vary based on what is technically feasible. Therefore, staff is proposing Executive Officer approval of the corrective action plan, which details the timeline needed to complete corrective actions. If the timeline provided in the corrective action plan is found to be longer than needed, the Executive Officer can disapprove the corrective action plan and require a shorter timeline.

Commenter #4: Cindy Donis - East Yard Communities for Environmental Justice

Comment #PWE-4a: Concerned that diethanolamine and sulfuric acid are no longer included in the rule.

Response to Comment #PWE-4a:

Diethanolamine has a short-lived gaseous phase since it has the tendency to absorb water and to supercool. Diethanolamine would not stay in the vapor phase long enough to be detected through real-time air monitoring technology at the fenceline.

Sulfuric acid is not very volatile, because of its high boiling point of 365 degrees Celsius (°C). If it is release to the atmosphere, it will most likely not stay in vapor phase and will fall to the ground in liquid phase. Similar to diethanolamine, sulfuric acid will not stay in the vapor phase long enough to be detected through real-time air monitoring technology at the fenceline; therefore, monitoring for these air pollutants are not required in the rules.

Comment #PWE-4b: Improve accessibility and simplify the information to make it more accessible and understandable for the general public.

Response to Comment #PWE-4b:

Staff is proposing requiring web-based fenceline data display and notification program to have a mechanism for the public to opt-in to receive fenceline notifications, select email

OEHHA, "Analysis of Refinery Emissions and Health Effects", https://oehha.ca.gov/air/analysis-refinery-chemical-emissions-and-health-effects.

and/or text notification options, and provide comments or feedback on the facility. The South Coast AQMD is working to integrate fencelince and community air monitoring notifications via the South Coast AQMD mobile application.

Commenter #5: Paola –East Yard Communities for Environmental Justice

Comment #PWE-5: Are there any requirements for sensitive receptors such as schools?

Response to Comment #PWE-5:

PAR 1180 and PR 1180.1 are monitoring rules that require the facilities to monitor air pollutant concentrations at their fenceline and fund the South Coast AQMD to install and operate community air monitoring stations. The intent is to measure air pollutants in and around the refineries and alert members of the public who opt-in to receive notifications if an air pollutant is detected above a notification threshold. The health standard-based notification thresholds are established based on the acute reference exposure limit (RELs) by OEHHA, NAAQS, or CAAQS, which include sensitive populations. For more information on the health-based notification thresholds and sensitive groups, please refer to Response to Comment #PWE-2.

The South Coast AQMD also conducts air monitoring in communities adjacent to the refineries according to the Community Air Monitoring Plan (CAMP). Moreover, the South Coast AQMD also has other programs and rules that address sensitive receptors, such as AB 2588, Rule 1401, and Rule 1402.

Commenter #6: Oscar Espino Padron – Earthjustice

Comment #PWE-6: Consider including the five-year review of the requirements of the rule in the rule language

Response to Comment #PWE-9:

The intent of South Coast AQMD rules is to impose requirements on appliable facilities, not on the agency. The five-year review of the requirements of the rule will be specified in the resolution for this rule project, which is where requirements on the South Coast AQMD are normally included. The resolution will be presented for approval by the Governing Board at the Public Hearing to consider the adoption of PAR 1180 and PR 1180.1. The South Coast AQMD is legally bound to comply with the actions in the Resolution approved by the Governing Board; the Resolution is an enforceable document.

Commenter #7: Christian Tapia Delgado – East Yard Communities for Environmental Justice Comment #PWE-7: Consider the option of text messages for notifications.

Response to Comment #PWE-7:

Staff is proposing requiring a mechanism for the public to opt-in for text message notifications. Please see Response to Comment #PWE-4b for more information.

COMMENT LETTER #1



Comment Letter #1

August 8, 2023

VIA ELECTRONIC MAIL ONLY

Michael Krause, Assistant DEO South Coast Air Quality Management District mkrause@aqmd.gov

Re: Proposed Amended Rule 1180 and Proposed Rule 1180.1 Fenceline and Community Air Monitoring for Petroleum and Alternative Feedstock Refineries and Related Operations

Dear Mr. Krause:

On behalf of East Yard Communities for Environmental Justice, we submit the following comments on the draft Proposed Amended Rule 1180 and Proposed Rule 1180.1 (collectively "Refinery Monitoring Rules"). While South Coast AQMD has proposed significant improvements to the current refinery fenceline and community air monitoring program under this rulemaking, we have identified several areas of concern with the draft Refinery Monitoring Rules that should be addressed by staff.

The Refinery Monitoring Rules create a compliance loophole by restricting
monitoring to facilities with operations related to refining operations that are "located
on contiguous properties" and "with the Same Ownership" as the petroleum refinery.

The draft Refinery Monitoring Rules would allow some refining operations to exclude support facilities that may not be "contiguous" (i.e., bordering the refinery) but that might instead be "adjacent" to or located near but not necessarily sharing a border with the refinery. This draft language is also at odds with definitions used by other air districts; for example, the Bay Area Air Quality Management District defines refineries as operations that are "located on one or more contiguous or adjacent properties that processes any petroleum or alternative feedstock." Moreover, this draft language limits monitoring requirements to related facilities under the "Same Ownership" as the refinery. A facility is under the "Same Ownership" when it has the same "subsidiaries," "same board of directors," or "same

1-1

¹ See, e.g., Proposed Amended Rule 1180, subd. (b) (applicability), (c)(5) (defining "facilities with operations related to petroleum refineries." See also "Contiguous" defined as "[t]ouching at a point or along a boundary." "Adjacent" defined as "[l]ying near or close to, but not necessarily touching." Black's Law Dictionary (11th ed. 2019).

² BAAQMD Rule 12-15.

parent corporation" as the refinery.³ Requiring that facilities be under the "Same Ownership" creates enforcement uncertainty and a compliance loophole that would allow refineries to exclude related facilities through corporate schemes. This approach also ignores what actually occurs in practice, where third-party operations that are essential to refinery operations are often under different ownership.

1-1

 The proposed "independent audit" requirement under the Refinery Monitoring Rules should be completed in an expedited manner with community involvement and additional oversight by South Coast AQMD staff to ensure fenceline monitoring systems are operating as planned.

South Coast AQMD staff must make several important updates to the "independent audit" requirement under the proposed Refinery Monitoring Rules as part of this rulemaking. First, South Coast AQMD staff should approve of auditors selected by refineries to ensure independence and appropriate qualifications to evaluate the adequacy of fenceline air monitoring systems. Second, the initial audit for fenceline air monitoring systems installed after rule adoption should be completed within a few months rather than one year to ensure data quality. Third, audits should be conducted every two years after the initial audit rather than every three years to maintain or modify fenceline air monitoring systems as needed. Finally, the Refinery Monitoring Rules should establish a deadline for approval or disapproval of audit-related corrective action plans by South Coast AQMD and community engagement by refineries when corrective action is necessary to ensure that fenceline air monitoring system issues are resolved by refineries in an expedited manner and that affected residents are aware of deficiencies.

1-2

The definition of "fenceline air monitoring plan" under the Refinery Monitoring
Rules should underscore the need to detail not only data reporting under these plans
but also a data provision element that outlines data objectives and standards.

The draft Refinery Monitoring Rules language defines "fenceline air monitoring plan" as a compliance plan that details "data reporting methods" and other important data quality assurance measures. In addition to highlighting the importance of data reporting, the Refinery Monitoring Rules should require that fenceline air monitoring plans establish key data objectives and standards as part of a data provision element. This standalone plan element should detail the objectives, procedures, and tasks that would be performed to ensure data produced by fenceline air monitoring systems are made available to the public

1-3

³ See, e.g., Proposed Amended Rule 1180, subd. (c)(6).

⁴ See, e.g., Proposed Amended Rule 1180, subd. (c)(8).

in a timely and accessible manner that conforms to the FAIR standards (i.e., standards concerning the Findability, Accessibility, Interoperability, and Reuse of digital assets).⁵

• The definition of "fenceline air monitoring system" under the Refinery Monitoring Rules should clarify that these systems must also make air pollutant concentration data available to the public, not merely display or report this data.

The draft Refinery Monitoring Rules language defining "fenceline air monitoring system" notes that these systems are comprised of "equipment that measures, records, and *reports* air pollutant concentrations" from refineries. The proposed rules, however, should make clear that refineries must also make available or public the air monitoring data generated by these monitoring systems. There should be no ambiguity that South Coast AQMD is requiring that refineries make this data available to the public for download.

. | 1-4

• In describing the web-based fenceline data display program, the Refinery Monitoring Rules should expand on what it means to make "information publicly available," which should involve more than the current practice of displaying data online.

The South Coast AQMD staff should make clear that the web-based fenceline data program must make "information publicly available," which includes public access to monitoring data in an easily downloadable, accessible format (e.g., .csv via an API). Moreover, if applicable, data accessed through these systems should provide for a widely permissive licensing statement, such as creative commons licensing statement. There should be no restrictions on the public use of this data.

1-5

The web-based fenceline data display and notification program should explain the
health impacts associated with exposure to pollutants, when detailing the pollutants
measured at the fenceline monitoring system.

1-6

The draft Refinery Monitoring Rules currently require that refinery websites "[d]escribe all pollutants" monitored by the refinery. In describing pollutants, refineries should also be directed to note the health impacts, such as developmental and cancer risk, associated with exposure to pollutants at certain levels and duration that are monitored at the fenceline. Similarly, South Coast AQMD should do the same on its own website for

⁵ GO FAIR, Fair Principles, https://www.go-fair.org/fair-principles/ [archived at https://perma.cc/829C-CQEL].

⁶ See, e.g., See, e.g., Proposed Amended Rule 1180, subd. (c)(9).

⁷ See Appendix B, Earthjustice, Crossing the Fenceline: Critical Reorms to California's Petroleum Refinery Emissions Monitoring Law, https://earthjustice.org/wp-content/uploads/fenceline 2022.pdf

⁸ Creative Commons, About CC Licenses, https://creativecommons.org/about/cclicenses/ [archived at https://perma.cc/Y8AH-ZHJP].

⁹ Proposed Amended Rule 1180, subd. (g)(1)(A).

1-7

1-8

community air monitoring systems to assist community members in understanding when pollution levels become hazardous or would have negative health effects.

The fenceline air monitoring plan "methods for dissemination of data" description should be expanded to detail methods for maintaining data to ensure the public has reliable access to this air monitoring data.

The South Coast AQMD's objective in this rulemaking process should entail more than just data dissemination - it should also ensure adequate data management. To achieve this objective, fenceline air monitoring plans should also provide methods for maintaining data and ensuring findable, accessible, interoperable, and reusable data for government agencies, researchers, and the public.

The "notification to [the] Executive Officer" by refineries of equipment failures should also occur when there are problems with data collection and retention or other

The draft Refinery Monitoring Rules should also require that South Coast AQMD be notified of instances where data for a period of 24 hours or greater is missing from publicly accessible data archives. 10 The agency should be made aware of database and other electronic infrastructure failures that undermine monitoring goals.

We appreciate your consideration of these issues. We welcome the opportunity to discuss our concerns and we look forward to receiving a response to these comments.

Sincerely,

Oscar Espino-Padron, Senior Attorney

Byron Chan, Senior Attorney

Scar Espino Padron

Earthjustice

cc: Heather Farr, Planning and Rules Manager (hfarr@agmd.gov)

database problems, not just monitoring equipment issues.

Yanrong Zhu, Program Supervisor (<u>vzhu1@aqmd.gov</u>)

Mojtaba Moghani, Ph.D., AQ Specialist (mmoghani@aqmd.gov)

Jennifer Vinh, AQ Specialist (jvinh@aqmd.gov)

4

¹⁰ See, e.g., Proposed Amended Rule 1180, subd. (h)(2)

Response to Comment Letter #1

Response to Comment 1-1:

Staff appreciates the comment and agrees with the concern. PAR 1180 definition for Facility With Operations Related to Petroleum Refineries (Related Facility) has been revised to include facilities that are "adjacent to or contiguous with" petroleum refineries and removed the "same ownership" requirement.

Response to Comment 1-2:

PAR 1180 requires a qualified independent party to conduct and complete an independent audit according to an independent audit protocol approved by the Executive Officer. South Coast AQMD selected a qualified contractor through a Request for Proposals (RFP# P2022-13) to develop an audit protocol and implement the first independent audit of all fenceline air monitoring systems subject to Rule 1180. Staff expects the initial audits to be initiated by January 1, 2025. This audit protocol will establish methodologies for auditors and standardize future audits for facilities subject to both PAR 1180 and PR 1180.1.

The rules propose the initial audit within one calendar year of installation and operation for systems installed after rule adoption, and reoccurring audits every three calendar years for all systems. Sufficient data by operating the fenceline monitoring systems will be needed for auditors to have a systematic evaluation of the entire fenceline air monitoring network and ensure the collected refinery data meets the stringent quality control and quality assurance criteria. Staff believes that at least one calendar year's data is needed for the initial audit. Facilities generally conduct quarterly and semi-annual internal audits according to their QAPP for quality control and quality assurance. An Findependent audit by a qualified third party every three calendar years is consistent with U.S. EPA's Best Practices for Review and Validation of Ambient Air Monitoring Data²³.

Staff agrees that <u>corrective</u> actions should not be delayed by the approval or disapproval of the corrective action plan. The current proposal is to require the facility to conduct all corrective actions pursuant to the schedule in an approved corrective action plan-, and follow-up performance audit within three calendar months of completing the corrective actions. The facility must submit the corrective action plan to the Executive Officer within three calendar months of the audit report and make it available on the facility's web-based fenceline data display and notification program within one business day of approval by the Executive Officer. Staff also proposed to require a revised FAMP within 60 calendar days if corrective action plan identifies that a modification of the FAMP is required.

Response to Comment 1-3:

Staff acknowledges the importance of a data provision element that requires data to be accessible, intuitive, and easy to interpret. For more information regarding the data provision elements please refer to Response to Comment #PWM-5b.

²³ U.S. EPA, "Best Practices for Review and Validation of Ambient Air Monitoring Data," August 2021. [Online]. Available: https://www.epa.gov/system/files/documents/2021-10/data-validation-guidance-document-final-august-2021.pdf.

Response to Comment 1-4:

Staff agrees with the comment and is proposing requiring public access to historical data in addition to the display of the data. Please refer to Response to Comment 1-3 and Response to Comment #PWN-5b for more information.

Response to Comment 1-5:

Please refer to Response to Comment 1-3. In addition to displaying data online which is currently existed in rule 1180, in this amendment the historical data shall also be available to public in an user friendly and downloadable format from facilities' web-based fenceline data display and notification program.

Response to Comment 1-6:

Staff agrees with the comment. Current web-based fenceline data display and notification programs are providing descriptions of all air pollutants being monitored and how they affect human health. Staff proposed to specify the requirement of describing the air pollutants and their health impacts and include a link to the OEHHA online Air Chemical Data base website under subdivision (h) to include additional health-based information with the notifications. The proposed requirement states the facility must include a link to the OEHHA website on the specific air pollutant in the fenceline notification when an air pollutant is detected above the threshold to provide information to the public on the health risks associated with the exceedances.

Response to Comment 1-7:

Please refer to Response to Comment 1-3 for rule enhancement on data accessibility. In addition, staff proposed to add a specification under subdivision (d) plan requirement requiring FAMP to include methods for data to be in an easily downloadable, accessible, and interpretable electronic format that is approved by the Executive Officer. The new subdivision (h) also requires the webbased fenceline data display and notification program to display and store at least five calendar years of the most recent data collected from the fenceline air monitoring systems and make the information publicly available.

Response to Comment 1-8:

Staff agrees and has modified the definition for Fenceline Air Monitoring System to include data systems that store historical data, public websites where data is displayed, and public fenceline notification systems. A data system or fenceline notification system failure, downtime, or malfunction will be subject to the same notification requirement for equipment failure.

COMMENT LETTER #2:



Comment Letter #2

Ramine Cromartie

Senior Manager, Southern California Region

August 15, 2023

Heather Farr Planning and Rules Manager South Coast Air Quality Management District 21865 Copley Drive Diamond Bar, CA 91765 Via e-mail at: hfarr@aqmd.gov

Re: SCAQMD Proposed Amended Rule 1180, Fenceline and Community Air Monitoring for Petroleum Refineries and Related Operations, and SCAQMD Proposed Rule 1180.1, Other Refinery Fenceline and Community Air Monitoring WSPA Comments on Initial Draft Rule Language

Dear Ms. Farr,

Western States Petroleum Association (WSPA) appreciates the opportunity to participate in South Coast Air Quality Management District (SCAQMD or District) Proposed Amended Rule 1180, Fenceline and Community Air Monitoring for Petroleum Refineries and Related Operations (PAR1180), and SCAQMD Proposed Rule 1180.1, Other Refinery Fenceline and Community Air Monitoring (PR1180.1), Working Group Meetings (WGMs). The purpose of this rulemaking is to remove exemptions so that all petroleum refineries identified under SIC 2911 will be subject to the rule and expand applicability to include operations related to refineries that are contiguous to the property of the refinery. SCAQMD is also proposing to expand the Rule 1180 list of monitored compounds to include those chemicals included in the California Office of Environmental Health Hazard Assessment (OEHHA) priority list.

WSPA is a non-profit trade association representing companies that explore for, produce, refine, transport, and market petroleum, petroleum products, natural gas, renewable fuels, and other energy supplies in five western states including California. WSPA has been an active participant in air quality planning issues for over 30 years. WSPA member companies operate petroleum refineries and other facilities in the South Coast Air Basin that are within the purview of the SCAQMD and thus will be impacted by PAR1180 and PR1180.1.

SCAQMD published initial draft rule language for PAR1180 and PR1180.1 and proposed audit requirements on June 16, 2023. 1.2.3 WSPA offers the following comments.

Western States Petroleum Association 1415 L Street, Suite 900, Sacramento, CA 95814 805.701.9142 wspa.org

¹ PAR1180 Initial Draft Rule Language, June 16, 2023. Available at: http://www.aqmd.gov/docs/default-source/rule-book/Proposed-Rules/rule-1180-and-1180.1/par-1180---initial-draft.pdf?sfvrsn=6.

² PR1180.1 Initial Draft Rule Language, June 16, 2023. Available at: http://www.aqmd.gov/docs/default-source/rule-book/Proposed-Rules/rule-1180-and-1180.1/pr-1180-1---initial-draft.pdf?sfvrsn=6.

1. SCAQMD is proposing to modify the list of monitored compounds; however, the District has not demonstrated that the proposed additional chemicals are present or detectable at the fencelines of each facility. Before requiring such monitoring, SCAQMD should perform a study to demonstrate that these compounds are detectable at the fencelines as a result of releases from refineries and not other neighboring sources. Additionally, WSPA recommends that only compounds with existing health notification thresholds and compounds where feasible real-time monitoring technology is available be included in Rule 1180 and Rule 1180.1.

SCAQMD has proposed to expand the Rule 1180 list of monitored compounds to include all of the chemicals included in the California Office of Environmental Health Hazard Assessment Analysis of Refinery Chemical Emissions and Health Effects (OEHHA Analysis) priority list.^{4,5} The six compounds proposed to be added are as follows:⁶

- Particulate Matter (PM)
- Naphthalene
- Polycyclic Aromatic Hydrocarbons (PAHs)
- Cadmium
- Manganese
- Nickel

While the OEHHA report lists an array of candidate chemicals for air monitoring, it also notes:7

An important consideration for air monitoring at individual refineries is that the candidate chemicals will differ based on location as well as year. Some top-candidate chemicals are only released in small amounts from individual refineries... the release of these chemicals from refineries does not necessarily mean that local communities face substantial exposures or significant health risks. [emphasis added]

Several pollutants are likely to be detected at the fenceline from sources outside the refineries. It is unclear how SCAQMD will treat those detections and differentiate those emissions from refinery source emissions. For example, PM at refineries is primarily emitted from combustion processes, which are released from elevated stacks. In many/most cases, PM from these refinery sources is unlikely to be detectable with fenceline air monitoring systems. It is much more likely

https://oehha.ca.gov/media/downloads/fags/refinerychemicalsreport032019.pdf.

Western States Petroleum Association 970 West 190th Street, Suite 304, Torrance, CA 90502 310.808.2146 wspa.org

2-1

⁴ Analysis of Refinery Chemical Emissions and Health Effects – Fact Sheet, California Office of Environmental Health Hazard Assessment, March 2019. Available at:

 $[\]underline{https://oehha.ca.gov/media/downloads/faqs/refinerychemicalsfacts032019.pdf}.$

⁵ Analysis of Refinery Chemical Emissions and Health Effects, California Office of Environmental Health Hazard Assessment, March 2019. Available at:

https://oehha.ca.gov/media/downloads/fags/refinerychemicalsreport032019.pdf.

⁶ PAR1180 Initial Draft Rule Language, June 16, 2023. Available at: http://www.aqmd.gov/docs/default-source/rule-book/Proposed-Rules/rule-1180-and-1180.1/par-1180---initial-draft.pdf?sfvrsn=6

⁷ Analysis of Refinery Chemical Emissions and Health Effects, California Office of Environmental Health Hazard Assessment, March 2019, Available at:

that PM levels detected at fencelines will be contributed by surrounding mobile sources or roadways including tailpipe emissions and entrained road dust. Similarly, metals measured at a fenceline could be from mobile sources such as brake wear and tire wear, diesel particulate matter (DPM) from trucks, etc. SCAQMD should provide the methodology that will be used to distinguish the PM from refinery and non-refinery sources.

Of the above proposed compounds, only nickel has a proposed health-standard based threshold. SCAQMD is proposing to add statistically based notification thresholds for one of the proposed compounds (i.e., PM)) and two of the compounds listed under the existing Rule 1180 (i.e., total VOCs and black carbon).

Public notification thresholds need to be based on health hazards. Historical levels do not provide stakeholders with useful information on whether a measured concentration is potentially hazardous or not. WSPA strongly recommends the five chemicals with no established health hazard thresholds should be removed from the list of chemicals proposed for monitoring under Rule 1180 and 1180.1. WSPA also recommends against establishing statistical notification thresholds for any compounds required to be monitored under Rule 1180 and 1180.1. If SCAQMD proceeds with the statistical notification thresholds, WSPA recommends that these thresholds must be established through workshops with stakeholders to determine the upper bounds of background levels. And a single background value would likely not be appropriate to all refineries (or pathways) given the variations in ambient conditions and differences in the local non-refinery sources near the various facilities.

Finally, SCAQMD has acknowledged that there is no feasible real-time monitoring technology for PAHs and states that a facility can cite the staff report for not including such compounds. Given that it is not possible to perform real-time monitoring on PAHs, WSPA recommends that references to PAHs be removed from the proposed rule.

2. SCAQMD should clarify in the rule that the proposed technology review is only for compounds that are not currently monitored under Rule 1180 and would not impact monitoring of compounds that are already listed in the Fenceline Air Monitoring Plan (FAMP). For monitoring of new compounds, WSPA recommends that a cost-benefit analysis be performed in conjunction with stakeholders to understand if potential monitoring is necessary. For new facilities proposed in PAR 1180 and PR 1180.1, WSPA requests that facilities have the optionality to install point monitors in lieu of open path in instances were space constraints limit a facilities ability to achieve "full coverage." Additionally, WSPA requests additional clarity on the rationale for and the process of providing technical justification to exclude compounds from the monitoring requirements.

2-2

2-1

Western States Petroleum Association 970 West 190th Street, Suite 304, Torrance, CA 90502 310.808.2146 wspa.org

⁸ PAR1180 Initial Draft Rule Language, June 16, 2023. Available at: http://www.aqmd.gov/docs/default-source/rule-book/Proposed-Rules/rule-1180-and-1180.1/par-1180---initial-draft.pdf?sfvrsn=6

⁹ SCAQMD PAR1180 and PR1180.1 Working Group Meeting #2. Available at: http://www.aqmd.gov/docs/default-source/rule-book/Proposed-Rules/rule-1180-and-1180.1/rule-1180 1180-1---wgm-2---presentation.pdf?sfvrsn=6.

SCAQMD is considering a requirement for Staff to conduct a review of technology, rule language and guidelines, and report findings to the Board every 5 years. ¹⁰ If Staff determined that real-time air monitoring is feasible for any previously excluded compound, the facility would be required to revise the fenceline air monitoring plan within 6 months and begin monitoring for the newly included compound one year after the plan is approved. It is not clear from the information provided by SCAQMD if this technology review would also result in modified technology requirements for compounds already being measured.

Refineries have constructed air monitoring systems based on requirements for the 18 initial compounds covered under the current rule. The elevated platforms, equipment stations, and power requirements were custom designed to accommodate the existing monitoring equipment. If new monitoring instrumentation is required, it could require expansion of the analyzer shelters, platforms, or electrical infrastructure. The facility would need to review each structure to determine spacing consideration as well as if it could accommodate additional weight. These are potentially costly endeavors. SCAQMD must account for the cost of equipment, installation, and training and perform a cost-benefit analysis developed with stakeholders to understand whether the monitoring technology is necessary. If the results of the technology review show that additional monitoring equipment must be installed at facilities, there should be an allowance added to the rule stating that air monitoring is not required during periods of platform and station modification. There should not be an expectation of temporary back-up monitoring required during modification.

For new facilities, space constraints may limit a facility's ability to achieve the proposed monitoring requirements in all areas of the facility. As a way to meet the objectives of the proposed monitoring provisions, WSPA requests that facilities are granted the flexibility to install point monitors in lieu of open path monitors, where needed.

PAR1180(d)(4) states that facilities "must provide a technical justification for not including Real-Time air monitoring for any of the air pollutants specified in Table 1... Explanations for not including Real-Time air monitoring for any pollutants specified in Table 1 must be consistent with the criteria in the Refinery Fenceline Air Monitoring Guidelines." Additional guidance is needed for impacted facilities to understand how to perform this demonstration.

3. PAR1180 and PR1180.1 should include one timeline for installations subsequent to revised and updated FAMPs.

PAR1180(d)(2) and (d)(5), and PR1180.1(d)(2) and (d)(5), respectively, set forth requirements to submit a "revised" or "updated" FAMP depending on the type of modification needed. PAR1180(e) sets forth the compliance schedule for completion of installation and start of operation in accordance with an approved or partially approved FAMP, stating:

2-3

2-2

Western States Petroleum Association

970 West 190th Street, Suite 304, Torrance, CA 90502

310.808.2146

wspa.org

SCAQMD PAR1180 and PR1180.1 Working Group Meeting #2. Available at: http://www.aqmd.gov/docs/default-source/rule-book/Proposed-Rules/rule-1180-and-1180.1/rule-1180 1180-1---wgm-2---presentation.pdf?sfvrsn=6.
 SCAQMD PAR1180 and PR1180.1 Working Group Meeting #3. Available at: http://www.aqmd.gov/docs/default-source/rule-book/Proposed-Rules/rule-1180-and-1180.1/rule-1180---wgm-3---final.pdf?sfvrsn=10

2-3

August 15, 2023 Page 5

(1) The owner or operator of a Facility shall complete installation and begin operation of a Real-Time Fenceline Air Monitoring System or modify the operation of the Fenceline Air Monitoring System in accordance with the approved, or partially approved, FAMP:

- (A) Beginning no later than one year after a FAMP submitted pursuant to paragraph (d)(1) or (d)(2) is approved, or partially approved, by the Executive Officer;
- (B) No later than six months after the Executive Officer approves, or partially approves, an updated FAMP required pursuant to paragraph (d)(5); and
- (C) Prior to commencing operations at a new Petroleum Refinery.

PR1180.1(e) uses similar language.

PAR1180 and PR 1180.1 should not include different compliance timelines for installation for "revised" and "updated" plans. The constraints on installation timeline result from system and structural design, permitting, and construction, and are the same regardless of revised or updated plans.

Additionally, it might not be possible for vendors to provide and build the volume of new analyzers required if AQMD approves multiple plans in a short time period. WSPA recommends that two years be allowed for all installation and start of operation under modified plans.

4. WSPA requests that SCAQMD clarify the scientific necessity of adding additional community air monitoring stations and how the detected emissions will be attributed to local sources.

SCAQMD seems to be proposing at least one community monitoring station for each new potential facility subject to the rule and have stated that "an owner or operator with an existing Rule 1180 fenceline air monitoring plan that modifies [the] plan to include related facilities may not be subject to new community monitoring requirements/fees". 12

At least some of the proposed new facilities under the proposed rule and rule amendments are near existing Rule 1180 facilities and community monitoring stations. SCAQMD needs to demonstrate why additional community monitoring stations are needed in these areas and include information outlining how any new stations would meaningfully improve stakeholder's understanding beyond the information already being provided by the existing community monitoring stations. SCAQMD should also justify how the values measured at new stations would be attributed to contributing sources, including non-refinery sources.

5. PAR1180 and PR 1180.1 require facilities to perform a root cause analysis when a monitored compound is measured above the notification threshold. It may not be possible to understand a root cause for emissions detected at the fenceline, as the source may be offsite or the direct cause cannot be identified. If a facility does find a leak that requires repair, that repair is handled under a separate rule, making a root

2-5

2-4

¹² SCAQMD PAR1180 and PR1180.1 Working Group Meeting #2. Available at: http://www.aqmd.gov/docs/default-source/rule-book/Proposed-Rules/rule-1180-and-1180.1/rule-1180 1180-1---wgm-2---presentation.pdf?sfvrsn=6.

Western States Petroleum Association

970 West 190th Street, Suite 304, Torrance, CA 90502

310.808.2146

wspa.org

cause analysis unnecessary under a fenceline air monitoring rule. In addition, for new facilities under PAR 1180 and PR1180.1, where root cause analysis may be a new requirement, WSPA requests potential changes to the Root Cause Analysis report.

As currently drafted, PAR1180(j)(2) and PR1180.1(j)(2) would require a root cause analysis be initiated within 24 hours of an air pollutant measurement that is above the applicable notification threshold. A report detailing the analysis must be submitted to SCAQMD and made available on the web-based program within 14 days. PAR1180 and PR1180.1 are monitoring rules, not compliance programs. Therefore, there are no exceedances of thresholds.

Requiring a root cause analysis each time a measurement is above a notification threshold is burdensome and unnecessary, and so it should be limited to only health-based threshold exceedances. Performance of a root cause analysis would require source apportionment, which may not be possible for emissions detected at the fenceline. In addition, in the case where monitoring results in detection of a leak, repair of that leak would be addressed under source-specific rules such as Rule 1178. WSPA therefore recommends that the requirements related to a root cause analysis be re-evaluated to ensure there is no double work or conflicts with source specific rules like Rule 1173 and Rule 1178. One such example of this can be found with the 14-day reinspection requirement in PR1180(j)(2)D). Existing regulations may already call for reinspection after a leak is repaired. In instances such as this, where there is duplication of provisions, WSPA requests that Staff remove the provision from the PAR1180 rule language. As part of this evaluation, WSPA requests that Staff consider provisions in the event a root cause analysis cannot be performed within the designed time windows (e.g., allowances for an extension) or if, for example, a reinspection is not possible in a timely manner.

The rule provisions state that facilities shall "submit a Root Cause Analysis report to the South Coast AQMD and make it available on the web-based program within 14 days." ^{13,14} A root cause analysis may contain confidential information that may not be appropriate for submittal or posting online. To help ensure the protection of business confidential information, WSPA requests that the treatment of confidential information contained in root cause analyses is consistent with similar analyses (e.g., Specific Cause Analysis) in Rule 1118 and Rule 430.

Western States Petroleum Association 970 West 190th Street, Suite 304, Torrance, CA 90502 310.808.2146 wspa.org

2-5

¹³ SCAQMD PAR1180 Draft Rule Language. Available at: http://www.aqmd.gov/docs/default-source/rule-book/Proposed-Rules/rule-1180-and-1180.1/par-1180---initial-draft.pdf?sfvrsn=6.

¹⁴ SCAQMD PAR 1180.1 Draft Rule Language Available at: http://www.aqmd.gov/docs/default-source/rule-book/Proposed-Rules/rule-1180-and-1180.1/pr-1180-1---initial-draft.pdf?sfvrsn=6

WSPA appreciates the opportunity to provide these comments related to PAR1180 and PR1180.1. We look forward to continued discussion of this important rulemaking. If you have any questions, please contact me at (310) 808-2146 or via e-mail at rcromartie@wspa.org.

Sincerely,

Cc:

Michael Krause, Assistant Deputy Executive Officer, Planning, Rule Development and Implementation

Yanrong Zhu, Program Supervisor

Manin Comate

Mojtaba Moghani, Ph.D., Air Quality Specialist

Jennifer Vinh, Air Quality Specialist

Andrea Polidori, Assistant Deputy Executive Officer, Monitoring and Analysis Division

Response to Comment Letter #2:

Response to Comment 2-1:

Thank you for providing comments. During the 2017 rulemaking, staff proposed the list of OEHHA identified air pollutants in the initial draft as the list of pollutants to be monitored by refineries. In March 2019, OEHHA finalized the report and added six compounds to the priority list. During the current amendment, staff added the additional compounds identified by OEHHA's finalized report into the rule.

Rule 1180 and Rule 1180.1 Fenceline Air Monitoring Plan Guidelines provide criteria for exclusion. The owner or operator of a facility can request to exclude a compound if there is no feasible real-time monitoring technology capable of real-time or near-real time measurement, or the facility has not used or will never use a compound based on facility's activities and processes. At previous Working Group Meetings and in this report, staff indicated there is no real-time and near-real-time air monitoring technology available for PAHs and suggested that facilities currently will not be required to conduct fenceline real-time air monitoring for PAHs. Staff's proposed proposal to-lists PAHs in Table 1 of PAR 1180 and PR 1180.1, but only requires PAHs monitoring if technologies beare available in the future. Staff will monitor the progress of real-time and near-real-time air monitoring technologies and conduct a technology assessment every five calendar years for the monitoring of any air pollutant that had been deemed infeasible.

Staff acknowledges that statistically derived notification thresholds (information-based notification thresholds) do not indicate if measured concentrations are hazardous or not, and health-based notification thresholds are preferred. However, some of the air pollutants subject to fenceline real-time monitoring do not have a health standard. The historical data show that their air pollutant concentrations could spike to a very high level but there is no notification provided to the community and no subsequent evaluation required. Staff established information-based notification threshold for two air pollutants, total VOCs and Black Carbon, through a public process based on available data from petroleum refineries' data display websites. The purpose of establishing information-based notification thresholds is to notify communities when higher than typical pollutant concentrations are present and consequently, alert facilities to conduct an investigation to ensure normal operation.

Response to Comment 2-2:

Rule 1180 included a five-year assessment to evaluate the fenceline monitoring systems:

(6) No later than January 1, 2025, and every five years thereafter, the Executive Officer shall conduct a refinery-related community air monitoring assessment to evaluate adequate coverage and/or need for equipment upgrades.

The assessment was removed from the proposed rule language and instead will be included in the resolution. This assessment will not be limited to the new compounds but will be an overall assessment as was the original intent. The five-year assessment will be conducted through a public process and an element of the review will focus on technologies for real-time air monitoring that was previously infeasible.

Considering the disruption to existing fenceline air monitoring systems by new installations, PAR 1180 provides an exemption under subdivision (l). An existing real-time fenceline air monitoring system is exempt from the requirement of the rule for up to 96 hours if disrupted by the required installation of new fenceline air monitoring equipment to measure any new air pollutant.

This rule is not a Best Available Retrofit Control Technology rule subject to cost-effectiveness analysis; however, staff is evaluating the cost impact and conducting a socioeconomic impact analysis.

Facilities are required to have adequate fenceline coverage for the real-time air monitoring, when feasible. In its FAMP, the owner and operator of a facility can explain space or other constraints that limit the facilities' ability to install open-path monitoring technologies.

The Guidelines provide criteria for exclusion. Staff report Chapter 2 also has a section with more explanation. Please see Response to Comment 2-1 regarding criteria for exclusion.

Response to Comment 2-3:

<u>Specified</u> FAMP development and the installation timelines are specified to allow adequate time for facilities to comply with the new rule requirements. Facilities are subject to one <u>of</u> the following timelines to complete installation and begin operation of the new monitoring technologies or new fenceline air monitoring systems:

- a. Fifteen (15) calendar months after FAMP is approved or partially approved for:
 - i. an existing PAR 1180 facility to include related facilities of common ownership, any air pollutant in Table 1, and new requirements in subdivision (d) that was not addressed previously, and
 - ii. a new PAR 1180 related facility.
- b. Twenty four (24) calendar months for PR 1180.1 refineries.
- c. Six months after a revised FAMP is approved or partially approved if the FAMP was determined to be inadequate for both-PAR 1180 and PR 1180.1 facilities.
- d. Prior to commencing operations for a new PAR 1180 facility or new PR 1180.1 refinery.

—Staff is proposing a shorter implementation schedule (15 months versus 24 months) for PAR 1180 related operation facilities as PR 1180.1 facilities will require more time to establish analyzer shelters, platforms and electrical infrastructure, and potentially require the installation of multiple open path and point sensors. For PR 1180.1 facilities, more fenceline air monitoring technologies are expected to be installed as more compounds are required to be monitored than the related facilities in PAR 1180; therefore, staff is proposing more time (i.e., two calendar years) for the installation. Based on conversations with the petroleum refineries for regarding their previous experience for with installation and challenges involved in the timeline, staff did increase the timeline from 12 to- 15 calendar months for the Rule 1180 facilities to install new monitoring equipment and including related facilities.

Response to Comment 2-4:

There are ten air monitoring stations within communities adjacent to refineries subject to Rule 1180 adopted in 2017, whose locationsthe location of which were optimized for these facilities. However, there are several residential communities adjacent and or downwind of the related facilities proposed by PAR 1180 that do not have a community air monitoring station. Examples of such residential areas include a community located north-northeast of Tesoro Carson and Tesoro

SRP and another community located south of Phillips 66 Carson and Tesoro Logistics Carson Crude Terminal and west of Tesoro Wilmington refinery. Adding community stations in residential areas such as these will help assess the potential impact of emissions from the facilities in these communities. In addition, measurements of air pollutants will be used to alert the public of potential air pollutant levels that may cause health concerns.

Rule 1180 was adopted in 2017 and applies to seven petroleum refineries with an exemption to refineries with a capacity less than 40,000 bpd of crude oil. Based on Health and Safety Code § 42705.6 (Assembly Bill 1647, 2017) and Rule 1180, those petroleum refineries has funded the current Community Air Monitoring network. Rule 1180 Community Air Monitoring Plan (CAMP) outlines the South Coast AQMD's strategy and approach for conducting air monitoring in communities adjacent to the above-mentioned refineries, as part of Rule 1180 implementation. The Community Air Monitoring network was developed and has been operated by the South Coast AQMD based on the information provided in the CAMP.

With new facilities subject to PAR 1180 or PR 1180.1, more communities have been identified to be adjacent to the applicablethose facilities. The East Yard Communities from Environmental Justice lawsuit against South Coast AQMD also specifically noted some communities near PR 1180.1 facilities requiring communities community monitoring.

Staff's current proposal on the number and type of community monitoring is based on analysis of the community coverage required to adequately assess the impact of all facilities subject to PAR 1180 and PR 1180.1 in the neighboring communities. Also, some information is provided in the existing Rule 1180 CAMP for the existing community monitoring stations. Staff included a discussion with more detail on additional community coverage required with the inclusion of new facilities in Chapter 2 of this staff report.

Response to Comment 2-5:

RootSpecific cause (previously named root cause) analysis is important to initiate investigation in order to find the sources for correction. Some previous fenceline exceedance notifications at exceedance led to issuance of Notice of Violations for Rule 3002 (Title V Requirements), Rule 463 (Organic Liquid Storage), and Rule 1178 (Further reductions of VOC Emissions from Storage Tanks at Petroleum Facilities). Conducting a rootspecific cause analysis when the concentrations at the fenceline is found exceeding the notification threshold would help the facility conduct compliance investigations and prevent any further potential violation of any source specific rule. Any investigation or corrected corrective action conducted for a source specific rule that is related to the exceedance at fenceline can be used for cause analysis.

A <u>root specific</u> cause analysis needs to be initiated (not completed) within 24 hours. Corrective actions, if applicable, must be initiated as soon as practicable. The rules do allow the facility to provide an explanation of the reason(s) if the corrective actions take more than 14 calendar days.

The information provided in a <u>root specific</u> cause analysis will be comparable to information found in compliance investigation reports that the facility provides to the South Coast AQMD or other public agencies. Staff is willing to consider facility's specific claims of confidential business information and work out a solution to protect the facility's confidentiality information on a case-by-case basis.

COMMENT LETTER #3

Comment Letter #3

Citizen Concerns Re: SCAQMD Rule 1180 and 1180.1 Released Data for 22 August 2023 SCAQMD Public Workshop

Submitted on 21 August 2023 for the 22 August 2023 SCAQMD Public Workshop on Rule 1180 Expansion and New Rule 1180.1 by Dr. Genghmun Eng ("Citizen"), 5215 Lenore Street, Torrance, CA 90503

Please add the following Public Notes and Comments to the SCAQMD Record on this item, and take these additional factors into consideration in your rule-making in order to be properly protective of the Public Health and Safety.

Note 1: The SCAQMD Workshop Presentation presently titled: "Preliminary Draft Refinery Fenceline Air Monitoring Plan Guidelines - August 2023" should be re-titled to indicate applicability to non-Refinery Facilities. Citizen suggests replacing all document text, aside of the references as follows: "Refinery" should be "Refinery {or other SCAQMD Monitored Facility}" and "Refineries" should become "Refineries {or other SCAQMD Monitored Facilities}".

3-1

Note 2: While the SCAQMD notes that their historical data supports not a lot of Refinery PAH (Polycyclic or Polynuclear Aromatic Hydrocarbon) emissions, their data primarily emphasizes normal Refinery operations, and proper PAH monitoring may disclose significantly higher Refinery PAH emissions during non-Normal Refinery operations, where the net short-term PAH release can significantly exceed months of Refinery PAH releases under normal operations. Thus it is incumbent for the SCAQMD to continue to work toward developing near real-time and intermittent time assessments of PAH release amounts.

3-2

Note 3: While the SCAQMD notes that their historical data supports not a lot of Refinery PAH (Polycyclic or Polynuclear Aromatic Hydrocarbon) emissions, the new Rule 1180.1 now covers additional facilities, where their historical PAH emissions are not well known. This further supports the necessity for the SCAQMD to continue to work toward developing near real-time and intermittent time assessments of PAH release amounts.

Note 4: If you are not looking for something, it is easy to not see it, until someone else points it out. This was true with the SCAQMD "discovery" of excess hexavalent chromium emissions from small chemical plating facilities. Citizen believes there are multiple localized emission sources of PAH, PM-2.5, PM-10, and other presently monitored air-pollution organics, presently within the SCAQMD responsibility region, which present a hazard to the Public Health and Safety, and which need to be put under SCAQMD monitoring and control. See Notes 5-11.

3-3

Note 5: The SCAQMD purview extends to fixed air pollution sources, i.e. to sources that are not moving. As a result, it is under the SQAQMD purview to regulate Diesel Truck idling at Fixed Trucking Stations, as well to regulate near-shore Diesel Ships when idling in the US protected waters off the US coastline edge. Eventually these sources move, putting them out of the SCAQMD purview once they become non-stationary. However, while they are temorarily stationary, it remains the SCAQMD responsibility to ensure their operation is properly monitored, with their operation being properly protective of the Public Health and Safety.

Note 6: The SCAQMD has responsibility over SIC 2911 entities and materials. The US Department of Labor OSHA SIC Manual notes the "SIC 2911 Petroleum Refining" designation applies to, among other things: (a) Petroleum Refining, (b) Road Materials, bituminous: produced in petroleum refineries, (c) Road oils, produced in petroleum refineries, and (d) Tar or residuum, produced in petroleum refineries.

Note 7: In light of the above Notes 5-6, the new category ASPHALT USING FACILITIES needs to be added to the Proposed Rule 1180.1 section (c) under 'Definitions', so as to be included in the SCAQMD purview. Citizen suggests the following additional wording:

(0) ASPHALT USING FACILITY is a stationary or temporarily stationary facility which uses:

(a) Road Materials, bituminous: produced in petroleum refineries, (c) Road oils, produced in petroleum refineries; including (i) Asphalt Treated Road Material, (ii) Bituminous Cold Patch Material, (iii) Asphaltic Concrete Hot Mix, (iv) Recycled Asphalt Products, and similar items originally produced in petroleum refineries.

Note 8: Many of these presently SCAQMD unregulated ASPHALT USING FACILITIES are contractors hired by various City and State agencies for Road Repair. When doing Road Repair operations, each contractor establishes a temporary fenceline boundary, inside which ordinary Citizens are not allowed. However, on multiple occasions, Citizen has experienced nausea and headaches, even when ten to hundreds of feet away from these temporary fenceline boundaries. It is also unclear to Citizen whether the Contractor workers operate with proper OSHA PPE (Personal Protective Equipment), likely due to the lack of present-day proper regulatory oversight. Rule 1180.1 should fix this lack of proper facility regulation.

Note 9: Proposed Rule 1180.1 section (b) under 'Applicability' should be revised, so as to be included in the SCAQMD purview. Citizen suggests the following wording:

"This rule applies to Refineries and Other SCAQMD Monitored Facilities that refines crude oil, Alternative Feedstocks, or both crude oil and Alternative Feedstocks, including, but not limited to Asphalt Plants and Asphalt Using Facilities."

Note 10: Proposed Rule 1180.1 section (c) under 'Definitions', should add and (11a) so as to be included in the SCAQMD purview. Citizen suggests the following additional wording:

(11a) OTHER SCAQMD MONITORED FACILITY is a facility that operates by primarily using materials as defined in the Standard Industrial Classification Manual as Industry No. 2911, "SIC 2911 Petroleum Refining" designation, which applies to, among other things: (b) Road Materials, bituminous: produced in petroleum refineries, (c) Road oils, produced in petroleum refineries, and (d) Tar or residuum, produced in petroleum refineries; whereas (a) Petroleum Refining is covered by the above 'Definition (11) REFINERY'.

Note 11: The remainder of the proposed Rule 1180.1 sections should substitute "Refinery {or other SCAQMD Monitored Facility}" for "Refinery", and substitute "Refineries {or other SCAQMD Monitored Facilities}" for "Refineries", as needed, to be consistent with the above revised 'Definitions' and 'Applicability'.

3-4

3 - 3

Sent by eMail to:

Michael Krause (909) 396-2706, Assistant DEO: MKrause@aqmd.gov Heather Farr (909) 396-3672, Planning and Rules Manager: HFarr@aqmd.gov Yanrong Zhu (909) 396-3289, Program Supervisor: YZhu1@aqmd.gov Mojtaba Moghani, Ph.D (909) 396-2527, AQ Specialist: MMoghani@aqmd.gov

Response to Comment Letter #3

Response to Comment 3-1:

The Guidelines have been retitled, to, "Rule 1180 and Rule 1180.1 Fenceline Air Monitoring Plan Guidelines," These Guidelines which include apply to all facilities detailed insubject to PAR 1180 and PR 1180.1. "Facility" in PAR 1180 refers to petroleum refineries and related facilities and is a defined term in the rule.

Response to Comment 3-2:

The South Coast AQMD is currently performing a study, called the Multiple Air Toxics Exposure Study (MATES VI), to characterize the risk from exposure to air toxics across the South Coast region, which includes areas outside petroleum refineries. The compounds being monitored includes several air toxics, including Polycyclic Aromatic Hydrocarbons (PAHs). The South Coast AQMD monitors PAHs in Central Los Angeles and Rubidoux as part of the MATES and the National Air Toxics Trends (NATTS) network, a nationwide program geared to provide consistent and long-term air toxics monitoring data. PAHs measurements by MATES and NATTS programs are not real-time measurements and take a considerable amount of time for sample preparation and lab testing.

There is no real-time air monitoring technology currently available to measure PAHs. Naphthalene is the only PAH that can be monitored in real-time and will be required to be monitored by current open-path systems installed at refinery fencelines. Staff will continue to monitor and assess the development of real-time air monitoring technologies for PAHs and report the results of the assessment to the Stationary Source Committee every five calendar years. If staff determines real-time air monitoring is feasible, the facilities would be required to revise their FAMPs and QAPPs and start monitoring for PAHs according to the timeline specified by PAR 1180 and PR 1180.1.

Response to Comment 3-3:

PAR 1180 and PR 1180.1 are adopted to comply with <u>and exceed the requirements of</u> Health and Safety Code Section 42705.6 with a focus on monitoring air pollutant concentrations that are a result of refinery or related facilities operations. <u>Facilities must monitor Ssome</u> of the <u>mentioned</u> air pollutants (e.g., PM10, PM 2.5) <u>will be required air pollutants that the facilities must monitor for once the new technologies are installed. <u>mentioned in the comment.</u> In the case of PAHs, monitoring will be required once real-time monitoring technologies become available.</u>

The South Coast AQMD enforces the California Air Resources Board (CARB) truck idling regulation, which limits diesel truck and bus idling to five minutes. More information can be found here: https://www.aqmd.gov/home/air-quality/clean-air-plans/air-quality-mgt-plan/facility-based-mobile-source-measures/regs-commitments

Health and Safety Code Section 42705.6 only applies to ""petroleum refineries." Facilities under Standard Industrial Classification (SIC) 2911 include refineries that *refine* asphalt but does not include facilities that *blend or apply* asphalt. PAR 1180 applies to facilities with operations related to petroleum refineries to address operations related to refinery processes located on properties adjacent or contiguous to a petroleum refinery. Moreover, "asphalt plant" is defined in PR 1180.1 as a facility permitted to process petroleum that primarily produces asphaltic materials as defined in SIC 2911. Rule PAR 1180 or PR Rule 1180.1 may apply to other facilities that process materials stated in Standard Industrial Classification (SIC) 2911, but whether PAR 1180 or PR 1180.1 applies shall be evaluated on a case-by-case basis.

Temporary road repairs do not have an established property boundary and therefore, <u>one</u> cannot establish a fenceline air monitoring plan and/or a fenceline air monitoring system. Additionally, these repairs may be completed before the time it would take to develop, submit, and implement a fenceline air monitoring plan.

For more information regarding facilities subject to PAR 1180 and PR 1180.1, please see Response to Comment #PWM-1b.

Response to Comment 3-4:

Since PR 1180.1 will not include facilities that blend or apply asphalt as stated in Comment 3-3, Staff will not include new definitions for the aforementioned facilities.

COMMENT LETTER #4

Comment Letter #4

Mojtaba Moghani

From: Renate Boronowsky <renate.ware@gmail.com>

Sent: Sunday, August 27, 2023 3:16 PM
To: Heather Farr; Mojtaba Moghani

Subject: [EXTERNAL]Public Comment - Enhancing Fence Line and Community Monitoring for

Refinery Operations

Dear South Coast Air Quality Management District (AQMD) members,

I trust this message finds you well. My name is Renate and I am a committed PhD student in environmental engineering, as well as a member of East Yard Communities for Environmental Justice. At this past week's workshop, I provided a public comment concerning the notification thresholds for air quality, particularly for sensitive groups. I wish to underscore the significance of this matter and encourage the AQMD to consider my perspective.

In line with the AQMD's expressed concern over the volume of notifications, I'd like to emphasize that the crux of the matter is indeed the frequency of these alerts. It is vital for residents, particularly those who are most vulnerable, to be made aware of the potential health risks posed by the air they breathe, and the frequency at which they are exposed to these harmful pollutants.

Many folks living in the vicinity of oil operations and refineries often have no option to relocate, and these communities are often characterized by lower income demographics. Disabled community members often live in low income neighborhoods due to the policies that limit access to social services based on an income cap. Those who live on ventilators, and experience other disabilities are much more likely to be harmed by pollutants within their environment, thus necessitating the need for notifications that inform sensitive groups.

It's also important to stress that the health challenges prevalent in these communities extend beyond air quality alone. These communities frequently grapple with a host of issues, including diet-related illnesses, trauma, and stress ailments that come as a direct result of living in poverty and near industrial operations. These additional factors compound with toxin emissions and further impact the health of many residents.

Moreover, the need to safeguard infants and children who inhabit or attend schools in these communities cannot be overstated. Some of these pollutants can impact brain development, and increase cancer risks. Clean air is a human right and something that every child should have access to. Given these circumstances, I strongly urge the AQMD to revise the notification thresholds for each pollutant, aligning them with the level of risk to sensitive groups. This revision should encompass both acute events and long-term exposures.

4-1

In sharing my perspective, I would also like to provide a personal context. I am a mother of twins who were born prematurely and brought home to our residence in West Long Beach that was just a few blocks from the edge of the Carson Marathon Refinery. In our time living on W Cameron street, our family experienced many flares from nearby refineries, often in the middle of the night. I distinctly recall a harrowing incident, as we were sitting with our infants in the garden, alarms blared and a heavy cloud of yellow smoke blew in our direction. When I called the police to see if we should be evacuating the area or shutting our windows, I was brushed off and told I would be notified if anyone needed to evacuate. They could tell me nothing of the pollutant that was escaping, nor the potential impacts to our health, and had no advice on how to protect us. However, I am confident that if I had been an individual calling from Bixby Knolls or Belmont Shore, my experience with the emergency services would have played out very differently. These events are vivid reminders of the tangible impact refinery operations can have on individuals and communities.

As a society, we bear a duty and a moral obligation to protect and value the life of the most vulnerable members of our population. The policies and practices that emerge from AQMD's decisions are pivotal in

1

determining the degree of equity - or lack thereof - that exists in terms of disability, race, and economic discrimination. Your policies implemented now can begin to repair the legacies of the environmentally racist policies of the past, and to help prevent further overall environmental degradation.

As an additional consideration, I align with the sentiment expressed by my fellow East Yard community members regarding accessibility. It is imperative that workshops and policy materials be made more comprehensible for all members of our community. I wholeheartedly support the implementation of text message notifications, recognizing their accessibility to a wide range of residents. However, I advocate for the 4-2 integration of diverse communication methods. Multiple modalities should be developed. The existing South Coast AQMD app, for instance, presents an opportunity to offer residents real-time insights into emissions, risks, and pollution trends, fostering a deeper understanding of their environment.

Lastly, I urge the AQMD to expand the scope of refinery fees to include community projects aimed at environmental restoration and public health enhancement. In addition to covering monitoring device setup costs, the fees paid by refineries should contribute to alleviating the community impacts they generate. This could encompass initiatives such as providing funding to local environmental nonprofits, implementing tree plantings, providing and installing diverse air filter systems, and other projects that empower residents to proactively safeguard their health, regardless of their economic status.

4-3

In conclusion, I implore you to recognize the far-reaching consequences of your decisions on our most vulnerable populations. By embracing a more equitable and comprehensive approach to fence line and community monitoring, you play a pivotal role in shaping the well-being of our communities. I trust you will carefully consider these perspectives as you work toward a more just and inclusive future for all.

Thank you for your time and for your dedication to this work.

Sincerely,

Renate Boronowsky

(pronounced: Ren-ah-ta) (She/Her/Hers) Environmental Engineering PhD Student University of California Los Angeles

650.619.3172 renate.ware@gmail.com rboronowsky@g.ucla.edu

Response to Comment Letter #4

Response to Comment 4-1:

Thank you for providing comments. The Office of Environmental Health Hazard Assessment (OEHHA) identified and developed information on chemicals emitted from refineries and their health effects and the final report published in March 2019 presents a comprehensive list of chemicals emitted from California refineries and prioritizes the chemicals according to their emissions levels and toxicity.

Measures of toxicity for individual air pollutants included OEHHA's Reference Exposure Levels (RELs), Cancer Potency Factors (CPFs) and Unit Risk Values which addresses both short- and long-term toxicity concerns. These toxicity designations were compared to routine and non-routine emissions from refineries and air pollutants with involvement in the most refinery equipment or processes. Therefore, this study is an extensive study to find identifies the top candidates for air monitoring either at the fenceline and in the communities. It considers the considering different types of health risks including long_term exposures that could potentially be involved.

Notification thresholds defined in PAR 1180 and PR 1180.1 are based on the most stringent of the OEHHA acute RELs, one-hour national, and one-hour California health-based standards (NAAQS and CAAQS). Based on the OEHHA definition, REL is the concentration level at or below which no adverse health effects are anticipated for a specified exposure duration. They -and-haves been revised in 2008 in particular to explicitly include consideration of possible differential effects on the health of infants, children and other sensitive subpopulations, in accordance with the mandate of the Children's Environmental Health Protection Act (Senate Bill 25, Escutia, Chapter 731, Statutes of 1999, Health and Safety Code Section 39669.5 et seq.). Most of the listed pollutants have established RELs. EPA defines primary standards as "limits to protect public health, including the health of 'sensitive populations such as asthmatics, children, and the elderly_"24. In addition, staff proposed to add information_-based notification thresholds for air pollutants with no established RELs or health-based standards to inform the public of any concentration exceedance from normal operations. In an event of threshold exceedance, a facility will include a link to the OEHHA online Air Chemical Database website to the specific air pollutant detected above the threshold and information on long term impacts will also be available.

For additional information and context, please refer to Response to Comment #PWE-2.

Response to Comment 4-2:

Please refer to Response to Comment #PWM-5b, #1-3, and #1-5. In addition, staff is proposing to add text notifications and integrating notifications into the South Coast AQMD mobile application.

Response to Comment 4-3:

The PAR 1180 and PR 1180.1 will focus on monitoring air pollutant concentrations from at the fenceline of refineries and related operations in the South Coast Air Basin to provide real-time information to the public on the potential exceedance of air pollutants emitted by thresholds at or near these facilities. However, there are multiple programs in the South Coast AQMD focusing on

²⁴ U.S. EPA, "NAAQS Table" https://www.epa.gov/criteria-air-pollutants/naaqs-table.

improving air quality in communities near-to refineries. For example, the AB 617 program invests resources and focuses on improving air quality in Environmental Justice communities. AB 617 committees which includes developing Community Emission Reduction Plans (CERPs). The AB 617 program holds meetings to discuss opportunities to address air pollution concerns in Environmental Justice communities. More information about AB 617 and the South Coast AQMD's AB 617 efforts supporting efforts for AB 617 can be found here on the AQMD website: http://www.aqmd.gov/nav/about/initiatives/environmental-justice/ab617-134.

COMMENT LETTER #5

Comment Letter #5

Citizen Notes and Comments on Rule 1180 and 1180.1 for 12 October SCAQMD Working-Group Meeting #5

Submitted on 11 October 2023 for the SCAQMD Working Group Meeting #5 on Rule 1180 Expansion by Dr. Genghmun Eng ("Citizen"), 5215 Lenore Street, Torrance, CA 90503

Note 1: The SCAQMD Staff Presentation for their 12 October 2023 Working Group Meeting #5 (45 pages) has added the requirement (p. 25 of 45) for 'Real-Time Monitoring of PAHs' after an SCAQMD Executive Officer provides written notice that 'Real-Time Monitoring of PAHs' is feasible. Citizen appreciates this addition to the Rule 1180 / Rule 1180.1 requirements on this important issue.

Note 2: Citizen previously highlighted ('Further Notes and Concerns Regarding Facility PAH Emissions: Note 1, Submitted 11 July 2023') the SCAQMD Staff noted in their Working Group Meeting #1 that their present rules and procedures require updating their Board on technology progress once every 5 years. Citizen noted back then that, for Public Health and Safety, progress and updates on PAH assessment should be done more often, and SCAQMD Staff verbally agreed to do a yearly PAH update assessment to their Board. This SCAQMD commitment should be explicitly captured in these Working-Groups Meeting charts. This yearly update to the SCAQMD Board by the SCAQMD Staff becomes even more important, to document progress, or lack of it, towards 'Real-Time Monitoring of PAH's', given the requirements for the SCAQMD Executive Officer to evaluate its feasibility.

Note 3: On p. 33 of 45, 'Root Cause Analysis', the flowchart box labeled "Root Cause is an off-site source?" would probably be better labeled as "Is Root Cause believed to be an off-site source?", as root-cause analysis often requires many steps to achieve reasonable certainty on a Primary Root Cause, as being the most likely one of many alternatives considered. Pathways for 'Yes' and 'No' should also be labeled in the final archived form for this SCAQMD Presentation page.

Note 4: Regarding 'Root Cause Analysis' (p. 33 of 45); A 'Fishbone Diagram' identifying potential Root-causes, and how their likelihoods were amplified or reduced during the Root-cause Analysis phase, is an important standard 1-page Root Cause Analysis Summary Tool. It's inclusion should be required for any and all Root Cause Analysis reporting, both as part of the historical record, and as an efficient guide to helping determine the most likely Root-cause in an efficient manner.

Note 5: Regarding 'Text Notifications' (p. 27 of 45), Citizen favors the Short-Messaging-Service (SMS) format with its 160-character limit. This should be done as an adjunct to the exemplary long-form email that is illustrated. Citizen further notes that a lot of the long-form email shown is dedicated to presenting historical and administrative information, a lot of which may be unnecessary for inclusion in an SMS. Citizen believes that highlighting threshold exceedances is more valuable and impactful in the shorted SMS format, compared to using a Multimedia Messaging Service (MMS) format which can result in messages 10X longer, risking the messages not being read.

Note 6: Citizen agrees it is a good idea to have both a SMS Threshold-Exceedance Message (TEM), as well as a follow-on SMS Now-Below-Threshold (NBT) Message. Both message types do not need to include the exact same information. Having a unique identification number for both TEM and NBT messages is a good idea. The simplest would be something like: 'N9270120C' where "N" indicates it is a notification indexer; 'C' indicates year 2023; '9' indicates month (with 'A', 'B', 'C' for October, November, or December); '27' indicated day-of-month; and '0120' is the hours and minutes on a 24-hour clock). High noon Christmas Day 2023 would then be 'NC251200C'.

Note 7: For the TEM, instead of having a 'Link to OEHHA Air Chemical Data Base', where someone would have to go look that up, Citizen suggests putting in the actual CAS Number for the chemical. It will help people receiving the text message to better manage what their needed responses should be. For the NBT, the CAS Number is not needed, as NBT's represent a return to normalcy.

5-1

5-2

5-3

5-4

Note 8: Citizen proposes these <160 character TEM and NBT message formats. Example here is based on the same representative situation used in the SCAQMD Presentation (p. 27 of 45):

PROPOSED MODIFED INFORMATIONAL TEXT

Valero Wilmington Refinery (C2-East Sensors) shows 30.5 ppb Hydrogen Sulfide (CAS-7783064), 9-27-2023, 1:20:00AM WilmingtonRefineryMonitoring.org N9270120C (153 char.)

Valero Wilmington Refinery (C2-East Sensors) below 30.0 ppb Hydrogen Sulfide Threshold, 9-27-2023, 2:30:00AM WilmingtonRefineryMonitoring.org N9270230C (149 char.)

Inclusion of a link to the TEM and NBT source then allows the message receiver to efficiently find out any additional information that they need. Also, having the 'Notification Threshold' is unnecessary, because every TEM message is already an exceedance. Even if the first message were a high multiple of the 'Notification Threshold', knowing the actual value is a lot more important than knowing the 'Notification Threshold', since that is an administrative action threshold, and the existence of the notice itself already communicates that something is not normal. Finally, since most TEM and NBT messages are not expected to be reporting a full-scale disaster, the above proposed NBT message has the threshold value built into it, making that data available to all message receivers.

Note 9: After the first TEM message is sent out, what happens if the situation gets worse or better with time? Citizen suggests the following thresholds for TEM messages, until an NBT level is reached:

TEM Message #2: When Threshold-Exceedance goes 40.0% or more of TEM Message #1

OR. When Threshold-Exceedance goes below 30.0% or more of TEM Message #1

These levels are carefully selected, so that two successive 40% increases (1.4)x(1.4) = 1.96 corresponds to a near doubling of the TEM levels, while two successive 30% decreases (0.7)x(0.7) = 0.49 corresponds to a reduction by nearly 1/2 of the TEM levels.

END OF CITIZEN NOTES AND COMMENTS

PAR 1180 & PR 1180.1 Final Staff Report

Response to Comment Letter #5

Response to Comment 5-1:

The owner or operator of a facility will be required to revise their FAMP if real-time monitoring technology for PAHs become available. The proposed five-calendar year technology assessment does not precluded staff from requiring PAH monitoring at any time if it determines monitoring is technically feasible. The South Coast AQMD Monitoring and Analysis Division is constantly evaluating new technologies for real-time monitoring. For more information regarding PAH measurements, please refer to Response to Comment #PWM-c.

Response to Comment 5-2:

Staff agrees that reaching it is not always a straightforward yes or nodefinitive conclusion for the primary specific cause is not always possible when conducting a root specific cause (previously named root cause) analysis and has amended the figure for the "yes" or "no" pathways. A root specific cause analysis report is required to have the cause and duration of the air pollutant concentrations, determination of the source of air pollutant emissions, any mitigation and corrective actions taken to stop the exceedance or prevent a recurrence, an explanation of the release for for why any corrective actions would that take more than 14 calendar days, and any monitoring data requested by the Executive Officer. The goal of the rule is to have the root specific cause identified and to have all actions related to the root-specific cause documented thoroughly and effectively. A problem-solving pathway (referred to as a fishbone diagram by the commenter) could be a way for facilities to report the information for the root-specific cause analysis report. The provision for root specific cause analysis has been further revised to improve the problemsolving pathway for identifying the root specific cause and addressing the possible issues. In addition to the timelines of the root-specific cause analysis, corrective action, reinspection, and reporting, staff has modified the process required when afor root-specific cause is identified to be from off-site sources, and proposed root-specific cause analysis by qualified independent party for reoccurring exceedances.

Response to Comment 5-3:

The purpose of the text notification is to provide information to the general public in an effective and understandable manner. Integration of the CAS number into the message may not be easily understood by the general public. Staff will continue to work on the most feasible way to deploy and implement the text message notification system. Staff will take suggestions for content included in the text message notification into consideration. For more information regarding data accessibility, please refer to Response to Comment #PWE-4b.

Response to Comment 5-4:

Staff agrees with the recommendation for follow-up notifications if concentrations significantly increase over time. Staff included a requirement for the facility to send follow-up notification(s) if the detected level of any of the air pollutants in Table 1 increases significantly above the notification threshold, using the following equation:

Follow – up Notification Threshold $= Applicable \ Notification \ Threshold \ \times 2^X$ Where X = 1, 2, 3, 4, and 8

The rules also include a follow-up-notification when concentrations go below the threshold for a certain period of time as a conclusion of the event. This is not- an existing practice but a new requirement_-for Rule 1180 with further specifications. ; however, PAR 1180 specifies that includes clarification on the specific time (30 minutes) the air pollutant must be measured below the notification threshold level for a minimum of 30 minutes or two consecutive measurements before the follow-up, end of exceedance notification is triggered.

Responses to Comments

COMMENT LETTER #6

Comment Letter #6



Ramine Cromartie

Senior Manager, Southern California Region

November 02, 2023

Heather Farr Planning and Rules Manager South Coast Air Quality Management District 21865 Copley Drive Diamond Bar, CA 91765

Via e-mail at: hfarr@agmd.gov

Re: SCAQMD Proposed Amended Rule 1180, Fenceline and Community Air Monitoring for Petroleum Refineries and Related Operations, and SCAQMD Proposed Rule 1180.1, Other Refinery Fenceline and Community Air Monitoring WSPA Comments on Preliminary Draft Rule Language

Dear Ms. Farr.

Western States Petroleum Association (WSPA) appreciates the opportunity to participate in South Coast Air Quality Management District (SCAQMD or District) Proposed Amended Rule 1180, Fenceline and Community Air Monitoring for Petroleum Refineries and Related Operations (PAR1180), and SCAQMD Proposed Rule 1180.1, Other Refinery Fenceline and Community Air Monitoring (PR1180.1) Preliminary Draft Rule Language. The purpose of this rulemaking is to remove exemptions so that all petroleum refineries identified under SIC 2911 will be subject to the rule and expand applicability to include operations related to refineries that are contiguous to the property of the refinery. SCAQMD is also proposing to expand the Rule 1180 list of monitored compounds to include those chemicals included in the California Office of Environmental Health Hazard Assessment (OEHHA) priority list.1

WSPA is a non-profit trade association representing companies that explore for, produce, refine, transport, and market petroleum, petroleum products, natural gas, renewable fuels, and other energy supplies in five western states including California. WSPA has been an active participant in air quality planning issues for over 30 years. WSPA member companies operate petroleum refineries and other facilities in the South Coast Air Basin that are within the purview of the SCAQMD and thus will be impacted by PAR1180 and PR1180.1.

Western States Petroleum Association 970 West 190th Street, Suite 304, Torrance, CA 90502 310.808.2146 wspa.org

OEHHA Analysis of Refinery Chemical Emissions and Health Effects. March 2019. Available at: https://oehha.ca.gov/media/downloads/faqs/refinerychemicalsreport032019.pdf.

SCAQMD published the Preliminary Draft Staff Report and Preliminary Draft Refinery Fenceline Air Monitoring Plan Guidelines on August 18, 2023 and revised preliminary draft rule language for PAR1180 and PR1180.1 on October 6, 2023.2,3,4,5 WSPA understands that this rulemaking was initially undertaken in response to a lawsuit filed by East Yard Communities for Environmental Justice (EYCEJ) that claimed that the District failed to install a community air monitoring system and require fenceline monitoring at refineries with <40,000 barrel per day production capacity. 6.7 As the rulemaking proceeded, SCAQMD added potential requirements that were being considered as part of a piece of proposed legislation, Senate Bill 674 (SB674).8 SB674 would have expanded the definition of refineries to include certain non-crude oil feedstock refineries and auxiliary facilities, and require refineries to improve public notification processes, reporting, data accessibility, and to conduct third-party audits and root cause analyses of any threshold exceedances. But on September 14, 2023, SB674 was moved to the "inactive" file for the 2023 legislative session and as such will not become State law this year.⁶ Given the number of outstanding issues proposed in the draft rule language related to these SB674 concepts, and the fact that SB674 is still a legislative proposal, WSPA recommends that Rule 1180 be bifurcated such that the concerns of the EYCEJ lawsuit are addressed separately by the required deadline. All other proposals which do not pertain to the EYCEJ lawsuit would be addressed after all refineries and auxiliary facilities have fully approved Fenceline Air Monitoring Plans (FAMPs)/ Quality Assurance Project Plans (QAPPs) and have conducted the first system audit under such approvals.

Under the bifurcation as indicated above, WSPA offers the following additional comments.

PAR1180 would require facilities with existing FAMPs to submit a revised FAMP
within 6 months of the date of rule adoption. PAR1180 and PAR1180.1 would also
require that facilities submit a revised FAMP within 60 days after notification that real
time monitoring of polycyclic aromatic hydrocarbons (PAHs) is feasible. WSPA
requests that these timelines be updated such that facilities would have one year to
submit a revised FAMP.

6-1

Western States Petroleum Association 970 West 190th Street, Suite 304, Torrance, CA 90502 310.808.2146 wspa.org

² PAR1180 Revised Preliminary Draft Rule Language. October 6, 2023. Available at:

http://www.aqmd.gov/docs/default-source/rule-book/Proposed-Rules/rule-1180-and-1180.1/revised-preliminary-draft-par-1180---october-2023.pdf?sfvrsn=14.

³ PR1180.1 Revised Preliminary Draft Rule Language. October 6, 2023. Available at:

http://www.aqmd.gov/docs/default-source/rule-book/Proposed-Rules/rule-1180-and-1180.1/revised-preliminary-draft-pr-1180-1---october-2023.pdf?sfvrsn=14.

⁴ PAR1180 and PR1180.1 Preliminary Draft Staff Report. August 18, 2023. Available at:

 $[\]label{lem:http://www.aqmd.gov/docs/default-source/rule-book/Proposed-Rules/rule-1180-and-1180.1/preliminary-draft-staff-report-for-par-1180-and-1180-1--august-2023.pdf?sfvrsn=6.$

⁵ Preliminary Draft Refinery Fenceline Air Monitoring Plan Guidelines. August 18, 2023. Available at:

http://www.aqmd.gov/docs/default-source/rule-book/Proposed-Rules/rule-1180-and-1180.1/preliminary-draft-1180-and-1180-1-guidelines---august-2023.pdf?sfvrsn=6.

SCAQMD PAR1180 and PR1180.1 Working Group Meeting #5, October 12, 2023. Available at:

http://www.aqmd.gov/docs/default-source/rule-book/Proposed-Rules/rule-1180-and-1180.1/par-1180-and-pr-1180-1-wgm5-october-2023.pdf?sfvrsn=14.

Fast Yard Communities for Environmental Justice v. South Coast Air Quality Management District. Los Angeles County Superior Court, Case No. 225TCP04938. Available at: https://legal-planet.org/wp-

content/uploads/2022/12/2022-1219_1_Verified-Petition.pdf.

Senate Bill 674. Available at: https://legiscan.com/cA/bill/SB674/2023.

Under the current draft language, PAR1180(d)(2) would require that an owner or operator of a Refinery with an existing Fenceline Air Monitoring Plan (FAMP) submit a revised FAMP no later than six months after date of rule adoption. Further, PAR1180(d)(5)(G) and PR1180.1(d)(4)G) would require that a revised FAMP be submitted 60 days after a future notification that real time monitoring of PAHs is feasible.

The addition of new equipment may require new locations and/or new infrastructure. Such projects take time to design, and the proposed timelines may not be feasible since at this time, it is unknown what the new equipment would be or what ancillary equipment would be necessary to support such equipment. WSPA suggests that PAR1180(d)(5)(G) and PR1180.1(d)(4)G) be amended to allow 1 year for submittal of a revised FAMP. Further, FAMP development is based on the requirements in the Refinery Fenceline Air Monitoring Plan Guidelines. The timeline for a revised FAMP for PAH monitoring should therefore be tied to the issuance of revised Refinery Fenceline Air Monitoring Plan Guidelines rather than a notification by the Executive Officer.

WSPA recommends that two years be allowed for all installation of monitoring equipment and start of operation resulting from a revised FAMP. Additionally, installation of monitoring equipment should only be required once all FAMPs have been fully approved by the District.

PAR1180(e) sets forth the compliance schedule for completion of installation and start of operation in accordance with an approved or partially approved FAMP, stating:

- (1) The owner or operator of a Facility shall complete installation and begin operation of a Real-Time Fenceline Air Monitoring System or modify the operation of the Fenceline Air Monitoring System in accordance with the approved or partially approved FAMP:
 - (A) Beginning no later than one year after a FAMP submitted pursuant to paragraph (d)(1) and, subparagraphs (d)(2)(B) and (d)(2)(C) is approved, or partially approved, by the Executive Officer;
 - (B) Beginning no later than 18 months after a FAMP submitted pursuant to subparagraph (d)(2)(A) and paragraph (d)(3) is approved, or partially approved, by the Executive Officer;
 - (C) No later than six months after the Executive Officer approves, or partially approves, a revised FAMP required pursuant to paragraph (d)(5); and
 - (D) Prior to commencing operations at a new Facility.

PAR1180 should not include different compliance timelines for installation of equipment resulting from revised plans versus new plans. The constraints on installation timelines are associated with system and structural design, permitting, and construction, and are the same regardless of whether a plan is new or revised. Additionally, it might not be possible for vendors to provide and build the volume of new analyzers required if SCAQMD approves multiple plans in a short time period. WSPA recommends that two years be allowed for all installation and start of operation under both new and revised plans.

Western States Petroleum Association 970 West 190th Street, Suite 304, Torrance, CA 90502 310.808.2146

Additionally, timelines in PAR1180 and PR1180.1 for the installation of new monitoring systems should specify that installation should only commence following full approval of all facility FAMPs. A requirement to construct and install monitoring systems which may only have partial District approval would place unreasonable risk on facilities should the District make changes later to the FAMP requirements. Also, WSPA believes SCAQMD needs to focus on fully approving the existing FAMPs before requiring facilities to modify them. Full approvals may end up staggered over a lengthy time period depending on the FAMP. With this, there may be the possibility that the District makes changes to the FAMP requirements as individual facility FAMPs are approved. This could result in an unequal application of the FAMP requirements across the various impacted facilities. Therefore, facilities should not be required to install their new systems until all FAMPs under rule have been fully approved.

6-2

3. While we appreciate the District's interest in making data collected under PAR1180 and PR1108.1 available to the public, facilities must be allowed sufficient time to ensure data is quality controlled before it is made available for public download.

PAR1180(d)(4)(H) and PR1180.1(d)(3)(H) require that facilities include in the FAMP methods to make real time and historical data available for public download. PAR1180 states:

(H) Methods for making Real-Time Data and historical data collected by the equipment specified in subparagraphs (d)(4)(A) and (d)(4)(C) available for public download in an easily downloadable, accessible, and interoperable electronic format that is approved by the Executive Officer:

6 - 3

Additionally, PAR1180(g)(1)(B) and PR1180.1(g)(1)(B) require that facilities maintain a webbased fenceline data display that includes real-time and historic concentrations of all air pollutants measured by the fenceline air monitoring system. Requiring that real time data be available to the public does not allow facilities the time to perform their QA/QC process to ensure data quality. This could result in presenting data that is not valid due to equipment malfunction. Data should be allowed to undergo QA/QC before it is made available for public download. Additionally, the rules should not require that a facility's real time data be publicly available until that facility's QAPP has been approved. References to "real-time" data should be removed from these sections of the rules.

4. Requirements related to the web-based fenceline data displays and notification program described in PAR1180(g)(1) and PR1180.1(g)(1) should be in accordance with a facility's approved FAMP, as opposed to the Refinery Fenceline Air Monitoring Plan Guidelines, and the rules should allow a timeline for facilities to make required changes to their websites.

PAR1180(g)(1) and PR1180.1(g)(1) describe requirements related to the web-based fenceline data displays and notification program. WSPA requests that the following update be made to the draft rule language in these sections:

6-4

The owner or operator of a Facility shall maintain a web-based fenceline data display and notification program according to the Refinery Fenceline Air Monitoring Plan Guidelines in accordance with the approved FAMP...

Western States Petroleum Association 970 West 190th Street, Suite 304, Torrance, CA 90502 310.808.2146

Additionally, time should be allowed for implementation of any changes that are required to be made to facilities' websites to meet the reporting requirements of these rule sections and should not be required until all FAMPs under rule are fully approved.

5. PAR1180 and PR1180.1 would require facilities to include a mechanism in their notification programs to provide text messages to the public. WSPA believes that text messages are not the appropriate communication method for public notifications.

PAR1180(q)(4) and PR1180.1(q)(4) would require that facilities include a mechanism in their notification programs to provide text messages to the public. Fenceline notifications can happen at any hour of the day, and the public may not be interested in receiving notifications late at night. Text messaging can impact users' data plan limits and have the potential to incur additional fees for the users. Additionally, messages are limited to a certain number of characters and therefore texts may not be able to fully convey the scope of the notification. Finally, carriers and devices are not necessarily reliable. There is a concern that if a text fails to be received by a member of the public, it could be perceived as a shortcoming of the refinery rather than an issue with a carrier or device. For these reasons, WSPA believes that text messages are not the appropriate communication method for notifications and requests that this requirement be removed from the rule.

6-5

6-6

PR1180(j)(2) and PR1180.1(j)(2) would require that a root cause analysis (RCA) be performed when an air pollutant listed in Table 1 is measured above the notification threshold. The impetus for including root cause analyses in the proposed rules was alignment with \$B674. Now that \$B674 has been moved to the inactive file for this legislation, WSPA requests that requirements pertaining to root cause analyses be removed from the proposed rule/rule amendments.

Per SCAQMD, the main goals and objectives of Rule 1180 are as follows:9

- Implement a robust, continuous and near real-time community air monitoring network near all refineries in the Basin;
- Provide near real-time air quality information through a dedicated website to inform the public of current air quality conditions in their community;
- Notify the public in case the ambient concentration of one or more air pollutants exceeds pre-determined thresholds:
- Collect air pollution data suitable for short- and long-term air quality assessments;
- Provide up-to-date community air quality data;
- Promote awareness of the potential impact of refinery emissions on air quality through public education; and
- Track progress in improving community air quality.

Western States Petroleum Association 970 West 190th Street, Suite 304, Torrance, CA 90502

PAR 1180 & PR 1180.1 Final Staff Report

A-39

SCAQMD Rule 1180 Community Air Monitoring. Available at: http://www.aqmd.gov/home/rulescompliance/rules/support-documents/rule-1180-refinery-fenceline-monitoring-plans/rule-1180-community-airmonitoring.

The purpose of Rule 1180 is to require real-time fenceline air monitoring systems and "to provide air quality information to the public and local response agencies about levels of various criteria air pollutants, volatile organic compounds and other compounds at or near the property boundaries of petroleum refineries." [emphasis added] Requiring results of RCAs in the notification program does not align with this stated purpose for Rule 1180, and inclusion of RCAs in the notification program would inappropriately set the expectation to members of the public that PAR1180 and PR1180.1 are compliance rules. They are not. Additionally, existing regulations that address equipment repairs may already call for an RCA to be performed. In instances such as this, the RCA requirement would be duplicative.

Also, because SB674 has been moved to the inactive file by the legislature, and it is no longer necessary for the District to align these amendments with that legislative proposal, WSPA requests that requirements pertaining to root cause analyses be removed from the rule.

Although WSPA requests that RCAs be removed from the rule, WSPA offers the following comments with respect to RCAs as they apply to fenceline monitoring:

a. Dealing with off-site sources

- The most recent versions of PAR1180 and PR1180.1 acknowledge that refineries may not be the cause of an exceedance of a notification threshold. Other sources, such as vehicle traffic near the fenceline, could cause or contribute to pollutant exceedances. PAR1180 and PR1180.1 should include exceptions for reporting of RCAs when it is determined that pollutant exceedances are likely caused by off-site sources.
- PAR1180(j)(2)(C) and PR1180.1(j)(2)(C) require that a facility notify an off-site source subject to the rule if it is determined that the root cause was from the off-site source. It is not appropriate for SCAQMD to require one facility to assign a possibly legally enforceable compliance obligation to another facility; that is the District's responsibility.

Management of confidential business information

 Publication of the details of an RCA must avoid disclosure of confidential business information to the public. The requirements listed under PAR1180(j)(2) and PR1180.1(j)(2) must allow for the exclusion or redaction of confidential business information in RCAs before they are publicly disclosed.

c. Qualified independent party

PAR1180(j)(3) and PR1180.1(j)(3) state that if three RCAs within the same year indicate
the same cause or indicate the cause cannot be determined for the same air pollutant
detected above the notification threshold, the facility must have a qualified independent
party conduct an RCA within 14 days of the most recent instance of exceedance of a
threshold. SCAQMD has not defined "qualified independent party." There are few who
understand the complexities of refinery operations, so it will be difficult to source a
qualified independent party to do the RCA. In addition, it is unlikely that such an individual
outside of the refinery operations would be able to perform the audit in the suggested

Western States Petroleum Association 970 West 190th Street, Suite 304, Torrance, CA 90502 310.808.2146 wspa.org

¹⁰ SCAQMD Rule 1180 Refinery Fenceline Air Monitoring Plan Guidelines, December 2017.

> timeframe. Further, if the threshold exceedances are spaced out over several months, it may be impossible to track down a root cause.

d. Instrument or operator error

 The rules should include exceptions for when data has been determined to not meet the requirements of the approved QAPP. This could be the result of, for example, instrument malfunction or operator error. If the facility determines that this has occurred, then the monitoring data should be considered invalid, and an RCA should not be required.

6-6

 PAR1180(h)(1) and PR1180.1(h)(1) include reporting requirements that are already required to be included in the quarterly reports; WSPA requests that these reporting requirements be removed from the draft rule language.

PAR1180(h)(1)(B) and PR1180.1(h)(1)(B) require that phone notifications to the SCAQMD be made within two hours of discovering, and no more than eight hours of the start of downtime or malfunction, that the fenceline air monitoring system has failed to accurately provide real-time air monitoring information for more than one hour. Additionally, PAR1180(h)(2) and PR1180.1(h)(2) require written notification be submitted to SCAQMD within 24 hours of discovering that downtime of the fenceline air monitoring system has resulted in a failure to accurately provide information as required by the FAMP for 24 hours or longer. The same information related to equipment downtime is required to be included in the quarterly reports, so such additional reporting appears to be redundant. SCAQMD should only require that this information be included in the quarterly reports, as opposed to the shorter-term notification timelines prescribed in the revised preliminary draft rules.

6-7

8. A facility should not be required to perform an audit unless there is an approved audit protocol. Audits should only be implemented at facilities when all FAMPs and QAPPs have been fully approved. Additionally, the rules should include a provision to allow facilities to contest audit findings if they determine that the findings are inaccurate or if the audit protocol was not followed correctly.

PAR1180(i) and PR1180.1(i) describe requirements related to independent audits of the fenceline air monitoring systems. However, SCAQMD staff have not yet developed and approved a protocol for third parties to conduct these audits. WSPA recommends that stakeholders be allowed to review and comment on the audit protocol prior to audits being performed. Audits should not be conducted until the protocol has been reviewed by stakeholders and approved by the Executive Officer. Additionally, audits should not be performed for a facility until all the FAMPs and QAPPs have both been fully approved for each facility.

6-8

The rules should include provisions to allow facilities to contest audit findings. There may be instances where findings are inaccurate, or the approved audit protocol was not correctly applied. Facilities must be given the opportunity to independently review the third-party auditor reports to determine whether the audits were conducted accurately and according to the approved protocol. If not, facilities must be allowed to contest the findings, report any such disputes to SCAQMD, and request an appropriate remedy.

Western States Petroleum Association 970 West 190th Street, Suite 304, Torrance, CA 90502 310,808,2146

6-9

November 02, 2023 Page 8

9. PAR1180(I) exempts Related Facilities from monitoring of black carbon. SCAQMD has used the OEHHA priority list of pollutants to inform what pollutants to include in monitoring in PAR1180 and PR1180.1. Because black carbon is not included in the OEHHA priority list, the rule should not require any facilities to monitor black carbon emissions.

PAR1180(I) states that an owner or operator of a Related Facility is exempt from monitoring black carbon. Although black carbon is not included on the OEHHA priority list of pollutants, facilities with existing black carbon monitors could, at their discretion, still use these monitors. But since black carbon is not included on the OEHHA list, facilities should no longer be required to monitor black carbon and its future monitoring should be at each facility's discretion.

WSPA appreciates the opportunity to provide these comments related to PAR1180 and PR1180.1. We look forward to continued discussion of this important rulemaking. If you have any questions, please contact me at (310) 808-2146 or via e-mail at rcromartie@wspa.org.

Sincerely,

Manin Comate

Michael Krause, Assistant Deputy Executive Officer Yanrong Zhu, Program Supervisor Mojtaba Moghani, Ph.D., Air Quality Specialist Jennifer Vinh, Air Quality Specialist Andrea Polidori, Assistant Deputy Executive Officer

Western States Petroleum Association

970 West 190th Street, Suite 304, Torrance, CA 90502 310.808.2146

Response to Comment Letter #6

Response to Comment 6-1:

At the initial rule adoption, refineries successfully met the 8-month timeline to submit a more comprehensive plan. However, staff understands that the original timelines in the rule were very challenging. While staff does not agree that a full calendar year is needed to revise the FAMPs, staff is proposing to extend the timeline from 6 calendar months to 7 calendar months for PAR 1180 petroleum refineries that have an existing FAMP to submit their revised FAMPs- to include related facilities with common ownership, newly required monitoring technologies, and other new requirements in-for PAR 1180 facilities. A related facility without an existing FAMP are provided one year to develop and submit their FAMP.

Regarding PAHs, staff will report to the Stationary Source Committee when PAHs real-time monitoring is deemed feasible and provide guidance on the installation, operation, and maintenance of the real-time monitoring system before the Executive Officer notifies the facility in writing to revise the FAMP to include real-time fenceline monitoring for PAHs.

Response to Comment 6-2:

Staff appreciates the comment and understands the challenges the original Rule 1180 timelines posed and has amended the proposed compliance timeline for equipment installation from 12 calendar months to 15 calendar months for facilities with an existing FAMP. The revised compliance timeline for equipment installation is the same for all facilities subject to this rule with or without a FAMP.

Regarding the approval of the plans, partial approval indicates <u>a part of the plan is approved while</u> other parts are still being assessed or are disapproved. Partial approval is granted if only individual sections are approved. For example, there can be approval of system design and equipment—are approved while quality control provisions are still being assessed. Moreover, partial approval is granted if only individual sections are approved. Partial approval allows for more—sooner installation of <u>an</u> air monitoring system, thus preventing delays in meeting rule requirements, reporting data in quarterly reports, commencing audits, etc.

Response to Comment 6-3:

The staff recognizes the significance of delivering accurate data to the public and acknowledges the necessity for facilities to allocate sufficient time for quality control and quality assurance. Consequently, staff revised the proposed provision to specify that historical_data must be made available for download within 60 calendar days after the conclusion of each quarter. Further, staff is proposing to eliminate the requirement to provide real-time data for the same rationale. for-download for the same rationale. historical data <a href="https://download.notification.no

Response to Comment 6-4:

PAR 1180 already includes ample time for the facilities to comply with the new requirements for the web-based fencelince data display and notification systems. Subdivision (de) requires the facility to amend their FAMP, including the web-based fenceline data display and notification system, within nineseven -calendar months of rule adoption. According to the compliance schedule, facilities will have 15 calendar months to install the fenceline monitoring system, which includes the web-based fenceline data display and notification system. Consequently, the web-

based data display system must be operational in conjunction with the entire fenceline air monitoring system displaying and storing real-time and historical data. Historical Ddata must be made available to the public and the Executive Officer for download 60 calendar days after the conclusion of the first quarter during which the entire fenceline air monitoring system is operational. Staff has updated the definition of the "Fenceline Air Monitoring System" to enhance clarity by explicitly including the web-based fenceline data display and notification system as an integral part of the entire system.

Response to Comment 6-5:

Staff acknowledges the concerns of facilities regarding the text message system. However, it i's important to note that the text message option is specifically for interested parties to either opt in or opt out of receiving text notifications. The guidelines provide specific considerations related to the format of text messages, the information to include in each message type, and a disclaimer noting that text messages are handled by individual cell phone carriers, which is outside the control of the facilities to prevent the perception that the non-delivery of text messages is a fault of the facility.

Response to Comment 6-6:

Staff added <u>specificroot</u> cause <u>(previously named root cause)</u> analysis requirements in this rule amendment as an essential tool for identifying sources of air pollutant exceedances to prevent future exceedances. Those assessments will be made available to the public <u>soand</u> staff understands that confidential business information cannot be provided. The <u>root-specific</u> cause analysis must provide adequate information that demonstrates the actions the facilities took to determine the cause of the elevated air pollutant measurement and the steps they took to prevent future occurrences. Please see response to comment 2-5 for additional information.

Staff made additional modifications to the <u>root specific</u> cause requirements for an off-site source to remove the requirement to notify another facility that they may be the source of the air pollutant measurement. The current proposal only requires the facilities to notify the Executive Officer if the <u>root specific</u> cause is determined to be from an off-site source. Additionally, staff added a new definition for a "Qualified Independent Party", allowing any person or consulting firm with technical expertise with fenceline air monitoring systems that is not an employee of the facility to conduct the <u>root</u>-specific cause analysis.

The facility's FAMP can include data flags to identify invalid data resulting from errors or malfunctions. If an error or malfunction is identified before an exceeding value is observed and the data are determined to be invalid before a root specific cause analysis should be initiated, the facility does not need to conduct the root specific cause analysis. Often times, it is uncertain based on the raw measurements if the data are invalid when a root specific cause analysis is due by the raw measurements. In this case, the facility is expected to initiate the root specific cause analysis until the time of the data invalidity is confirmed. The facility is not required to conduct a root specific cause analysis for the time when the measurements cannot be validated. If aA root specific cause analysis report is submitted based on with the invalid measurements, the report invalidated can be canceled or noted for invalidity. However, tThe invalid data will impact the data completeness which must be included in the quarterly report.

Appendix A Responses to Comments

Response to Comment 6-7:

The notification and report required in subdivision (i) (subdivision (h) in the preliminary draft rule version) are required so staff can quickly respond to it for further investigation. This requirement is separate from the reporting requirements in the quarterly reports which will be available 60 days after conclusion of each quarter.

Response to Comment 6-8:

The initial audit for PAR 1180 petroleum refineries will be conducted by National Physical Laboratory (NPL), which is an independent party contracted by South Coast AQMD <u>afterunder</u> a Request for Proposal (RFP). A requirement of the RFP was to develop an audit protocol through a public process. This protocol will be utilized for any future audit for PAR 1180 and PR 1180.1 facilities. Audits are expected to be performed one calendar year after the installation and operation of the fenceline air monitoring system. Facilities can always contest the audit findings with throughby submitting comment letters.

Response to Comment 6-9:

Black carbon is a product of incomplete combustion, such as combustion in heavy-duty diesel engines; therefore, black carbon has historically been used to quantify the portion of particulate matter that is diesel particulate matter. In order to determine the level of particulate matter caused by truck traffic to and from refineries, monitoring the concentration of black carbon is vital.

COMMENT LETTER #7



November 9, 2023

VIA: ELECTRONIC MAIL ONLY (cob@aqmd.gov)

Attn: Faye Thomas, Clerk of the Boards South Coast Air Quality Management District

Re: Letter in Support of Proposed Amended Rule 1180 (Fenceline and Community Air Monitoring and Related Facilities) and Proposed Rule 1180.1 (Fenceline and Community Air Monitoring for Other Facilities)

Dear Governing Board Members:

East Yard Communities for Environmental Justice and Earthjustice write in support of Proposed Amended Rule 1180 and Proposed Rule 1180.1 and urge the Governing Board's approval of the rules as currently proposed by air district staff. The Governing Board must reject oil industry efforts to weaken these proposed rules or delay the air district's consideration of these rules pending action by the legislature.

The proposed rules will bring additional refineries into compliance with state-mandated refinery fenceline and community air monitoring requirements under Health and Safety Code section 42705.6. For years, these refineries have been out of compliance with these monitoring mandates, thereby depriving surrounding communities of near real-time information to protect their health and safety when excess emissions cross the fenceline and enter their communities. Moreover, the proposed rules would close air monitoring gaps by requiring that contiguous or adjacent related facilities supporting refinery processes—such as storage tank farms and other inherently dangerous operations—install fenceline air monitoring and support community air monitoring efforts.

The proposed rules also implement critical updates to achieve the Legislature's intended goals in creating a state-wide refinery fenceline air monitoring program, including to identify sources of emissions at refineries; inform options to mitigate emissions; and notify surrounding communities when pollution levels become hazardous. Among several other critical updates, the proposed rules would require monitoring of toxic pollutants recommended by the Office of Environmental Health Hazard Assessment for monitoring at the fenceline; conducting root cause analysis and corrective action to address excess

emissions; routine auditing to ensure data quality and monitoring system reliability; and providing access to historical monitoring data and pollution trends, among other important updates.

For these reasons, the Governing Board must ensure that these critical updates are implemented. The South Coast AQMD must exercise its regulatory authority to implement best monitoring practices and address deficiencies in its existing refinery fenceline and community air monitoring program. The air district should not wait on the Legislature to take action to address these issues.

7-1

Respectfully submitted,

Oscar Espino-Padron, Senior Attorney Byron Chan, Senior Attorney Earthjustice Cindy Donis, Community Organizer
Jan Victor Andasan, Community Organizer
East Yard Communities for Environmental Justice

cc: Michael Krause, Assistant DEO (<u>mkrause@aqmd.gov</u>)
Heather Farr, Planning and Rules Manager (<u>hfarr@aqmd.gov</u>)
Yanrong Zhu, Program Supervisor (<u>yzhu1@aqmd.gov</u>)
Mojtaba Moghani, Ph.D., AQ Specialist (<u>mmoghani@aqmd.gov</u>)
Jennifer Vinh, AQ Specialist (<u>jvinh@aqmd.gov</u>)

Response to Comment Letter #7

Response to Comment 7-1:

Staff appreciates the support voiced by East Yard Communities for Environmental Justice and Earthjustice in favor of Proposed Amended Rule 1180 and Proposed Rule 1180.1 and look forward to continuing this important work and collaborating with all stakeholders.

COMMENT LETTER #8

Air Products and Chemicals, Inc. 4000 Mac Arthur Boulevard Suite 420 East Tower Newport Beach, CA 92660 T 949-474-1860 www.airproducts.com



November 10, 2023

Dr. Olga Pikelnaya Program Supervisor SCAQMD opikelnaya@aqmd.qov Heather Farr Planning & Rules Manager SCAQMD Hfarr@agmd.gov

RE: Rule 1180 - Applicability of Hydrogen facilities

Dear Olga & Heather,

Air Products is the only U.S.-based global industrial gas company and the world's largest hydrogen producer. Within California, the company safely operates 9 hydrogen production facilities, about 30 miles of hydrogen pipeline and currently supplies and operates a network of light-duty and heavy-duty hydrogen fueling stations. Air Products has committed to invest more than \$15 billion to develop clean hydrogen supplies around the world, including in California. Air Products supports California's decarbonization efforts and has been selected to be part of the California ARCHES LLC Hydrogen Hub Project.

The proposed update to Rule 1180 makes several changes to the community fence line monitoring system program for communities and refineries, including expanding the program to include hydrogen facilities. The rationale for the inclusion of the two Air Products hydrogen facilities is unclear given they are not large toxic emitters.

While we appreciate the stated purpose of the rule is to, "provide air quality information to the public about levels of various criteria air pollutants, volatile organic compounds, metals, and other compounds air pollutants, at or near the property boundaries of petroleum refineries and in nearby communities," our facilities are not large emitters of toxics as recognized by our reporting under AB2588, the Air Toxics "Hot Spots" Information and Assessment Act, that requires us to report the types and quantities of certain substances routinely released into the air. When Air Products reports its AB2588 emissions, SCAQMD has notified us that we are not a large emitter and therefore are not required to perform an AB2588 Health Risk Assessment.

As proposed, it is estimated that Rule 1180 would require Air Products to spend more than \$10 million initially, and at least \$2 million annually, to install and maintain fence

8-1

line monitors when most of the pollutants listed in Rule 1180 are not expected to be present or emitted at our facilities.

We are captured in the proposed rule because we are adjacent to a refinery and provide more than 50 percent of our output to a refinery, not because we are a high emitter of toxics. The refineries use hydrogen to clean up gasoline, to remove sulfur and other impurities. Our facilities also provide hydrogen to automobiles and buses who use it as a zero emissions fuel.

The two Air Products' facilities that would be impacted by Proposed Rule 1180 – Carson and Wilmington, are already subject to robust requirements per our Title V permit and conditions. All the criteria pollutants that are subject to reporting and made public are a magnitude less than many industries from the <u>OEHAA report of March 2019</u> and the individual criteria pollutants subject to this rule as reported on <u>CARB</u>.

We propose that the District consider adding an exemption in the rule for facilities that are not considered large toxic emitters under AB2588. This would create a rule that is focused on the problem of emissions by capturing facilities that are high toxic emitters on AB2588's Prioritization Score Threshold (i.e. <u>Prioritization Score Threshold</u>) without penalizing other facilities.

We appreciate your consideration of this request.

Sincerely,

JP Gunn

HyCO Business Director, California

Response to Comment Letter #8

Response to Comment 8-1:

The primary goal of the Rule 1180 fenceline and community monitoring requirements is to keep the community informed about refinery and refinery-related emissions. The intent is to monitor the full impacts of the petroleum refineries. Hydrogen plants are integral to petroleum refinery processes and in many cases, the hydrogen plants are within the boundary of the petroleum refinery; therefore, the air pollutant concentrations are captured by the existing petroleum refinery fenceline monitors. In the case of the two Air Product facilities in the Carson and Wilmington area, the air pollutant concentrations from those facilities are not captured by the existing petroleum refineries fenceline monitors.

One concern regarding the <u>existing</u> fenceline monitoring regulations is that the petroleum refineries tend to sell off parts of the refinery to other entities and, therefore, the full impact of potential air pollutant concentrations that cross the facilities' fenceline are not being measured, reported, or addressed. This is the case for the Air Products facility adjacent to the Valero refinery. That hydrogen plant was at one time owned by the refinery. Requiring the fenceline and community monitoring requirements to encompass the petroleum refineries and the related facilities such as hydrogen plants will address this inequity between the different refineries (that do or do not sell off parts of itself) and provided a comprehensive compressive fenceline and community monitoring systems to help inform the community of potential air pollutant concentrations.

Regarding the cost, staff recognizes there is a high cost to install and operate <u>a</u> fenceline monitoring system; however, fenceline air monitoring systems are an important tool to provide the public with essential information. Fenceline monitoring systems at related facilities are not required to monitor for metals and black carbon, and according to staff's 2023 cost estimation for fenceline monitoring stations, the cost for two Air Products facilities in Carson and Wilmington with one open path <u>monitor</u>, considering the size of the facilities, falls considerably below the \$10 million mark. The staff estimated cost per facility per open path <u>monitor</u> is around \$710,000. Staff further notes that Air Products' most recent AER report indicates higher emissions at both facilities compared to terminals that will be subject to the rule. In addition, all facilities have the option to propose excluding certain air pollutants from their FAMP if theyand provide sufficient justification. Thus, if Air Products can demonstrate in their FAMP that specific air pollutants are not emitted from the facility, that will be considered when the FAMP is evaluated which could help reduce the cost of the fenceline monitoring system installation and operation.

COMMENT LETTER #9



December 4, 2023

VIA: ELECTRONIC MAIL ONLY

Attn: Michael Krause, Assistant DEO (mkrause@aqmd.gov)

Heather Farr, Planning and Rules Manager (hfarr@aqmd.gov)

Re: Comments on Proposed Amended Rule 1180 and Proposed Rule 1180.1

Dear Mr. Krause and Ms. Farr,

East Yard Communities for Environmental Justice and Earthjustice submit these comments on Proposed Amended Rule 1180 and Proposed Rule 1180.1. The proposed rules implement critical updates to monitoring practices and address deficiencies in the existing refinery fenceline and community air monitoring program. But the Air District's eleventh-hour proposal to exempt certain tank terminals from the proposed rules undermines both the fundamental purpose of the proposed rules and community trust in the Air District.

Over the past year, East Yard Communities for Environmental Justice and Earthjustice have diligently worked with Air District staff to advocate for significant improvements to the current refinery fenceline and community air monitoring program. Staff adopted many of these improvements in the most recent versions of the proposed rules posted on October 6, 2023. Based on those versions of the proposed rules, East Yard Communities for Environmental Justice and Earthjustice submitted a letter to the Governing Board on November 9, 2023, in support of the proposed rules.

Given this year-long collaboration and dialogue with Air District staff on the proposed rules, we were surprised and disappointed when staff proposed a new exemption in its presentation to the Stationary Source Committee on November 17, 2023. Staff had never introduced this "low emission-based capacity exemption" in previous meetings and working groups. Staff's decision to introduce the exemption in the final stages of the rulemaking contradicts any sincere commitment to transparency and meaningful public engagement.

In addition to undermining community confidence in the Air District, the "low emission-based capacity exemption" also undermines a driving force behind the proposed rules to close air monitoring gaps. Instead, the "low emission-based capacity exemption" creates air monitoring gaps that deny communities critical information that can impact their health and

safety. The three facilities that currently fall under the exemption pollute in communities already overburdened with multiple sources of pollution. In this setting, the Air District should aggressively push for comprehensive monitoring requirements rather than exemptions.

9-1

For these reasons, we ask the Air District to remove the "low emission-based capacity exemption" and advance strong proposed rules without delay that center the input and concerns that community members have consistently shared with staff throughout the rulemaking process.

Respectfully submitted,

Byron Chan, Senior Attorney **Earthjustice**

Cindy Donis, Community Organizer Jan Victor Andasan, Community Organizer East Yard Communities for Environmental Justice

cc: Yanrong Zhu, Program Supervisor (<u>yzhu1@aqmd.gov</u>)
Mojtaba Moghani, Ph.D., AQ Specialist (<u>mmoghani@aqmd.gov</u>)
Jennifer Vinh, AQ Specialist (<u>jvinh@aqmd.gov</u>)

Response to Comment Letter #9

Response to Comment 9-1:

Staff included an exemption for certain tank terminals (based on low emissions) low emission based tank terminals which was not explicitly discussed in the last Working Group Meeting, held on October 12, 2023; however, at that meeting, staff did discuss that several sites were still being evaluated for applicability particularly for refinery-related By way of background, staff initially proposed to only include related facilities under common ownership to address the Marathon Petroleum Refinery's situation. Marathon Petroleum Refinerywho did not include their related tank terminals and the sulfur recover plant in their fenceline air monitoring plan. However, to better align with proposed Senate Bill 674, staff adjusted the applicability provision to include related facilities regardless of the ownership just prior to the release of the preliminary draft rule and staff report on August 18th. Senate Bill 674 was moved to inactive status on September 14th; however, staff did not return to the original applicability provision, instead focused on making the applicability provision align with the original intent of the Senate Bill 1647 by including facilities whose primary operations are largely to support the petroleum refineries.

Staff reviewed all potential related facilities adjacent to the petroleum refineries and several new facilities were initially included, and some were subsequently removed, as discussed in the public workshop, the preliminary draft staff report, and working group meeting held in October. Staff found that several tank terminals located adjacent to the petroleum refineries do not have operations that primarily relate to the refineries. The Long Beach port is located near the refineries in the Wilmington/Carson and some terminals receive the majority of their product from refineries outside of the South Coast AQMD through the port. That led staff to the change in definition for related facilities with an emphasis to that a related facility must have includemore than 50 percent of product direct or indirect input or output-must be from the Rule 1180 petroleum refineries. In addition, staff identified some small terminals that have some related operations with the-Rule 1180 refineries, which varies from year to year, but have low capacities, low emissions, and a small footprint. One such facility is Torrance Meters, staff included that facility in the preliminary draft staff report but excluded the facility and discussed the reasons for excluding the facility in the October Working Group meeting. That facility is located on a contiguous property; however, they do not have above ground storage tanks and have a low potential for emissions. Another example of a small terminal is Rancho Holdings, which is a facility staff had not identified or presented until the October 12th Working Group Meeting. That facility emits a fraction of the emissions of a petroleum refinery. The other two small terminals are both owned by Marathon. One is Tesoro Logistics Terminal Truck Loading Rack, a small truck loading facility with existing fenceline monitors on the entire east side of the facility. Staff discussed this facility in previous Working Group Meetings and in the preliminary draft staff report that the facility likely can demonstrate adequate coverage with the existing monitors. The last one is Tesoro Logistics Product Terminal, another very small terminal where product finished product is received via a pipeline from the refinery. Staff proposed the low-emission 310,000 barrel exemption based on the low emissions of these facilities. Further, many of the smaller terminals already have monitors in place on several sides of their fenceline, which provide coverage to detect any potential air pollutant emissions from the terminals. There are also community monitoring systems in place.

While staff is proposing to exempt these facilities from the fenceline requirement in Rule PAR 1180, these facilities are subject to the most stringent regulations in the nations. VOC emissions

from tank terminals are regulated by South Coast AQMD Rule 1178 – Further Reductions of VOC Emissions from Storage Tanks at Petroleum Facilities (Rule 1178) and Rule 463 – Organic Liquid Storage (Rule 463). Rule 1178 applies to the storage tanks at petroleum refineries and was just amended September 1, 2023, to enhance the requirements to include optical gas imaging (OGI) sensing for leak detection that must be conducted on a weekly basis for tank farms. Prior to this amendment, facilities were only required to use handheld analyzers to monitor for leaks on a quarterly or semi-annual basis. OGI cameras can find larger leaks more efficiently, resulting in faster repair timelines and reduced emissions. The OGI requirements take effect beginning July 1, 2024, well before fenceline monitoring could be installed. In addition, staff is in the process of amending Rule 463, which applies to the non-petroleum refinery tank terminals. Staff is proposing to include similar OGI requirements for those tanks which will significantly improve the ability to detect and mitigate any potential leak. Both rules contain control measures including best available rim seal systems and covers or sleeves on all roof components that are gasketed, bolted, or equipped with wipers to reduce emissions from openings. Fixed roofs are required to be converted to an internal or external floating roof tank or vented to a fuel gas system or an emission control system with at least 95 percent control efficiency. External floating roof tanks at facilities subject to Rule 1178 were required to be retrofit with domes if storing material with true vapor pressure of 3three psia or greater.

COMMENT LETTER #10

ROB BONTA Attorney General



600 WEST BROADWAY, SUITE 1800 SAN DIEGO, CA 92101 P.O. BOX 85266 SAN DIEGO, CA 92186-5266

Public: (619) 738-9000 Telephone: (619) 738-9316 Facsimile: (619) 645-2271 E-Mail: Davin.Widgerow@doj.ca.gov

December 22, 2023

Mojtaba Moghani, Ph.D.
Jennifer Vinh
Office of Planning, Rule Development, and Implementation
South Coast Air Quality Management District
21865 Copley Drive
Diamond Bar, CA 91765
mmoghani@aqmd.gov
jvinh@aqmd.gov

RE: Proposed Amended Rule 1180 and Proposed Rule 1180.1

Dear Dr. Moghani and Ms. Vinh:

Thank you for the opportunity to submit comments on the South Coast Air Quality Management District's (AQMD) Proposed Amended Rule 1180 and Proposed Rule 1180.1 (Rules Package). The California Attorney General's Office (AGO) reviewed the various draft rules released in June, August, and October of 2023, as well as the final draft rule texts released on December 5, 2023. The AGO writes to express its support for passage of the Rules Package, to request certain clarifications, and to suggest recommendations for improvement. ¹

The Rules Package would bring the AQMD's refinery air monitoring regulations into compliance with statutory petroleum refinery air monitoring regulations contained at California Health and Safety Code section 42705.6 (the Refinery Statute). The Refinery Statute requires air districts and petroleum refineries to install and operate air pollution control monitoring stations along the fencelines of refineries and within adjacent communities to monitor refinery emissions. As the Fresno Superior Court confirmed in a case challenging another air district's refinery air monitoring rules, the Refinery Statute does not provide or authorize exemptions from the air

¹ The Attorney General submits these comments pursuant to his independent power and duty to protect the environment and natural resources of the State. (Cal. Const., art. V, § 13; Gov. Code, §§ 12511, 12600- 12612; *D'Amico v. Bd. of Medical Examiners* (1974) 11 Cal.3d 1, 14-15.)

² Health & Saf. Code, § 42705.6.

monitoring requirements.³ In addition, the air districts' selection of chemicals to be monitored must have a rational basis and be supported by substantial evidence.⁴ The purposes of the Refinery Statute are to gather data on air pollution near refineries in order to estimate the "associated pollutant exposures and health risks and [to determine] trends in air pollutant levels over time," and to evaluate "the quantity of fugitive emissions, gas leaks, and other air emissions from the refinery."⁵

The Rules Package would remove an unauthorized exemption for refinery facilities with less than 40,000 barrel-per-day (bpd) crude oil refining capacity, bringing AQMD's refinery air monitoring rules into compliance with the Refinery Statute. With removal of the exemption, AQMD's air monitoring regulations will apply to all petroleum refineries in the agency's jurisdiction, consistent with the text of the Refinery Statute. In addition, the Rules Package will expand the list of pollutants to be monitored by refineries. The Rules Package thus will provide important updates to ensure that the AQMD's refinery air monitoring regulations fulfill the Refinery Statute's objectives. In addition, the Rules Package would add new requirements to the air monitoring regulations that would significantly expand the scope of the data collected, improve responses to emissions incidents, and ultimately provide better information and protection to the frontline communities living adjacent to these facilities. Notably, the Rules Package will apply the AQMD's air monitoring requirements to several new types of facilities, such as biofuels refining facilities, refinery-related facilities, and storage tank terminals. We commend the AQMD for making these efforts.

While we generally support AQMD's adoption of the Rules Package, we respectfully recommend improvements and clarifications to strengthen the Rules Package. First, we recommend clarification on certain items, such as whether the requirements of the Rules Package apply to "asphalt plants" as defined in the regulations. Second, we recommend some measures to strengthen the Rules Package if feasible, such as full perimeter fenceline monitoring and more defined audit protocols and timelines. Finally, we recommend that AQMD avoid using categorical exemptions or limitations to exclude facilities from the Rules Package, particularly for smaller storage tank terminals. Instead, AQMD should conduct analyses of facilities' processes, emissions, and potential public health effects to determine if they should be exempt from all or part of the regulations.

I. BACKGROUND

A. State-Mandated Refinery Air Monitoring: The Refinery Statute

In January 2017, the California Legislature enacted the Refinery Statute to address air

³ Statement of Decision and Judgment, Comite Civico del Valle, et al. v. San Joaquin Unif. Air Pollution Control Dist., Case No. 20CECG01008 (Cal. Super. Ct., Fresno County, Sept. 17, 2021).

⁴ Ibid

⁵ Health & Saf. Code, § 42705.6, subds. (a)(1)-(2).

pollution exposure in communities living near petroleum refineries.⁶ The Refinery Statute requires air districts and petroleum refineries to install and operate air pollution monitoring stations along the fencelines of petroleum refineries and within adjacent communities to monitor refineries' emissions. The monitoring data must be made publicly available as quickly as possible.⁷ Districts must develop guidance regarding monitoring equipment and the locations and operation of the monitoring stations.⁸ These requirements were effective as of January 1, 2020.⁹

The Refinery Statute was adopted after a series of explosions, fires, and extensive flaring events at multiple refineries statewide prompted widespread concern about emissions from refineries, particularly for the neighboring frontline communities. ¹⁰ The legislation sought to improve understanding of, and responses to, refinery emissions by gathering data regarding emissions trends, release incidents, and associated exposure rates; and by requiring consistent notifications to the public and regulators to inform responses and mitigation strategies when emissions are hazardous. ¹¹ Access to this information is critical for neighboring communities; the refineries, which are among the largest sources of pollutant emissions, are predominantly located in low-income communities and communities of color that are disproportionately affected by pollution and related health hazards. ¹²

In March 2019, the Office of Environmental Health Hazard Assessment (OEHHA) published a report entitled, "Analysis of Refinery Chemical Emissions and Health Effects" (OEHHA Report). The OEHHA Report identified the most common pollutants emitted from petroleum refineries, analyzed their toxicities and health effects, and recommended a list of 18 pollutants for monitoring at petroleum refineries based on toxicity, average levels of emissions, and their involvement in refinery processes. ¹³

B. Judicial Application of the Refinery Statute's Requirements

In December 2019, the San Joaquin Valley Unified Air Pollution Control District (San Joaquin APCD) adopted regulations to implement the Refinery Statute's requirements. Although the Refinery Statute does not authorize any exemptions to its requirements, San Joaquin APCD's

¹⁰ Assem. Floor Analysis, Assem. Bill No. 1647 (2017-2018 Reg. Sess.) Sept. 11, 2017, p. 2.

⁶ Assem. Bill No. 1647 (2017-2018 Reg. Sess.), Muratsuchi.

⁷ Health & Saf. Code, § 42705.6, subd. (d).

⁸ Id. at subds. (b), (c).

⁹ Ibid.

¹¹ Ibid

¹² *Ibid.* The Statute's Assembly Floor Analysis notes that the largest refineries are located in Carson, El Segundo, Torrance, and Wilmington in Los Angeles County; in Richmond, Martinez, and Rodeo in Contra Costa County; and in Benicia in Solano County. (*Ibid.*) Most of these communities have been ranked in the top 15% of communities statewide for their exposure to pollution burdens. (See CalEnviroScreen 4.0, https://experience.arcgis.com/experience/11d2f52282a54ceebcac7428e6184203/page/CalEnviroScreen-4-0/ (as of Dec. 3, 2023).)

¹³ OEHHA, Analysis of Refinery Chemical Emissions and Health Effects (Mar. 20, 2019), p. vi;
https://oehha.ca.gov/air/analysis-refinery-chemical-emissions-and-health-effects> (as of Dec. 3, 2023).

regulations contained two exemptions: (1) total exemptions for facilities "not currently engaged in refining crude oil;" and (2) partial exemptions for facilities refining less than 40,000-bpd to monitor for a smaller list of air pollutants compared to other facilities. These provisions effectively exempted all of the refineries in the San Joaquin APCD's jurisdiction from monitoring for the full suite of pollutants ostensibly required by the regulations.

A coalition of community groups filed suit challenging the regulations in March 2020 in Fresno County Superior Court. The lawsuit alleged that the exemptions were not authorized by the Refinery Statute, and were arbitrary, capricious, and lacking in evidence. The AGO intervened in the lawsuit in support of the community groups in September 2020, and the superior court ruled in favor of petitioners and the AGO in September 2021. The court confirmed that the Refinery Statute does not authorize exemptions from the Statute's monitoring requirements, and that the selection of chemicals to be monitored must be supported by evidence. ¹⁴ The court rescinded San Joaquin APCD's exemptions and directed the district to draft revised regulations complying with the Refinery Statute and that were supported by evidence.

C. South Coast AQMD's Current Rule 1180 & Related Litigation

AQMD first adopted Rule 1180 in December 2017. Like the San Joaquin APCD's initial regulations, the current version of Rule 1180 contains exclusions that are not authorized by the Refinery Statute. Current Rule 1180 is applicable only to petroleum refineries capable of refining over 40,000-bpd of crude oil. Additionally, Current Rule 1180 requires refineries to monitor for only half of the pollutants recommended by the OEHHA Report, and does not apply to facilities producing non-crude oil feedstock such as biofuels facilities, which can also emit harmful pollutants. East Yard Communities for Environmental Justice (East Yard) filed a lawsuit against AQMD in December 2022 raising similar claims to those raised in the San Joaquin APCD litigation. The parties settled the litigation with AQMD agreeing to produce draft rules by November 2023 and to hold hearings to adopt a final rule by January 2024. ¹⁵

II. DISCUSSION

AQMD's current refinery air monitoring regulations at Rule 1180 are inconsistent with the Refinery Statute because they exempt certain refineries and arbitrarily limit the list of pollutants required for monitoring. The Rules Package would rectify these problems: the amendments will remove the 40,000-bpd exemption, apply the monitoring requirements to all petroleum refineries in the AQMD's jurisdiction, and require monitoring for the majority of the pollutants recommended for monitoring by the OEHHA Report. Additionally, The Rules Package will provide for monitoring at new types of facilities, such as refinery-related and non-crude oil

¹⁴ Statement of Decision and Judgment, *supra* fn. 3.

¹⁵ Stipulation Re Settlement and Req. for Continuing Jurisdiction; and Order, at Ex. 2, pp. 3-4, East Yard Cmtys. For Envtl. Justice v. South Coast Air Quality Mgmt. Dist., No. 22-STCP-04398 (Cal. Super. Ct., Los Angeles County, May 5, 2023).

facilities, provide new public notification thresholds and methods, and require new response measures to emissions incidents to ensure corrective actions are taken when appropriate. These new measures enhance and expand AQMD's refinery air monitoring program, consistent with the Refinery Statute's data-gathering and public notification purposes. We urge adoption of the Rules Package, but request clarification of certain items and offer recommendations for improvement. We request clarification regarding the 50 percent throughput threshold for refinery-related facilities and on requirements for "asphalt plants;" recommend full perimeter fenceline monitoring and more defined audit protocols; and urge AQMD to avoid using categorical exemptions to exclude facilities from the Rules Package, especially small tank farms

A. The Rules Package Will Remove the Improper 40,000-bpd Exemption

The current Rule 1180 exempts petroleum refineries with a maximum refining capacity of 40,000-bpd from compliance with its requirements. However, the plain text of the Refinery Statute does not provide any exemptions for refineries based on daily crude oil processing capacity (or any other reason). The Refinery Statute provides that "the owner or operator of *a petroleum refinery* shall develop, install, operate, and maintain a fence-line monitoring system..." The remainder of the text refers to petroleum refineries generally, and does not classify or exempt any refineries based on type, capacity, activity, output, or any other factor. The text is devoid of any exemptions from the Refinery Statute's requirements, and it does not reference refineries' barrel-per-day capacities at all, indicating that refining capacity is not key to its provisions. The Refinery Statute does not envision exclusion of refineries with less than 40,000-bpd refining capacity from air monitoring requirements, and so the current Rule 1180 exemption contravenes the Refinery Statute.

Moreover, the exemption lacks evidentiary support. There are no explanations provided for the exemption overall, and neither is there any explanation for why the threshold figure of 40,000-bpd specifically was selected. The December 2017 Governing Board meeting minutes for the current Rule 1180 suggest that AQMD intended Rule 1180 to apply only to large refineries that produce transportation fuel, ¹⁷ but there is no basis for this limitation, if intended. The Refinery Statute does not limit its provisions to large refineries producing transportation fuels, but rather applies to "petroleum refineries" overall. AQMD also does not explain why emissions from smaller refineries are less harmful than emissions from larger facilities, nor why emissions from production of transportation fuels are more harmful than emissions from production of other refinery products. The proposed amendments to Rule 1180 would rectify these problems by eliminating the 40,000 barrel-per-day exemption altogether, which we support. The amendments will ensure that all of the petroleum refineries in the AQMD's jurisdiction will be subject to the district's air monitoring regulations, as the Refinery Statute requires.

¹⁶ Health & Saf. Code, § 42705.6, subd. (c) (emphasis added).

¹⁷ SCAQMD, Agenda Item No. 1: Minutes of the December 1, 2017 Governing Board Meeting (Jan. 5, 2018), at p. 12, http://www.aqmd.gov/docs/default-source/Agendas/Governing-Board/2018/2018-jan5-001.pdf?sfvrsn=5 (as of Dec. 3, 2023).

B. The Rules Package Will Expand Monitoring for a Broader Suite of Chemicals Recommended by OEHHA

The Rules Package will require monitoring by default for the majority of the chemicals recommended for monitoring by the OEHHA Report. These changes will remedy flaws with the limited list of chemicals identified for monitoring in the current Rule 1180.

There are problems with the list of chemicals currently required for monitoring by Rule 1180. First, the list excludes eight of the 16 chemicals recommended by the OEHHA Report without explanation. Second, the list includes 10 chemicals that were *not* recommended by the OEHHA Report. There is minimal explanation of why any of these chemicals were selected, and those explanations address only four of the ten compounds. Finally, OEHHA released a finalized OEHHA Report in March 2019, but AQMD did not update the Rule 1180 list to account for revisions in the final report.

The Rule Package rectifies these problems by requiring most facilities to monitor for 16 of the 18 pollutants recommended by the OEHHA Report, requiring facilities without fluidized catalytic cracking units (FCCUs) to monitor for 13 of the 18 pollutants, and by providing reasoned explanations for deviations from the OEHHA Report's recommendations. ¹⁹ AQMD explained that black carbon is not on the OEHHA Report list, but black carbon is a "species" of particulate matter 2.5, which *is* included in both the OEHHA Report list and in the new monitoring requirements. ²⁰ Additionally, the December 2023 Final Draft Staff Report (Staff Report) observes that facilities not operating FCCUs emit far lower amounts of cadmium, manganese, and nickel. ²¹ Refinery-related facilities and terminals are therefore exempted from monitoring these compounds because they do not operate FCCUs. Finally, neither sulfuric acid nor diethanolamine remain vaporous long enough to reach refinery fencelines if emitted. ²² AQMD staff has committed to performing a public technology assessment every five years to assess real-time monitoring technologies and protocols, quality control measures, pollutants to be

¹⁸ SCAQMD, Staff Report: Proposed Rule 1180—Refinery Fenceline and Community Air Monitoring (Dec. 1, 2017), App. A, p. A-73; Att. B., http://www.aqmd.gov/docs/default-source/Agendas/Governing-Board/2017/2017-dec1-031.pdf?sfvrsn=5 (as of Dec. 3, 2023).

¹⁹ SCAQMD, Proposed Amended Rule 1180 (Dec. 5, 2023), p. PAR 1180-22, Table 1, http://www.aqmd.gov/docs/default-source/rule-book/Proposed-Rules/rule-1180-and-1180.1/draft-pr-1180-1---december-2023.pdf?stvrsn=8 (both as of Dec. 4, 2023).

²⁰ SCAQMD, Draft Staff Report: Proposed Amended Rule 1180 and Proposed Rule 1180.1 (Dec. 5, 2023), p. 2-22, http://www.aqmd.gov/docs/default-source/rule-book/Proposed-Rules/rule-1180-and-1180.1/draft-staff-report-for-par-1180-and-1180-1.pdf?sfvrsn=8 (as of Dec. 4, 2023) (hereafter, Final Draft Staff Report); see also U.S. EPA, What are the Parts of Particulate Matter, and How Do They Relate?, Feb. 6, 2023, https://www.epa.gov/air-emissions-inventories/what-are-parts-particulate-matter-and-how-do-they-relate (as of Dec. 4, 2023).

²¹ Final Draft Staff Report, supra fn. 20, at p. 2-29.

²² *Id.* at pp. 2-20 to 2-21.

monitored, as well as monitoring fees.23

Recommendations

The current version of the rules seemingly require only one monitoring station at minimum per facility, and it is difficult to understand how "fenceline" coverage can be achieved with only one fenceline monitoring station per facility.²⁴ We suggest that facilities be required to provide full perimeter coverage of their sites, unless evidence demonstrates that full perimeter monitoring is infeasible or unnecessary.

C. The Rules Package Expands Monitoring at Refinery-Related Facilities and Non-Crude Oil Facilities

The Rules Package would extend Rule 1180's coverage to facilities currently exempted, such as refineries processing fewer than 40,000-bpd of crude oil, as well as refinery-related operations located contiguous or adjacent to refineries, such as tank terminals, sulfur recovery plants, and asphalt production facilities. Monitoring requirements would also be applied to refineries processing non-crude oil feedstocks, such as renewable fuels and biofuels. Eight facilities would be newly subject to the regulations under these amendments. We support expansion of the regulations to cover these previously excluded facilities, as discussed below.

1. Addition of Contiguous or Adjacent Refinery-Related Facilities

The Rules Package would expand the refinery air monitoring program to also cover refinery-related facilities located "contiguous or adjacent" to refineries, and which receive more than 50 percent of their input from, or throughput to, those refineries. ²⁷ Such facilities include electricity-generating facilities, hydrogen production plants, sulfuric acid and sulfur recovery plants, and crude oil and petrochemical product tank terminals. ²⁸ These changes would apply the air monitoring regulations to new types of facilities, and would result in five new individual facilities being added to the monitoring program. ²⁹

The addition of these five related facilities is important for several reasons. First, these facilities emit *tons* of reactive organic gases, total organic gases, carbon monoxide, nitrogen

²⁴ Proposed Amended Rule 1180, *supra* fn. 19, at p. 1180-4, subd. (d)(1)(C); Proposed Amended Rule 1180.1, *supra* fn. 19, at p. 1180.1-3, subd. (d)(1)(C).

²³ Id. at p. 2-30

²⁵ Final Draft Staff Report, supra fn. 20, at pp. 2-1, 2-2 to 2-7, 4-2.

²⁶ Id. at pp. 5-1 to 5-2, Tables 5-1 and 5-2.

²⁷ Proposed Amended Rule 1180, *supra* fn. 19, at pp. PAR 1180-2, subd. (c)(4).

²⁸ Ibid

²⁹ Final Draft Staff Report, supra fn. 20, at p. 5-1, Table 5-1.

oxides, and particulate matter emissions annually. ³⁰ Second, these facilities involve inherently hazardous processes: hydrogen production produces carbon dioxide (CO₂) and methane emissions; ³¹ sulfur recovery plants produce nitrogen oxides (NOx), carbon monoxide (CO), and total hydrocarbons emissions; ³² and tank terminals frequently produce fugitive releases of volatile organic compounds (VOCs) that can amount to almost half of a refinery's total emissions. ³³ Finally, inclusion of these refinery-related facilities in the monitoring regulations furthers the legislative purposes of the Refinery Statute. The Statute requires monitoring of "petroleum refineries," of which these facilities are components. Moreover, monitoring of these refinery-related facilities furthers the Statute's goals of gathering data useful for measuring emissions, pollutant trends, associated exposure rates over time, and for identifying fugitive leaks and emissions from petroleum refining operations. ³⁴ By gathering more data from these sources, the information provided to regulators and the public will be more accurate and thorough, thereby producing better public health responses.

Relatedly, AQMD explains that "contiguous or adjacent" will be defined using an EPA definition finding that facilities were "contiguous or adjacent" if they were "interdependent or linked in some sense." This is a broad and holistic definition, and we commend the AQMD's decision to use this definition. AQMD's broader definition encompasses more facilities and is thereby more informative to, and protective of, nearby communities. The definition reinforces the goals of the Refinery Statute by providing residents with more detailed and actionable

³⁰ Emissions data sourced for each terminal from CARB's AB 2588 Air Toxics Hot Spots 2021 Facility Emissions data (<<u>https://ww2.arb.ca.gov/applications/facility-search-engine</u>>). In 2021 alone, the Tesoro Sulfur Recovery Plant (Facility ID 151798) emitted 159 tons (318,000 lbs.) of carbon monoxide (CO); 48 tons (96,000 lbs.) of nitrogen oxides (NOx); 37 tons (74,000 lbs.) of total organic gases (TOG); 33 tons (66,000 lbs.) of particulate matter (PM), and 28 tons (56,000 lbs.) of reactive organic gases (ROG)—about 305 tons (610,000 lbs.) of total emissions. The other four facilities reported similar, albeit lower, figures for 2021: *Kinder Morgan Liquids Terminal* (Facility ID 800057)—75 tons TOG, 60 tons ROG, 7 tons CO, 2 tons NOx; *Air Products Wilmington* (Facility ID 101656)—25 tons NOx, 15 tons TOG, 8 tons ROG, 5 tons PM; *Air Products Carson* (Facility ID 3417)—19 tons TOG, 17 tons NOx, 14 tons ROG, 5 tons PM; and the *Tesoro Logistics/Carson Crude Terminal* (Facility ID 174694)—12.8 tons TOG, 10.5 tons ROG, 0.3 tons NOx.

³¹ U.S. EPA, Hydrogen in Transportation (Oct. 2023), https://www.epa.gov/greenvehicles/hydrogen-transportation> (as of Dec. 5, 2023).

³² U.S. EPA, Air Emissions Factors and Quantification, AP 42, Fifth Edition, Vol. 1, Ch. 8: Inorganic Chemical Industry (Jan. 9, 2023), Section 8.13.4, p. 8.13-5, https://www.epa.gov/sites/production/files/2020-09/documents/8.13_sulfur_recovery.pdf (as of Dec. 5, 2023).

³³ Earthjustice, *Crossing the Fenceline:* Critical Reforms to California's Petroleum Refinery Emissions Monitoring Law (Oct. 12, 2022), p. 18, https://earthjustice.org/feature/refinery-emissions-monitoring-law-reform-california (as of Dec. 5, 2023).

³⁴ Health & Saf. Code, § 42705.6, subds. (a)(1)-(2).

³⁵ Final Draft Staff Report, *supra* fn. 20, at p. 2-2, fn. 5 (citing U.S. EPA, Applicability of Title V Permitting Requirements to Gasoline Bulk Terminals Owned by Williams Energy Ventures, Inc. (May 19, 1999), pp. 4-6, https://www.google.com/url?sa=t&rct=j&q=&esrc=s&source=web&cd=&ved=2ahUKEwjb3KbCoauBAxULFDQ IHZxOCQcQFnoECBAQAQ&url=https%3A%2F%2Fwww.epa.gov%2Fsites%2Fdefault%2Ffiles%2F2015-08%2Fdocuments%2Fwe1999.pdf&usg=AOvVaw3C17sdgYkakHd3y8WUPM-q&opi=89978449> (as of Sept. 14, 2023)).

information about pollution trends, exposure risks, and fugitive releases associated with nearby refineries.

Recommendations

AOMD's definition of refinery-related facilities as a facility with 50 percent-or-more throughput connected to an adjacent refinery appears to reflect AQMD's assessment that those facilities are so intrinsically linked to a refinery's operation as to be considered part of the refinery.³⁶ However, this definition does not appear to account for the facilities' emissions or potential for emission exposure to nearby frontline communities. Table 2-1 in the Staff Report lists all the refinery-related facilities considered for monitoring by AQMD, including the five facilities ultimately excluded.³⁷ AOMD excludes Vopak Terminal and Olympus Terminal because neither has operations related to local refineries exceeding 50 percent. 38 However, these facilities can still produce hundreds of pounds of toxic chemical emissions annually.³⁹ Two other facilities, Tesoro's Carson Products Terminal and its Wilmington Terminal Truck Loading Rack are excluded because "they are much smaller in tank capacity...with a lower potential for air emissions."⁴⁰ AOMD asserts that smaller tank terminals with less than 310,000-barrel storage capacity report fewer emissions than terminals with greater capacity, 41 but the facilities' own emissions data does not consistently confirm this assertion. For instance, CARB's data for the Tesoro Carson Product Terminal indicates that the facility produced tons of emissions in 2021, contrary to the AQMD's pounds-per-year figures for 2022. 42 CARB reports even higher 2021 emissions for the Wilmington Terminal Truck Loading Rack. 43 Finally, AQMD's 2022 data for Rancho LPG Holdings indicates that it also produces tons of criteria pollutant emissions.⁴⁴

³⁶ Final Draft Staff Report, supra fn. 20, at p. 2-2.

³⁷ *Id.* at p. 2-4, Table 2-1.

³⁸ Vopak Terminal reportedly stores only petroleum shipped in from overseas. *Id.* at p. 2-5.

³⁹ Emissions data for Olympus Terminal sourced from U.S. EPA's Toxics Release Inventory (TRI), https://edap.epa.gov/public/extensions/TRIToxicsTracker_embedded/TRIToxicsTracker_embedded.html, EPA TRI Facility ID 90802LNGBC1004P (587 lbs. in 2022). Vopak Terminal apparently does not report data to the EPA or CARB, and AQMD's most recent emissions data for this facility is from 2015 (3 tons (6,000 lbs.) VOCs, 302 lbs. NOx, 74 lbs. CO) (see SCAQMD Facility Information Detail (F.I.N.D.) Tool, https://xappprod.aqmd.gov/find/, Facility ID 21482).

⁴⁰ Final Draft Staff Report, supra fn. 20, at p. 2-5.

⁴¹ *Id.* at p. 2-4.

⁴² CARB 2021 Facility Emissions data, Facility ID 174703: 7.9 tons (15,800 lbs.) TOG; 6.5 tons (13,000 lbs.) ROG; 1.3 tons (2,600 lbs.) CO—about 15.7 tons (31,400 lbs.) of total emissions in 2021. However, AQMD reports only 500 lbs. of VOC emissions for this facility in 2022. (Final Draft Staff Report, *supra* fn. 20, at p. 2-4.)

⁴³ *Id.* at Facility ID 167981: 19 tons (38,000 lbs.) CO; 6 tons (12,000 lbs.) TOG; 5 tons (10,000 lbs.) ROG; 4.6 tons (9,200 lbs.) NOx—about 34.6 tons (69,200 lbs.) of total emissions in 2021. However, AQMD reports only 1,200 lbs. of emissions for this facility in 2022. (Final Draft Staff Report, *supra* fn. 20, at p. 2-4.)

⁴⁴ SCAQMD F.I.N.D. Tool, Facility ID 158910: 1.095 tons (2,190 lbs.) CO; 1.064 tons (2,128 lbs.) VOCs; 0.749 tons (1,498 lbs.) NOx; 0.161 tons (322 lbs.) SOx; and 0.093 tons (186 lbs.) of PM—about 6,138 lbs. of emissions in 2022. However, AQMD reports only about 1,169 lbs. of emissions for this facility for the same year. (Final Draft Staff Report, *supra* fn. 20, at p. 2-4.)

Notably, while these emissions are generally lower than emissions from the facilities covered by the regulations, this discrepancy is not universal nor does it appear to be significant in some cases.⁴⁵

AQMD should consider whether other factors, aside from just throughput connected to a single refinery alone, should be considered in determining the application of the Rules Package. AQMD could establish multiple factors that each independently could trigger monitoring requirements for adjacent and contiguous facilities, such as (1) throughput that is connected to a single or multiple refineries in the region; (2) known, estimated, or anticipated emissions levels from the facility; or (3) facility processes that may result in emissions of chemicals of concern. This more individualized approach would ensure that AQMD's refinery air monitoring requirements meet the broad legislative purpose underlying the Refinery Statute of gathering data to measure pollution trends, identify refinery incidents, provide actionable data to neighboring communities, and protect public health. An individualized analysis would also allow facilities the ability to demonstrate on a case-by-case basis that they should be exempted from the regulations based on their lack of connection to a local refinery and/or their emissions.

2. Non-Crude Oil Refining Facilities

The Rules Package would expand the requirements of the monitoring program to facilities refining biofuels or other non-crude oil feedstock. As more facilities transition to refining renewable fuels, this expansion is an important improvement to AQMD's regulations. The explicit purposes of the Refinery Statute are to gather data "useful for estimating associated pollutant exposures and health risks and in determining trends in air pollutant levels," and "for detecting or estimating the quantity of fugitive emissions, gas leaks, and other air emissions" from refineries. ⁴⁶ These goals are not inherently tied to just emissions from crude oil processing, and apply just as readily to emissions from non-crude oil refining facilities. Indeed, the non-crude oil refining facilities at issue reported significant emissions in 2021 and 2022, including *tons* of toxic organic gases (TOG), reactive organic gases (ROG), nitrogen oxides (NOx), particulate matter (PM), carbon oxides (CO) and sulfur oxides (SOx), and hundreds (sometimes thousands) of pounds of other chemicals, per year. ⁴⁷ Expanding air monitoring requirements to

⁴⁵ Compare, for example, the excluded Wilmington Terminal Truck Loading Rack, total 34.6 tons (69,200 lbs.) in 2021, to the included Tesoro Logistics/Carson Crude Terminal, total 23.6 tons (47,200 lbs.) in 2021.

⁴⁶ Health & Saf. Code, § 42705.6, subds. (a)(1)-(2).

⁴⁷ Emissions data sourced for each facility from CARB's 2021 emissions data and EPA's TRI program. *AltAir Paramount, LLC*: CARB 2021 Facility ID 187165 (26 tons (52,000 lbs.) TOG; 25 tons (50,000 lbs.) NOx; 19 tons (38,000 lbs.) ROG; 17.6 tons (35,200 lbs.) PM; and 8.6 tons (17,200 lbs.) CO—about 96.2 tons (192,400 lbs.) in 2021), EPA TRI Facility ID 90723PRMNT14700 (3,709 lbs. of toxic chemical emissions in 2022); *LTR dba World Oil Refining*: CARB 2021 Facility ID 80080 (27 tons (54,000 lbs.) NOx; 18.5 tons (37,000 lbs.) CO; 17.4 tons (34,800 lbs.) SOx; 15.7 (31,400 lbs.) tons TOG; 14 tons (28,000 lbs.) PM; and 12 tons (24,000 lbs.) ROG—about 104.6 tons (209,200 lbs.) in 2021), EPA TRI Facility ID 90280LNDYT9301S (774 lbs. of toxic chemical emissions in 2022; *Valero Wilmington Asphalt Plant*: CARB 2021 ID 800393 (18.8 tons (37,600 lbs.) TOG; 12.7 tons (25,400 lbs.) ROG; 7 tons (14,000 lbs.) CO; and 6.7 tons (13,400 lbs.) NOx—about 45.2 tons (90,400 lbs.) in 2021), EPA TRI ID 90744HNTWY1651A (337 lbs. of toxic chemical emissions in 2022).

cover these facilities will produce much more detailed and expansive information about local air emissions for residents than is currently provided by AQMD's refinery air monitoring program, and we strongly support adoption of these measures.

Recommendations

We request clarifications on certain items in Proposed Rule 1180.1 and suggest some modifications to the draft regulation. First, the draft rule defines both "asphalt plant" and "refinery," but it is not clear whether the rule places monitoring requirements on "asphalt plants." We recommend that AQMD revise the draft rule to clarify that the requirements apply to "asphalt plants." This would be consistent with AQMD's intent—the Staff Report explains several times that facilities producing asphalt from crude oil will be subject to Proposed Rule 1180.1 Moreover, the two asphalt facilities included in Proposed Rule 1180.1 produced tons of pollutant emissions in both 2021 and 2022. These emissions must be monitored to fulfill the purpose of the Refinery Statute, namely, gathering data to measure pollutant emissions, exposure rates, and health effects over time. As such, AQMD should make clear that the rules' requirements apply to "asphalt plants."

10-3

Second, we recommend that AQMD refrain from relying solely on Occupational Safety and Health Administration (OSHA) Standard Industry Classification Code 2911 (SIC Code 2911) to determine whether a facility is subject to the Rules Package generally. The Staff Report asserts that the Refinery Statute applies only to facilities classified under SIC Code 2911. However, neither the Refinery Statute's text nor any of the accompanying legislative materials discuss the SIC system. Indeed, the Refinery Statute could apply to multiple facilities categorized under the SIC system's "Major Group 29," which applies to "petroleum refining and related industries," and includes both SIC Code 2911 facilities and other related facilities. 52

This issue is illustrated in AQMD's exclusion of World Oil Recycling (DeMenno-Kerdoon) from the regulations. AQMD proposed to exclude this facility because it was classified

 $^{^{48}}$ Proposed Rule 1180.1, supra fn. 19, pp. PR 1180.1-1 to PR 1180.1-2.

⁴⁹ Final Draft Staff Report, supra fn. 20, at pp. ES-1; 1-4; 2-1; 2-9 to 2-10; 2-30 to 2-33; 4-4; 5-2; App. A, p. A-1.

⁵⁰ <u>2021 Emissions</u>: CARB 2021 Emissions data: *Valero Wilmington Asphalt Plant* (Facility ID 800393)—18.8 tons (37,600 lbs.) TOG; 12.7 tons (25,400 lbs.) ROG; 7 tons (14,000 lbs.) CO; and 6.7 tons (13,400 lbs.) NOx—about 45.2 tons (90,400 lbs.) in 2021. *LTR dba World Oil Refining* (Facility ID 800080)—27.2 tons (54,400 lbs.) NOx; 18.5 tons (37,000 lbs.) CO; 17.4 tons (34,800 lbs.) SOx; 15.7 tons (31,400 lbs.) TOG; 14.2 tons (28,400 lbs.) PM, and 12 tons (24,000 lbs.) ROG—about 105 tons (210,000 lbs.) in 2021. <u>2022 Emissions</u>: SCAQMD F.I.N.D. Tool: *Valero Wilmington Asphalt Plant* (Facility ID 800393)—7.2 tons (14,400 lbs.) CO; 6.6 tons (13,200 lbs.) NOx; 4.8 tons (9,600 lbs.) VOCs; 0.85 tons (1,700 lbs.) PM; and 0.25 tons (500 lbs.) SOx—about 19.7 tons (39,400 lbs.) in 2022. *LTR dba World Oil Refining* (Facility ID 80080)—30.6 tons (61,200 lbs.) NOx; 23.5 tons (47,000 lbs.) SOx; 14.4 tons (28,800 lbs.) CO; 11.6 tons (23,200 lbs.) VOCs; and 11.1 tons (22,200 lbs.) PM—about 91.2 tons (182,400 lbs.) in 2022.

⁵¹ Final Draft Staff Report, *supra* fn. 20, at pp. ES-1, 1-1, 2-1, 2-9; 2-10; 3-1; App. A, pp. A-1, A-25.

⁵² U.S. Occupational Safety and Health Admin. (OSHA), SIC Manual, Major Group 29: Petroleum Refining and Related Industries, https://www.osha.gov/data/sic-manual/major-group-29> (as of Dec. 6, 2023).

under SIC Code 2992, not 2991.⁵³ Notably, SIC Code 2992 classifies facilities refining and processing lubricating oils and greases "from purchased mineral, animal, and vegetable materials," and may apply to certain alternative feedstock facilities. It is not clear why this facility is excluded when it is AQMD's intent to include refineries processing alternative feedstock, such as biofuels, in the regulations. Nor does AQMD describe World Oil Recycling's emissions profile—the facility released tons of pollutants in 2021 and 2022, and has an emissions profile substantially similar to other facilities that are subject to the rule.⁵⁴ But the facility is excluded from the proposed monitoring regulations solely because it is classified under SIC Code 2992 rather than SIC Code 2911. This outcome would undermine the Refinery Statute's data-gathering and public notification goals—the public would not have access to this facility's emissions data, nor that of any other facility classified under any SIC code other than SIC Code 2911, and would not be able to assess these facilities' emission trends over time and the associated public health risk exposure. For these reasons, we urge AQMD to refrain from using classification under SIC Code 2911 as the sole determinative factor for whether a facility will be subject to the air monitoring regulations.

10-3

3. New Tank Terminal Exemption

AQMD unveiled a previously undisclosed potential exemption to the Rules Package at the Stationary Source Committee meeting on November 17. ⁵⁵ The exemption excludes storage tank terminals with storage capacity of 310,000 barrels or less from the regulations altogether. ⁵⁶ AQMD's Staff Report explains that these smaller terminals emit only two-to-seven percent of the VOC emissions of a standard petroleum refinery, and that many are located adjacent to refineries with installed fenceline monitoring systems, or already have their own monitoring systems. ⁵⁷ AQMD further notes that tank farms are also regulated under other AQMD rules applicable to storage tank VOC emissions and for organic liquid storage. ⁵⁸ Notably, AQMD contends that tank terminals with storage capacity below 310,000 barrels reported fewer emissions than larger tank farms. ⁵⁹ This exemption removes three facilities from the regulations.

10-4

There are several reasons why this exemption is concerning. First, there does not appear

⁵³ Final Draft Staff Report, *supra* fn. 20, at p. 2-10.

⁵⁴ <u>2021 Emissions</u>: CARB Emissions data, Facility ID 800037: 18.6 tons (37,200 lbs.) NOx; 11.9 tons (23,800 lbs.) TOG; 5.6 tons (11,200 lbs.) ROG; and 3.2 tons (6,400 lbs.) CO—about 39.3 tons (78,600 lbs.) in 2021. <u>2022 Emissions</u>: SCAQMD F.I.N.D. Tool, Facility ID 800: 18.82 tons (37,640 lbs.) NOx; 5.1 tons (10,200 lbs.) VOCs; 2.7 tons (5,400 lbs.) CO; 2.6 tons (5,200 lbs.) PM; and 0.23 tons (460 lbs.) SOx—about 29.5 tons (59,000 lbs.) in 2022

⁵⁵ SCAQMD, November 17, 2023, Stationary Source Committee Presentation (Nov. 17, 2023), Agenda Item No. 1, slide 5, http://www.aqmd.gov/docs/default-source/Agendas/ssc/ssc-agenda-11-17-2023.pdf?sfvrsn=12 (as of Dec. 6, 2023).

⁵⁶ Proposed Amended Rule 1180, *supra* fn. 19, at p. PAR 1180-21, subd. (n)(2).

⁵⁷ Final Draft Staff Report, *supra* fn. 20, at p. 2-4.

⁵⁸ Ibid.

⁵⁹ Ibid.

to be a logical relationship between the exemption and emissions from these facilities. Indeed, Table 2-1 of the Staff Report shows that there is no correlation between storage tank capacity and emissions—the lowest-emitting facilities on the chart, Vopak and Olympus terminals, have some of the *largest* storage capacities of all the facilities considered.⁶⁰

Second, as discussed above, the three tank terminals excluded from the regulations each emit tons of pollutants annually, contrary to some of the figures in the Staff Report. 61 Because these tank terminals do in fact generate significant emissions comparable to other tank terminals, excluding them based on size alone does not make sense. Even if these terminals' emissions of VOCs specifically are a fraction of those from petroleum refineries, that fact does not lead to the conclusion that VOC emissions from these facilities are not significant, nor that other, non-VOC emissions are not worth monitoring.

10-4

For these reasons, we urge AQMD to remove the new tank terminal exemption, and to adopt procedures to evaluate tank terminal emissions on a case-by-case basis instead. This arrangement would serve the purposes of the Refinery Statute and the monitoring regulations by collecting data from a significant emissions source to evaluate pollution trends and provide notifications and information about those emissions to the public. A case-by-case evaluation would also provide tank terminals with fewer emissions the opportunity to demonstrate that they should be excluded from the monitoring requirements, ⁶² or that they already have sufficient fenceline monitoring and reporting systems in place and new systems are not necessary.

D. The Rules Package Includes Critical New Public Notification Health-Based and Historic Thresholds

The Rules Package proposes new public notification thresholds based on health-based or historically averaged data for each pollutant. Emissions exceeding these thresholds would require notifications to the public and subsequent root cause analyses, audits, corrective action plans, and reporting. The health-based notification thresholds are based on OEHHA reference exposure levels (RELs), federal National Ambient Air Quality Standards (NAAQS), or California Ambient Air Quality Standards (CAAQS). For pollutants without such health-based standards, the notification thresholds are based on the historic quarterly maximum one-hour emissions for each

61 Tesoro Logistics Carson Product Terminal: 2021 CARB data, Facility ID 174703: 7.9 tons (15,800 lbs.) TOG; 6.5 tons (13,000 lbs.) ROG; 1.3 tons (2,600 lbs.) CO—about 31,400 lbs. of total emissions in 2021. However, AQMD reports only 500 lbs. of VOC emissions for this facility in 2022. (Final Draft Staff Report, supra fn. 20, at p. 2-4.) Wilmington Truck Loading Rack: 2021 CARB data, Facility ID 167981: 19 tons (38,000 lbs.) CO; 6 tons (12,000 lbs.) TOG; 5 tons (10,000 lbs.) ROG; 4.6 tons (9,200 lbs.) NOx—about 69,200 lbs. of total emissions in 2021. However, AQMD reports only 1,200 lbs. of emissions for this facility in 2022. (Ibid.) Rancho LPG Holdings: SCAQMD F.I.N.D. Tool, Facility ID 158910: 1.095 tons (2,190 lbs.) CO; 1.064 tons (2,128 lbs.) VOCs; 0.749 tons (1,498 lbs.) NOx; 0.161 tons (322 lbs.) SOx; and 0.093 tons (186 lbs.) of PM—about 6,138 lbs. of emissions in 2022. However, AQMD reports only about 1,169 lbs. of emissions for this facility for the same year. (Ibid.)

⁶⁰ *Id.* at p. 2-4, Table 2-1.

pollutant.63

Some stakeholders expressed concern about the historically based notification thresholds selected by AQMD for pollutants without health-based thresholds, and suggest removing the five pollutants without health-based thresholds—particulate matter (PM), naphthalene, polycyclic aromatic hydrocarbons (PAHs), cadmium, and manganese—from the regulations altogether. ⁶⁴ We strongly oppose this suggestion—the OEHHA Report analyzed the health effects of all refinery-related pollutants, and concluded that these five pollutants were among the most frequently emitted and hazardous of refinery emissions. ⁶⁵ AQMD's use of the historic quarterly maximum one-hour emissions for these chemicals from the refineries as notification thresholds is reasonable for those chemicals without health-risk exposure levels. ⁶⁶

E. The Rules Packages Includes Important New Emissions Response Requirements: Root Cause Analyses, Audits, Corrective Actions, and Recordkeeping

The Rules Package contains new measures to improve responses to emissions incidents, including root cause analyses, audits, corrective actions, and recordkeeping requirements. We strongly support these measures, which will increase accountability for pollution incidents and operational problems.

First, the Rules Package contains much-improved public notification requirements. Within 15 minutes of a pollutant being emitted above notification thresholds, a facility must send a public notification to the community describing the incident, including the name of the emitting facility, the location, date, and time of the emission; as well as the pollutant name and a link to the pollutant's information on an OEHHA database. Facilities are also required to send a follow-up notification after the pollutant is again consistently measured below notification levels for 30 minutes, and must include information about the amount and duration of the emission. Facilities must also operate webpages that display historical and real-time monitoring data and various reports, and provide options for residents to opt into or out of notifications, to select e-mail and/or text message notifications, and to submit feedback to the facility.

These measures are vital, because the Refinery Statute explicitly requires collection of

⁶³ Final Draft Staff Report, supra fn. 20, at pp. 2-21, 2-25, Table 2-8.

⁶⁴ Western States Petroleum Assn., Letter to AQMD Re Proposed Amended Rule 1180 and Proposed Rule 1180.1 (Aug. 15, 2023), p. 3, https://www.aqmd.gov/docs/default-source/rule-book/Proposed-Rules/rule-1180-and-1180.1/comment-letter-from-western-states-petroleum-association.pdf?sfvrsn=6 (as of Dec. 6, 2023).

⁶⁵ OEHHA Report, supra fn. 13, at p. vi.

⁶⁶ Assn. of Irritated Residents v. San Joaquin Valley Unif. Air Pollution Cont. Dist. (2008) 168 Cal.App.4th 535, 548-549 (courts defer to agencies' expert scientific and policy judgments).

⁶⁷ Proposed Amended Rule 1180, supra fn. 19, p. PAR 1180-10.

⁶⁸ *Id.* at p. PAR 1180-11.

⁶⁹ Id. at pp. PAR 1180-8 to PAR 1180-11.

real-time air monitoring data, maintaining records of that data, and provision of this data to the public "as quickly as possible on a publicly accessible format." Moreover, collection of real-time and historical data in a publicly accessible format furthers the purposes of the Refinery Statute's air monitoring requirements: gathering data that would allow regulators and residents to estimate pollution emissions, exposure trends, and health risks over time, and to detect fugitive releases and other emissions incidents from facilities. To these reasons, we strongly support these public notification measures.

Second, a facility must perform a "root cause analysis" within 24 hours of an emissions incident exceeding a notification threshold, in order to identify the origin of the incident. ⁷² The facility must then implement corrective actions, if any, within 24 hours of identification of the root cause of the emission. ⁷³ A report must be provided to AQMD within 14 days of identification of the root cause, and post the report on the facility's public notification website. ⁷⁴ Facilities are required to provide a further provide a report on any corrective actions taken to AQMD and posted on the webpage within 28 days thereafter. ⁷⁵ These are practical and reasonable requirements that would ensure that the data collected per the regulations are translated into actionable outcomes beneficial for facilities and neighboring residents alike.

Some stakeholders have expressed concerns that these root cause analysis requirements are beyond the scope of AQMD's refinery air monitoring regulations. ⁷⁶ These concerns can be addressed. Initially, the stakeholders concede that facilities are *already* required to perform root cause analyses for equipment repairs, ⁷⁷ and so procedures and resources are already in place for these types of studies. Moreover, as noted above, requiring root cause analyses make the data collected per the regulations actionable, in that they will improve facilities' operations and reduce neighboring communities' exposure to pollution. The root cause analyses also further the Refinery Statute's goal of collecting data to analyze trends in pollution levels and emissions incidents. Finally, the AQMD is statutorily authorized to adopt more stringent measures than those required by the Refinery Statute. ⁷⁸

Third, new auditing procedures are included in the Rules Package. Facilities must

⁷⁰ Health & Saf. Code, § 42705.6, subd. (d).

⁷¹ *Id.* at subds. (a)(1)-(2).

⁷² Proposed Amended Rule 1180, *supra* fn. 19, p. PAR 1180-16.

⁷³ *Ibid*.

⁷⁴ *Ibid*.

⁷⁵ *Id.* at p. PAR 1180-17.

⁷⁶ Western States Petroleum Assn., Letter to AQMD Re Proposed Amended Rule 1180 and Proposed Rule 1180.1 (Nov. 2, 2023), pp. 5-7, http://www.aqmd.gov/docs/default-source/rule-book/Proposed-Rules/rule-1180-and-1180.1/wspa-par-1180 pr-1180-1 comment-letter-2 110223.pdf?sfvrsn=6> (as of Dec. 4, 2023).

⁷⁷ *Id.* at p. 6.

⁷⁸ Health & Saf. Code, § 42708 ("This chapter shall not prevent any local or regional authority from adopting monitoring requirements more stringent than those set forth in this chapter...).

conduct regular audits of their fenceline monitoring systems, and these audits must be conducted by a qualified independent auditor selected as part of a larger audit protocol "approved by the [AQMD's] Executive Officer." The regular audits are required every three years after installation of the applicable fenceline monitoring equipment. If an audit report identifies deficiencies, the facility must prepare a corrective action plan within two months to address them—these corrective actions must be implemented within six months after the corrective action plan is approved, and a follow-up audit must be performed within one month after completing the corrective action plans. We strongly support these auditing requirements. As with the root causes analysis requirements discussed above, the auditing provisions make the data collected under the AQMD's refinery air monitoring program actionable, in that they will improve operations at facilities and reduce pollution exposure for neighboring communities.

Finally, facilities must retain records of all information required by the regulations for at least five years, and must produce any records to AQMD upon request. ⁸² Facilities must also publish quarterly reports to their websites that include emissions and incident data, quality assurances, and information about equipment updates, among other items. ⁸³ We support these measures.

Recommendations

We recommend additional measures to strengthen these proposals. First, we would recommend that the "audit protocol" described by the rules be explicitly described, to replace the opaque requirement that the audits be conducted "according to an audit protocol approved by the Executive Officer." Additional description of the procedures to select independent auditors and to conduct audits would address concerns raised by several stakeholders. 85

Second, we recommend that initial audits of fenceline monitoring systems occur no later than six months after the systems are installed. The Rules Package currently requires an initial audit after as long as one year following installation, a schedule that would allow for months of potentially incorrect data to accumulate. Indeed, one provision of AQMD's Rules Package would

unacceptably postpone an initial audit to as late as January 1, 2029, almost five years after the

10-5

⁷⁹ Proposed Amended Rule 1180, *supra* fn. 19, at p. PAR 1180-13; Proposed Rule 1180.1, *supra* fn. 19, at p. PR 1180.1-10.

⁸⁰ Proposed Amended Rule 1180, supra, at p. PAR 1180-13; Proposed Rule 1180.1, supra, at p. PR 1180.1-10.

⁸¹ Id. at pp. PAR 1180-14 to 1180-15; Id. at pp. PR 1180.1-10 to 1180.1-11.

⁸² Id. at PAR 1180-16; Id. at p. PR 1180.1-12.

⁸³ Id. at p. PAR 1180-19 to 1180-20; Id. at p. PR 1180.1-16

⁸⁴ Id. at pp. PAR 1180-13; Id. at p. PR 1180.1-10.

⁸⁵ Western States Petroleum Assn., Nov. 2, 2023 letter, *supra* fn. 76, at p. 7; Earthjustice, et al., Letter to AQMD Re Proposed Amended Rule 1180 and Proposed Rule 1180.1 (Aug. 8, 2023), p. 2, http://www.aqmd.gov/docs/default-source/rule-book/Proposed-Rules/rule-1180-and-1180.1/earthjustice-comments-on-proposed-rules-1180-and-1180-1.pdf?sfvrsn=6">http://www.aqmd.gov/docs/default-source/rule-book/Proposed-Rules/rule-1180-and-1180.1/earthjustice-comments-on-proposed-rules-1180-and-1180-1.pdf?sfvrsn=6">https://www.aqmd.gov/docs/default-source/rule-book/Proposed-Rules/rule-1180-and-1180.1/earthjustice-comments-on-proposed-rules-1180-and-1180-1.pdf?sfvrsn=6">https://www.aqmd.gov/docs/default-source/rule-book/Proposed-Rules/rule-1180-and-1180.1/earthjustice-comments-on-proposed-rules-1180-and-1180-1.pdf?sfvrsn=6">https://www.aqmd.gov/docs/default-source/rule-book/Proposed-Rules/rule-1180-and-1180-1180-and-118

anticipated adoption of the Rules Package. 86

Third, we recommend that the data collected from fenceline and community monitoring systems not only be publicly reviewable online, but that the data also be in a format that is available for downloading without restrictions. This would allow stakeholders to more easily access, process, and study the air quality data. Relatedly, we recommend that facilities retain more than five years of data—one of the main purposes of the Refinery Statute is to gather data necessary to assess emission trends over time, and a five-year period may not provide enough data to accomplish this goal.

10-5

III. CONCLUSION

Thank you for the opportunity to submit comments on the AQMD's Rules Package. The Rules Package would bring the AQMD's refinery air monitoring regulations into compliance with statutory petroleum refinery air monitoring regulations. The Rules Package would also add new requirements to the air monitoring regulations that would significantly expand the scope of the data collected, improve responses to emissions incidents, and ultimately provide better information and protection to the frontline communities living adjacent to these facilities. We commend the AQMD for making these efforts, and urge adoption of the Rules Package with recommendations discussed herein incorporated to the degree feasible.

Sincerely,

DAVIN A. WIDGEROW Deputy Attorney General

For ROB BONTA Attorney General

DAW:

SD2022305738 84300399.docx

86 Proposed Amended Rule 1180, supra fn. 19, at p. PAR 1180-13, subd. (j)(3)(A).

Response to Comment Letter #10

Staff appreciates the support voiced by California Department of Justice (DOJ) in favor of Proposed Amended Rule 1180 and Proposed Rule 1180.1. This rulemaking process addresses the East Yard Communities for Environmental Justice lawsuit against South Coast AQMD (Case No. 22STCP04398). Staff has also reviewed the lawsuit filed by Comité Progreso de Lamont and others in Fresno County Superior Court regarding SJVAPCD's regulations. The South Coast AQMD is not bound by the SJVAPCD decision; however, PAR 1180 and PR 1180.1 will address issues identified in the South Coast AQMD and SJVAPCD lawsuit, in addition to other updates.

Response to Comment 10-1:

All PAR 1180 and PR 1180.1 facilities are required to ensure adequate coverage for their entire facility perimeter. This entails installing open path or point monitors, as necessary, to meet the requirement for adequate coverage as outlined in the rules. For the rule analysis, staff estimated one open path sensor and some point monitors for each PAR 1180 related facility and multiple open path sensors and some point monitors for each PR 1180.1 refinery. For rule implementation, a facility needs to demonstrate adequate fenceline coverage in their new or revised FAMP, which will be submitted to staff for a more in-depth assessment before an approval, partial approval, or disapproval is issued.

Response to Comment 10-2:

As background, initially, staff proposed monitoring only facilities under common ownership in response to Marathon Petroleum Refinery's exclusion of related tank terminals and a sulfur recovery plant from the air monitoring plan. Later, in alignment with Senate Bill 674, the scope was widened to include related facilities irrespective of ownership. Even though the bill became inactive on September 14th, staff maintained this expanded scope, focusing on aligning with the original intent of Senate Bill 674 by including facilities whose primary operations are largely to support petroleum refineries.

Staff reviewed all potential related facilities adjacent to the petroleum refineries. Several new facilities were initially considered, but were subsequently removed, as discussed in the public workshop, the preliminary draft staff report, and working group meeting held in October. Staff found that several tank terminals located adjacent to the petroleum refineries do not have operations that primarily relate to the refineries. In addition, staff identified some small terminals that have some related operations with Rule 1180 refineries, which varies from year to year, but have low capacities, low emissions, and a small footprint. Further, many of the smaller terminals already have monitors in place on several sides of their fenceline as well as near-by community monitors in place, which provide coverage to detect any potential air pollutant emissions from the terminals.

Please see Response to Comment 9-1 and Chapter 2 analysis for more details with regards to the proposed definition for related facilities (having more than 50 percent of product input or output, directly or indirectly, from or to the Rule 1180 petroleum refineries) and the 310,000 barrel tank capacity exemption for terminals.

The comment letter underscores the importance of considering multiple factors before exempting initially identified related facilities. It is essential to note that our criteria are designed after considering various factors beyond capacity alone, such as low emissions and small footprint.

Furthermore, the exemption considered the presence of existing monitors along multiple sides of their fenceline, ensuring comprehensive coverage for potential air pollutant detection. The proposed amended rule for fenceline monitoring mandates sending notifications promptly about any exceedances of health-based standards or informational-based thresholds through various channels. Community monitoring systems complement these efforts, ensuring continual monitoring of air pollutants within communities.

As the primary objective of this rulemaking process is to monitor refinery operations and operations related to refinery activities, the greater than 50 percent criterion effectively identifies facilities closely associated with local refinery operations, assessed on a case-by-case basis, and as documented by related facilities. For instance, one related facility could not substantiate that their terminal operates at or below 50 percent input or output from or to local refineries. Moreover, estimates from local refineries suggested greater than 50 percent input or output from or to local refineries; hence the facilities remain subject to the rule.

Response to Comment 10-3:

PR 1180.1 applies to asphalt plants, and they are subject to the monitoring requirements in the rule. PR 1180.1 states the that the rule applies to "Refineries that refine crude oil, Alternative Feedstocks, or both crude oil and Alternative Feedstocks, including, but not limited to, Asphalt Plants including their successors." An asphalt plant is defined in PR 1180.1 as a facility permitted to process petroleum, that primarily produce asphaltic material as defined in the Standard Industrial Classification Manual as Industry No. 2911. It should be differentiated from facilities that use asphalt oil in their production. PAR 1180 and PR1180.1 do not only apply to facilities classified under SIC Code 2911. The rules also apply to related facilities and refineries of alternative feedstocks, respectively. For further clarification, please refer to Response to Comment #PWM-1b and Response to Comment 3-3.

Response to Comment 10-4:

The total emissions from exempted terminals range between 0.2 and 0.6 tons per year, with VOC emissions contributing the most to the total. As previously mentioned in Response to Comment 10-2, when creating the exemption, staff reviewed each potential related facility. As previously mentioned in Response to Comment 10-2, when creating the exemptions, staff reviewed each potential related facility, taking into account the emissions of related facilities detailed in the staff report, adequate fenceline coverage, and sufficient community air monitors to detect concentration increases resulting from the operations of exempted related facilities. The exemption threshold of 310,000 barrels reflects the through a comprehensive analysis, staff identified three small terminals that would be exempt pursuant to the 310,000 barrel exemption. Those smaller terminals have a low potential for emissions and are regulated under other South Coast AQMD rules (e.g., Rule 1178 and Rule 463) for emission control. In addition, air monitoring systems are in place on several sides of their fenceline operated by adjacent petroleum refineries and community air monitoring stations.

Response to Comment 10-5:

Staff is planning to cause a third party to develop an audit protocol for the independent audit of fenceline air monitoring systems. The South Coast AQMD selected National Physical Laboratory (NPL) through a Request for Proposals (RFP# P2022-13) to conduct the first independent audit of all fenceline air monitoring systems subject to Rule 1180, and to develop an audit protocol. Staff

Appendix A Responses to Comments

expects the initial audit to be initiated by January 1, 2025, for facilities with existing fenceline air monitoring systems. This initial audit will establish an audit protocol for auditors and standardize future audits for facilities subject to both PAR 1180 and PR 1180.1. For new systems operating for facilities with new fenceline air monitoring systems, under new FAMPs, staff estimates the initial audit will be conducted one year following the installation of the new fenceline air monitoring systems because auditors need sufficient information to have a systematic evaluation of the entire fenceline air monitoring system to ensure the data meets the stringent quality control and quality assurance criteria. In addition to independent audits, facilities conduct quarterly and semi-annual internal audit according to their QAPP. NPL will commence the initial audit by January 1, 2025, for the fenceline air monitoring systems of all seven existing Rule 1180 petroleum refineries. Considering the scale of work, staff expects NPL will require one year to complete the audit of all systems. The proposed due date, January 1, 2029, for petroleum refineries to cause the next independent audit is consistent with the schedule for other PAR 1180 and PR 1180.1 facilities to conduct recurring independent audit every three years.

Pursuant to subparagraph (d)(1)(H) in both PAR 1180 and PR 1180.1, facilities are required to make the most recent five calendar years of electronic historical data available in an easily downloadable, accessible, and interpretable electronic format to the public. Pursuant to paragraph (h)(1) in both PAR 1180 and PR 1180.1, facilities are required to maintain a web-based data display and notification program to display and store at least five calendar years of the most recent data collected from the fenceline air monitoring systems.

ATTACHMENT J

SOUTH COAST AIR QUALITY MANAGEMENT DISTRICT

Final Socioeconomic Impact Assessment For:

Proposed Amended Rule 1180 – Fenceline and Community Air Monitoring For Petroleum Refineries and Related Operations, Proposed Rule 1180.1 – Fenceline and Community Air Monitoring For Other Refineries, and Proposed Amended Rule 1180 and Rule 1180.1 Fenceline Air Monitoring Plan Guidelines

December 2023

Deputy Executive Officer

Planning, Rule Development, and Implementation Sarah L. Rees, Ph.D.

Assistant Deputy Executive Officer

Planning, Rule Development, and Implementation Michael Krause

Planning and Rules Manager

Planning, Rule Development, and Implementation Barbara Radlein

Authors: Daniel Penoyer – Air Quality Specialist

Valerie Rivera – Assistant Air Quality Specialist Chris Yu – Assistant Air Quality Specialist

Technical Assistance: Yanrong Zhu – Program Supervisor

Mojtaba Moghani, Ph.D. - Air Quality Specialist

Jennifer Vinh – Air Quality Specialist

Reviewed By: Xian-Liang (Tony) Tian, Ph.D. – Program Supervisor

Shah Dabirian, Ph.D. – Consultant

Daphne Hsu – Principal Deputy District Counsel

SOUTH COAST AIR QUALITY MANAGEMENT DISTRICT GOVERNING BOARD

Chair: VANESSA DELGADO

Senator (Ret.)

Senate Rules Committee Appointee

Vice Chair: MICHAEL A. CACCIOTTI

Councilmember, South Pasadena

Cities of Los Angeles County/Eastern Region

MEMBERS:

ANDREW DO

Supervisor, First District

County of Orange

CURT HAGMAN

Supervisor, Fourth District County of San Bernardino

GIDEON KRACOV

Governor's Appointee

PATRICIA LOCK DAWSON

Mayor, Riverside

Cities of Riverside County Representative

LARRY MCCALLON

Mayor, Highland

Cities of San Bernardino County

HOLLY J. MITCHELL

Supervisor, Second District

County of Los Angeles

VERONICA PADILLA-CAMPOS

Speaker of the Assembly Appointee

V. MANUEL PEREZ

Supervisor, Fourth District

County of Riverside

NITHYA RAMAN

Councilmember, Fourth District

City of Los Angeles Representative

CARLOS RODRIGUEZ

Councilmember, Yorba Linda

Cities of Orange County

JOSE LUIS SOLACHE

Councilmember, Lynwood

Cities of Los Angeles County/Western Region

EXECUTIVE OFFICER:

WAYNE NASTRI

TABLE OF CONTENTS

EXECUTIVE SUMMARY	ES-1
INTRODUCTION	1
LEGISLATIVE MANDATES	3
AFFECTED FACILITIES	4
SMALL BUSINESS	5
COMPLIANCE COST	8
Capital and One-Time Costs	
Recurring Costs	
Total Compliance Cost	15
MACROECONOMIC IMPACTS ON THE REGIONAL ECONOMY	19
Impact of Proposed Project	19
Regional Job Impacts	
Price Impact and Competitiveness	
DEFEDENCES	24

EXECUTIVE SUMMARY

On March 17, 1989, the South Coast Air Quality Management District (South Coast AQMD) Governing Board adopted a resolution which requires an analysis of the economic impacts associated with adopting and amending rules and regulations. In addition, Health and Safety Code Section 40440.8 requires a socioeconomic impact assessment for any proposed rule, rule amendment, or rule repeal which "will significantly affect air quality or emissions limitations." Lastly, Health and Safety Code Section 40920.6 requires an incremental cost-effectiveness analysis for a proposed rule or amendment which imposes Best Available Retrofit Control Technology (BARCT) or "all feasible measures" requirements relating to emissions of ozone, carbon monoxide (CO), sulfur oxides (SOx), nitrogen oxides (NOx), volatile organic compounds (VOC), and their precursors.

Proposed Amended Rule 1180 (PAR 1180), and Proposed Rule 1180.1 (PR 1180.1), and the Proposed Amended Rule 1180 and Rule 1180.1 Fenceline Air Monitoring Plan Guidelines have been developed to enhance air quality monitoring and provide public access to information about pollutants in the vicinity of refineries and a socioeconomic impact assessment has been conducted accordingly. The following presents a summary of the analysis and findings of the socioeconomic impact assessment:

Key Elements of PAR 1180 and PR 1180.1 PAR 1180 would require real-time fenceline air monitoring at or near the property boundaries of petroleum refineries and related facilities and establish a fee schedule to fund installation and operation of refinery-related community air monitoring systems in nearby communities. PR 1180.1 would establish similar requirements for other refineries which were previously exempt from Rule 1180. The socioeconomic impacts of PAR 1180 and PR 1180.1 are assessed jointly in this report.

Affected Facilities and Industries

PAR 1180 and PR 1180.1 would affect 15 facilities which are all located in Los Angeles County within South Coast AQMD's jurisdiction. PAR 1180 would affect 12 out of the 15 facilities, seven of which were originally regulated by Rule 1180, and five facilities that qualify as related operations which will be newly subject to PAR 1180. The three remaining facilities would be subject to PR 1180.1. The following summarizes the operations of the 15 affected facilities:

PAR 1180 Facilities:

- Seven facilities refine petroleum;
- Two facilities operate as petroleum bulk stations and terminals;
- One facility manufactures chemicals;
- Two facilities manufacture industrial gases.

PR 1180.1 Facilities

- Two facilities refine petroleum; and
- One facility refines alternative feedstocks.

Assumptions for the Analysis

The key requirements of PAR 1180 and PR 1180.1 that will have cost impacts for the affected facilities include: 1) construction of new community and fenceline monitoring sites for newly affected facilities; 2) investment in new air quality monitoring equipment at existing fenceline and community sites and newly constructed monitoring sites; 3) additional labor for equipment installation and operation; 4) ongoing calibration and maintenance; and 5) independent system audits by third parties.

Specifically, PAR 1180 would require the installation of additional monitoring devices for existing fenceline air monitoring systems and the payment to fund additional monitoring devices for existing community stations. Newly installed monitors would analyze a larger set of pollutants than those currently in operation in accordance with existing rule 1180. PAR 1180 would also expand the applicability provision to include refinery-related operations occurring at contiguous or adjacent properties and will require the installation of new fenceline air monitoring systems and payment to fund new community stations to monitor those air pollutants.

PR 1180.1 would require facilities that were previously exempt from Rule 1180 to install new fenceline monitoring systems. PR 1180.1 also establishes a fee schedule to cover the cost of conducting community air monitoring in nearby communities.

The analysis assumes that the required investments and fees to implement these provisions would start to occur in: 1) 2025 for facilities that were previously subject to Rule 1180 requirements; and 2) 2026 for facilities newly subject to PAR 1180 and PR 1180.1 requirements due to later compliance deadlines. The actual timing of spending and fee payment may differ slightly from the schedule presented in this analysis depending on the time required to submit and review the FAMP, install the monitoring systems, and submit community air monitoring fees. Any difference in job impacts caused by differences in timing of fee payments or investment are expected to be minimal. Compliance costs are forecasted over the period from 2025 to 2045, reflecting an assumed 20-year useful life of the monitoring equipment and that installations of monitoring equipment at the facilities newly subject to PAR 1180 and PR 1180.1 will be installed one year later than the installations occurring at facilities that were previously subject to Rule 1180 requirements. The one-time and capital costs were amortized over the useful lifetime of the monitoring equipment while the recurring compliance costs are modeled in the year in which they occur.

Compliance Costs

The total present value of the compliance costs of the proposed project is estimated at \$165.71 million and \$122.05 million with a 1% and 4% discount rate, respectively. The average annual compliance costs of PAR 1180 and PR 1180.1 are estimated to range from \$8.88 million to \$9.27 million, for a 1% and 4% interest rate, respectively. The following table presents a summary of the average annual cost of the proposed project by cost category.

Annual Average Cost of PAR 1180 and PR 1180.1 (2025 – 2045)

Cost Categories	1% Interest Rate	4% Interest Rate
Capital Costs		
Community - Air Monitoring Station Container	\$10,451	\$13,477
Community - Site Preparation and Construction	\$26,127	\$33,691
Community - Monitoring Equipment	\$345,791	\$445,904
Community - Data System	\$7,838	\$10,107
Community - Technical Labor	\$39,504	\$50,941
Community - South Coast AQMD Staff Labor	\$133,694	\$172,401
Fenceline - Air Monitoring Station Container	\$25,082	\$32,344
Fenceline - Site Preparation and Construction	\$62,705	\$80,859
Fenceline - Monitoring Equipment	\$497,719	\$641,819
Fenceline - Data System	\$18,811	\$24,258
Fenceline - Third-Party Technical Labor	\$54,344	\$70,078
Fenceline - Plan Development and Review	\$121,111	\$156,175
Recurring Costs		
Community - Electricity	\$157,000	\$157,000
Community - Site Lease	\$95,238	\$95,238
Community - Lavatory Rental	\$34,286	\$34,286
Community - Calibration and Maintenance Parts	\$458,810	\$458,810
Community - Communications and Information Technology (IT) Services	\$214,286	\$214,286
Community - Technical Labor	\$722,857	\$722,857
Community - South Coast AQMD Staff Labor	\$2,504,762	\$2,504,762
Fenceline - Electricity	\$625,429	\$625,429
Fenceline - Calibration and Maintenance Parts	\$709,667	\$709,667
Fenceline - Communications and IT Services	\$342,857	\$342,857
Fenceline - Third-Party Technical Labor	\$1,216,571	\$1,216,571
Fenceline - Independent Audit	\$453,333	\$453,333
Total	\$8,878,272	\$9,267,149

The analysis indicates that South Coast AQMD Staff Labor and Third-party Technical Labor will comprise approximately 29% and 22% of the total annual cost of the proposed project, respectively. The petroleum and coal products manufacturing industry (NAICS 324) is expected to incur about 72% of total average annual cost.

The analysis also indicates that out of the 15 affected facilities, none meet the definition of a small business pursuant to either South Coast AQMD Rule 102 – Definition of Terms, South Coast AQMD's Small Business Assistance Office (SBAO), or the federal 1990 Clean Air Act Amendments (CAAA).

Job Impacts

Direct costs and corresponding revenues of the proposed project are used as inputs to the Regional Economic Models, Inc (REMI PI+) model to assess job impacts and secondary/induced impacts for all the industries in the four-county economy on an annual basis through 2045. The forecasted time horizon used in the REMI model is the period from 2025 to 2045.

When the compliance cost is annualized using a 4% interest rate, seven net jobs are projected to be added to the regional economy on average over the period between 2025 and 2045 relative to the baseline forecast. This increase in jobs is mainly attributable to the capital-intensive nature of the affected businesses, while industries which benefit from the proposed project are relatively labor intensive. Thus, businesses in those industries are likely to hire more workers in response to an increase in demand for their services.

The largest job impacts occur in 2025 and 2026, when equipment suppliers will benefit from the capital expenditures. The REMI model forecasts 104 additional jobs in the regional economy in 2025 and 2026, relative to the baseline scenario. Job impacts are minor throughout the rest of the forecast period.

Competitiveness and Price Impacts

The overall impacts of the proposed project on production cost and delivered prices in the region are not expected to be substantial because the results of the analysis conducted using the REMI Model indicate that implementation of the proposed project will have a maximum single-year increase of 0.013% in the cost of production for the Petroleum and Coal Products Manufacturing industry in the four-county region, and a maximum increase of 0.012% in the delivered price. The single-year maximum cost and price increases are expected to take place in 2027.

INTRODUCTION

In 2017, the South Coast AQMD Governing Board adopted Rule 1180 which required: 1) real-time fenceline air monitoring for certain air pollutants at the property boundary of major petroleum refineries; 2) air quality data to be disseminated to the public; and 3) established a fee schedule to fund air quality monitoring in nearby communities. Petroleum refineries with a maximum process capacity of less than 40,000 barrels of crude oil per day and facilities which refine alternative feedstocks were exempt from Rule 1180.

PAR 1180, and PR 1180.1, and Proposed Amended Rule 1180 and Rule 1180.1 Fenceline Air Monitoring Plan Guidelines have been developed to enhance air quality monitoring and provide public access to information about pollutants in the vicinity of refineries. Specifically, PAR 1180 seeks to: 1) expand the list of pollutants that affected facilities are required to monitor; 2) broaden the applicability provision to include several facilities with operations related to petroleum refineries; and 3) eliminate the exemption for petroleum refineries with a maximum capacity to process less than 40,000 barrels per day of crude oil or alternative feedstocks.

Specifically, PAR 1180 will require real-time fenceline air monitoring systems and establish a fee schedule to fund refinery-related community air monitoring systems that provide the public with air quality information about various pollutants including particulate matter (PM), naphthalene, toluene, and other VOCs, and certain metals at or near the property boundaries of petroleum refineries and in nearby communities. Requirements for monitoring additional pollutants and the expansion of the rule's applicability to include refinery-related operations that occur on contiguous properties including, but not limited to, sulfur recovery plants and terminals are also included in PAR 1180.

PR 1180.1 would establish similar requirements as PAR 1180 for facilities which are currently exempt from Rule 1180. Specifically, PR 1180.1 would establish a fee structure to fund community monitoring systems and would require owners and operators to monitor and publish air quality data at the fenceline of affected facilities. Owners and operators of facilities subject to PR 1180.1 would be required to monitor the same pollutants as those listed in PAR 1180 with the exception of certain pollutants including black carbon and metals.

Amendments to the Rule 1180 Refinery Fenceline Air Monitoring Guidelines (which is proposed to be renamed as Rule 1180 and Rule 1180.1 Fenceline Air Monitoring Plan Guidelines) are also necessary to clarify that they apply to both Rule 1180 and PR 1180.1 and reflect the proposed changes in PAR 1180. However, the Proposed Amended Rule 1180 and Rule 1180.1 Monitoring Plan Guidelines do not have direct socioeconomic impacts, but rather inform the compliance cost estimates in this report.

Seven petroleum refineries are currently subject to Rule 1180 and have been operating fenceline monitoring systems since the second quarter of 2020. These facilities also currently pay the annual operating and maintenance fees to South Coast AQMD for the existing community monitoring stations required by Rule 301 – Permitting and Associated Fees. PAR 1180 will broaden the applicability of the rule to include five additional facilities with operations related to petroleum

refineries including sulfur recovery plants, terminals, and hydrogen production plants. These five additional facilities would be required to install fenceline monitoring systems and pay fees associated with the construction and operation of additional community monitoring stations. PR 1180.1 would require three facilities, two refineries which process asphalt oil and one refinery that processes alternative feedstocks, to install fenceline monitoring systems and includes a fee schedule to cover South Coast AQMD's cost to design, develop, install, operate, and maintain refinery-related community air monitoring systems in nearby areas.

Costs associated with fenceline monitoring requirements in PAR 1180 and PR 1180.1 are paid directly by affected facilities to equipment suppliers and service providers, and these monitoring sites are maintained by the affected facilities. Community air monitoring sites are administered by South Coast AQMD. The capital investments and ongoing operating and maintenance will be conducted by South Coast AQMD, the expenses of which will be covered by the fees levied on affected facilities as defined in in PAR 1180 and PR 1180.1. For the purpose of the socioeconomic impact assessment and in the REMI model, fees paid by facilities for community monitoring are treated as if they are paid directly to equipment and service providers. For certain labor expenses, South Coast AQMD is assumed to be the supplier modeled in REMI.

Some of the cost estimates in this socioeconomic impact assessment may be slightly larger than those presented in the Draft Staff Report. The costs presented in this document reflect a conservative approach by applying upper bound estimates to account for uncertainty in certain costs.

Capital and other one-time costs at newly constructed monitoring facilities include a container to house the monitoring equipment, site preparation and construction expenses, monitoring equipment, data systems and IT infrastructure, and technical labor. Recurring costs include electricity, land leases, regular maintenance and calibration of monitoring devices, data storage and visualization, and labor.

In addition to the community and fenceline monitoring systems, all affected facilities would be required to: 1) develop and submit a Fenceline Air Monitoring Plan (FAMP) to the South Coast AQMD for review and approval; and 2) conduct periodic independent audits of the fenceline system. The FAMP is a compliance plan which details the instrumentation, maintenance, quality control, backup systems, auditing, and data reporting methods. Audits are required to be conducted by an independent third party every three years. Audits are intended to identify any deficiencies in the monitoring system and quality assurance procedures.

LEGISLATIVE MANDATES

The legal mandates directly related to the socioeconomic impact assessment of PAR 1180 and PR 1180.1 include South Coast AQMD Governing Board resolutions and various sections of the Health and Safety Code.

South Coast AQMD Governing Board Resolution

On March 17, 1989, the South Coast AQMD Governing Board adopted a resolution that requires an analysis of the economic impacts associated with adopting and amending rules and regulations that considers all of the following elements:

- Affected industries;
- Range of probable costs;
- Cost-effectiveness of control alternatives; and
- Public health benefits.

Health and Safety Code Requirements

The state legislature adopted legislation which reinforces and expands the South Coast AQMD Governing Board resolution requiring socioeconomic impact assessments for rule development projects. Health and Safety Code Section 40440.8, which went into effect on January 1, 1991, requires a socioeconomic impact assessment for any proposed rule, rule amendment, or rule repeal which "will significantly affect air quality or emissions limitations."

To satisfy the requirements in Health and Safety Code Section 40440.8, the scope of the socioeconomic impact assessment should include all of the following information:

- Type of affected industries;
- Impact on employment and the regional economy;
- Range of probable costs, including those to industry;
- Availability and cost-effectiveness of alternatives to the rule;
- Emission reduction potential; and
- Necessity of adopting, amending, or repealing the rule in order to attain state and federal ambient air quality standards.

Health and Safety Code Section 40728.5, which went into effect on January 1, 1992, requires the South Coast AQMD Governing Board to: 1) actively consider the socioeconomic impacts of regulations; 2) make a good faith effort to minimize adverse socioeconomic impacts; and 3) include small business impacts. To satisfy the requirements in Health and Safety Code Section 40728.5, the socioeconomic impact assessment should include the following information:

- Type of industries or business affected, including small businesses; and
- Range of probable costs, including costs to industry or business, including small business.

Finally, Health and Safety Code Section 40920.6, which went into effect on January 1, 1996, requires an incremental cost-effectiveness analysis for a proposed rule or amendment which imposes Best Available Retrofit Control Technology (BARCT) or "all feasible measures"

requirements relating to emissions of ozone, carbon monoxide (CO), sulfur oxides (SOx), nitrogen oxides (NOx), VOC, and their precursors. However, since PAR 1180 and PR 1180.1 do not include new BARCT requirements, Health and Safety Code Section 40920.6does not apply to the proposed project.

AFFECTED FACILITIES

PAR 1180 and PR 1180.1 would affect 15 facilities which are all located in Los Angeles County within South Coast AQMD's jurisdiction. PAR 1180 would affect 12 out of the 15 facilities, seven of which were originally regulated by Rule 1180 and five facilities that qualify as related operations which will be newly subject to PAR 1180. The three remaining facilities would be affected by PR 1180.1. The following summarizes the affected facilities by their North American Industry Classification System (NAICS) code:

- Ten facilities refine petroleum (NAICS 324110);
- Two facilities operate as petroleum bulk stations and terminals (NAICS 424710);
- One facility manufactures chemicals (NAICS 325180); and
- Two facilities manufacture industrial gases (NAICS 325120)

Table 1 presents the facilities, NAICS codes, sectors, and applicable rule for the facilities affected by the proposed project.

Table 1
Affected Facilities by NAICS Codes

Facility Name	NAICS	Industry	Applicable Rule
Tesoro Carson	324110	Petroleum Refineries	
Tesoro Wilmington	324110	Petroleum Refineries	
Chevron U.S.A, Inc. (El Segundo)	324110	Petroleum Refineries	Facilities
Phillips 66 Company (Carson)	324110	Petroleum Refineries	Currently
Phillips 66 Company (Wilmington)	324110	Petroleum Refineries	Subject to
PBF Energy, Torrance Refining Company (Torrance)	324110	Petroleum Refineries	Rule 1180
Valero Energy (Wilmington)	324110	Petroleum Refineries	
Tesoro Sulfur Recovery Plant (SRP)	325180	Other Basic Inorganic Chemical Manufacturing	
Tesoro Logistics, Carson Crude	424710	Petroleum Bulk Stations	
Terminal	424/10	and Terminals	Facilities
	325120	Industrial Gas	Newly
Air Products Carson	323120	Manufacturing	Subject to
	325120	Industrial Gas	PAR 1180
Air Products Wilmington	323120	Manufacturing	
Kinder Morgan Liquids Terminals	424710	Petroleum Bulk Stations	
LLC	727/10	and Terminals	
AltAir Paramount	324110	Petroleum Refineries	Facilities
Lunday-Thagard (World Oil Refining)	324110	Petroleum Refineries	Newly
Valero Wilmington Asphalt Plant	324110	Petroleum Refineries	Subject to PR 1180.1

SMALL BUSINESS

The South Coast AQMD defines a "small business" in Rule 102 for purposes of fees as one which employs 10 or fewer persons and which earns less than \$500,000 in gross annual receipts. The South Coast AQMD also defines "small business" for the purpose of qualifying for access to services from the South Coast AQMD's Small Business Assistance Office (SBAO) as a business with an annual receipt of \$5 million or less, or with 100 or fewer employees. In addition to the South Coast AQMD's definition of a small business, the federal Small Business Administration (SBA) and the federal 1990 Clean Air Act Amendments (1990 CAAA) each have their own definition of a small business.

The 1990 CAAA classifies a business as a "small business stationary source" if it: 1) employs 100 or fewer employees; 2) does not emit more than 10 tons per year of either VOC or NOx; and 3) is a small business as defined by the SBA. Based on firm revenue and employee count, the SBA

definition of a small business varies by six-digit NAICS codes.¹ For example, according to the SBA definition, a business with less than 1,500 employees in the sector of Petroleum Refineries is classified as a small business, while a business in the Petroleum Bulk Stations and Terminals (NAICS 424710) sector is considered a small business with only 225 employees.

South Coast AQMD generally relies on Dun & Bradstreet data to conduct small business analyses on private companies. In cases where the Dun & Bradstreet revenue and/or employee data are unreliable, other external data sources such as Manta, Hoover, and LinkedIn are used. The determination of data reliability is based on data quality confidence codes in the Dun & Bradstreet data as well as staff's discretion. Revenue and employee data for publicly owned companies is gathered from Securities and Exchange Commission (SEC) filings. Since subsidiaries under the same parent company are interest-dependent, the revenue and employee count of each facility's parent company is used for determining its small business status. Staff obtained reliable revenue and employee data for 14 of the 15 affected facilities. For the facility for which reliable revenue data was not available, the revenue of the facility was estimated based on publicly available information on throughput and the commodity prices of the facility's final products. None of the affected facilities or their parent companies meet the definition of a small business under South Coast AQMD's Rule 102, the SBAO definition, or the 1990 CAAA definition.²

Table 2 presents the estimated average annual compliance cost of each facility, the annual revenue of each facility's parent company, and the average annual compliance cost as a percent of revenue of each parent. The ratio of average annual compliance costs to the gross annual revenues are expected to be less than one percent for all affected facilities.

_

U.S. Small Business Administration, Table of Small Business Size Standards, March 17, 2023.
https://www.sba.gov/sites/sbagov/files/2023-06/Table%20of%20Size%20Standards Effective%20March%2017%2C%202023%20%282%29.pdf, accessed November 16, 2023

² Based on facility-level data on NOx and VOC emissions for calendar year 2022.

Table 2
Projected Ratio of Average Annual Compliance Costs to the Gross Annual Revenues of Parent Companies

Parent Company Designation	Total Annual Compliance Cost	Total Annual Revenue (\$MM)	% of Revenue
Parent Company 1	\$1,882,658	\$178,240	0.00%
Facility A	\$505,815		
Facility B	\$322,845	-	
Facility H	\$590,054		
Facility I	\$463,943		
Parent Company 2	\$608,073	\$235,920	0.00%
Facility C	\$608,073	-	•
Parent Company 3	\$635,561	\$169,990	0.00%
Facility D	\$317,780		
Facility E	\$317,780	-	
Parent Company 4	\$540,670	\$46,860	0.00%
Facility F	\$540,670	-	•
Parent Company 5	\$1,514,895	\$171,190	0.00%
Facility G	\$370,176		•
Facility O	\$1,144,719	-	
Parent Company 6	\$1,180,109	\$12,700	0.01%
Facility J	\$590,054		
Facility K	\$590,054		
Parent Company 7	\$463,943	\$19,200	0.00%
Facility L	\$463,943	-	
Parent Company 8	\$1,295,981	N/A*	N/A*
Facility M	\$1,295,981	-	
Parent Company 9	\$1,145,259	\$128	0.89%
Facility N	\$1,145,259	-	
Total	\$9,267,149	\$834,228	

^{*}Reliable revenue data was not available for this facility and its parent company. Based on permitted throughput and market prices for the products this facility produces, staff estimates that total annual compliance costs would be less than 1% of revenue.

COMPLIANCE COST

The proposed project would require one-time investments in air monitoring devices, site preparation, labor, information technology (IT) infrastructure, FAMP development and review, and recurring costs for periodic recalibration, maintenance, utilities, technical labor, site leases, lavatory rental, and independent audits. Direct costs of the proposed project vary between existing Rule 1180 facilities, facilities newly subject to PAR 1180, and PR 1180.1 facilities.

The list of monitored air pollutants in Rule 1180 is based on the September 2017 Office of Environmental Health Hazard Assessment (OEHHA) draft report "Analysis of Refinery Chemical Emissions and Health Effects." In 2019, after the adoption of Rule 1180, OEHHA finalized the report and expanded the list of chemicals. The list of the monitored pollutants can be found in the PAR 1180 and PR 1180.1 Draft Staff Report. For the seven facilities previously covered by Rule 1180, PAR 1180 requires investment in new monitoring equipment at pre-existing fenceline and community stations to monitor the expanded list of pollutants in the finalized 2019 OEHHA report. These seven facilities (petroleum refineries) will not need to construct any new fenceline monitoring stations or pay for the construction of any additional community monitoring stations for the petroleum refineries. For the related facilities with common ownership with a petroleum refinery, the petroleum refinery understands they will pay for the construction and operating fees associated with those related facilities.

For the five facilities newly subject to PAR 1180 that operate on contiguous or adjacent properties, at least one new open path fenceline monitoring station will need to be installed per facility. South Coast AQMD would also construct two new community air monitoring sites, the costs of which will be shared amongst these five facilities newly subject to PAR 1180. The types of pollutants monitored at each of these two new community sites would vary based on the operations conducted at these five facilities. Specifically, one new community station would only monitor VOC and hydrogen sulfide (H2S) emissions. The costs associated with the VOC + H2S-only station would be split evenly between two petroleum terminal facilities. A separate new community station capable of monitoring the full list of pollutants in PAR 1180 (except for black carbon and metals) would be constructed and costs shared by the remaining three facilities newly subject to PAR 1180.

PR 1180.1 would require the construction of three new community air monitoring sites, one for each of the three facilities that will be subject to the rule. Each facility would be responsible for paying fees associated with the construction and recurring costs for a single community monitoring station according to the fee schedule in PR 1180.1. These facilities would also be required to install fenceline monitoring systems. The largest facility that would be subject to PR 1180.1 is expected to install three open path fenceline monitoring stations and the remaining two facilities are expected to install two open path fenceline monitoring stations at each facility. The analysis for PR 1180.1 facilities overestimates the cost because it included black carbon and metals monitoring, which is not required by PR 1180.1.

OEHHA, Analysis of Refinery Chemical Emissions and Health Effects, Table 1, pp. 2-5, March 20, 2019, https://oehha.ca.gov/media/downloads/faqs/refinerychemicalsreport032019.pdf, accessed November 22, 2023.

The deadline to complete the installation and begin operation of the fenceline monitoring systems for Rule 1180 facilities (current and newly applicable facilities), and PR 1180.1 facilities is 15 months and two years after the approval of the FAMP, respectively. Facilities which already have an approved FAMP are required to submit a revised FAMP within nine seven calendar months of rule adoption. Facilities which are newly subject to PAR 1180 and PR 1180.1 facilities are required to submit a FAMP within one year of rule adoption. For the purposes of this socioeconomic impact assessment, compliance spending is assumed to occur in 2025 for facilities previously subject to Rule 1180 and in 2026 for facilities newly subject to PAR 1180 and PR 1180.1.

South Coast AQMD's Monitoring and Analysis Division (MAD) maintains the South Coast AQMD's community monitoring network. The cost estimates provided in this report for both fenceline and community monitoring stations are based on data from South Coast AQMD's existing community monitoring sites, as well as from recent quotes provided by device manufacturers. The actual realized costs will largely depend on site-specific factors and business decisions made by the facilities subject to PAR 1180 and PR 1180.1. This socioeconomic impact analysis represents the costs as realistically as possible and takes into consideration many factors that would ultimately determine what price a business would pay to implement a monitoring plan. The procedure and assumptions for each cost estimate are discussed in the next section. All the estimated costs are in 2023 U.S. dollars.

Capital and One-Time Costs

Monitoring Equipment

PAR 1180 requires additional monitoring equipment at existing fenceline and community sites to monitor the additional pollutants that were incorporated into OEHHA's 2019 updated list of chemicals. Analyzer cost estimates for these facilities are based on the number of existing monitoring stations and the unit cost of new analyzers that will be installed at these sites. This analysis assumes that upgrades to existing monitoring stations will include a PM2.5 and PM10 analyzer, a Speciated Metals analyzer, and a Zero Air Generator and Dilution System, totaling \$305,000 per station.

Facilities newly subject to PAR 1180 and PR 1180.1 would be required to purchase analyzers capable of monitoring all the air pollutants required by the rules. One community monitoring site will not need to monitor the entire list of air pollutants since the facilities located in its community do not emit certain pollutants. Specifically, one community station would only need to monitor VOC and H2S and as such, will not be equipped with monitors for PM2.5, PM10, black carbon (BC), or metals. Table 3 summarizes the cost per analyzer that was relied upon to estimate the facilities' analyzer costs. Total analyzer costs were calculated by multiplying the cost per analyzer by the estimated number of analyzers required for each fenceline or community system. The number of new analyzers required at each facility ranges from eight to 20, depending on facility size, complexity, and line of site at the fenceline. The one-time total analyzer costs across community and fenceline monitoring stations are estimated to be \$16.1 million.

Table 3
Monitoring Equipment Unit Costs

Analyzer	Full Monitoring Station	VOC and H2S Only Monitoring Station
H2S Analyzer	\$20,000	\$20,000
PM2.5 and PM10 Analyzer	\$60,000	N/A*
BC Analyzer	\$30,000	N/A*
Speciated Metal Analyzer	\$220,000	N/A*
Optical Multi-Pollutant Analyzers	\$250,000	\$250,000
Open Path Monitor	\$250,000	\$250,000
Auto-Gas Chromatograph (Auto-GC)	\$80,000	\$80,000
Met Station	\$20,000	\$20,000
Zero Air Generator and Dilution System	\$25,000	\$25,000

^{*}Not required for a station that only monitors VOC and H2S

Data Systems

Each community and fenceline monitoring station would require computer hardware to log, store, and transmit air quality data. The facilities subject to existing Rule 1180 already have the required data systems installed at fenceline and community monitoring stations and thus, will not incur additional costs for these systems. Contiguous facilities not previously subject to Rule 1180 and facilities that would be newly subject to PR 1180.1 would need to pay for the installation of data systems at each fenceline and community monitoring site. Based on costs incurred at existing community sites, the data system cost per monitoring station is estimated to be \$30,000 and the total cost of data systems will be \$510,000 for the 17 prospective new monitoring stations.

Technical Labor

New analyzers need to be installed, calibrated, and tested by trained employees from the equipment manufacturer. The facilities previously subject to Rule 1180 would have lower installation costs, as most of the monitoring hardware has already been installed and calibrated.

For facilities previously subject to Rule 1180, this analysis assumed a technical labor cost of \$25,000 per monitoring station based on the average installation cost per monitor at existing community monitoring sites. For new stations that require the full set of monitoring hardware to be installed, this analysis assumed a labor cost of \$50,000 per station. Technical labor for maintaining a station which only monitors VOC and H2S is assumed to be \$31,000 per station. The total installation-related technical labor costs were estimated to be \$1.8 million.

Monitoring Station Containers

The proposed project requires the construction of new fenceline and community monitoring stations for facilities subject to PR 1180.1 and facilities operating at contiguous properties which are newly subject to PAR 1180. According to cost data from the existing community monitoring network, these monitoring sites are housed in metal containers which cost approximately \$40,000

per container. The total cost for monitoring station containers across the 17 new monitoring stations is estimated to be \$680,000.

Site Prep and Construction

The proposed project requires the construction of new fenceline and community monitoring stations for facilities subject to PR 1180.1 and facilities operating at contiguous properties which are newly subject to PAR 1180. Site preparation for each of these monitoring stations involves installing electricity connections, pouring a concrete foundation, and surrounding the monitoring station container with fencing. According to cost data from existing community monitoring sites, the cost is estimated to be \$100,000 per station. Total site preparation and construction costs of the proposed project are estimated to be \$1.7 million for the 17 new monitoring stations.

South Coast AQMD Staff Labor

South Coast AQMD staff labor is required for the installation and setup of new community monitoring sites and the addition of new analyzers at pre-existing community sites. The labor requirements estimated by the South Coast AQMD's Monitoring and Analysis Division for full stations and stations which only monitor VOC and H2S are summarized in Table 4. Based on fully burdened salary rates from FY 2023 – 2024⁴, the cost will be \$170,000 per full station and \$105,000 for the station that only monitors VOC and H2S. The fully burdened rates for Air Quality Instrument Specialists, Senior Air Quality Instrument Specialists, Air Quality Specialists, and Program Supervisors are \$100.18, \$106.14, \$116.03, and \$132.68 per hour, respectively. Total one-time South Coast AQMD staff labor costs are estimated to be \$2.6 million.

_

South Coast AQMD, Draft Staff Report for Proposed Amended Regulation III – Fees; and Proposed Amended Rule 1480 – Ambient Monitoring and Sampling of Metal Toxic Air Contaminants, Table B-1, p. 55, April 2022, http://www.aqmd.gov/docs/default-source/planning/reg-iii/regiii-dsr-2022-040122-final-clean.pdf, accessed November 28, 2023.

Table 4
One-Time South Cost AQMD Staff Labor Demands

Position	Installation Degrangibilities	Labor Requirements (months)	
rosition	Installation Responsibilities	Full Station	VOC and H2S- Only Station
Air Quality Instrument Specialist	 Monitoring equipment installation; Data system installation/integration; and 	4	2
Senior Air Quality Instrument Specialist	3. Testing	2	2
Air Quality Specialist	 Review, analyze, validate monitoring data; and Prepare monitoring plans and reports 	2	0.5
Program Supervisor	 Manage technical and professional staff; and Draft and review reports 	1	1

Plan Development and Review

All facilities subject to either PAR 1180 or PR 1180.1 are required to submit a Fenceline Air Monitoring Plan (FAMP) to South Coast AQMD. The FAMP is intended to provide detailed information on: 1) the type of monitoring equipment each facility plans to install; 2) the location where the equipment will be sited; 3) the pollutants to be monitored; and 4) the maintenance schedules and quality control measures to be implemented, etc. These plans are expected to be developed in cooperation with equipment installers and third-party consultants and the related costs will range between \$13,000 and \$547,000 depending on facility size and complexity. During rule development for the existing Rule 1180 in 2017, the FAMP development and review would cost, on average, \$0.28 per barrel of throughput according to quotes from service providers. To estimate FAMP development and review costs for the currently proposed project, this rate was adjusted for inflation to \$0.39 per barrel of annual throughput. Inflation adjustments are made based on Marshall and Swift cost indexes from Corelogic.⁵ Facilities which are newly subject to PAR 1180 have shorter fencelines and less complicated operations than facilities currently subject to Rule 1180, and thus are expected to install relatively simple monitoring systems that should not require substantial cost for plan development. For this reason, FAMP development and review is estimated to cost \$13,000 per facility based on costs for systems of similar size and complexity. Total FAMP development and review costs are estimated at \$2.3 million.

July 2023 Quarterly Cost Indexes, Equipment – National average, Marshall Valuation Service Cost Manual, Section 98, p. 7. https://www.corelogic.com/

Recurring Costs

Electricity

Based on data from existing community monitoring stations, electricity costs and power pole rental are expected to total \$12,600 per monitoring station per year. For facilities previously subject to Rule 1180, an incremental electricity cost of \$1,260 per additional analyzer is assumed based on the average electricity cost per analyzer of existing monitoring stations. Electricity costs are expected to total \$16.4 million over the forecast period.

Site Lease

Site leasing expenses only apply to community monitoring sites, as fenceline sites are contained within each affected facility's perimeter. Annual leasing costs are estimated to be \$20,000 per community monitoring station, based on average lease rates of existing sites. For facilities previously subject to Rule 1180, there are no incremental land lease costs since these leasing costs are already paid in accordance with Rule 1180. The total incremental land lease costs from the proposed project will be \$2.0 million for the five additional community monitoring stations over the forecast period.

Lavatory Rental

Community monitoring stations are required to have a lavatory on site. Based on rental rates at existing community sites, the annual cost of lavatory rental is estimated to be \$7,200 per monitoring station. For facilities previously subject to Rule 1180, there are no incremental lavatory rental costs since these leasing costs are already paid in accordance with Rule 1180. The total cost of lavatory rental over the forecast period is expected to be \$720,000.

Calibration Gases and Maintenance Parts

Monitoring devices periodically need to be recalibrated which requires the use of various consumable gases and parts. Based on data from existing community monitoring sites, these annual recalibration and maintenance costs are estimated to be \$35,000 per new monitoring station. For sites previously subject to Rule 1180, The total calibration and maintenance expenses are expected to be \$24.5 million over the forecast period.

Technical Labor

Technical labor is periodically required for the calibration and repairs of analyzers which involves specialized support from instrument manufacturers for maintenance, troubleshooting, technical support, regular calibration checks, sensor replacements, warranty services, and other ongoing needs. Based on costs from existing community sites, technical labor will cost \$60,000 annually for full community and fenceline monitoring stations and \$48,000 annually for the station which only monitors VOC and H2S. Based on average labor costs per analyzer at existing monitoring stations for facilities previously subject to Rule 1180, the incremental labor costs are estimated to be \$6,000 per analyzer. The total technical labor costs will be \$40.7 million over the forecast period.

South Coast AQMD Staff Labor

South Coast AQMD staff from the Monitoring and Analysis Division will incur total labor expenses of \$530,000 to operate a station with the full set of monitoring equipment and \$245,000 to operate a station that only monitors VOC and H2S. These estimates are based on the labor demands for existing community sites administered by South Coast AQMD's Monitoring and Analysis Division. The estimated labor demands for each type of monitoring station are summarized in Table 5. The total cost of South Coast AQMD staff labor is expected to be \$52.6 million over the forecast period.

Table 5
Recurring South Coast AQMD Staff Labor Demands

		Labor Requirements (months)	
Position	Duties	Full Monitoring Station	VOC and H2S Only Monitoring Station
Air Quality Instrument Specialist	 Maintenance and repair; Recordkeeping and data backups; 	12	6
Senior Air Quality Instrument Specialist	and 3. Operate monitoring and meteorological equipment	3	3
Air Quality Specialist	 Review, analyze, validate monitoring data; and Prepare monitoring plans and reports 	12	3
Program Supervisor	 Manage technical and professional staff; and Draft and review reports 	1	1

Communications and IT Services

Both community and fenceline monitoring stations require services to transmit, store, and visualize air quality data, as well as web services to make it available to the public. Facilities previously impacted by Rule 1180 have minimal incremental communications or IT expenses as the web-based fenceline data display and notification program has already been established and these costs were accounted for in the original Rule 1180. New facilities impacted by PAR 1180 and PR 1180.1 are expected to incur \$45,000 for IT and communication expenses annually per facility. The total cost for communications and IT services is estimated to be \$11.7 million over the forecast period.

Independent Audits

Facilities newly subject to PAR 1180 and those subject to PR 1180.1 would be required to contract an independent third party to audit the fenceline air monitoring system within one year after installation and every three years thereafter. Existing Rule 1180 facilities (petroleum refineries) would be required to contract an independent third party to audit the fenceline air monitoring

system by January 1, 2029, and every three years thereafter. The initial audits to systems of petroleum refineries are expected to be initiated in 2024 by National Physical Laboratory (NPL) contracted by the South Coast AQMD. The audits are intended to identify potential deficiencies in the monitoring system and quality controls. Based on average auditing costs at existing Rule 1180 facilities, the cost is estimated at \$170,000 per audit. Existing Rule 1180 facilities operate substantially more complicated fenceline monitoring systems than facilities newly subject to PAR 1180, implying that \$170,000 per audit is likely a conservative estimate of these costs. The total auditing cost is estimated to be \$9.5 million over the forecast period.

Total Compliance Cost

All estimates of the compliance costs are presented in 2023 dollars. The average cost includes the estimated amortized capital expenses and recurring compliance expenses averaged over the period from 2025 to 2045 reflecting the 20-year assumed useful life of new assets and the staggered first year of spending between facilities newly subject to PAR 1180 and PR 1180.1 and facilities currently subject to Rule 1180. The present value of total compliance costs are discounted to 2024, the anticipated year of rule adoption.

The total present value of compliance cost is estimated at \$165.71 million and \$122.05 million for a 1% and 4% discount rate, respectively. The average annual compliance costs of PAR 1180 and PR 1180.1 are estimated to range from \$8.88 million to \$9.27 million for a 1% and 4% interest rate, respectively. Table 6 presents the estimated present value of compliance and the average annual compliance cost of the proposed project by expense categories.

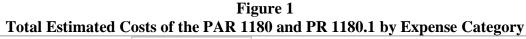
_

In 1987, South Coast AQMD staff began to calculate cost-effectiveness of control measures and rules using the Discounted Cash Flow method with a discount rate of four percent. Although not formally documented, the discount rate is based on the 1987 real interest rate on 10-year Treasury Notes and Bonds, which was 3.8 percent. The maturity of 10 years was chosen because typical equipment life is 10 years; however, a longer equipment life would not have corresponded to a much higher rate -- the 1987 real interest rate on 30-year Treasury Notes and Bonds was 4.4 percent. Since 1987, the four percent discount rate has been used by South Coast AQMD staff for all cost-effectiveness calculations, including BACT analysis, for the purpose of consistency. Thus, the incremental cost reported in this assessment was annualized using a real interest rate of four percent as the discount rate. As a sensitivity test, a real interest rate of one percent will also be used, which is closer to the prevailing real interest rate.

Table 6
Total Present Value and Average Annual Estimated Costs of PAR 1180 and PR 1180.1

	Present Value (2024)		Annual Average (2025 – 2045)	
Cost Categories	1% Discount Rate	4% Discount Rate	1% Interest Rate	4% Interest Rate
Capital Costs				
Community - Air Monitoring				
Station Container	\$252,822	\$184,911	\$10,451	\$13,477
Community - Site Preparation and				
Construction	\$632,056	\$462,278	\$26,127	\$33,691
Community - Monitoring				
Equipment	\$8,403,817	\$6,231,047	\$345,791	\$445,904
Community - Data System	\$189,617	\$138,683	\$7,838	\$10,107
Community - Technical Labor	\$961,989	\$717,456	\$39,504	\$50,941
Community - AQMD Staff Labor	\$3,255,666	\$2,428,082	\$133,694	\$172,401
Fenceline - Air Monitoring Station				
Container	\$606,774	\$443,787	\$25,082	\$32,344
Fenceline - Site Preparation and				
Construction	\$1,516,935	\$1,109,467	\$62,705	\$80,859
Fenceline - Monitoring Equipment	\$12,092,433	\$8,957,840	\$497,719	\$641,819
Fenceline - Data System	\$455,080	\$332,840	\$18,811	\$24,258
Fenceline - Technical Labor	\$1,320,871	\$979,660	\$54,344	\$70,078
Fenceline - Plan Development and				
Review	\$2,956,898	\$2,221,905	\$121,111	\$156,175
Recurring Costs				
Community - Electricity	\$2,954,161	\$2,182,240	\$157,000	\$157,000
Community - Site Lease	\$1,786,688	\$1,306,762	\$95,238	\$95,238
Community - Lavatory Rental	\$643,208	\$470,434	\$34,286	\$34,286
Community - Calibration and	,		,	•
Maintenance Parts	\$8,631,076	\$6,370,825	\$458,810	\$458,810
Community - Communications				
and IT Services	\$4,020,049	\$2,940,215	\$214,286	\$214,286
Community - Technical Labor	\$13,601,602	\$10,047,751	\$722,857	\$722,857
Community - AQMD Staff Labor	\$46,989,905	\$34,367,845	\$2,504,762	\$2,504,762
Fenceline - Electricity	\$11,780,593	\$8,732,504	\$625,429	\$625,429
Fenceline - Calibration and	•	, ,	,	,
Maintenance Parts	\$13,346,696	\$9,843,036	\$709,667	\$709,667
Fenceline - Communications and				
IT Services	\$6,432,078	\$4,704,344	\$342,857	\$342,857
Fenceline - Technical Labor	\$22,880,050	\$16,873,776	\$1,216,571	\$1,216,571
Fenceline - Independent Audit	\$8,463,581	\$6,112,140	\$453,333	\$453,333
Total	\$165,711,064	\$122,047,689	\$8,878,272	\$9,267,149

Figure 1 presents the estimated average annual compliance costs of the proposed project by expense category. South Coast AQMD staff labor, Technical Labor, Calibration and Maintenance Parts, and Monitoring Equipment account for the largest portions of the annual compliance cost at 29%, 22%, 13%, and 12%, respectively.



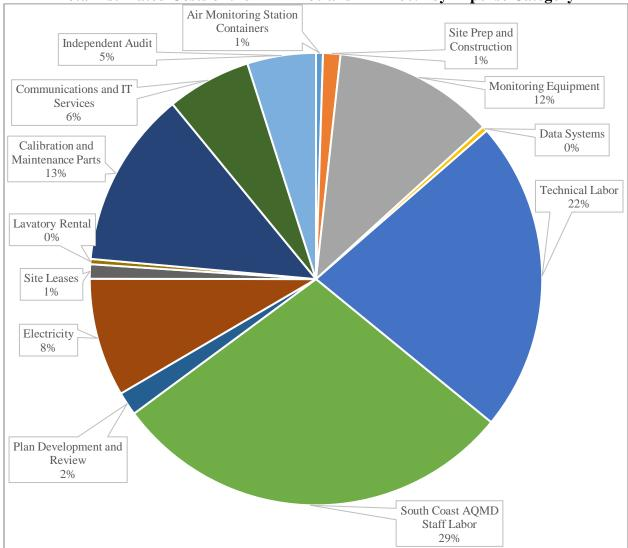


Table 7 presents the total fenceline, community, and average annual compliance costs for PAR 1180 and PR 1180.1 by facility over the 2025 – 2045 period. Community monitoring costs account for roughly 53% of total average annual cost. The estimated average annual compliance cost for 12 out of the 15 affected facilities is less than \$600,000, while the remaining three facilities are expected to incur an estimated average annual compliance cost ranging from \$1.1 million to \$1.3 million.

Table 7
Projected Total and Average Annual Compliance Costs by Affected Facilities
(2025 – 2045)

Facility	Total Fenceline	(2023 – 204) Total	Total Fenceline	Average Annual
Designation	Cost	Community Cost	and Community Cost	Cost (2025 - 2045)
A	\$5,963,968	\$4,658,155	\$10,622,123	\$505,815
В	\$4,450,001	\$2,329,750	\$6,779,751	\$322,845
C	\$8,111,387	\$4,658,155	\$12,769,542	\$608,073
D	\$4,343,636	\$2,329,750	\$6,673,386	\$317,780
Е	\$4,343,636	\$2,329,750	\$6,673,386	\$317,780
F	\$6,695,921	\$4,658,155	\$11,354,076	\$540,670
G	\$5,443,943	\$2,329,750	\$7,773,693	\$370,176
Н	\$4,799,543	\$7,591,600	\$12,391,143	\$590,054
I	\$4,799,543	\$4,943,262	\$9,742,805	\$463,943
J	\$4,799,543	\$7,591,600	\$12,391,143	\$590,054
K	\$4,799,543	\$7,591,600	\$12,391,143	\$590,054
L	\$4,799,543	\$4,943,262	\$9,742,805	\$463,943
M	\$11,470,875	\$15,744,719	\$27,215,594	\$1,295,981
N	\$8,305,710	\$15,744,719	\$24,050,429	\$1,145,259
О	\$8,294,390	\$15,744,719	\$24,039,109	\$1,144,719
Total	\$91,421,184	\$103,188,946	\$194,610,130	\$9,267,149

MACROECONOMIC IMPACTS ON THE REGIONAL ECONOMY

The Regional Economic Models, Inc (REMI) PI+ v3 model was used to assess the socioeconomic impacts of the proposed rule.^{7,8} The model links the economic activities in the counties of Los Angeles, Orange, Riverside, and San Bernardino, and it is comprised of five interrelated blocks: 1) output and demand; 2) labor and capital; 3) population and labor force; 4) wages, prices, and costs; and 5) market shares.⁹

It should be noted that the REMI model is not designed to assess impacts on individual operations. The model was used to assess the impacts of the proposed project on various industries that make up the local economy. Cost impacts on individual operations were assessed outside of the REMI model and were aggregated to the 70-sector NAICS code level to be used as inputs into the REMI model.

Impact of Proposed Project

This assessment is performed relative to a baseline ("business as usual") forecast where the proposed project would not be implemented. The analysis assumed that the 15 affected facilities would finance the capital and installation costs of monitoring equipment at a 4% interest rate, and that these one-time costs are amortized and incurred over the 20-year useful life of the monitoring equipment.

Direct costs of the proposed project are used as inputs to the REMI model which uses this information to assess secondary and induced impacts for all the industries in the four-county economy on an annual basis over the 2025-2045 period. Direct effects of the proposed project include the site construction, equipment, communications, labor, and other costs discussed in the compliance cost section above.

While the compliance expenditures that are incurred by affected facilities would increase their cost of doing business, the purchase of required equipment and services would increase the sales and subsequent spending of businesses in various sectors, some of which may be located in South Coast AQMD's jurisdiction. Table 8 lists the 70-sector NAICS codes modeled in REMI that would incur either direct cost or direct benefit from compliance spending.

⁷ Regional Economic Modeling Inc. (REMI). Policy Insight® for the South Coast Area (70-sector model). Version 3. 2023.

REMI v3 has been updated based on The U.S. Economic Outlook for 2021-2023 from the University of Michigan's Research Seminar in Quantitative Economics (RSQE) release on May 21, 2021, The Long-Term Economic Projections from CBO (supplementing CBO's March 2021 report, The 2021 Long-Term Budget Outlook), and updated BEA data for 2020 (revised on May 27, 2021).

⁹ Within each county, producers are made up of 156 private non-farm industries and sectors, three government sectors, and a farm sector. Trade flows are captured between sectors as well as across the four counties and the rest of U.S. Market shares of industries are dependent upon their product prices, access to production inputs, and local infrastructure. The demographic/migration component has 160 ages/gender/race/ethnicity cohorts and captures population changes in births, deaths, and migration. (For details, please refer to REMI online documentation at http://www.remi.com/products/pi.).

Table 8
Industries Incurring and Benefitting from Compliance Costs/Spending

Source of Compliance Cost	REMI Industries Incurring Compliance Costs (NAICS)	REMI Industries Benefitting from Compliance Spending (NAICS)
Air Monitoring Station Container Site Preparation and Construction Monitoring Equipment Data System Technical Labor	Costs (NAICS) Petroleum and Coal	Capital: Fabricated Metal Product Manufacturing (332) Capital: Construction (23) Capital: Computer and Electronic Product Manufacturing (334) Capital: Wholesale Trade (42) Capital and Recurring: Professional, Scientific and Technical services (54)
South Coast AQMD Staff Labor	Products Manufacturing (324)	Capital and Recurring: State and Local Government (92)
Electricity	Chemical Manufacturing	Recurring: Utilities (22)
Site Lease	(325) Wholesale Trade (42)	Recurring: Varies, not modeled
Lavatory Rental	, ,	Recurring: Waste Management and Remediation Services (562)
Calibration and Maintenance		Recurring: Wholesale Trade (42)
Communications and IT		Recurring: Internet Publishing and Broadcasting; ISPs, Search Portals and Data Processing; Other Information Services (518-519)
Independent Audit		Recurring: Professional, Scientific and Technical Services (54)

Regional Job Impacts

When the compliance cost is annualized using a 4% real interest rate, the REMI model projects that there will be seven additional jobs on average over the 2025 – 2045 period relative to the baseline forecast. The State and Local Government, Professional, Scientific and Technical Services, and Computer and Electronic Product Manufacturing industries are expected to gain seven, seven, and one job, respectively on average relative to the baseline forecast. The anticipated job gains reflect the capital-intensive nature of the affected facilities, characterized by a substantial proportion of equipment/machinery relative to labor, and the relatively small compliance costs as a percentage of revenue. In contrast, the Professional, Scientific, and Technical Services industry

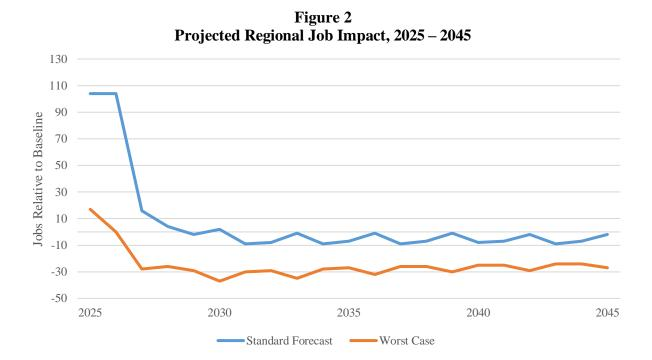
that will benefit from the proposed project is relatively labor-intensive, implying labor demand would respond more strongly to the resulting increase in demand for these services. In 2025 and 2026, the years when the Computer and Electronic Product Manufacturing, Construction, and Professional Scientific and Technical Services industries earn the most revenue, the REMI model projects that the regional economy would gain 104 jobs in each year relative to the baseline forecast. The REMI model also predicts a small gain of 16 jobs in the year 2027, followed by small net job changes, ranging from four job gains to nine foregone jobs, over the remainder of the forecast period. Table 9 presents the expected foregone or additional jobs at different years in the forecast period for the 10 industries with the greatest average annual job impacts. The "All Industries" row includes the full set of 70 industrial sectors modeled in the REMI software including the 10 selected industries presented in the table.

Table 9
Projected Job Impacts of PAR 1180 and PR 1180.1 for Select Industries by Year

Industry (NAICS)	2025	2030	2035	2040	2045	Annual Average (2025- 2045)	Baseline Number of Jobs (Average, 2025- 2045)	Percent Relative to Baseline
State and Local Government (92)	11	8	5	4	4	7	947,530	0.00%
Professional, Scientific and Technical Services (54)	22	11	3	3	6	7	966,231	0.00%
Computer and Electronic Product Manufacturing (334)	11	0	0	0	0	1	118,754	0.00%
Wholesale Trade (42)	5	1	1	0	0	1	415,153	0.00%
Warehousing and Storage (493)	1	-1	-1	-1	-1	-1	145,796	0.00%
Truck Transportation (484)	0	-1	-1	-1	-1	-1	107,084	0.00%
Petroleum and Coal Products Manufacturing (324)	0	-1	-1	-1	-1	-1	5,791	-0.02%
Chemical Manufacturing (325)	9	-6	-3	-2	-1	-2	42,806	0.00%
Construction (23)	0	-2	-2	-2	-2	-2	514,941	0.00%
Retail trade (44-45)	5	-4	-3	-2	-2	-2	802,514	0.00%
All Industries	104	2	-7	-8	-2	7	11,436,960	0.00%

Based on Abt Associate's 2014 recommendation to enhance socioeconomic analysis by testing major assumptions through conducting scenario analysis, this document contains an analysis of an alternative worst-case scenario where the affected facilities would purchase all feasible monitoring

equipment and services from providers located outside of the South Coast AQMD's jurisdiction. Electricity and South Coast AQMD staff labor revenues were included in this scenario, as these costs cannot reasonably be purchased from other suppliers located outside of South Coast AQMD's jurisdiction. In short, this alternative worst-case scenario only models the impacts of the costs of compliance with the proposed project with a small subset of the revenue realized by associated service providers. This hypothetical scenario is designed to test the sensitivity of the embedded assumptions in the REMI model about how compliance costs and revenues would be distributed inside and outside of South Coast AQMD's jurisdiction. In practice, construction and technical labor are likely to be provided by local companies. This worst-case scenario would result in an annual average of approximately 25 jobs foregone relative to the baseline scenario. The 25 jobs foregone represent 0.0002% of the average forecasted baseline jobs in the regional economy. Figure 2 presents the projected regional job impacts over the 2025–2045 period for both the standard and the worst-case forecasts.



Price Impact and Competitiveness

The impact of the proposed project on production costs and delivered prices in the region is not expected to be significant. According to the REMI Model, the proposed project is projected to increase the relative delivered price of products produced by the Petroleum and Coal Products Manufacturing industry by 0.009% on average over the forecast period, and a maximum of 0.012% in 2027. The relative cost of production for the Petroleum and Coal Products Manufacturing industry is forecasted to increase by 0.0010% on average relative to the baseline scenario, with a maximum increase of 0.013% occurring in 2027.

Given the small potential increase in delivered prices the proposed project is not expected to affect the ability of firms to compete with producers located outside of South Coast AQMD's jurisdiction. Further, the proposed project is also not expected to substantially affect the competitive positioning between firms within South Coast AQMD's jurisdiction, as the proposed project will affect all local producers similarly.

REFERENCES

Regional Economic Modeling Inc. (REMI). Policy Insight® for the South Coast Area (70-sector model). Version 3, 2023.

SBA Small Business and Standard Size https://www.sba.gov/sites/sbagov/files/2023-06/Table%20of%20Size%20Standards_Effective%20March%2017%2C%202023%20%282%29.pdf

2019 OEHHA Analysis of Refinery Chemical Emissions and Health Effects https://oehha.ca.gov/air/analysis-refinery-chemical-emissions-and-health-effects

South Coast AQMD Regulation III – Fees; and Proposed Amended Rule 1480 – Ambient Monitoring and Sampling of Meal Toxic Air Contaminants http://www.aqmd.gov/docs/default-source/planning/reg-iii/regiii-dsr-2022-040122-final-clean.pdf

July 2023 Quarterly Cost Indexes, Equipment – National average, Marshall Valuation Service cost manual, section 98, p. 7 https://www.corelogic.com

ATTACHMENT K



SUBJECT: NOTICE OF EXEMPTION FROM THE CALIFORNIA

ENVIRONMENTAL QUALITY ACT

PROJECT TITLE: PROPOSED AMENDED RULE 1180 - FENCELINE AND

COMMUNITY AIR MONITORING FOR PETROLEUM REFINERIES AND RELATED FACILITIES; PROPOSED RULE 1180.1 – FENCELINE AND COMMUNITY AIR MONITORING FOR OTHER REFINERIES; AND PROPOSED AMENDED RULE 1180 AND RULE 1180.1 FENCELINE AIR MONITORING PLAN

GUIDELINES

Pursuant to the California Environmental Quality Act (CEQA) Guidelines, the South Coast Air Quality Management District (South Coast AQMD), as Lead Agency, has prepared a Notice of Exemption pursuant to CEQA Guidelines Section 15062 – Notice of Exemption for the project identified above.

If the proposed project is approved, the Notice of Exemption will be filed for posting with the county clerks of Los Angeles, Orange, Riverside, and San Bernardino Counties. The Notice of Exemption will also be electronically filed with the State Clearinghouse of the Governor's Office of Planning and Research for posting on their CEQAnet Web Portal which may be accessed via the following weblink: https://ceqanet.opr.ca.gov/search/recent. In addition, the Notice of Exemption will be electronically posted on the South Coast AQMD's webpage which can be accessed via the following weblink: http://www.aqmd.gov/nav/about/public-notices/ceqanotices/notices-of-exemption/noe---year-2024.

NOTICE OF EXEMPTION FROM THE CALIFORNIA ENVIRONMENTAL QUALITY ACT (CEQA)

To: County Clerks for the Counties of Los From: South Coast Air Quality Management

Angeles, Orange, Riverside and San District

Bernardino; and Governor's Office of 21865 Copley Drive Planning and Research – State Clearinghouse Diamond Bar, CA 91765

Project Title: Proposed Amended Rule 1180 – Fenceline and Community Air Monitoring for Petroleum Refineries and Related Facilities, Proposed Rule 1180.1 – Fenceline and Community Air Monitoring for Other Refineries, and Proposed Amended Rule 1180 and Rule 1180.1 Fenceline Air Monitoring Plan Guidelines

Project Location: The proposed project is located within the South Coast Air Quality Management District's (South Coast AQMD) jurisdiction, which includes the four-county South Coast Air Basin (all of Orange County and the non-desert portions of Los Angeles, Riverside, and San Bernardino counties), and the Riverside County portion of the Salton Sea Air Basin and the non-Palo Verde, Riverside County portion of the Mojave Desert Air Basin.

Description of Nature, Purpose, and Beneficiaries of Project: Proposed Amended Rule 1180 (PAR 1180) applies to petroleum refineries that primarily produce transportation fuels, including gasoline, diesel, and jet fuel and facilities with operations related to petroleum refineries located on contiguous or adjacent properties (related facilities). Proposed Rule 1180.1 (PR 1180.1) applies to refineries that refine crude oil and/or alternative feedstocks that are not subject to PAR 1180. PAR 1180 and PR 1180.1 have been developed to: 1) address a lawsuit filed against South Coast AOMD (Los Angeles Superior Court, Case No. 22STCP04398) because of an exemption for refineries with capacities less than 40,000 barrels per day; 2) enhance air quality monitoring by requiring real-time monitoring for additional air pollutants for PAR 1180 and require real-time monitoring for criteria pollutants, toxic air containments, and other pollutants for PR 1180.1; and 3) improve data accessibility by the public. Specifically, PAR 1180 includes requirements for: 1) conducting air monitoring at additional facilities; 2) monitoring certain air pollutants identified in the Office of Environmental Health Hazard Assessment report, "Analysis of Refinery Chemical Emissions and Health Effects," finalized in March 2019, where feasible; 3) establishing notification thresholds for additional air pollutants; 4) conducting a specific cause analysis when air pollutants are detected above a notification threshold; 5) recovering community air monitoring costs via a fee schedule; 6) requiring an independent audit and corrective action plan for deficiencies identified by independent audit; and 7) providing additional specifications for compliance schedule, web-based fenceline data display and notification program, and quarterly reports. PAR 1180 also updates definitions and clarifies rule language. PR 1180.1 focuses on smaller refineries, which were previously exempted by Rule 1180, and implements community and fenceline air monitoring requirements similar to PAR 1180. In addition, Proposed Amended Rule 1180 and Rule 1180.1 Fenceline Air Monitoring Plan Guidelines includes updates for consistency with PAR 1180 and PR 1180.1. The monitoring features of the proposed project will provide information that will assist facility operators to detect air emission leaks early, so that the leaks or upset conditions can be quickly repaired and mitigated. Implementation of the proposed project will not result in quantifiable emission reductions, though indirect emissions benefits may be realized.

Public Agency Approving Project: Agency Carrying Out Project:

South Coast Air Quality Management District South Coast Air Quality Management District

Exempt Status:

CEQA Guidelines Section 15061(b)(3) – Common Sense Exemption

CEQA Guidelines Section 15306 – Information Collection

NOTICE OF EXEMPTION FROM CEQA (concluded)

Reasons why project is exempt: South Coast AQMD, as Lead Agency, has reviewed the proposed project (PAR 1180, PR 1180.1, and Proposed Amended Rule 1180 and Rule 1180.1 Fenceline Air Monitoring Plan Guidelines) pursuant to: 1) CEQA Guidelines Section 15002(k) – General Concepts, the three-step process for deciding which document to prepare for a project subject to CEQA; and 2) CEQA Guidelines Section 15061 – Review for Exemption, procedures for determining if a project is exempt from CEQA. Because the potential preparation of monitoring sites and installation of monitoring equipment may be achieved via minimal construction equipment, it can be seen with certainty that implementing the proposed project would not cause a significant adverse effect on the environment. Therefore, the proposed project is exempt from CEQA pursuant to CEQA Guidelines Section 15061(b)(3) – Common Sense Exemption. Further, the proposed project will enhance air quality monitoring and collect data and would not result in a serious or major disturbance to an environmental resource. Thus, the proposed project is categorically exempt from CEQA pursuant to CEQA Guidelines Section 15306 – Information Collection. Finally, there is no substantial evidence indicating that any of the exceptions to the categorical exemption pursuant to CEQA Guidelines Section 15300.2 apply to the proposed project.

Date When Project Will Be Considered for Approval (subject to change): South Coast AOMD Governing Board Public Hearing: January 5, 2024

CEQA Contact Person: Farzaneh Khalaj, Ph.D.	Phone Number: (909) 396-3022	Email: fkhalaj@aqmd.gov	Fax: (909) 396-3982
PAR 1180 and PR 1180.1 Contact Person:	Phone Number: (909) 396-2527	Email: mmoghani@aqmd.gov	Fax: (909) 396-3982
Mojtaba Moghani, Ph.D.	,		

Date Received for Filing: Signature:	(Signed and Dated Upon Board Approval)
--------------------------------------	--

Kevin Ni Acting Program Supervisor, CEQA Planning, Rule Development, and Implementation




Proposed Amended Rule 1180 (PAR 1180)

Fenceline and Community Air Monitoring for Petroleum Refineries and Related Facilities

Proposed Rule 1180.1 (PR 1180.1)

Fenceline and Community Air Monitoring for Other Refineries

Governing Board Meeting January 5, 2024



Background on South Coast AQMD Rule 1180

Rule 1180 was adopted in December 2017

Applicable to all major petroleum refineries

Requires facilities to:

- Conduct real-time fenceline monitoring
- Display-monitoring data and provide notifications when air pollutants are above thresholds
- Fund community air monitoring operated by South Coast AQMD

Intent is to measure air pollutants from the petroleum refineries at the fenceline and in surrounding communities



Fenceline and Community Monitoring



Consists of open path monitors, point source monitors, and data system



Monitors specific criteria pollutants and air toxics



Provides real-time or near real-time emissions data to the public



PAR 1180 and PR 1180.1 Rulemaking Process







Five Working Group Meetings starting January 2023

One CommunityWorking GroupMeeting



21+ Meetings with Stakeholders

- Community Steering Committee meeting with AB 617 community (WCWLB)



versions

Released Draft Documents:

- 1. PAR 1180
- 2. PR 1180.1
- 3. Fenceline Air

 Monitoring Plan

 Guidelines
- 4. Staff Report
- 5. Socioeconomic Impact Assessment





Public Workshop

- Daytime session
- Evening session to accommodate community participation

Need for PAR 1180 and PR 1180.1

Basis for Amendments

Lawsuit against South Coast AQMD in 2022

- Alleged violation of Health & Safety Code 42705.6 because of the 40,000 barrels per day exemption
- Settlement committed South Coast AQMD to hold Governing Board hearing on proposed amendment by January 5, 2024

Staff Proposal

- Amend Rule 1180 to remove 40,000 barrels per day exemption
- Adopt Proposed Rule 1180.1 to require similar air monitoring for three smaller refineries

Office of Environmental Health Hazard
Assessment (OEHHA) Released Final
Report on Petroleum Refinery Emissions in
2019



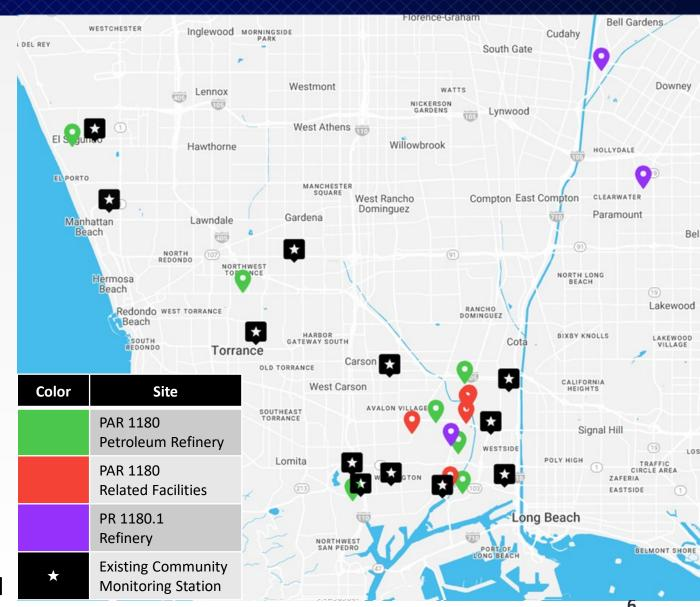
 Update refinery-related air pollutants to reflect final OEHHA report, where feasible

PAR 1180 and PR 1180.1 Applicability

- Ru se
 - Rule 1180 currently includes the seven major petroleum refineries
- 9
- PAR 1180 adds five petroleum related facilities :
- Two tank terminals
- Two hydrogen productions plants
- One sulfur recovery plant
- 9
- PR 1180.1 includes three smaller refineries
- Two asphalt refineries
- One refinery that processes alternative feedstocks



- Currently 12 community monitoring stations
- Map does not show new stations –
 locations must be identified and secured



Key New Requirements

Web-Based Fenceline Data Display and Notification Program

- Text-based notifications, in addition to email notifications
- Follow-up notifications if significant increase from initial notification
- Historical data available on webpage

Specific Cause Analysis

- Facility must determine cause if pollutant above notification threshold
- Corrective action and reinspection, if applicable

Independent Audit

- Third party audit once every three years
- If deficiencies, requires corrective action plan

Compliance Schedule

Submit a new or revised fenceline air monitoring plan (plan) after rule adoption

PAR 1180

Within seven months for a facility with an existing plan

PAR 1180 and PR 1180.1

Within 12 months for a facility without an existing plan

Complete installation and begin operation

PAR 1180

No later than 15 months after plan approval or partial approval

PR 1180.1

No later than 24 months after plan approval or partial approval



Resolution includes technology and applicability check-in

Status Update/ Technology Check-in



Evaluation by January 1, 2029, and every five years thereafter to assess:

- Need for monitoring equipment upgrades
- Availability of new real-time air monitoring technologies
- If additional facilities should be subject to Rule 1180 or Rule 1180.1

Estimated One-time Cumulative Capital Cost for Additional Air Monitoring Systems

PAR 1180 costs

- Existing refineries
 - Monitors for new air pollutants
- New related facilities
 - Fenceline monitoring systems
 - Two new community stations (One full station and one VOC/H2S)

PR 1180.1 costs

- Fenceline monitoring systems
- At least three new community monitoring stations

		eline toring	Community Monitoring			
	PAR 1180	PR 1180.1	PAR 1180	PR 1180.1		
Existing Facilities	\$5.5MM	N/A	\$4MM	N/A		
New Facilities	\$3.5MM	\$5MM	\$1.5M	\$3.5MM		
Total	Total \$14MN		ИМ \$9M			
Cost	\$23MM					

- Socioeconomic Impact Assessment Report indicates:
 - 104 jobs will be created annually in 2025 and 2026
 - 7 jobs will be created annually on average over 2025 to 2045

Key Remaining Issue #1

Stakeholders expressed concern with exemption for smaller terminals

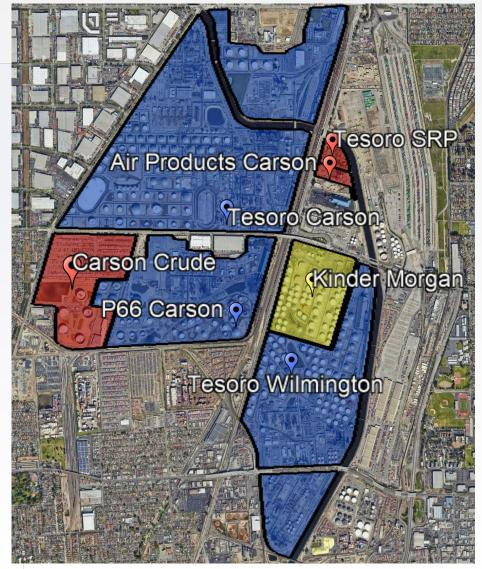
- Smaller terminals have low emissions potential
 - VOC emissions of 1-2 lbs/day
 - Smaller tanks than PR 1180 and PAR 1180.1 tanks
- Air monitoring systems in place on several sides of their fenceline operated by adjacent petroleum refineries
 - Community air monitoring stations in the neighborhood
- Tanks regulated under Rule 1178 and Rule 463
 - Required to perform optical gas imaging and other periodic monitoring



Key Remaining Issue #2

Kinder Morgan stated they should not be subject to Rule 1180 because they do not meet definition of "related facility"

- Rule 1180 defines a related facility as having more than 50 percent of product directly or indirectly to or from Rule 1180 petroleum refineries
- Kinder Morgan provided documentation shows they receive 45.8 percent of their product input directly from petroleum refineries
- Staff confirmed that a considerable quantity of product Kinder Morgan receives comes indirectly from Rule 1180 petroleum refineries through local terminals
- Kinder Morgan will have 12 months to either develop a fenceline air monitoring plan or definitively demonstrate they do not meet rule threshold



Key Remaining Issue #3

Stakeholders would like to exclude metal pollutants and pollutants not routinely measured above detection limits

- Metal pollutants are included in the 2019 OEHHA report as priority pollutants to monitor at petroleum refineries
- Metals are emitted at low levels but have high toxicity
 - Refineries report metals in their Annual Emission Reports
- Fenceline and community monitoring systems are intended to measure pollutant concentrations during routine and nonroutine operations
 - Air pollutant concentrations can be significantly higher during non-routine or upset conditions
 - High density populations located near the facility fenceline
 - Fenceline air monitoring systems need to be maintained to measure non-routine emissions



Staff Recommendations

Adopt the Resolution:



Determining that

- Proposed Amended Rule 1180;
- Proposed Rule 1180.1; and
- Proposed Amended Rule 1180 and Rule 1180.1 Fenceline Air Monitoring Plan Guidelines

are exempt from the requirements of the California Environmental Quality Act; and



- Amend Rule 1180 Fenceline and Community Air Monitoring for Petroleum Refineries and Related Facilities;
- Adopt Rule 1180.1 Fenceline and Community Air Monitoring for Other Refineries; and
- Amend the Rule 1180 and Rule 1180.1 Fenceline Air Monitoring Plan Guidelines



BOARD MEETING DATE: January 5, 2024 AGENDA NO. 15

PROPOSAL: Approve 4-Year Labor Agreement with Teamsters Local 911,

Approve Comparable Terms for Non-Represented Employees, and Approve Amendments to Agreements with Executive Officer and

General Counsel

SYNOPSIS: South Coast AQMD management and representatives of Teamsters

Local 911, representing the Technical & Enforcement and Office Clerical & Maintenance bargaining units, have reached agreement on a successor 4-year MOU. This action is to present the proposed agreement to the Board for approval. This action also requests Board approval to adopt comparable terms for non-represented employees through amendments to the South Coast AQMD *Administrative Code* and *Salary Resolution*, and to adopt amendments to agreements with the Executive Officer and the

General Counsel.

COMMITTEE: No Committee Review

RECOMMENDED ACTIONS:

- 1. Approve a 4-year agreement, January 1, 2024 December 31, 2027, for a successor Teamsters MOU, representing the Technical & Enforcement and Office Clerical & Maintenance bargaining units. Proposed changes to the current 2022-23 Teamsters MOU are shown in Attachment A. All other provisions remain unchanged in the successor MOU:
- 2. Approve amendments to the South Coast AQMD *Administrative Code* and *Salary Resolution* to effect comparable terms for non-represented employees. Proposed amendments are shown in Attachments B and C, respectively;
- 3. Approve amendments to Executive Management Agreements with the Executive Officer and the General Counsel for compensation increases. Proposed amendments are shown in Attachments D and E, respectively; and

4. Appropriate \$3.3M into the FY 2023-24 Budget from the General Fund Undesignated (Unassigned) Fund Balance for the first six months of the 4-year successor MOU and costs related to non-represented employees, Executive Officer, and General Counsel.

Wayne Nastri Executive Officer

AJO:mm

Background

The 2022-23 MOU between South Coast AQMD and Teamsters Local 911 (Teamsters), concerning the Technical & Enforcement and Office Clerical & Maintenance bargaining units, expired December 31, 2023. Management and Teamsters representatives have engaged in bargaining and have reached a tentative agreement for a successor MOU. The Teamsters bargaining unit members have voted to ratify the tentative agreement. A successor MOU requires adoption by the Governing Board to have full force and effect.

Comparable terms are being proposed for non-represented employees. Such employees include Confidential, Management, and Designated Deputies. In addition, amendments to agreements with the General Counsel and the Executive Officer (Executive Management Agreements) are being proposed.

Proposal

This action is to present the proposed 4-year successor Teamsters MOU to the Board for approval. The primary changes for a successor MOU include:

- A 4-year term, from January 1, 2024 to December 31, 2027;
- Across-the-board increases to base salary in each year (6%, 4%, 3%, and 2%), effective as of pay periods encompassing January 1 of 2024, 2025, 2026, and 2027, respectively;
- 2.5% increases to Salary Steps 6, 7, and 8, implemented in phases over the term;
- Increases for tuition reimbursement, bilingual pay, and hazard pay; and
- Changes to vacation sellback eligibility, work day schedule, Bereavement Leave, and recruitment procedures.

All provisions of the 2022-23 Teamsters MOU are incorporated in the proposed successor MOU, unless indicated otherwise herein. The revised provisions for the proposed 2024-2027 Teamsters MOU are shown in Attachment A.

Comparable terms for non-represented employees are also proposed for approval, and these changes, as well as revisions for clarification, are reflected in Attachments B and C. This action also proposes amendments to Executive Management Agreements for increases in salary and benefits, as set forth in Attachments D and E.

Resource Impacts

There is sufficient funding of \$3.3M available in the General Fund Undesignated (Unassigned) Fund Balance for the first six months of the 4-year successor MOU, comparable terms for non-represented employees, and the amendments to the Executive Management Agreements. Funding for the remaining term of the labor agreement and for costs related to non-represented employees and Executive Management Agreements will be requested in subsequent fiscal year budgets.

Attachments

- A. Proposed Terms for a Successor Teamsters MOU
- B. Proposed Administrative Code Amendments
- C. Proposed Salary Resolution Amendments
- D. Proposed Amendments to Agreement with Executive Officer
- E. Proposed Amendments to Agreement with General Counsel

ATTACHMENT A

SOUTH COAST AIR QUALITY MANAGEMENT DISTRICT

MEMORANDUM

OF

UNDERSTANDING

TECHNICAL AND ENFORCEMENT

AND

OFFICE CLERICAL AND MAINTENANCE

UNITS

January 1, 2022 2024 – **December 31, 2023 2027**

ARTICLE 3 SALARIES

Section 1. Salaries during the term of this contract will be those in effect on the start of the pay period encompassing January 1st of 2022 and 2023, as are listed in Appendices A (Technical & Enforcement) and B (Office Clerical & Maintenance). The salaries listed in Appendices A and B apply the following percentage increases and effective dates:

Beginning the pay period encompassing January 1, 2024, a 6% increase shall be applied to Salary Steps 1-8.

Beginning the pay period encompassing July 1, 2024, a 2.5% increase shall be applied to Salary Steps 6-8.

Beginning the pay period encompassing January 1, 2025, a 4% increase shall be applied to Salary Steps 1-8.

Beginning the pay period encompassing January 1, 2026, a 3% increase shall be applied to Salary Steps 1-8.

Beginning the pay period encompassing January 1, 2026, a 2.5% increase shall be applied to Salary Steps 7-8.

Beginning the pay period encompassing January 1, 2027, a 2% increase shall be applied to Salary Steps 1-8.

Beginning the pay period encompassing July 1, 2027, a 2.5% increase shall be applied to Salary Step 8.

WORK WEEK

Section 1. The work week shall consist of four 10-hour days within a 7 calendar day period. Work days will be Tuesday through Friday except that management may designate alternative work days for individual employees when operational needs require it. This work schedule shall be applied to all employees unless specifically exempted by management.

Employees may choose, subject to management approval, to start work as early as $6:30\underline{6}:00$ a.m. and to end work as late as $7:00\underline{7}:30$ p.m.

Employees shall be entitled to two paid 15-minute rest breaks (one during the first half of the shift and one during the second half of the shift) and a 30- minute unpaid meal period in a work day. The meal period must be scheduled to begin between the fourth hour of the shift and the sixth hour of the shift. Management reserves the right to schedule rest breaks and meal period times within the time frames described above. Rest breaks or meal periods may be scheduled outside of these time frames upon mutual agreement of the employee and management. A 60-minute unpaid meal period may be allowed upon mutual agreement of employee and management.

ARTICLE 13 HAZARD PAY

<u>Section 1.</u> With the exceptions noted in Sections 4 and 5 below, employees who are assigned by management to assist in a specific hazardous assignment, as determined by management, shall receive a daily bonus for such work for the number of days actually assigned to the hazardous assignment during a pay period as follows:

6	
	Effective
	6/25/90
1 day or any portion thereof	\$ <u>20</u> 10.00
2 days	\$ <u>40</u> 20.00
3 days	\$ <u>60</u> 30.00
4 days	\$ <u>80</u> 40.00
5 days	\$ <u>100</u> 50.00
6 days	\$ <u>120</u> 60.00
7 days	\$ <u>140</u> 70.00
8 days	\$ <u>160</u> 80.00
9 days	\$ <u>180</u> 90.00
10 days	\$ 200 100.00
10 days	\$ <u>200</u> 100.0

The hazard pay shall not constitute a part of the employee's base rate, but shall be a bonus for performing hazardous duties. Hazard pay shall be considered part of the regular rate for purposes of computing overtime.

Section 2. The bonus in Section 1 will be applied only when inspections or sampling activity occurs in an area where the wearing of breathing apparatus—South Coast AQMD-issued half-face or full-face air-purifying respirator is mandatory because concentrations of toxic materials may be at such a high level that there would be adverse health effects experienced by the employee without the use of such equipment.

ARTICLE 15 VACATIONS

Section 5. Time of Taking Vacations. Vacations may be taken in the year in which they are earned or in subsequent years. An employee may have more than 360 hours of accrued vacation through the end of the last pay period beginning in December. Employees whose vacation accrual balances exceed 360 hours by the end of the last pay period beginning in December may not accrue additional vacation until balances are lowered to 360 hours. Vacation accrual will resume at the beginning of the pay period immediately following the pay period in which the balance falls to 360 or less. Employees will be paid for all accrued vacation time at termination.

A Technical and Enforcement employee who has 360 hours of current and deferred vacation will be allowed to sell back up to 40 hours of vacation providing the employee has taken off at least 80 hours of vacation in the prior 12 months.

An Office Clerical and Maintenance employee who has 180 hours of current and deferred vacation will be allowed to sell back up to 40 hours of vacation, providing the employee has taken off at least 40 hours in the prior 12 months.

Once an employee has sold back vacation time, hethe employee may not do so again for another 26 biweekly pay periods. Employees hired after January 1, 2006, are not eligible to sell back vacation.

ARTICLE 16

<u>Fringe Benefit Administration</u> Section 5.

Skill-Based Pay. Employees hired after January 1, 2006, are not eligible to receive monthly skill-based pay. They are, however, eligible for bilingual pay in accordance with prevailing policy.

Bilingual pay is a flat-rate of \$25 per pay period, not part of the base pay, if there was use of a language skill at least once by the employee during the pay period. Eligibility and approval for bilingual pay is set forth in the South Coast AQMD Skill-Based Pay Plan.

GROUP INSURANCE

(Health, Dental, Life and Vision Insurance)

<u>Section 2</u>. The total monthly contribution to be paid by <u>South Coast AQMD</u> for health, dental, life and vision insurance for employees shall be an amount not to exceed \$1,4011,912.00.

<u>Section 3</u>. SCAQMD shall pay an additional amount of \$385.00 per month on behalf of each bargaining unit member directly to the health insurance providers, resulting in a reduction of premiums paid by employees.

Section 7. No earlier than September 10, 2022August 1, 2024, August 1, 2025, August 1, 2026, and September 10, 2023August 1, 2027, the parties agree to a reopener of Article 17, Sections 2 and 3 of the MOU for purposes of discussing potential health insurance premium increases effective January 1, 2023, January 1, 2026, January 1, 2027, and January 1, 20242028, respectively.

ARTICLE 20

IRS SECTION 125 PROGRAM

IRS Section 125.

AQMD will establish an IRS Section 125 Program, which permits employees, under existing law, to use pre-tax dollars for premium conversion, medical reimbursements, and/or dependent care expenses. Effective calendar year 2013, the maximum amount of pay that can be redirected, tax free, to a flexible spending account for health care reimbursement is \$2,500; this amount is subject to change pursuant to federal law in calendar year 2014. The maximum amount of pay that can be redirected, tax free, to a flexible spending account for health care reimbursement is the maximum allowed by federal law for each calendar year.

BEREAVEMENT LEAVE

Section 1. Apart from full-pay sick leave provisions, any employee employed in a full-time permanent position who is compelled to be absent from duty because of the death of his or her father, mother, stepfather, stepmother, stepsiblings, mother-in-law, father-in-law, Chapter I – Page 27 sister or sister-in-law, brother or brother-inlaw, spouse, children or stepchildren, grandmother or grandmother-in-law, grandfather or grandfather-in-law. grandchildren, or domestic partner (subject to South Coast AOMD domestic partner certification requirements) shall in any fiscal year, for each occurrence, be allowed the time necessary to be absent from work for up to five (5) working days of bereavement leave, of which three (3) working days shall be paid at regular pay. If out of town travel is required, up to four (4) working days shall be paid at regular pay. Any remaining bereavement leave taken for a family member shall be unpaid; however, the employee may choose to use any available leave hours for this time off.:

Employees are not required to take bereavement leave on consecutive days. Any bereavement leave taken shall be completed within six (6) months of the family member's date of death.

South Coast AQMD may require reasonable proof, documentation, satisfactory to South Coast AQMD, of such absence upon return and before payment is made within ninety (90) days of the first day of bereavement leave, that the absence was due to such cause. South Coast AQMD shall maintain the confidentiality of any documentation of a family member's death.

(Administrative Code, Section 162, "Employee Parking")

EMPLOYEE PARKING

<u>Section 1</u>. <u>South Coast AQMD shall, consistent with its present practice, provide free employee parking as far as practicable at South Coast AQMD District owned and leased facilities.</u>

Section 2. Once a month, bargaining unit employees who rideshare and who qualify under rules in effect in the 1988-1991 MOU, except those designated by management as ineligible because of their SCAQMD vehicle assignments, will be paid \$25. All employees are eligible to receive either this payment or rideshare incentive payments

ARTICLE 27 TRAINING

Section 2. Tuition Reimbursement. The objective of the program is to aid employees in career development within the scope of South Coast AOMD service. The Executive Officer, or designee, shall administer South Coast AQMD's Tuition Reimbursement Program. Tuition reimbursement will apply to any class taken to qualify for a degree, if that degree is pursued to meet the minimum requirements for another classification for which the employee plans to apply. Classes that are job related or of benefit to South Coast AQMD will be reimbursed whether or not they apply to a degree. Applications for tuition reimbursement must be reviewed and approved by the employee's director. An employee of South Coast AQMD, who has been appointed to a full-time permanent position, is eligible to apply for tuition reimbursement. Employees must successfully pass courses with a grade of "C" or better (or a "pass", if a "pass/no pass" system) in order to be reimbursed. Effective for classes beginning February 14, 1997 to December 31, 2017, employees eligible for tuition reimbursement shall be entitled to receive a maximum of \$1,250 per calendar year. Under no condition will the amount exceed \$1,250 per calendar year. Effective for classes beginning January 1, 2018, or later, eEmployees eligible for tuition reimbursement shall be entitled to receive a maximum of \$2,2505,000 per calendar year. Under no condition will the amount exceed \$2,2505,000 per calendar year. The necessary financing for reimbursement of employees shall be determined by South Coast AQMD's Board in the annual budget.

RENEGOTIATION

<u>Section 1.</u> The parties shall commence renegotiations under the terms of this Agreement, no later than September 1, <u>20232027</u>.

ARTICLE 44 TERM OF MOU

Section 1. The term of this MOU shall commence on January 1, $\frac{20222024}{2027}$, and shall continue for the period through December 31, $\frac{20232027}{2027}$.

Section 2. All contract changes except salary adjustments are to be effective the beginning of the first pay period following the adoption of this Agreement by South Coast AQMD's Governing Board, unless otherwise stated.

Section 7. Certification Procedures—Rule of Five.

<u>Certification of candidates from an Eligible List to the appointing authority will be made as follows:</u>

- a. Rule of Five. To establish an Eligible List, candidates are ranked according to score from an examination procedure.

 Certification will be made on the basis of the top five names on the Eligible List for the first vacancy, plus one additional name for each additional vacancy. If there are multiple vacancies, the appointing authority will make selections for each successive position from the five names currently at the top of the list.
- <u>b.</u> Banding Method. To establish an Eligible List, candidates are banded into groups according to score. Certification will be made from bands on the Eligible List, starting with Band 1. Additional band(s) may be certified for additional vacancies.
 - <u>Certification using the Banding Method may only be applied to entry-level recruitment processes.</u>
- c. If a certified candidate referred to the appointing authority declines a request for an interview for a specific vacancy, the appointing authority will be referred a replacement candidate(s), in accordance with the applicable certification process.

Section 10. Recruitment Committee. A committee will be established to discuss recruitment issues and to provide recommendations to the Executive Officer. The committee shall consist of two representatives of each of the Teamster bargaining units, the Human Resources manager over recruitment, and two management representatives. Recommendations will be given to the Executive Officer no later than February, 1, 2006.

Recruiting and Development Committee

The Recruitment and Development Committee will continue to meet on at least on a quarterly basis to discuss various matters relating to recruitment and professional development, including but

not limited to: testing methods, training programs, reclassification studies, and personnel system procedures. The Committee consists of up to 2 members from each Teamsters bargaining unit, the union's business representative, and HR staff from the Recruitment and Labor Relations/Benefits units.

ARTICLE 48

TELECOMMUTING SUBCOMMITTEE

A joint labor-management teleworking committee has been established. A teleworking program was established on January 1, 2019 by the Executive Officer. Beginning the first quarter of 2021, the committee will meet to discuss potential changes to the Telework Program. The committee will make a recommendation to the Executive Officer on proposed changes to the Telework Program's requirements and procedures.

TELEWORK PROGRAM

Employees in the OCM and T&E Units are eligible to participate in the South Coast AQMD Telework Program set forth in Administrative Policy & Procedure No. 46. The Union is entitled to representation (2 per Unit and the Union Business Agent) on the joint labor/management Telework Committee established to review the Program's effectiveness and to consider changes to the Program.

Field Staff in these Units are subject to the South Coast AQMD Telework Policy for Field Staff, in effect as of October 18, 2022, or may be eligible to participate in Administrative Policy & Procedure No. 46.

All bargaining unit employees are eligible for the telework rideshare stipend under the South Coast AQMD Rideshare Program.

APPENDIX A
TECHNICAL & ENFORCEMENT
EFFECTIVE JANUARY 1, 2022

	Approximate	Approximate	Approximate	Approximate	Approximate	Approximate	Approximate	Approximate
TO A	Annual	Annual	Annual	Annual	Annual	Annual	Annual	Annual
<u>Title</u>	1 st -Step	2 nd Step	3 rd Step	4 th -Step	5 th -Step	6 th -Step	7 th -Step	8th Step
AQ Inspector	\$50,367	\$53,145	\$56,075	\$59,158	\$62,425	\$64,297	\$66,226	\$68,213
AQ Inspector I	\$52,962	\$55,892	\$58,945	\$62,180	\$65,599	\$67,568	\$69,595	\$71,683
AQ Inspector II	\$66,759	\$70,422	\$74,299	\$78,389	\$82,694	\$85,174	\$87,730	\$90,361
AQ Inspector III	\$73,048	\$77,046	\$81,289	\$85,746	\$90,447	\$93,161	\$95,956	\$98,834
AQ Instrument Specialist I	\$61,326	\$64,714	\$68,255	\$72,010	\$75,978	\$78,257	\$80,605	\$83,023
AQ Instrument Specialist II	\$66,759	\$70,422	\$74,299	\$78,389	\$82,694	\$85,174	\$87,730	\$90,361
Asst. AQ Instrument Specialist	\$50,367	\$53,145	\$56,075	\$59,158	\$62,425	\$64,297	\$66,226	\$68,213
Asst. Computer Operator	\$43,682	\$46,094	\$48,627	\$51,313	\$54,122	\$55,745	\$57,417	\$ 59,140
Asst. Info. Tech. Specialist	\$48,047	\$50,703	\$53,481	\$56,411	\$59,525	\$61,311	\$63,150	\$65,044
Asst. Programmer	\$55,098	\$58,120	\$61,326	\$64,684	\$68,255	\$70,303	\$72,412	\$74,584
Graphic Arts Illustrator I	\$46,826	\$49,421	\$52,138	\$55,007	\$58,029	\$ 59,770	\$61,563	\$63,410
Graphic Arts Illustrator II	\$52,290	\$55,190	\$58,212	\$61,417	\$64,806	\$66,750	\$68,752	\$70,815
Info. Tech. Supervisor	\$92,261	\$96,885	\$101,724	\$106,810	\$112,174	\$115,539	\$119,006	\$122,576
Information Tech. Specialist I	\$51,130	\$53,939	\$56,930	\$60,044	\$63,340	\$65,241	\$67,198	\$69,214
Information Tech. Specialist II	\$62,547	\$65,996	\$69,598	\$73,444	\$77,474	\$79,798	\$82,192	\$84,657
Investigator	\$77,962	\$82,236	\$86,753	\$91,546	\$96,552	\$99,449	\$102,432	\$105,505
Laboratory Technician	\$53,206	\$56,136	\$59,219	\$62,486	\$65,935	\$67,914	\$69,951	\$72,049
Meteorologist Technician	\$71,765	\$75,703	\$79,885	\$84,281	\$88,921	\$91,589	\$94,336	\$97,166
Paralegal	\$62,241	\$65,660	\$69,262	\$73,078	\$77,107	\$79,421	\$81,804	\$84,258
Prin. AQ Instrument Specialist	\$81,137	\$85,594	\$90,325	\$95,270	\$100,520	\$103,536	\$106,642	\$109,842
Programmer	\$65,782	\$69,415	\$73,231	\$77,260	\$81,503	\$83,948	\$86,466	\$89,060
Programmer Analyst	\$77,535	\$81,808	\$86,296	\$91,057	\$96,064	\$98,946	\$101,914	\$104,972

APPENDIX A TECHNICAL & ENFORCEMENT EFFECTIVE JANUARY 1, 2022

	Approximate	Approximate	Approximate	Approximate	Approximate	Approximate	Approximate	Approximate
<u>Title</u>	Annual 1st Step	Annual 2 nd Step	Annual 3 rd Step	Annual 4 th -Step	Annual 5 th -Step	Annual 6 th -Step	Annual 7 th Step	Annual 8 th -Step
Sr. AQ Instrument Specialist	\$73,048	\$77,046	\$81,289	\$85,746	\$90,447	\$93,161	\$95,956	\$98,834
Sr. Information Tech. Specialist	\$77,535	\$81,808	\$86,296	\$91,057	\$96,064	\$98,946	\$101,914	\$104,972
Sr. Paralegal	\$67,614	\$71,338	\$75,245	\$79,397	\$83,762	\$86,275	\$88,863	\$91,529
Sr. Public Affairs Specialist	\$74,813	\$78,913	\$83,260	\$87,822	\$92,630	\$95,178	\$97,796	\$100,485
Supv. AQ Inspector	\$81,137	\$85,594	\$90,325	\$95,270	\$100,520	\$103,536	\$106,642	\$109,842
Supv. Investigator	\$82,968	\$87,547	\$92,340	\$97,437	\$102,779	\$105,863	\$109,039	\$112,310
Transportation Plan Reviewer	\$57,937	\$61,112	\$64,470	\$68,011	\$71,765	\$73,918	\$76,136	\$78,420

APPENDIX A
TECHNICAL & ENFORCEMENT
EFFECTIVE JANUARY 1, 2023

	Approximate	Approximate	Approximate	Approximate	Approximate	Approximate	Approximate	Approximate
Title	Annual 1st Step	Annual 2 nd Step	Annual 3 rd Step	Annual 4 th Step	Annual 5 th Step	Annual 6 th -Step	Annual 7 th Step	Annual 8 th Step
AQ Inspector	\$51,878	\$54,739	\$57,758	\$60,933	\$64,297	\$66,226	\$68,213	\$70,259
AQ Inspector I	\$54,551	\$57,569	\$60,713	\$64,046	\$ 67,567	\$69,595	\$71,683	\$73,833
AQ Inspector II	\$68,762	\$72,535	\$76,528	\$ 80,741	\$85,174	\$87,729	\$90,361	\$ 93,072
AQ Inspector III	\$75,239	\$79,358	\$83,728	\$88,318	\$93,160	\$95,956	\$98,834	\$101,799
AQ Instrument Specialist I	\$63,165	\$66,655	\$70,303	\$74,170	\$78,257	\$80,605	\$83,023	\$85,514
AQ Instrument Specialist II	\$68,762	\$72,535	\$76,528	\$80,741	\$85,174	\$87,729	\$90,361	\$93,072
Asst. AQ Instrument Specialist	\$51,878	\$54,739	\$57,758	\$60,933	\$64,297	\$66,226	\$68,213	\$70,259
Asst. Computer Operator	\$44,992	\$47,476	\$50,086	\$52,853	\$55,745	\$57,417	\$59,140	\$60,914
Asst. Info. Tech. Specialist	\$49,488	\$52,224	\$55,085	\$58,104	\$61,310	\$63,150	\$65,044	\$66,996
Asst. Programmer	\$56,752	\$59,864	\$63,165	\$66,624	\$70,303	\$72,412	\$74,584	\$76,822
Graphic Arts Illustrator I	\$48,231	\$50,903	\$53,702	\$56,657	\$59,770	\$61,563	\$63,410	\$65,312
Graphic Arts Illustrator II	\$53,859	\$56,846	\$59,958	\$63,260	\$66,750	\$68,752	\$70,815	\$72,939
Info. Tech. Supervisor	\$95,028	\$99,791	\$104,776	\$110,015	\$115,539	\$119,006	\$122,576	\$126,253
Information Tech. Specialist I	\$52,664	\$55,557	\$58,638	\$61,845	\$65,241	\$67,198	\$69,214	\$71,291
Information Tech. Specialist II	\$64,423	\$67,976	\$71,686	\$75,648	\$79,798	\$82,192	\$84,657	\$87,197
Investigator	\$80,301	\$84,703	\$89,356	\$94,292	\$99,449	\$102,432	\$105,505	\$108,670
Laboratory Technician	\$54,802	\$57,820	\$60,996	\$64,360	\$67,913	\$69,951	\$72,049	\$74,211
Meteorologist Technician	\$73,918	\$77,974	\$82,282	\$86,809	\$91,588	\$94,336	\$97,166	\$100,081
Paralegal	\$64,109	\$67,630	\$71,340	\$75,270	\$79,421	\$81,804	\$84,258	\$86,786
Prin. AQ Instrument Specialist	\$83,571	\$88,161	\$93,035	\$98,128	\$103,536	\$106,642	\$109,842	\$113,137
Programmer	\$67,756	\$71,497	\$75,428	\$79,578	\$83,948	\$86,466	\$89,060	\$91,732
Programmer Analyst	\$79,861	\$84,263	\$88,884	\$93,789	\$98,946	\$101,914	\$104,972	\$108,121

APPENDIX A TECHNICAL & ENFORCEMENT EFFECTIVE JANUARY 1, 2023

	Approximate	Approximate	Approximate	Approximate	Approximate	Approximate	Approximate	Approximate
TTV 4	Annual	Annual	Annual	Annual	Annual	Annual	Annual	Annual oth Gr
<u>Title</u>	1 st Step	2 nd -Step	3 rd -Step	4 th -Step	5 th -Step	6 th -Step	7 th -Step	8 th -Step
Sr. AQ Instrument Specialist	\$75,239	\$79,358	\$83,728	\$88,318	\$93,160	\$95,956	\$98,834	\$101,799
Sr. Information Tech. Specialist	\$79,861	\$84,263	\$88,884	\$93,789	\$98,946	\$101,914	\$104,972	\$108,121
Sr. Paralegal	\$69,642	\$73,478	\$77,503	\$81,779	\$86,275	\$88,863	\$91,529	\$94,274
Sr. Public Affairs Specialist	\$77,058	\$81,281	\$85,757	\$90,456	\$95,410	\$98,034	\$100,730	\$103,500
Supv. AQ Inspector	\$83,571	\$88,161	\$93,035	\$98,128	\$103,536	\$106,642	\$109,842	\$113,137
Supv. Investigator	\$85,457	\$90,173	\$95,110	\$100,361	\$105,863	\$109,039	\$112,310	\$115,679
Transportation Plan Reviewer	\$59,675	\$62,945	\$66,404	\$70,051	\$73,918	\$76,136	\$78,420	\$80,772

Title	Approximate Annual 1 st Step	Approximate Annual 2nd Step	Approximate Annual 3rd Step	Approximate Annual 4 th Step	Approximate Annual 5th Step	Approximate Annual 6 th Step	Approximate Annual 7th Step	Approximate Annual 8 th Step
Accounting Technician	\$48,124	\$50,779	\$53,578	\$56,524	\$59,645	\$61,435	\$63,278	\$65,176
Administrative Assistant I	\$43,341	\$45,733	\$48,241	\$50,895	\$53,695	\$55,306	\$56,965	\$58,674
Administrative Assistant II	\$56,195	\$59,277	\$62,545	\$65,966	\$69,573	\$71,487	\$73,453	\$75,473
Building Supervisor	\$60,666	\$64,020	\$67,549	\$71,253	\$75,161	\$77,416	\$79,738	\$82,131
Career Development Intern	\$34,278	\$35,874	\$37,470					
Contracts Assistant	\$43,341	\$45,733	\$48,241	\$50,895	\$53,695	\$55,306	\$56,965	\$58,674
Data Technician	\$45,674	\$48,183	\$50,837	\$53,608	\$56,583	\$58,280	\$60,028	\$61,829
Deputy Clerk	\$44,070	\$46,491	\$49,058	\$51,741	\$54,599	\$56,237	\$57,924	\$59,662
Deputy Clerk/Transcriber	\$48,474	\$51,128	\$53,958	\$56,932	\$60,053	\$61,855	\$63,710	\$65,622
District Storekeeper	\$46,433	\$48,999	\$51,683	\$54,541	\$57,545	\$59,271	\$61,050	\$62,881
Facilities Services Specialist	\$48,853	\$51,537	\$54,395	\$57,370	\$60,520	\$62,335	\$64,205	\$66,132
Facilities Services Technician	\$53,403	\$56,349	\$59,441	\$62,707	\$66,178	\$68,164	\$70,209	\$72,315
Fiscal Assistant	\$38,995	\$41,124	\$43,399	\$45,762	\$48,299	\$49,748	\$51,240	\$52,777
Fleet Services Supervisor	\$49,962	\$52,732	\$55,620	\$58,683	\$61,920	\$63,777	\$65,690	\$67,661
Fleet Services Worker I	\$37,478	\$39,549	\$41,708	\$44,012	\$46,433	\$47,825	\$49,260	\$50,738
Fleet Services Worker II	\$42,816	\$45,178	\$47,657	\$50,282	\$53,024	\$54,615	\$56,254	\$57,941
General Maintenance Helper	\$37,916	\$40,016	\$42,203	\$44,537	\$46,987	\$48,396	\$49,848	\$51,344
General Maintenance Worker	\$56,174	\$59,266	\$62,532	\$65,974	\$69,591	\$71,679	\$73,829	\$76,044
Legislative Assistant	\$60,788	\$64,148	\$67,662	\$71,392	\$75,245	\$77,314	\$79,440	\$81,625
Mail / Subscription Services Clerk	\$37,478	\$39,549	\$41,708	\$44,012	\$46,433	\$47,825	\$49,260	\$50,738
Mail / Subscription Services Supv.	\$46,345	\$48,883	\$51,595	\$54,424	\$57,399	\$59,121	\$60,894	\$62,721
Office Assistant	\$37,478	\$39,549	\$41,708	\$44,012	\$46,433	\$47,825	\$49,260	\$50,738
Offset Press Operator	\$44,741	\$47,220	\$49,816	\$52,557	\$55,445	\$57,108	\$58,822	\$60,586
Payroll Technician	\$44,420	\$46,841	\$49,437	\$52,149	\$55,007	\$56,657	\$58,357	\$60,108
Prin. Office Assistant	\$51,099	\$53,899	\$56,874	\$59,995	\$63,291	\$65,189	\$67,145	\$69,159
Print Shop Duplicator	\$38,995	\$41,124	\$43,399	\$45,762	\$48,299	\$49,748	\$51,240	\$52,777
Print Shop Supervisor	\$53,024	\$55,941	\$59,032	\$62,270	\$65,682	\$67,653	\$69,682	\$71,772

	Approximate Annual	Approximate Annual	Approximate Annual					
<u>Title</u>	1 st -Step	2 nd Step	3 rd Step	4 th Step	5 th Step	6 th Step	7 th Step	8th Step
Purchasing Assistant	\$50,078	\$52,820	\$55,737	\$58,799	\$62,037	\$63,898	\$65,815	\$67,789
Purchasing Supervisor	\$64,603	\$68,161	\$71,895	\$75,861	\$80,032	\$82,433	\$84,906	\$87,453
Sr. Deputy Clerk	\$53,170	\$56,087	\$59,178	\$62,445	\$65,857	\$67,833	\$69,868	\$71,964
Sr. Fiscal Assistant	\$43,341	\$45,733	\$48,241	\$50,895	\$53,695	\$55,306	\$56,965	\$58,674
Sr. Office Assistant	\$41,737	\$44,041	\$46,462	\$49,028	\$51,712	\$53,264	\$54,862	\$56,507
Staff Assistant	\$44,887	\$47,366	\$49,962	\$52,703	\$55,620	\$57,289	\$59,007	\$60,778
Stock Clerk	\$37,478	\$39,549	\$41,708	\$44,012	\$46,433	\$47,825	\$49,260	\$50,738
Supv. Office Assistant	\$46,345	\$48,883	\$51,595	\$54,424	\$57,399	\$59,121	\$60,894	\$62,721
Technical Writer	\$57,282	\$60,432	\$63,757	\$67,257	\$70,961	\$73,088	\$75,281	\$77,538

Title	Approximate Annual 1 st Step	Approximate Annual 2nd Step	Approximate Annual 3 rd Step	Approximate Annual 4 th -Step	Approximate Annual 5th Step	Approximate Annual 6 th Step	Approximate Annual 7 th Step	Approximate Annual 8 th -Step
Accounting Technician	\$ 49,568	\$52,302	\$55,186	\$ 58,220	\$61,434	\$ 63,278	\$65,176	\$67,131
Administrative Assistant I	\$44,641	\$47,105	\$49,688	\$52,422	\$55,306	\$56,965	\$58,674	\$60,434
Administrative Assistant II	\$57,881	\$61,056	\$64,421	\$67,946	\$71,660	\$73,631	\$75,656	\$77,737
Building Supervisor	\$62,486	\$65,940	\$69,575	\$73,391	\$77,416	\$79,738	\$82,131	\$84,595
Career Development Intern	\$35,307	\$36,951	\$38,594					
Contracts Assistant	\$44,641	\$47,105	\$49,688	\$52,422	\$55,306	\$56,965	\$58,674	\$60,434
Data Technician	\$47,045	\$49,628	\$52,362	\$55,216	\$58,280	\$60,028	\$61,829	\$63,684
Deputy Clerk	\$45,392	\$47,886	\$50,52 9	\$53,293	\$56,237	\$57,924	\$59,662	\$61,452
Deputy Clerk/Transcriber	\$49,929	\$52,662	\$55,576	\$58,640	\$61,855	\$63,710	\$65,622	\$67,590
District Storekeeper	\$47,826	\$50,469	\$53,233	\$56,177	\$59,271	\$61,050	\$62,881	\$64,768
Facilities Services Specialist	\$50,319	\$53,083	\$56,027	\$59,091	\$62,336	\$64,205	\$66,132	\$68,116
Facilities Services Technician	\$55,005	\$58,040	\$61,224	\$64,589	\$68,163	\$70,209	\$72,315	\$74,485
Fiscal Assistant	\$40,165	\$42,358	\$44,701	\$47,135	\$49,748	\$51,240	\$52,777	\$54,361
Fleet Services Supervisor	\$51,461	\$54,315	\$57,289	\$60,443	\$63,777	\$65,690	\$67,661	\$69,691
Fleet Services Worker I	\$38,603	\$40,736	\$42,959	\$45,332	\$47,826	\$49,260	\$50,738	\$52,260
Fleet Services Worker II	\$44,100	\$46,534	\$49,087	\$51,791	\$54,615	\$56,254	\$57,941	\$59,679
General Maintenance Helper	\$39,054	\$41,217	\$43,470	\$45,873	\$48,396	\$49,848	\$51,344	\$52,884
General Maintenance Worker	\$57,859	\$61,044	\$64,408	\$67,953	\$71,678	\$73,829	\$76,044	\$78,325
Legislative Assistant	\$62,611	\$66,072	\$69,692	\$73,533	\$77,502	\$79,633	\$81,823	\$84,073
Mail / Subscription Services Clerk	\$38,603	\$40,736	\$42,959	\$45,332	\$47,826	\$49,260	\$50,738	\$52,260
Mail / Subscription Services Supv.	\$47,735	\$50,349	\$53,143	\$56,057	\$59,121	\$60,894	\$62,721	\$64,603
Office Assistant	\$38,603	\$40,736	\$42,959	\$45,332	\$47,826	\$49,260	\$50,738	\$52,260
Offset Press Operator	\$46,083	\$48,637	\$51,310	\$54,134	\$57,108	\$58,822	\$60,586	\$62,404
Payroll Technician	\$45,753	\$48,246	\$50,920	\$53,714	\$56,658	\$58,357	\$60,108	\$61,911
Prin. Office Assistant	\$52,632	\$55,516	\$58,580	\$61,795	\$65,190	\$67,145	\$69,159	\$71,234
Print Shop Duplicator	\$40,165	\$42,358	\$44,701	\$47,135	\$49,748	\$51,240	\$52,777	\$54,361
Print Shop Supervisor	\$54,615	\$57,619	\$60,803	\$64,138	\$67,653	\$69,682	\$71,772	\$73,926

	Approximate Annual	Approximate Annual	Approximate Annual	Approximate Annual	Approximate Annual	Approximate Annual	Approximate Annual	Approximate Annual
<u>Title</u>	1 st -Step	2 nd Step	3 rd -Step	4 th -Step	5 th -Step	6 th -Step	7 th Step	8 th -Step
Purchasing Assistant	\$51,58 1	\$54,405	\$57,409	\$60,563	\$63,898	\$65,815	\$67,789	\$69,823
Purchasing Supervisor	\$66,541	\$70,206	\$74,052	\$78,137	\$82,433	\$84,906	\$87,453	\$90,077
Sr. Deputy Clerk	\$54,765	\$57,769	\$60,954	\$64,318	\$67,833	\$69,868	\$71,964	\$74,123
Sr. Fiscal Assistant	\$44,641	\$47,105	\$49,688	\$52,422	\$55,306	\$56,965	\$58,674	\$60,434
Sr. Office Assistant	\$42,989	\$45,362	\$47,856	\$50,499	\$53,263	\$54,862	\$56,507	\$58,203
Staff Assistant	\$46,233	\$48,787	\$51,461	\$54,284	\$ 57,289	\$59,007	\$60,778	\$62,601
Stock Clerk	\$38,603	\$40,736	\$42,959	\$45,332	\$47,826	\$49,260	\$50,738	\$52,260
Supv. Office Assistant	\$47,735	\$50,349	\$53,143	\$56,057	\$59,121	\$60,894	\$62,721	\$64,603
Technical Writer	\$59,001	\$62,245	\$65,670	\$69,275	\$73,090	\$75,280	\$77,539	\$79,864

Position Title	Step 1	Step 2	Step 3	Step 4	Step 5	Step 6	Step 7	<u>Step 8</u>
Air Quality Inspector	\$54,991	<u>\$58,024</u>	\$61,223	\$64,589	<u>\$68,155</u>	\$70,199	<u>\$72,305</u>	<u>\$74,475</u>
Air Quality Inspector I	<u>\$57,824</u>	<u>\$61,023</u>	<u>\$64,356</u>	<u>\$67,889</u>	<u>\$71,621</u>	<u>\$73,770</u>	<u>\$75,983</u>	<u>\$78,263</u>
Air Quality Inspector II	<u>\$72,888</u>	<u>\$76,887</u>	<u>\$81,120</u>	<u>\$85,586</u>	<u>\$90,285</u>	\$92,993	<u>\$95,783</u>	<u>\$98,657</u>
Air Quality Inspector III	<u>\$79,753</u>	<u>\$84,119</u>	\$88,752	\$93,618	<u>\$98,750</u>	<u>\$101,713</u>	<u>\$104,764</u>	<u>\$107,907</u>
Air Quality Instrument Specialist I	<u>\$66,955</u>	<u>\$70,655</u>	<u>\$74,521</u>	<u>\$78,620</u>	<u>\$82,953</u>	<u>\$85,441</u>	<u>\$88,005</u>	<u>\$90,645</u>
Air Quality Instrument Specialist II	<u>\$72,888</u>	<u>\$76,887</u>	<u>\$81,120</u>	<u>\$85,586</u>	<u>\$90,285</u>	<u>\$92,993</u>	<u>\$95,783</u>	<u>\$98,657</u>
Assistant AQ Inst Specialist	<u>\$54,991</u>	<u>\$58,024</u>	<u>\$61,223</u>	<u>\$64,589</u>	<u>\$68,155</u>	<u>\$70,199</u>	<u>\$72,305</u>	<u>\$74,475</u>
Assistant Computer Operator	<u>\$47,692</u>	<u>\$50,325</u>	<u>\$53,091</u>	<u>\$56,024</u>	<u>\$59,090</u>	<u>\$60,862</u>	<u>\$62,688</u>	<u>\$64,569</u>
Assistant Info Tech Specialist	<u>\$52,458</u>	<u>\$55,357</u>	<u>\$58,390</u>	<u>\$61,590</u>	<u>\$64,989</u>	<u>\$66,939</u>	<u>\$68,947</u>	<u>\$71,015</u>
Assistant Programmer	<u>\$60,157</u>	<u>\$63,456</u>	<u>\$66,955</u>	<u>\$70,621</u>	<u>\$74,521</u>	<u>\$76,756</u>	<u>\$79,059</u>	<u>\$81,431</u>
Assistant Telecommunications Tech	<u>\$55,824</u>	<u>\$58,890</u>	<u>\$62,156</u>	<u>\$65,556</u>	<u>\$69,155</u>	<u>\$71,230</u>	<u>\$73,367</u>	<u>\$75,568</u>
Audio Visual Specialist	<u>\$65,456</u>	<u>\$69,055</u>	<u>\$72,854</u>	<u>\$76,854</u>	<u>\$81,086</u>	<u>\$83,519</u>	<u>\$86,024</u>	<u>\$88,605</u>
Computer Operations Supervisor	<u>\$58,923</u>	<u>\$62,190</u>	<u>\$65,589</u>	<u>\$69,188</u>	<u>\$73,021</u>	<u>\$75,211</u>	<u>\$77,468</u>	<u>\$79,792</u>
Graphic Arts Illustrator I	<u>\$51,125</u>	<u>\$53,958</u>	<u>\$56,924</u>	<u>\$60,057</u>	<u>\$63,356</u>	<u>\$65,257</u>	<u>\$67,215</u>	<u>\$69,231</u>
Graphic Arts Illustrator II	<u>\$57,090</u>	<u>\$60,257</u>	<u>\$63,556</u>	<u>\$67,055</u>	<u>\$70,755</u>	<u>\$72,877</u>	<u>\$75,064</u>	<u>\$77,316</u>
<u>Information Tech Specialist I</u>	<u>\$55,824</u>	<u>\$58,890</u>	<u>\$62,156</u>	<u>\$65,556</u>	<u>\$69,155</u>	<u>\$71,230</u>	<u>\$73,367</u>	<u>\$75,568</u>
Information Tech Specialist II	<u>\$68,289</u>	<u>\$72,055</u>	<u>\$75,987</u>	<u>\$80,187</u>	<u>\$84,586</u>	<u>\$87,123</u>	<u>\$89,737</u>	<u>\$92,429</u>
<u>Information Tech Supervisor</u>	<u>\$100,730</u>	<u>\$105,779</u>	<u>\$111,062</u>	<u>\$116,616</u>	<u>\$122,472</u>	<u>\$126,146</u>	<u>\$129,930</u>	<u>\$133,828</u>
Investigator	<u>\$85,119</u>	<u>\$89,785</u>	<u>\$94,717</u>	<u>\$99,950</u>	<u>\$105,416</u>	<u>\$108,578</u>	<u>\$111,836</u>	<u>\$115,191</u>
<u>Laboratory Technician</u>	<u>\$58,090</u>	<u>\$61,290</u>	<u>\$64,656</u>	<u>\$68,222</u>	<u>\$71,988</u>	<u>\$74,148</u>	<u>\$76,372</u>	<u>\$78,664</u>
Meteorologist Technician	<u>\$78,353</u>	<u>\$82,653</u>	<u>\$87,219</u>	<u>\$92,018</u>	<u>\$97,084</u>	<u>\$99,996</u>	<u>\$102,996</u>	<u>\$106,086</u>
<u>Paralegal</u>	<u>\$85,119</u>	<u>\$89,785</u>	<u>\$94,717</u>	<u>\$99,950</u>	<u>\$105,416</u>	<u>\$108,578</u>	<u>\$111,835</u>	<u>\$115,191</u>
Principal AQ Instrument Specialist	<u>\$88,585</u>	<u>\$93,451</u>	<u>\$98,617</u>	<u>\$104,016</u>	<u>\$109,748</u>	<u>\$113,041</u>	<u>\$116,432</u>	<u>\$119,925</u>
<u>Programmer</u>	<u>\$71,821</u>	<u>\$75,787</u>	<u>\$79,953</u>	<u>\$84,352</u>	<u>\$88,985</u>	<u>\$91,654</u>	<u>\$94,404</u>	<u>\$97,236</u>
Programmer Analyst	<u>\$84,652</u>	<u>\$89,318</u>	<u>\$94,217</u>	<u>\$99,417</u>	<u>\$104,882</u>	<u>\$108,029</u>	<u>\$111,270</u>	<u>\$114,608</u>
Senior AQ Instrument Specialist	<u>\$79,753</u>	<u>\$84,119</u>	<u>\$88,752</u>	<u>\$93,618</u>	<u>\$98,750</u>	<u>\$101,713</u>	<u>\$104,764</u>	<u>\$107,907</u>

Position Title	Step 1	Step 2	Step 3	Step 4	Step 5	Step 6	Step 7	Step 8
Senior Information Tech Specialist	\$84,652	\$89,318	\$94,217	<u>\$99,417</u>	<u>\$104,882</u>	\$108,029	<u>\$111,270</u>	<u>\$114,608</u>
Senior Paralegal	<u>\$90,585</u>	<u>\$95,584</u>	\$100,816	\$106,382	\$112,214	<u>\$115,581</u>	<u>\$119,049</u>	<u>\$122,620</u>
Senior Public Affairs Specialist	<u>\$81,681</u>	<u>\$86,157</u>	\$90,903	<u>\$95,884</u>	\$101,134	<u>\$103,916</u>	\$106,773	<u>\$109,710</u>
Supervising Air Quality Inspector	<u>\$90,585</u>	<u>\$95,584</u>	\$100,816	\$106,382	\$112,214	<u>\$115,581</u>	<u>\$119,049</u>	<u>\$122,620</u>
Supervising Graphic Arts Illustrator	<u>\$70,534</u>	<u>\$74,419</u>	<u>\$78,495</u>	<u>\$82,825</u>	<u>\$87,379</u>	\$90,000	\$92,700	<u>\$95,481</u>
Supervising Investigator	<u>\$90,585</u>	<u>\$95,584</u>	<u>\$100,816</u>	<u>\$106,382</u>	<u>\$112,214</u>	<u>\$115,581</u>	<u>\$119,049</u>	<u>\$122,620</u>
<u>Telecommunications Tech I</u>	<u>\$68,289</u>	<u>\$72,055</u>	<u>\$75,987</u>	<u>\$80,187</u>	<u>\$84,586</u>	<u>\$87,123</u>	<u>\$89,737</u>	<u>\$92,429</u>
Telecommunications Tech II	<u>\$72,888</u>	<u>\$76,887</u>	<u>\$81,120</u>	<u>\$85,586</u>	<u>\$90,285</u>	<u>\$92,993</u>	<u>\$95,783</u>	<u>\$98,657</u>
<u>Transportation Plan Reviewer</u>	\$63,256	<u>\$66,722</u>	<u>\$70,388</u>	<u>\$74,254</u>	<u>\$78,353</u>	\$80,704	<u>\$83,125</u>	<u>\$85,619</u>

(Increases to steps 6-8)

Position Title	<u>Step 1</u>	<u>Step 2</u>	<u>Step 3</u>	<u>Step 4</u>	<u>Step 5</u>	<u>Step 6</u>	<u>Step 7</u>	<u>Step 8</u>
Air Quality Inspector	<u>\$54,991</u>	<u>\$58,024</u>	<u>\$61,223</u>	<u>\$64,589</u>	<u>\$68,155</u>	<u>\$71,954</u>	<u>\$74,113</u>	<u>\$76,336</u>
Air Quality Inspector I	<u>\$57,824</u>	<u>\$61,023</u>	<u>\$64,356</u>	<u>\$67,889</u>	<u>\$71,621</u>	<u>\$75,615</u>	<u>\$77,883</u>	<u>\$80,220</u>
Air Quality Inspector II	<u>\$72,888</u>	<u>\$76,887</u>	<u>\$81,120</u>	\$85,586	\$90,285	<u>\$95,318</u>	<u>\$98,178</u>	<u>\$101,123</u>
Air Quality Inspector III	<u>\$79,753</u>	<u>\$84,119</u>	<u>\$88,752</u>	\$93,618	\$98,750	<u>\$104,256</u>	\$107,383	<u>\$110,605</u>
Air Quality Instrument Specialist I	<u>\$66,955</u>	<u>\$70,655</u>	<u>\$74,521</u>	<u>\$78,620</u>	<u>\$82,953</u>	<u>\$87,577</u>	<u>\$90,205</u>	<u>\$92,911</u>
Air Quality Instrument Specialist II	<u>\$72,888</u>	<u>\$76,887</u>	<u>\$81,120</u>	<u>\$85,586</u>	<u>\$90,285</u>	<u>\$95,318</u>	<u>\$98,178</u>	<u>\$101,123</u>
Assistant AQ Inst Specialist	<u>\$54,991</u>	<u>\$58,024</u>	<u>\$61,223</u>	<u>\$64,589</u>	<u>\$68,155</u>	<u>\$71,954</u>	<u>\$74,113</u>	<u>\$76,336</u>
Assistant Computer Operator	<u>\$47,692</u>	<u>\$50,325</u>	<u>\$53,091</u>	<u>\$56,024</u>	<u>\$59,090</u>	<u>\$62,384</u>	<u>\$64,255</u>	<u>\$66,183</u>
Assistant Info Tech Specialist	<u>\$52,458</u>	<u>\$55,357</u>	<u>\$58,390</u>	<u>\$61,590</u>	<u>\$64,989</u>	<u>\$68,612</u>	<u>\$70,671</u>	<u>\$72,791</u>
Assistant Programmer	<u>\$60,157</u>	<u>\$63,456</u>	<u>\$66,955</u>	<u>\$70,621</u>	<u>\$74,521</u>	<u>\$78,675</u>	<u>\$81,036</u>	<u>\$83,467</u>
Assistant Telecommunications Tech	<u>\$55,824</u>	<u>\$58,890</u>	<u>\$62,156</u>	<u>\$65,556</u>	<u>\$69,155</u>	<u>\$73,011</u>	<u>\$75,201</u>	<u>\$77,457</u>
Audio Visual Specialist	<u>\$65,456</u>	<u>\$69,055</u>	<u>\$72,854</u>	<u>\$76,854</u>	<u>\$81,086</u>	<u>\$85,607</u>	<u>\$88,175</u>	<u>\$90,820</u>
Computer Operations Supervisor	<u>\$58,923</u>	<u>\$62,190</u>	<u>\$65,589</u>	<u>\$69,188</u>	<u>\$73,021</u>	<u>\$77,092</u>	<u>\$79,404</u>	<u>\$81,786</u>
Graphic Arts Illustrator I	<u>\$51,125</u>	<u>\$53,958</u>	<u>\$56,924</u>	<u>\$60,057</u>	<u>\$63,356</u>	<u>\$66,888</u>	<u>\$68,895</u>	<u>\$70,962</u>
Graphic Arts Illustrator II	<u>\$57,090</u>	<u>\$60,257</u>	<u>\$63,556</u>	<u>\$67,055</u>	<u>\$70,755</u>	<u>\$74,699</u>	<u>\$76,940</u>	<u>\$79,248</u>
<u>Information Tech Specialist I</u>	<u>\$55,824</u>	<u>\$58,890</u>	<u>\$62,156</u>	<u>\$65,556</u>	<u>\$69,155</u>	<u>\$73,011</u>	<u>\$75,201</u>	<u>\$77,457</u>
Information Tech Specialist II	<u>\$68,289</u>	<u>\$72,055</u>	<u>\$75,987</u>	<u>\$80,187</u>	<u>\$84,586</u>	<u>\$89,301</u>	<u>\$91,980</u>	<u>\$94,740</u>
<u>Information Tech Supervisor</u>	<u>\$100,730</u>	<u>\$105,779</u>	<u>\$111,062</u>	<u>\$116,616</u>	<u>\$122,472</u>	<u>\$129,300</u>	<u>\$133,179</u>	<u>\$137,174</u>
<u>Investigator</u>	<u>\$85,119</u>	<u>\$89,785</u>	<u>\$94,717</u>	<u>\$99,950</u>	<u>\$105,416</u>	<u>\$111,293</u>	<u>\$114,631</u>	<u>\$118,070</u>
<u>Laboratory Technician</u>	<u>\$58,090</u>	<u>\$61,290</u>	<u>\$64,656</u>	<u>\$68,222</u>	<u>\$71,988</u>	<u>\$76,002</u>	<u>\$78,282</u>	<u>\$80,630</u>
Meteorologist Technician	<u>\$78,353</u>	<u>\$82,653</u>	<u>\$87,219</u>	<u>\$92,018</u>	<u>\$97,084</u>	<u>\$102,496</u>	<u>\$105,571</u>	<u>\$108,738</u>
Paralegal	<u>\$85,119</u>	<u>\$89,785</u>	<u>\$94,717</u>	<u>\$99,950</u>	<u>\$105,416</u>	<u>\$111,293</u>	<u>\$114,631</u>	<u>\$118,070</u>
Principal AQ Instrument Specialist	<u>\$88,585</u>	<u>\$93,451</u>	<u>\$98,617</u>	<u>\$104,016</u>	<u>\$109,748</u>	<u>\$115,867</u>	<u>\$119,343</u>	<u>\$122,923</u>
<u>Programmer</u>	<u>\$71,821</u>	<u>\$75,787</u>	<u>\$79,953</u>	<u>\$84,352</u>	<u>\$88,985</u>	\$93,946	<u>\$96,764</u>	<u>\$99,667</u>
Programmer Analyst	<u>\$84,652</u>	<u>\$89,318</u>	<u>\$94,217</u>	<u>\$99,417</u>	<u>\$104,882</u>	<u>\$110,730</u>	<u>\$114,052</u>	<u>\$117,473</u>

(Increases to steps 6-8)

Position Title	<u>Step 1</u>	Step 2	Step 3	<u>Step 4</u>	<u>Step 5</u>	<u>Step 6</u>	<u>Step 7</u>	<u>Step 8</u>
Senior AQ Instrument Specialist	\$79,753	<u>\$84,119</u>	<u>\$88,752</u>	\$93,618	\$98,750	<u>\$104,256</u>	<u>\$107,383</u>	<u>\$110,605</u>
Senior Information Tech Specialist	<u>\$84,652</u>	\$89,318	\$94,217	\$99,417	\$104,882	<u>\$110,730</u>	<u>\$114,052</u>	<u>\$117,473</u>
Senior Paralegal	<u>\$90,585</u>	<u>\$95,584</u>	<u>\$100,816</u>	\$106,382	\$112,214	<u>\$118,471</u>	<u>\$122,025</u>	\$125,685
Senior Public Affairs Specialist	<u>\$81,681</u>	<u>\$86,157</u>	\$90,903	\$95,884	\$101,134	<u>\$106,514</u>	<u>\$109,443</u>	<u>\$112,452</u>
Supervising Air Quality Inspector	<u>\$90,585</u>	<u>\$95,584</u>	<u>\$100,816</u>	\$106,382	\$112,214	<u>\$118,471</u>	<u>\$122,025</u>	\$125,686
Supervising Graphic Arts Illustrator	<u>\$70,534</u>	<u>\$74,419</u>	<u>\$78,495</u>	<u>\$82,825</u>	<u>\$87,379</u>	<u>\$92,250</u>	<u>\$95,018</u>	<u>\$97,868</u>
Supervising Investigator	<u>\$90,585</u>	<u>\$95,584</u>	<u>\$100,816</u>	\$106,382	\$112,214	<u>\$118,471</u>	<u>\$122,025</u>	\$125,686
<u>Telecommunications Tech I</u>	<u>\$68,289</u>	<u>\$72,055</u>	<u>\$75,987</u>	\$80,187	<u>\$84,586</u>	<u>\$89,301</u>	<u>\$91,980</u>	<u>\$94,740</u>
Telecommunications Tech II	<u>\$72,888</u>	<u>\$76,887</u>	<u>\$81,120</u>	<u>\$85,586</u>	\$90,285	<u>\$95,318</u>	<u>\$98,178</u>	<u>\$101,123</u>
Transportation Plan Reviewer	<u>\$63,256</u>	\$66,722	<u>\$70,388</u>	<u>\$74,254</u>	<u>\$78,353</u>	<u>\$82,722</u>	<u>\$85,203</u>	<u>\$87,759</u>

Position Title	<u>Step 1</u>	Step 2	Step 3	Step 4	<u>Step 5</u>	Step 6	Step 7	Step 8
Air Quality Inspector	\$57,190	<u>\$60,345</u>	<u>\$63,672</u>	<u>\$67,173</u>	<u>\$70,881</u>	<u>\$74,833</u>	<u>\$77,078</u>	<u>\$79,390</u>
Air Quality Inspector I	<u>\$60,137</u>	<u>\$63,464</u>	<u>\$66,930</u>	<u>\$70,604</u>	<u>\$74,486</u>	<u>\$78,639</u>	<u>\$80,998</u>	<u>\$83,428</u>
Air Quality Inspector II	<u>\$75,803</u>	<u>\$79,963</u>	<u>\$84,364</u>	<u>\$89,009</u>	<u>\$93,896</u>	\$99,131	<u>\$102,105</u>	<u>\$105,168</u>
Air Quality Inspector III	<u>\$82,943</u>	<u>\$87,484</u>	<u>\$92,302</u>	<u>\$97,362</u>	<u>\$102,700</u>	<u>\$108,426</u>	<u>\$111,679</u>	<u>\$115,029</u>
Air Quality Instrument Specialist I	<u>\$69,634</u>	<u>\$73,481</u>	<u>\$77,502</u>	<u>\$81,765</u>	<u>\$86,271</u>	<u>\$91,080</u>	<u>\$93,813</u>	<u>\$96,627</u>
Air Quality Instrument Specialist II	<u>\$75,803</u>	<u>\$79,963</u>	<u>\$84,364</u>	<u>\$89,009</u>	<u>\$93,896</u>	<u>\$99,131</u>	<u>\$102,105</u>	<u>\$105,168</u>
Assistant AQ Inst Specialist	<u>\$57,190</u>	<u>\$60,345</u>	<u>\$63,672</u>	<u>\$67,173</u>	<u>\$70,881</u>	<u>\$74,833</u>	<u>\$77,078</u>	<u>\$79,390</u>
Assistant Computer Operator	<u>\$49,600</u>	<u>\$52,338</u>	<u>\$55,215</u>	<u>\$58,265</u>	<u>\$61,454</u>	<u>\$64,879</u>	<u>\$66,826</u>	<u>\$68,830</u>
Assistant Info Tech Specialist	<u>\$54,556</u>	<u>\$57,572</u>	<u>\$60,726</u>	<u>\$64,053</u>	<u>\$67,589</u>	<u>\$71,357</u>	<u>\$73,497</u>	<u>\$75,702</u>
<u>Assistant Programmer</u>	<u>\$62,563</u>	<u>\$65,994</u>	<u>\$69,634</u>	<u>\$73,446</u>	<u>\$77,502</u>	<u>\$81,822</u>	<u>\$84,277</u>	<u>\$86,805</u>
Assistant Telecommunications Tech	<u>\$58,057</u>	<u>\$61,246</u>	<u>\$64,642</u>	<u>\$68,178</u>	<u>\$71,921</u>	<u>\$75,931</u>	<u>\$78,209</u>	<u>\$80,556</u>
Audio Visual Specialist	<u>\$68,074</u>	<u>\$71,817</u>	<u>\$75,769</u>	<u>\$79,928</u>	<u>\$84,330</u>	<u>\$89,031</u>	<u>\$91,702</u>	<u>\$94,453</u>
Computer Operations Supervisor	<u>\$61,280</u>	<u>\$64,677</u>	<u>\$68,213</u>	<u>\$71,956</u>	<u>\$75,942</u>	<u>\$80,175</u>	<u>\$82,580</u>	<u>\$85,058</u>
Graphic Arts Illustrator I	<u>\$53,170</u>	<u>\$56,116</u>	<u>\$59,201</u>	<u>\$62,459</u>	<u>\$65,890</u>	<u>\$69,564</u>	<u>\$71,651</u>	<u>\$73,800</u>
Graphic Arts Illustrator II	<u>\$59,374</u>	<u>\$62,667</u>	<u>\$66,098</u>	<u>\$69,738</u>	<u>\$73,585</u>	<u>\$77,687</u>	<u>\$80,018</u>	<u>\$82,418</u>
<u>Information Tech Specialist I</u>	<u>\$58,057</u>	<u>\$61,246</u>	<u>\$64,642</u>	<u>\$68,178</u>	<u>\$71,921</u>	<u>\$75,931</u>	<u>\$78,209</u>	<u>\$80,556</u>
Information Tech Specialist II	<u>\$71,020</u>	<u>\$74,937</u>	<u>\$79,027</u>	<u>\$83,394</u>	<u>\$87,969</u>	<u>\$92,873</u>	<u>\$95,659</u>	<u>\$98,529</u>
<u>Information Tech Supervisor</u>	<u>\$104,759</u>	<u>\$110,010</u>	<u>\$115,505</u>	<u>\$121,280</u>	<u>\$127,370</u>	<u>\$134,472</u>	<u>\$138,506</u>	<u>\$142,661</u>
Investigator	<u>\$88,524</u>	<u>\$93,376</u>	<u>\$98,506</u>	<u>\$103,948</u>	<u>\$109,632</u>	<u>\$115,744</u>	<u>\$119,217</u>	<u>\$122,793</u>
<u>Laboratory Technician</u>	<u>\$60,414</u>	<u>\$63,741</u>	<u>\$67,242</u>	<u>\$70,951</u>	<u>\$74,867</u>	<u>\$79,042</u>	<u>\$81,413</u>	<u>\$83,855</u>
Meteorologist Technician	<u>\$81,488</u>	<u>\$85,959</u>	<u>\$90,707</u>	<u>\$95,699</u>	<u>\$100,967</u>	<u>\$106,596</u>	<u>\$109,794</u>	<u>\$113,088</u>
<u>Paralegal</u>	<u>\$88,524</u>	<u>\$93,376</u>	<u>\$98,506</u>	<u>\$103,948</u>	<u>\$109,632</u>	<u>\$115,744</u>	<u>\$119,217</u>	<u>\$122,793</u>
Principal AQ Instrument Specialist	<u>\$92,128</u>	<u>\$97,189</u>	<u>\$102,561</u>	<u>\$108,176</u>	<u>\$114,138</u>	<u>\$120,502</u>	<u>\$124,117</u>	<u>\$127,840</u>
<u>Programmer</u>	<u>\$74,694</u>	<u>\$78,819</u>	<u>\$83,151</u>	<u>\$87,727</u>	<u>\$92,544</u>	<u>\$97,704</u>	<u>\$100,635</u>	<u>\$103,654</u>
Programmer Analyst	<u>\$88,039</u>	<u>\$92,891</u>	<u>\$97,986</u>	<u>\$103,393</u>	<u>\$109,078</u>	<u>\$115,159</u>	<u>\$118,614</u>	<u>\$122,172</u>
Senior AQ Instrument Specialist	<u>\$82,943</u>	<u>\$87,484</u>	<u>\$92,302</u>	<u>\$97,362</u>	<u>\$102,700</u>	<u>\$108,426</u>	<u>\$111,679</u>	<u>\$115,029</u>

Position Title	<u>Step 1</u>	Step 2	Step 3	Step 4	Step 5	Step 6	<u>Step 7</u>	Step 8
Senior Information Tech Specialist	\$88,039	<u>\$92,891</u>	\$97,986	\$103,393	\$109,078	\$115,159	\$118,614	\$122,172
Senior Paralegal	\$94,208	<u>\$99,407</u>	<u>\$104,849</u>	\$110,637	<u>\$116,703</u>	\$123,209	<u>\$126,906</u>	<u>\$130,713</u>
Senior Public Affairs Specialist	<u>\$84,949</u>	<u>\$89,604</u>	<u>\$94,539</u>	<u>\$99,719</u>	<u>\$105,179</u>	<u>\$110,774</u>	<u>\$113,820</u>	<u>\$116,951</u>
Supervising Air Quality Inspector	<u>\$94,208</u>	<u>\$99,407</u>	<u>\$104,849</u>	<u>\$110,637</u>	<u>\$116,703</u>	<u>\$123,210</u>	<u>\$126,906</u>	<u>\$130,713</u>
Supervising Graphic Arts Illustrator	<u>\$73,355</u>	<u>\$77,395</u>	<u>\$81,634</u>	<u>\$86,138</u>	<u>\$90,874</u>	<u>\$95,940</u>	<u>\$98,819</u>	<u>\$101,783</u>
Supervising Investigator	<u>\$94,208</u>	<u>\$99,407</u>	<u>\$104,849</u>	<u>\$110,637</u>	<u>\$116,703</u>	<u>\$123,210</u>	<u>\$126,906</u>	<u>\$130,713</u>
<u>Telecommunications Tech I</u>	<u>\$71,020</u>	<u>\$74,937</u>	<u>\$79,027</u>	<u>\$83,394</u>	<u>\$87,969</u>	<u>\$92,873</u>	<u>\$95,659</u>	<u>\$98,529</u>
Telecommunications Tech II	<u>\$75,803</u>	<u>\$79,963</u>	<u>\$84,364</u>	<u>\$89,009</u>	<u>\$93,896</u>	<u>\$99,131</u>	<u>\$102,105</u>	<u>\$105,168</u>
<u>Transportation Plan Reviewer</u>	<u>\$65,786</u>	<u>\$69,391</u>	<u>\$73,204</u>	<u>\$77,224</u>	<u>\$81,488</u>	<u>\$86,030</u>	<u>\$88,611</u>	<u>\$91,270</u>

Position Title	Step 1	Step 2	Step 3	Step 4	Step 5	Step 6	<u>Step 7</u>	Step 8
Air Quality Inspector	<u>\$58,906</u>	<u>\$62,155</u>	<u>\$65,582</u>	<u>\$69,188</u>	<u>\$73,008</u>	<u>\$77,077</u>	\$79,390	<u>\$81,772</u>
Air Quality Inspector I	\$61,941	<u>\$65,368</u>	<u>\$68,938</u>	\$72,722	\$76,721	\$80,998	\$83,428	\$85,931
Air Quality Inspector II	<u>\$78,077</u>	\$82,361	<u>\$86,895</u>	\$91,67 <u>9</u>	\$96,713	\$102,105	\$105,168	\$108,323
Air Quality Inspector III	<u>\$85,432</u>	\$90,108	<u>\$95,071</u>	\$100,283	<u>\$105,781</u>	<u>\$111,679</u>	<u>\$115,029</u>	<u>\$118,480</u>
Air Quality Instrument Specialist I	<u>\$71,723</u>	<u>\$75,685</u>	<u>\$79,827</u>	<u>\$84,218</u>	<u>\$88,859</u>	\$93,813	<u>\$96,627</u>	<u>\$99,526</u>
Air Quality Instrument Specialist II	<u>\$78,077</u>	<u>\$82,361</u>	<u>\$86,895</u>	<u>\$91,679</u>	<u>\$96,713</u>	<u>\$102,105</u>	<u>\$105,168</u>	<u>\$108,323</u>
Assistant AQ Inst Specialist	<u>\$58,906</u>	<u>\$62,155</u>	<u>\$65,582</u>	<u>\$69,188</u>	<u>\$73,008</u>	<u>\$77,077</u>	<u>\$79,390</u>	<u>\$81,772</u>
Assistant Computer Operator	<u>\$51,088</u>	<u>\$53,908</u>	<u>\$56,871</u>	<u>\$60,013</u>	<u>\$63,297</u>	<u>\$66,826</u>	<u>\$68,830</u>	<u>\$70,895</u>
Assistant Info Tech Specialist	<u>\$56,193</u>	<u>\$59,299</u>	<u>\$62,548</u>	<u>\$65,975</u>	<u>\$69,616</u>	<u>\$73,497</u>	<u>\$75,702</u>	<u>\$77,973</u>
Assistant Programmer	<u>\$64,440</u>	<u>\$67,974</u>	<u>\$71,723</u>	<u>\$75,650</u>	<u>\$79,827</u>	<u>\$84,277</u>	<u>\$86,805</u>	<u>\$89,410</u>
Assistant Telecommunications Tech	<u>\$59,799</u>	<u>\$63,083</u>	<u>\$66,582</u>	<u>\$70,223</u>	<u>\$74,079</u>	<u>\$78,209</u>	<u>\$80,556</u>	<u>\$82,972</u>
Audio Visual Specialist	<u>\$70,116</u>	<u>\$73,972</u>	<u>\$78,042</u>	<u>\$82,326</u>	<u>\$86,860</u>	<u>\$91,702</u>	<u>\$94,453</u>	<u>\$97,286</u>
Computer Operations Supervisor	<u>\$63,119</u>	<u>\$66,617</u>	<u>\$70,259</u>	<u>\$74,115</u>	<u>\$78,220</u>	<u>\$82,580</u>	<u>\$85,058</u>	<u>\$87,610</u>
Graphic Arts Illustrator I	<u>\$54,765</u>	<u>\$57,799</u>	<u>\$60,977</u>	<u>\$64,333</u>	<u>\$67,867</u>	<u>\$71,651</u>	<u>\$73,800</u>	<u>\$76,014</u>
Graphic Arts Illustrator II	<u>\$61,155</u>	<u>\$64,547</u>	<u>\$68,081</u>	<u>\$71,830</u>	<u>\$75,792</u>	<u>\$80,018</u>	<u>\$82,418</u>	<u>\$84,891</u>
<u>Information Tech Specialist I</u>	<u>\$59,799</u>	<u>\$63,083</u>	<u>\$66,582</u>	<u>\$70,223</u>	<u>\$74,079</u>	<u>\$78,209</u>	<u>\$80,556</u>	<u>\$82,972</u>
Information Tech Specialist II	<u>\$73,151</u>	<u>\$77,185</u>	<u>\$81,398</u>	<u>\$85,896</u>	<u>\$90,608</u>	<u>\$95,659</u>	<u>\$98,529</u>	<u>\$101,485</u>
<u>Information Tech Supervisor</u>	<u>\$107,902</u>	<u>\$113,310</u>	<u>\$118,970</u>	<u>\$124,919</u>	<u>\$131,191</u>	<u>\$138,506</u>	<u>\$142,661</u>	<u>\$146,941</u>
Investigator	<u>\$91,179</u>	<u>\$96,178</u>	<u>\$101,461</u>	<u>\$107,066</u>	<u>\$112,921</u>	<u>\$119,217</u>	<u>\$122,793</u>	<u>\$126,477</u>
<u>Laboratory Technician</u>	<u>\$62,226</u>	<u>\$65,654</u>	<u>\$69,259</u>	<u>\$73,079</u>	<u>\$77,113</u>	<u>\$81,413</u>	<u>\$83,855</u>	<u>\$86,371</u>
Meteorologist Technician	<u>\$83,932</u>	<u>\$88,538</u>	<u>\$93,429</u>	<u>\$98,570</u>	<u>\$103,996</u>	<u>\$109,794</u>	<u>\$113,088</u>	<u>\$116,480</u>
<u>Paralegal</u>	<u>\$91,180</u>	<u>\$96,178</u>	<u>\$101,461</u>	<u>\$107,066</u>	<u>\$112,921</u>	<u>\$119,217</u>	<u>\$122,793</u>	<u>\$126,477</u>
Principal AQ Instrument Specialist	<u>\$94,892</u>	<u>\$100,105</u>	<u>\$105,638</u>	<u>\$111,422</u>	<u>\$117,562</u>	<u>\$124,117</u>	<u>\$127,840</u>	<u>\$131,676</u>
<u>Programmer</u>	<u>\$76,935</u>	<u>\$81,183</u>	<u>\$85,646</u>	<u>\$90,358</u>	<u>\$95,321</u>	<u>\$100,635</u>	<u>\$103,654</u>	<u>\$106,763</u>
Programmer Analyst	<u>\$90,680</u>	<u>\$95,678</u>	<u>\$100,926</u>	<u>\$106,495</u>	<u>\$112,350</u>	<u>\$118,614</u>	<u>\$122,172</u>	<u>\$125,837</u>
Senior AQ Instrument Specialist	<u>\$85,432</u>	<u>\$90,108</u>	<u>\$95,071</u>	<u>\$100,283</u>	<u>\$105,781</u>	<u>\$111,679</u>	<u>\$115,029</u>	<u>\$118,480</u>

Position Title	<u>Step 1</u>	Step 2	Step 3	Step 4	<u>Step 5</u>	Step 6	<u>Step 7</u>	Step 8
Senior Information Tech Specialist	\$90,680	\$95,678	\$100,926	<u>\$106,495</u>	\$112,350	\$118,614	\$122,172	\$125,837
Senior Paralegal	\$97,034	\$102,389	<u>\$107,995</u>	<u>\$113,957</u>	<u>\$120,204</u>	<u>\$126,906</u>	<u>\$130,713</u>	<u>\$134,634</u>
Senior Public Affairs Specialist	<u>\$87,497</u>	<u>\$92,292</u>	<u>\$97,375</u>	<u>\$102,711</u>	<u>\$108,335</u>	<u>\$114,097</u>	<u>\$117,235</u>	<u>\$120,459</u>
Supervising AQ Inspector	\$97,034	\$102,389	<u>\$107,994</u>	<u>\$113,957</u>	<u>\$120,204</u>	<u>\$126,906</u>	<u>\$130,713</u>	<u>\$134,634</u>
Supervising Graphic Arts Illustrator	<u>\$75,556</u>	<u>\$79,717</u>	<u>\$84,084</u>	<u>\$88,723</u>	\$93,600	<u>\$98,819</u>	<u>\$101,783</u>	<u>\$104,837</u>
Supervising Investigator	\$97,034	\$102,389	<u>\$107,994</u>	<u>\$113,957</u>	<u>\$120,204</u>	<u>\$126,906</u>	<u>\$130,713</u>	<u>\$134,634</u>
Telecommunications Tech I	<u>\$73,151</u>	<u>\$77,185</u>	<u>\$81,398</u>	<u>\$85,896</u>	\$90,608	<u>\$95,659</u>	<u>\$98,529</u>	<u>\$101,485</u>
Telecommunications Tech II	<u>\$78,077</u>	<u>\$82,361</u>	<u>\$86,895</u>	<u>\$91,679</u>	<u>\$96,713</u>	<u>\$102,105</u>	<u>\$105,168</u>	\$108,323
<u>Transportation Plan Reviewer</u>	<u>\$67,760</u>	<u>\$71,473</u>	<u>\$75,400</u>	<u>\$79,541</u>	\$83,932	<u>\$88,611</u>	\$91,270	<u>\$94,008</u>

(Increases to steps 7-8)

Position Title	Step 1	Step 2	Step 3	Step 4	Step 5	Step 6	Step 7	Step 8
Air Quality Inspector	<u>\$58,906</u>	\$62,155	\$65,582	\$69,188	\$73,008	\$77,077	\$81,375	<u>\$83,816</u>
Air Quality Inspector I	<u>\$61,941</u>	<u>\$65,368</u>	\$68,938	<u>\$72,722</u>	<u>\$76,721</u>	\$80,998	<u>\$85,514</u>	<u>\$88,079</u>
Air Quality Inspector II	<u>\$78,077</u>	<u>\$82,361</u>	<u>\$86,895</u>	<u>\$91,679</u>	<u>\$96,713</u>	\$102,105	<u>\$107,797</u>	<u>\$111,031</u>
Air Quality Inspector III	\$85,432	\$90,108	<u>\$95,071</u>	\$100,283	<u>\$105,781</u>	<u>\$111,679</u>	<u>\$117,905</u>	<u>\$121,442</u>
Air Quality Instrument Specialist I	<u>\$71,723</u>	<u>\$75,685</u>	<u>\$79,827</u>	<u>\$84,218</u>	<u>\$88,859</u>	<u>\$93,813</u>	<u>\$99,043</u>	<u>\$102,014</u>
Air Quality Instrument Specialist II	<u>\$78,077</u>	<u>\$82,361</u>	<u>\$86,895</u>	<u>\$91,679</u>	<u>\$96,713</u>	<u>\$102,105</u>	<u>\$107,797</u>	<u>\$111,031</u>
Assistant AQ Inst Specialist	<u>\$58,906</u>	<u>\$62,155</u>	<u>\$65,582</u>	<u>\$69,188</u>	<u>\$73,008</u>	<u>\$77,077</u>	<u>\$81,375</u>	<u>\$83,816</u>
Assistant Computer Operator	<u>\$51,088</u>	<u>\$53,908</u>	<u>\$56,871</u>	<u>\$60,013</u>	<u>\$63,297</u>	<u>\$66,826</u>	<u>\$70,551</u>	<u>\$72,668</u>
Assistant Info Tech Specialist	<u>\$56,193</u>	<u>\$59,299</u>	<u>\$62,548</u>	<u>\$65,975</u>	<u>\$69,616</u>	<u>\$73,497</u>	<u>\$77,595</u>	<u>\$79,923</u>
Assistant Programmer	<u>\$64,440</u>	<u>\$67,974</u>	<u>\$71,723</u>	<u>\$75,650</u>	<u>\$79,827</u>	<u>\$84,277</u>	<u>\$88,975</u>	<u>\$91,645</u>
Assistant Telecommunications Tech	<u>\$59,799</u>	<u>\$63,083</u>	<u>\$66,582</u>	<u>\$70,223</u>	<u>\$74,079</u>	<u>\$78,209</u>	<u>\$82,570</u>	<u>\$85,047</u>
Audio Visual Specialist	<u>\$70,116</u>	<u>\$73,972</u>	<u>\$78,042</u>	<u>\$82,326</u>	<u>\$86,860</u>	<u>\$91,702</u>	<u>\$96,814</u>	<u>\$99,718</u>
Computer Operations Supervisor	<u>\$63,119</u>	<u>\$66,617</u>	<u>\$70,259</u>	<u>\$74,115</u>	<u>\$78,220</u>	<u>\$82,580</u>	<u>\$87,184</u>	<u>\$89,800</u>
Graphic Arts Illustrator I	<u>\$54,765</u>	<u>\$57,799</u>	<u>\$60,977</u>	<u>\$64,333</u>	<u>\$67,867</u>	<u>\$71,651</u>	<u>\$75,645</u>	<u>\$77,915</u>
Graphic Arts Illustrator II	<u>\$61,155</u>	<u>\$64,547</u>	<u>\$68,081</u>	<u>\$71,830</u>	<u>\$75,792</u>	<u>\$80,018</u>	<u>\$84,479</u>	<u>\$87,013</u>
Information Tech Specialist I	<u>\$59,799</u>	<u>\$63,083</u>	<u>\$66,582</u>	<u>\$70,223</u>	<u>\$74,079</u>	<u>\$78,209</u>	<u>\$82,570</u>	<u>\$85,047</u>
Information Tech Specialist II	<u>\$73,151</u>	<u>\$77,185</u>	<u>\$81,398</u>	<u>\$85,896</u>	<u>\$90,608</u>	<u>\$95,659</u>	<u>\$100,992</u>	<u>\$104,022</u>
<u>Information Tech Supervisor</u>	<u>\$107,902</u>	<u>\$113,310</u>	<u>\$118,970</u>	<u>\$124,919</u>	<u>\$131,191</u>	<u>\$138,506</u>	\$146,227	<u>\$150,614</u>
<u>Investigator</u>	<u>\$91,179</u>	<u>\$96,178</u>	<u>\$101,461</u>	<u>\$107,066</u>	<u>\$112,921</u>	<u>\$119,217</u>	<u>\$125,863</u>	<u>\$129,639</u>
<u>Laboratory Technician</u>	<u>\$62,226</u>	\$65,654	\$69,259	<u>\$73,079</u>	<u>\$77,113</u>	<u>\$81,413</u>	<u>\$85,952</u>	<u>\$88,530</u>
Meteorologist Technician	\$83,932	<u>\$88,538</u>	\$93,429	\$98,570	\$103,996	\$109,794	<u>\$115,915</u>	<u>\$119,393</u>
Paralegal	<u>\$91,180</u>	<u>\$96,178</u>	<u>\$101,461</u>	\$107,066	<u>\$112,921</u>	\$119,217	<u>\$125,863</u>	<u>\$129,639</u>
Principal AQ Instrument Specialist	<u>\$94,892</u>	<u>\$100,105</u>	<u>\$105,638</u>	<u>\$111,422</u>	<u>\$117,562</u>	<u>\$124,117</u>	<u>\$131,036</u>	<u>\$134,967</u>
<u>Programmer</u>	<u>\$76,935</u>	<u>\$81,183</u>	<u>\$85,646</u>	<u>\$90,358</u>	<u>\$95,321</u>	<u>\$100,635</u>	<u>\$106,245</u>	<u>\$109,432</u>
Programmer Analyst	\$90,680	<u>\$95,678</u>	\$100,926	<u>\$106,495</u>	<u>\$112,350</u>	<u>\$118,614</u>	<u>\$125,227</u>	<u>\$128,983</u>

(Increases to steps 7-8)

Position Title	<u>Step 1</u>	Step 2	Step 3	Step 4	<u>Step 5</u>	<u>Step 6</u>	<u>Step 7</u>	Step 8
Senior Paralegal	\$97,034	\$102,389	\$107,995	<u>\$113,957</u>	\$120,204	\$126,906	<u>\$133,981</u>	<u>\$138,000</u>
Sr AQ Instrument Specialist	\$85,432	\$90,108	<u>\$95,071</u>	\$100,283	<u>\$105,781</u>	<u>\$111,679</u>	<u>\$117,905</u>	<u>\$121,442</u>
Sr Information Tech Specialist	\$90,680	<u>\$95,678</u>	<u>\$100,926</u>	<u>\$106,495</u>	<u>\$112,350</u>	<u>\$118,614</u>	<u>\$125,227</u>	<u>\$128,983</u>
Sr Public Affairs Specialist	<u>\$87,497</u>	<u>\$92,292</u>	<u>\$97,375</u>	<u>\$102,711</u>	<u>\$108,335</u>	<u>\$114,097</u>	<u>\$120,166</u>	<u>\$123,471</u>
Supervising Air Quality Inspector	\$97,034	\$102,389	\$107,994	<u>\$113,957</u>	<u>\$120,204</u>	<u>\$126,906</u>	<u>\$133,981</u>	<u>\$138,000</u>
Supervising Graphic Arts Illustrator	<u>\$75,556</u>	<u>\$79,717</u>	<u>\$84,084</u>	<u>\$88,723</u>	<u>\$93,600</u>	<u>\$98,819</u>	<u>\$104,328</u>	<u>\$107,458</u>
Supervising Investigator	\$97,034	\$102,389	\$107,994	<u>\$113,957</u>	<u>\$120,204</u>	<u>\$126,906</u>	<u>\$133,981</u>	<u>\$138,000</u>
<u>Telecommunications Tech I</u>	<u>\$73,151</u>	<u>\$77,185</u>	<u>\$81,398</u>	<u>\$85,896</u>	<u>\$90,608</u>	<u>\$95,659</u>	<u>\$100,992</u>	<u>\$104,022</u>
Telecommunications Tech II	<u>\$78,077</u>	<u>\$82,361</u>	<u>\$86,895</u>	<u>\$91,679</u>	<u>\$96,713</u>	<u>\$102,105</u>	<u>\$107,797</u>	<u>\$111,031</u>
<u>Transportation Plan Reviewer</u>	<u>\$67,760</u>	<u>\$71,473</u>	<u>\$75,400</u>	<u>\$79,541</u>	<u>\$83,932</u>	<u>\$88,611</u>	<u>\$93,551</u>	<u>\$96,358</u>

Position Title	<u>Step 1</u>	Step 2	Step 3	Step 4	Step 5	Step 6	Step 7	<u>Step 8</u>
Air Quality Inspector	<u>\$60,084</u>	\$63,398	<u>\$66,894</u>	\$70,572	<u>\$74,468</u>	<u>\$78,619</u>	\$83,002	\$85,492
Air Quality Inspector I	<u>\$63,179</u>	<u>\$66,675</u>	<u>\$70,317</u>	<u>\$74,177</u>	<u>\$78,255</u>	<u>\$82,618</u>	<u>\$87,224</u>	<u>\$89,841</u>
Air Quality Inspector II	<u>\$79,639</u>	<u>\$84,009</u>	<u>\$88,633</u>	\$93,513	<u>\$98,647</u>	<u>\$104,147</u>	\$109,953	<u>\$113,252</u>
Air Quality Inspector III	<u>\$87,140</u>	<u>\$91,911</u>	<u>\$96,972</u>	<u>\$102,289</u>	<u>\$107,897</u>	<u>\$113,912</u>	<u>\$120,263</u>	<u>\$123,871</u>
Air Quality Instrument Specialist I	<u>\$73,157</u>	<u>\$77,199</u>	<u>\$81,423</u>	<u>\$85,902</u>	<u>\$90,636</u>	<u>\$95,689</u>	<u>\$101,024</u>	<u>\$104,054</u>
Air Quality Instrument Specialist II	<u>\$79,639</u>	<u>\$84,009</u>	<u>\$88,633</u>	<u>\$93,513</u>	<u>\$98,647</u>	<u>\$104,147</u>	<u>\$109,953</u>	<u>\$113,252</u>
Assistant AQ Inst Specialist	<u>\$60,084</u>	<u>\$63,398</u>	<u>\$66,894</u>	<u>\$70,572</u>	<u>\$74,468</u>	<u>\$78,619</u>	<u>\$83,002</u>	<u>\$85,492</u>
Assistant Computer Operator	<u>\$52,109</u>	<u>\$54,986</u>	<u>\$58,009</u>	<u>\$61,213</u>	<u>\$64,563</u>	<u>\$68,162</u>	<u>\$71,962</u>	<u>\$74,121</u>
Assistant Info Tech Specialist	<u>\$57,317</u>	<u>\$60,485</u>	<u>\$63,799</u>	<u>\$67,294</u>	<u>\$71,009</u>	<u>\$74,967</u>	<u>\$79,147</u>	<u>\$81,521</u>
<u>Assistant Programmer</u>	<u>\$65,728</u>	<u>\$69,334</u>	<u>\$73,157</u>	<u>\$77,163</u>	<u>\$81,423</u>	<u>\$85,963</u>	<u>\$90,755</u>	<u>\$93,478</u>
Assistant Telecommunications Tech	<u>\$60,995</u>	<u>\$64,345</u>	<u>\$67,913</u>	<u>\$71,628</u>	<u>\$75,560</u>	<u>\$79,774</u>	<u>\$84,221</u>	<u>\$86,748</u>
Audio Visual Specialist	<u>\$71,518</u>	<u>\$75,451</u>	<u>\$79,602</u>	<u>\$83,972</u>	<u>\$88,597</u>	<u>\$93,536</u>	<u>\$98,750</u>	<u>\$101,713</u>
Computer Operations Supervisor	<u>\$64,381</u>	<u>\$67,950</u>	<u>\$71,664</u>	<u>\$75,597</u>	<u>\$79,785</u>	<u>\$84,232</u>	<u>\$88,928</u>	<u>\$91,596</u>
Graphic Arts Illustrator I	<u>\$55,860</u>	<u>\$58,955</u>	<u>\$62,196</u>	<u>\$65,619</u>	<u>\$69,224</u>	<u>\$73,084</u>	<u>\$77,158</u>	<u>\$79,473</u>
Graphic Arts Illustrator II	<u>\$62,378</u>	<u>\$65,838</u>	<u>\$69,443</u>	<u>\$73,266</u>	<u>\$77,308</u>	<u>\$81,618</u>	<u>\$86,168</u>	<u>\$88,753</u>
Information Tech Specialist I	<u>\$60,995</u>	<u>\$64,345</u>	<u>\$67,913</u>	<u>\$71,628</u>	<u>\$75,560</u>	<u>\$79,774</u>	<u>\$84,221</u>	<u>\$86,748</u>
Information Tech Specialist II	<u>\$74,614</u>	<u>\$78,729</u>	<u>\$83,025</u>	<u>\$87,614</u>	<u>\$92,420</u>	<u>\$97,573</u>	<u>\$103,012</u>	<u>\$106,103</u>
<u>Information Tech Supervisor</u>	<u>\$110,060</u>	<u>\$115,576</u>	<u>\$121,349</u>	<u>\$127,417</u>	<u>\$133,815</u>	<u>\$141,276</u>	<u>\$149,152</u>	<u>\$153,627</u>
<u>Investigator</u>	<u>\$93,003</u>	<u>\$98,101</u>	<u>\$103,490</u>	<u>\$109,208</u>	<u>\$115,180</u>	<u>\$121,601</u>	<u>\$128,380</u>	<u>\$132,232</u>
<u>Laboratory Technician</u>	<u>\$63,471</u>	<u>\$66,967</u>	<u>\$70,644</u>	<u>\$74,541</u>	<u>\$78,656</u>	<u>\$83,041</u>	<u>\$87,671</u>	<u>\$90,301</u>
Meteorologist Technician	<u>\$85,611</u>	<u>\$90,308</u>	<u>\$95,297</u>	<u>\$100,541</u>	<u>\$106,076</u>	<u>\$111,990</u>	<u>\$118,233</u>	<u>\$121,780</u>
<u>Paralegal</u>	<u>\$93,003</u>	<u>\$98,101</u>	<u>\$103,490</u>	<u>\$109,208</u>	<u>\$115,180</u>	<u>\$121,601</u>	<u>\$128,380</u>	<u>\$132,232</u>
Principal AQ Instrument Specialist	<u>\$96,790</u>	<u>\$102,107</u>	<u>\$107,751</u>	<u>\$113,650</u>	<u>\$119,914</u>	<u>\$126,599</u>	<u>\$133,657</u>	<u>\$137,667</u>
<u>Programmer</u>	<u>\$78,474</u>	<u>\$82,807</u>	<u>\$87,359</u>	<u>\$92,166</u>	<u>\$97,227</u>	<u>\$102,647</u>	<u>\$108,370</u>	<u>\$111,621</u>
Programmer Analyst	<u>\$92,493</u>	<u>\$97,591</u>	<u>\$102,944</u>	<u>\$108,625</u>	<u>\$114,597</u>	<u>\$120,986</u>	<u>\$127,731</u>	<u>\$131,563</u>
Senior AQ Instrument Specialist	<u>\$87,140</u>	<u>\$91,911</u>	<u>\$96,972</u>	<u>\$102,289</u>	<u>\$107,897</u>	<u>\$113,912</u>	<u>\$120,263</u>	<u>\$123,871</u>

Position Title	Step 1	Step 2	Step 3	Step 4	<u>Step 5</u>	Step 6	<u>Step 7</u>	Step 8
Senior Information Tech Specialist	\$92,493	<u>\$97,591</u>	\$102,944	\$108,625	\$114,597	\$120,986	\$127,731	\$131,563
Senior Paralegal	<u>\$98,975</u>	\$104,437	<u>\$110,154</u>	\$116,236	\$122,608	\$129,444	<u>\$136,661</u>	<u>\$140,760</u>
Senior Public Affairs Specialist	<u>\$89,247</u>	<u>\$94,138</u>	<u>\$99,323</u>	<u>\$104,765</u>	<u>\$110,502</u>	<u>\$116,379</u>	<u>\$122,569</u>	<u>\$125,940</u>
Supervising Air Quality Inspector	<u>\$98,975</u>	<u>\$104,437</u>	<u>\$110,154</u>	<u>\$116,236</u>	<u>\$122,608</u>	<u>\$129,444</u>	<u>\$136,660</u>	<u>\$140,760</u>
Supervising Graphic Arts Illustrator	<u>\$77,067</u>	<u>\$81,312</u>	<u>\$85,765</u>	<u>\$90,497</u>	<u>\$95,472</u>	<u>\$100,795</u>	<u>\$106,414</u>	<u>\$109,607</u>
Supervising Investigator	<u>\$98,975</u>	<u>\$104,437</u>	<u>\$110,154</u>	<u>\$116,236</u>	<u>\$122,608</u>	<u>\$129,444</u>	<u>\$136,660</u>	<u>\$140,760</u>
<u>Telecommunications Tech I</u>	<u>\$74,614</u>	<u>\$78,729</u>	<u>\$83,025</u>	<u>\$87,614</u>	<u>\$92,420</u>	<u>\$97,573</u>	<u>\$103,012</u>	<u>\$106,103</u>
<u>Telecommunications Tech II</u>	<u>\$79,639</u>	<u>\$84,009</u>	<u>\$88,633</u>	<u>\$93,513</u>	<u>\$98,647</u>	<u>\$104,147</u>	<u>\$109,953</u>	<u>\$113,252</u>
Transportation Plan Reviewer	<u>\$69,115</u>	<u>\$72,902</u>	<u>\$76,908</u>	<u>\$81,132</u>	<u>\$85,611</u>	<u>\$90,383</u>	<u>\$95,422</u>	<u>\$98,285</u>

(Increase to step 8)

Position Title	Step 1	Step 2	Step 3	Step 4	Step 5	Step 6	Step 7	Step 8
Air Quality Inspector	<u>\$60,084</u>	\$63,398	\$66,894	<u>\$70,572</u>	\$74,468	<u>\$78,619</u>	\$83,002	\$87,629
Air Quality Inspector I	<u>\$63,179</u>	<u>\$66,675</u>	<u>\$70,317</u>	<u>\$74,177</u>	<u>\$78,255</u>	<u>\$82,618</u>	<u>\$87,224</u>	<u>\$92,087</u>
Air Quality Inspector II	<u>\$79,639</u>	<u>\$84,009</u>	\$88,633	\$93,513	\$98,647	\$104,147	\$109,953	<u>\$116,083</u>
Air Quality Inspector III	<u>\$87,140</u>	<u>\$91,911</u>	<u>\$96,972</u>	<u>\$102,289</u>	<u>\$107,897</u>	<u>\$113,912</u>	<u>\$120,263</u>	<u>\$126,968</u>
Air Quality Instrument Specialist I	<u>\$73,157</u>	<u>\$77,199</u>	<u>\$81,423</u>	<u>\$85,902</u>	<u>\$90,636</u>	<u>\$95,689</u>	<u>\$101,024</u>	<u>\$106,656</u>
Air Quality Instrument Specialist II	<u>\$79,639</u>	<u>\$84,009</u>	<u>\$88,633</u>	<u>\$93,513</u>	<u>\$98,647</u>	<u>\$104,147</u>	<u>\$109,953</u>	<u>\$116,083</u>
Assistant AQ Inst Specialist	<u>\$60,084</u>	<u>\$63,398</u>	<u>\$66,894</u>	<u>\$70,572</u>	<u>\$74,468</u>	<u>\$78,619</u>	<u>\$83,002</u>	<u>\$87,629</u>
Assistant Computer Operator	<u>\$52,109</u>	<u>\$54,986</u>	<u>\$58,009</u>	<u>\$61,213</u>	<u>\$64,563</u>	<u>\$68,162</u>	<u>\$71,962</u>	<u>\$75,974</u>
Assistant Info Tech Specialist	<u>\$57,317</u>	<u>\$60,485</u>	<u>\$63,799</u>	<u>\$67,294</u>	<u>\$71,009</u>	<u>\$74,967</u>	<u>\$79,147</u>	<u>\$83,559</u>
Assistant Programmer	<u>\$65,728</u>	<u>\$69,334</u>	<u>\$73,157</u>	<u>\$77,163</u>	<u>\$81,423</u>	<u>\$85,963</u>	<u>\$90,755</u>	<u>\$95,815</u>
Assistant Telecommunications Tech	<u>\$60,995</u>	<u>\$64,345</u>	<u>\$67,913</u>	<u>\$71,628</u>	<u>\$75,560</u>	<u>\$79,774</u>	<u>\$84,221</u>	<u>\$88,916</u>
Audio Visual Specialist	<u>\$71,518</u>	<u>\$75,451</u>	<u>\$79,602</u>	<u>\$83,972</u>	<u>\$88,597</u>	<u>\$93,536</u>	<u>\$98,750</u>	<u>\$104,256</u>
Computer Operations Supervisor	<u>\$64,381</u>	<u>\$67,950</u>	<u>\$71,664</u>	<u>\$75,597</u>	<u>\$79,785</u>	<u>\$84,232</u>	<u>\$88,928</u>	<u>\$93,886</u>
Graphic Arts Illustrator I	<u>\$55,860</u>	<u>\$58,955</u>	<u>\$62,196</u>	<u>\$65,619</u>	<u>\$69,224</u>	<u>\$73,084</u>	<u>\$77,158</u>	<u>\$81,460</u>
Graphic Arts Illustrator II	<u>\$62,378</u>	<u>\$65,838</u>	<u>\$69,443</u>	<u>\$73,266</u>	<u>\$77,308</u>	<u>\$81,618</u>	<u>\$86,168</u>	<u>\$90,972</u>
Information Tech Specialist I	<u>\$60,995</u>	<u>\$64,345</u>	<u>\$67,913</u>	<u>\$71,628</u>	<u>\$75,560</u>	<u>\$79,774</u>	<u>\$84,221</u>	<u>\$88,916</u>
Information Tech Specialist II	<u>\$74,614</u>	<u>\$78,729</u>	<u>\$83,025</u>	<u>\$87,614</u>	<u>\$92,420</u>	<u>\$97,573</u>	<u>\$103,012</u>	<u>\$108,755</u>
<u>Information Tech Supervisor</u>	<u>\$110,060</u>	<u>\$115,576</u>	<u>\$121,349</u>	<u>\$127,417</u>	<u>\$133,815</u>	<u>\$141,276</u>	<u>\$149,152</u>	<u>\$157,467</u>
<u>Investigator</u>	<u>\$93,003</u>	<u>\$98,101</u>	<u>\$103,490</u>	<u>\$109,208</u>	<u>\$115,180</u>	<u>\$121,601</u>	<u>\$128,380</u>	<u>\$135,537</u>
<u>Laboratory Technician</u>	<u>\$63,471</u>	<u>\$66,967</u>	<u>\$70,644</u>	<u>\$74,541</u>	<u>\$78,656</u>	<u>\$83,041</u>	<u>\$87,671</u>	<u>\$92,558</u>
Meteorologist Technician	<u>\$85,611</u>	<u>\$90,308</u>	<u>\$95,297</u>	<u>\$100,541</u>	<u>\$106,076</u>	<u>\$111,990</u>	<u>\$118,233</u>	<u>\$124,825</u>
<u>Paralegal</u>	<u>\$93,003</u>	<u>\$98,101</u>	<u>\$103,490</u>	<u>\$109,208</u>	<u>\$115,180</u>	<u>\$121,601</u>	<u>\$128,380</u>	<u>\$135,538</u>
Principal AQ Instrument Specialist	<u>\$96,790</u>	<u>\$102,107</u>	<u>\$107,751</u>	<u>\$113,650</u>	<u>\$119,914</u>	<u>\$126,599</u>	<u>\$133,657</u>	<u>\$141,108</u>
<u>Programmer</u>	<u>\$78,474</u>	<u>\$82,807</u>	<u>\$87,359</u>	<u>\$92,166</u>	<u>\$97,227</u>	<u>\$102,647</u>	<u>\$108,370</u>	<u>\$114,412</u>
Programmer Analyst	<u>\$92,493</u>	<u>\$97,591</u>	\$102,944	<u>\$108,625</u>	<u>\$114,597</u>	<u>\$120,986</u>	<u>\$127,731</u>	<u>\$134,852</u>

(Increase to step 8)

Position Title	Step 1	Step 2	Step 3	Step 4	<u>Step 5</u>	Step 6	<u>Step 7</u>	Step 8
Senior AQ Instrument Specialist	\$87,140	<u>\$91,911</u>	\$96,972	\$102,289	\$107,897	\$113,912	\$120,263	<u>\$126,968</u>
Senior Information Tech Specialist	\$92,493	<u>\$97,591</u>	\$102,944	<u>\$108,625</u>	<u>\$114,597</u>	<u>\$120,986</u>	<u>\$127,731</u>	<u>\$134,852</u>
Senior Paralegal	<u>\$98,975</u>	<u>\$104,437</u>	<u>\$110,154</u>	<u>\$116,236</u>	<u>\$122,608</u>	<u>\$129,444</u>	<u>\$136,661</u>	<u>\$144,279</u>
Senior Public Affairs Specialist	\$89,247	<u>\$94,138</u>	<u>\$99,323</u>	<u>\$104,765</u>	\$110,502	<u>\$116,379</u>	<u>\$122,569</u>	<u>\$129,088</u>
Supervising Air Quality Inspector	<u>\$98,975</u>	<u>\$104,437</u>	<u>\$110,154</u>	<u>\$116,236</u>	\$122,608	<u>\$129,444</u>	<u>\$136,660</u>	<u>\$144,279</u>
Supervising Graphic Arts Illustrator	<u>\$77,067</u>	<u>\$81,312</u>	<u>\$85,765</u>	<u>\$90,497</u>	\$95,472	<u>\$100,795</u>	<u>\$106,414</u>	<u>\$112,347</u>
Supervising Investigator	<u>\$98,975</u>	<u>\$104,437</u>	<u>\$110,154</u>	<u>\$116,236</u>	\$122,608	<u>\$129,444</u>	<u>\$136,660</u>	<u>\$144,279</u>
<u>Telecommunications Tech I</u>	<u>\$74,614</u>	<u>\$78,729</u>	<u>\$83,025</u>	<u>\$87,614</u>	\$92,420	<u>\$97,573</u>	\$103,012	<u>\$108,755</u>
Telecommunications Tech II	\$79,639	<u>\$84,009</u>	\$88,633	<u>\$93,513</u>	\$98,647	<u>\$104,147</u>	<u>\$109,953</u>	<u>\$116,083</u>
Transportation Plan Reviewer	<u>\$69,115</u>	<u>\$72,902</u>	<u>\$76,908</u>	<u>\$81,132</u>	<u>\$85,611</u>	\$90,383	\$95,422	<u>\$100,742</u>

Position Title	Step 1	Step 2	Step 3	Step 4	<u>Step 5</u>	Step 6	<u>Step 7</u>	Step 8
Accounting Technician	<u>\$52,542</u>	\$55,440	<u>\$58,497</u>	\$61,713	<u>\$65,120</u>	<u>\$67,074</u>	<u>\$69,087</u>	<u>\$71,159</u>
Administrative Assistant I	<u>\$47,320</u>	<u>\$49,931</u>	<u>\$52,669</u>	<u>\$55,567</u>	<u>\$58,624</u>	<u>\$60,383</u>	<u>\$62,194</u>	<u>\$64,060</u>
Administrative Assistant II	<u>\$61,354</u>	<u>\$64,719</u>	<u>\$68,287</u>	<u>\$72,022</u>	<u>\$75,960</u>	<u>\$78,049</u>	<u>\$80,196</u>	<u>\$82,401</u>
Air Quality Data Translator	<u>\$43,371</u>	<u>\$45,728</u>	<u>\$48,243</u>	<u>\$50,918</u>	<u>\$53,720</u>	<u>\$55,332</u>	<u>\$56,991</u>	<u>\$58,701</u>
Building Supervisor	<u>\$66,235</u>	<u>\$69,897</u>	<u>\$73,750</u>	<u>\$77,794</u>	<u>\$82,061</u>	<u>\$84,523</u>	<u>\$87,058</u>	<u>\$89,670</u>
Career Development Intern	<u>\$37,425</u>	<u>\$39,168</u>	<u>\$40,910</u>	_	_	_	_	_
Contracts Assistant	<u>\$47,320</u>	<u>\$49,931</u>	<u>\$52,669</u>	<u>\$55,567</u>	<u>\$58,624</u>	<u>\$60,383</u>	<u>\$62,194</u>	<u>\$64,060</u>
Data Technician	<u>\$49,867</u>	<u>\$52,606</u>	<u>\$55,504</u>	<u>\$58,529</u>	<u>\$61,777</u>	<u>\$63,630</u>	<u>\$65,538</u>	<u>\$67,505</u>
Deputy Board Clerk I	<u>\$48,116</u>	<u>\$50,759</u>	<u>\$53,561</u>	<u>\$56,491</u>	<u>\$59,611</u>	<u>\$61,400</u>	<u>\$63,242</u>	<u>\$65,139</u>
Deputy Board Clerk II	<u>\$57,158</u>	<u>\$60,288</u>	<u>\$63,624</u>	<u>\$67,132</u>	<u>\$70,811</u>	<u>\$72,936</u>	<u>\$75,124</u>	<u>\$77,377</u>
<u>District Storekeeper</u>	<u>\$50,695</u>	<u>\$53,497</u>	<u>\$56,427</u>	<u>\$59,548</u>	<u>\$62,828</u>	<u>\$64,713</u>	<u>\$66,654</u>	<u>\$68,654</u>
Facilities Services Specialist	<u>\$53,338</u>	<u>\$56,268</u>	<u>\$59,388</u>	<u>\$62,637</u>	<u>\$66,076</u>	<u>\$68,058</u>	<u>\$70,099</u>	<u>\$72,202</u>
<u>Facilities Services Tech</u>	<u>\$58,306</u>	<u>\$61,522</u>	<u>\$64,897</u>	<u>\$68,464</u>	<u>\$72,253</u>	<u>\$74,421</u>	<u>\$76,654</u>	<u>\$78,954</u>
Fiscal Assistant	<u>\$42,575</u>	<u>\$44,900</u>	<u>\$47,383</u>	<u>\$49,963</u>	<u>\$52,733</u>	<u>\$54,315</u>	<u>\$55,944</u>	<u>\$57,622</u>
Fleet Services Supervisor	<u>\$54,548</u>	<u>\$57,573</u>	<u>\$60,726</u>	<u>\$64,069</u>	<u>\$67,604</u>	<u>\$69,632</u>	<u>\$71,721</u>	<u>\$73,872</u>
Fleet Services Worker I	<u>\$40,919</u>	<u>\$43,180</u>	<u>\$45,536</u>	<u>\$48,052</u>	<u>\$50,695</u>	<u>\$52,216</u>	<u>\$53,782</u>	<u>\$55,396</u>
Fleet Services Worker II	<u>\$46,747</u>	<u>\$49,326</u>	<u>\$52,033</u>	<u>\$54,899</u>	<u>\$57,892</u>	<u>\$59,629</u>	<u>\$61,418</u>	<u>\$63,260</u>
General Maintenance Helper	<u>\$41,397</u>	<u>\$43,690</u>	<u>\$46,078</u>	<u>\$48,625</u>	<u>\$51,300</u>	<u>\$52,839</u>	<u>\$54,424</u>	<u>\$56,057</u>
General Maintenance Worker	<u>\$61,331</u>	<u>\$64,706</u>	<u>\$68,273</u>	<u>\$72,030</u>	<u>\$75,979</u>	<u>\$78,259</u>	<u>\$80,607</u>	<u>\$83,025</u>
<u>Legislative Assistant</u>	<u>\$66,368</u>	<u>\$70,037</u>	<u>\$73,873</u>	<u>\$77,946</u>	<u>\$82,153</u>	<u>\$84,411</u>	<u>\$86,733</u>	<u>\$89,118</u>
Mail / Subsc Serv Clerk	<u>\$40,919</u>	<u>\$43,180</u>	<u>\$45,536</u>	<u>\$48,052</u>	<u>\$50,695</u>	<u>\$52,216</u>	<u>\$53,782</u>	<u>\$55,396</u>
Mail / Subsc Serv Supervisor	<u>\$50,600</u>	<u>\$53,370</u>	<u>\$56,331</u>	<u>\$59,420</u>	<u>\$62,668</u>	<u>\$64,548</u>	<u>\$66,485</u>	<u>\$68,479</u>
Office Assistant	<u>\$40,919</u>	<u>\$43,180</u>	<u>\$45,536</u>	<u>\$48,052</u>	<u>\$50,695</u>	<u>\$52,216</u>	<u>\$53,782</u>	<u>\$55,396</u>
Offset Press Operator	<u>\$48,848</u>	<u>\$51,555</u>	<u>\$54,389</u>	<u>\$57,382</u>	<u>\$60,535</u>	<u>\$62,351</u>	<u>\$64,221</u>	<u>\$66,148</u>
Payroll Technician	<u>\$48,498</u>	<u>\$51,141</u>	<u>\$53,975</u>	<u>\$56,937</u>	<u>\$60,057</u>	<u>\$61,859</u>	<u>\$63,714</u>	<u>\$65,626</u>
Principal Office Assistant	<u>\$55,790</u>	<u>\$58,847</u>	<u>\$62,095</u>	<u>\$65,502</u>	<u>\$69,101</u>	<u>\$71,173</u>	<u>\$73,309</u>	<u>\$75,508</u>

Position Title	<u>Step 1</u>	Step 2	Step 3	Step 4	<u>Step 5</u>	Step 6	<u>Step 7</u>	Step 8
Print Shop Duplicator	<u>\$42,575</u>	\$44,900	<u>\$47,383</u>	<u>\$49,963</u>	<u>\$52,733</u>	<u>\$54,315</u>	\$55,944	\$57,622
Print Shop Supervisor	<u>\$57,892</u>	<u>\$61,076</u>	<u>\$64,452</u>	<u>\$67,986</u>	<u>\$71,712</u>	<u>\$73,863</u>	<u>\$76,079</u>	<u>\$78,361</u>
Purchasing Assistant	<u>\$54,676</u>	<u>\$57,669</u>	<u>\$60,853</u>	<u>\$64,197</u>	<u>\$67,732</u>	<u>\$69,764</u>	<u>\$71,857</u>	<u>\$74,012</u>
Purchasing Supervisor	<u>\$70,534</u>	<u>\$74,419</u>	<u>\$78,495</u>	<u>\$82,825</u>	<u>\$87,379</u>	\$90,000	\$92,700	<u>\$95,481</u>
Senior Deputy Board Clerk	<u>\$62,695</u>	<u>\$66,134</u>	\$69,780	\$73,632	<u>\$77,655</u>	<u>\$79,985</u>	<u>\$82,384</u>	<u>\$84,856</u>
Senior Fiscal Assistant	<u>\$47,320</u>	<u>\$49,931</u>	<u>\$52,669</u>	<u>\$55,567</u>	<u>\$58,624</u>	<u>\$60,383</u>	<u>\$62,194</u>	<u>\$64,060</u>
Senior Office Assistant	<u>\$45,568</u>	\$48,084	\$50,727	<u>\$53,529</u>	<u>\$56,459</u>	<u>\$58,153</u>	<u>\$59,898</u>	<u>\$61,695</u>
Staff Assistant	<u>\$49,007</u>	<u>\$51,714</u>	<u>\$54,548</u>	<u>\$57,542</u>	\$60,726	<u>\$62,548</u>	<u>\$64,424</u>	<u>\$66,357</u>
Stock Clerk	<u>\$40,919</u>	<u>\$43,180</u>	<u>\$45,536</u>	<u>\$48,052</u>	<u>\$50,695</u>	<u>\$52,216</u>	<u>\$53,782</u>	<u>\$55,396</u>
Supervising Office Assistant	<u>\$50,600</u>	<u>\$53,370</u>	<u>\$56,331</u>	<u>\$59,420</u>	<u>\$62,668</u>	<u>\$64,548</u>	<u>\$66,485</u>	<u>\$68,479</u>

(Increases to steps 6-8)

Position Title	Step 1	Step 2	Step 3	Step 4	Step 5	Step 6	Step 7	Step 8
Accounting Technician	\$52,542	\$55,440	\$58,497	<u>\$61,713</u>	\$65,120	<u>\$68,751</u>	\$70,814	\$72,938
Administrative Assistant I	<u>\$47,320</u>	<u>\$49,931</u>	<u>\$52,669</u>	<u>\$55,567</u>	\$58,624	<u>\$61,892</u>	<u>\$63,749</u>	<u>\$65,662</u>
Administrative Assistant II	\$61,354	\$64,719	\$68,287	\$72,022	\$75,960	\$80,000	\$82,200	<u>\$84,461</u>
Air Quality Data Translator	<u>\$43,371</u>	<u>\$45,728</u>	\$48,243	\$50,918	\$53,720	<u>\$56,715</u>	<u>\$58,416</u>	<u>\$60,169</u>
Building Supervisor	<u>\$66,235</u>	<u>\$69,897</u>	\$73,750	<u>\$77,794</u>	\$82,061	\$86,636	\$89,235	<u>\$91,912</u>
Career Development Intern	<u>\$37,425</u>	\$39,168	\$40,910	_	ı		_	_
Contracts Assistant	<u>\$47,320</u>	<u>\$49,931</u>	<u>\$52,669</u>	<u>\$55,567</u>	<u>\$58,624</u>	<u>\$61,892</u>	<u>\$63,749</u>	<u>\$65,662</u>
Data Technician	<u>\$49,867</u>	<u>\$52,606</u>	<u>\$55,504</u>	<u>\$58,529</u>	<u>\$61,777</u>	<u>\$65,220</u>	<u>\$67,177</u>	<u>\$69,192</u>
Deputy Board Clerk I	<u>\$48,116</u>	<u>\$50,759</u>	<u>\$53,561</u>	<u>\$56,491</u>	<u>\$59,611</u>	<u>\$62,935</u>	<u>\$64,823</u>	<u>\$66,768</u>
Deputy Board Clerk II	<u>\$57,158</u>	<u>\$60,288</u>	<u>\$63,624</u>	<u>\$67,132</u>	<u>\$70,811</u>	<u>\$74,759</u>	<u>\$77,002</u>	<u>\$79,312</u>
<u>District Storekeeper</u>	<u>\$50,695</u>	<u>\$53,497</u>	<u>\$56,427</u>	<u>\$59,548</u>	<u>\$62,828</u>	\$66,330	<u>\$68,320</u>	<u>\$70,370</u>
Facilities Services Specialist	<u>\$53,338</u>	<u>\$56,268</u>	\$59,388	\$62,637	\$66,076	\$69,759	<u>\$71,852</u>	<u>\$74,007</u>
Facilities Services Tech	<u>\$58,306</u>	<u>\$61,522</u>	<u>\$64,897</u>	<u>\$68,464</u>	<u>\$72,253</u>	\$76,282	<u>\$78,570</u>	<u>\$80,927</u>
Fiscal Assistant	<u>\$42,575</u>	<u>\$44,900</u>	<u>\$47,383</u>	<u>\$49,963</u>	<u>\$52,733</u>	\$55,672	<u>\$57,343</u>	<u>\$59,063</u>
Fleet Services Supervisor	<u>\$54,548</u>	<u>\$57,573</u>	<u>\$60,726</u>	<u>\$64,069</u>	<u>\$67,604</u>	\$71,373	<u>\$73,514</u>	<u>\$75,719</u>
Fleet Services Worker I	<u>\$40,919</u>	<u>\$43,180</u>	<u>\$45,536</u>	<u>\$48,052</u>	<u>\$50,695</u>	<u>\$53,521</u>	<u>\$55,127</u>	<u>\$56,781</u>
Fleet Services Worker II	<u>\$46,747</u>	<u>\$49,326</u>	<u>\$52,033</u>	<u>\$54,899</u>	<u>\$57,892</u>	<u>\$61,120</u>	<u>\$62,953</u>	<u>\$64,842</u>
General Maintenance Helper	<u>\$41,397</u>	<u>\$43,690</u>	<u>\$46,078</u>	<u>\$48,625</u>	<u>\$51,300</u>	\$54,160	<u>\$55,785</u>	<u>\$57,458</u>
General Maintenance Worker	<u>\$61,331</u>	<u>\$64,706</u>	<u>\$68,273</u>	<u>\$72,030</u>	<u>\$75,979</u>	\$80,215	<u>\$82,622</u>	<u>\$85,100</u>
Legislative Assistant	<u>\$66,368</u>	<u>\$70,037</u>	<u>\$73,873</u>	<u>\$77,946</u>	<u>\$82,153</u>	\$86,522	<u>\$88,901</u>	<u>\$91,346</u>
Mail / Subsc Services Clerk	<u>\$40,919</u>	<u>\$43,180</u>	<u>\$45,536</u>	<u>\$48,052</u>	<u>\$50,695</u>	<u>\$53,521</u>	<u>\$55,127</u>	<u>\$56,781</u>
Mail / Subsc Serv Supervisor	<u>\$50,600</u>	<u>\$53,370</u>	<u>\$56,331</u>	<u>\$59,420</u>	<u>\$62,668</u>	<u>\$66,162</u>	<u>\$68,147</u>	<u>\$70,191</u>
Office Assistant	<u>\$40,919</u>	<u>\$43,180</u>	<u>\$45,536</u>	<u>\$48,052</u>	<u>\$50,695</u>	<u>\$53,521</u>	<u>\$55,127</u>	<u>\$56,781</u>
Offset Press Operator	<u>\$48,848</u>	<u>\$51,555</u>	<u>\$54,389</u>	<u>\$57,382</u>	<u>\$60,535</u>	<u>\$63,910</u>	<u>\$65,827</u>	<u>\$67,802</u>
Payroll Technician	<u>\$48,498</u>	<u>\$51,141</u>	<u>\$53,975</u>	<u>\$56,937</u>	<u>\$60,057</u>	<u>\$63,405</u>	<u>\$65,307</u>	<u>\$67,266</u>

(Increases to steps 6-8)

Position Title	Step 1	Step 2	Step 3	Step 4	Step 5	Step 6	<u>Step 7</u>	Step 8
Principal Office Assistant	\$55,790	<u>\$58,847</u>	\$62,095	\$65,502	<u>\$69,101</u>	<u>\$72,953</u>	<u>\$75,141</u>	<u>\$77,396</u>
Print Shop Duplicator	\$42,57 <u>5</u>	<u>\$44,900</u>	<u>\$47,383</u>	\$49,963	\$52,733	\$55,672	\$57,343	\$59,063
Print Shop Supervisor	\$57,892	<u>\$61,076</u>	<u>\$64,452</u>	<u>\$67,986</u>	\$71,712	\$75,710	<u>\$77,981</u>	<u>\$80,320</u>
Purchasing Assistant	<u>\$54,676</u>	<u>\$57,669</u>	\$60,853	\$64,197	\$67,732	\$71,508	<u>\$73,653</u>	<u>\$75,863</u>
Purchasing Supervisor	\$70,534	<u>\$74,419</u>	<u>\$78,495</u>	<u>\$82,825</u>	\$87,379	\$92,250	<u>\$95,018</u>	<u>\$97,868</u>
Senior Deputy Board Clerk	\$62,69 <u>5</u>	<u>\$66,134</u>	\$69,780	\$73,632	<u>\$77,655</u>	<u>\$81,984</u>	<u>\$84,444</u>	<u>\$86,977</u>
Senior Fiscal Assistant	\$47,320	<u>\$49,931</u>	<u>\$52,669</u>	\$55,567	\$58,624	\$61,892	<u>\$63,749</u>	<u>\$65,662</u>
Senior Office Assistant	\$45,568	<u>\$48,084</u>	\$50,727	\$53,529	\$56,459	\$59,607	<u>\$61,395</u>	<u>\$63,237</u>
Staff Assistant	\$49,007	<u>\$51,714</u>	<u>\$54,548</u>	\$57,542	\$60,726	\$64,111	<u>\$66,035</u>	<u>\$68,016</u>
Stock Clerk	\$40,919	<u>\$43,180</u>	<u>\$45,536</u>	\$48,052	<u>\$50,695</u>	<u>\$53,521</u>	<u>\$55,127</u>	<u>\$56,781</u>
Supervising Office Assistant	<u>\$50,600</u>	<u>\$53,370</u>	<u>\$56,331</u>	\$59,420	<u>\$62,668</u>	<u>\$66,162</u>	<u>\$68,147</u>	<u>\$70,191</u>

Position Title	Step 1	Step 2	Step 3	Step 4	<u>Step 5</u>	Step 6	<u>Step 7</u>	Step 8
Accounting Technician	<u>\$54,644</u>	\$57,657	<u>\$60,837</u>	<u>\$64,182</u>	<u>\$67,725</u>	<u>\$71,501</u>	<u>\$73,646</u>	<u>\$75,856</u>
Administrative Assistant I	<u>\$49,213</u>	<u>\$51,928</u>	<u>\$54,776</u>	<u>\$57,790</u>	<u>\$60,969</u>	<u>\$64,368</u>	<u>\$66,299</u>	<u>\$68,288</u>
Administrative Assistant II	<u>\$63,808</u>	<u>\$67,308</u>	<u>\$71,018</u>	<u>\$74,903</u>	<u>\$78,998</u>	<u>\$83,200</u>	<u>\$85,488</u>	<u>\$87,839</u>
Air Quality Data Translator	<u>\$45,106</u>	<u>\$47,557</u>	<u>\$50,173</u>	<u>\$52,955</u>	<u>\$55,869</u>	<u>\$58,983</u>	<u>\$60,753</u>	<u>\$62,576</u>
Building Supervisor	<u>\$68,884</u>	<u>\$72,693</u>	<u>\$76,700</u>	<u>\$80,906</u>	<u>\$85,344</u>	<u>\$90,101</u>	<u>\$92,804</u>	<u>\$95,588</u>
Career Development Intern	<u>\$38,922</u>	<u>\$40,734</u>	<u>\$42,547</u>	_	_	_	_	_
Contracts Assistant	<u>\$49,213</u>	<u>\$51,928</u>	<u>\$54,776</u>	<u>\$57,790</u>	<u>\$60,969</u>	<u>\$64,368</u>	<u>\$66,299</u>	<u>\$68,288</u>
Data Technician	<u>\$51,862</u>	<u>\$54,710</u>	<u>\$57,724</u>	<u>\$60,870</u>	<u>\$64,248</u>	<u>\$67,829</u>	<u>\$69,864</u>	<u>\$71,960</u>
Deputy Board Clerk I	<u>\$50,040</u>	<u>\$52,789</u>	<u>\$55,704</u>	<u>\$58,750</u>	<u>\$61,996</u>	<u>\$65,452</u>	<u>\$67,416</u>	<u>\$69,438</u>
Deputy Board Clerk II	<u>\$59,445</u>	<u>\$62,699</u>	<u>\$66,169</u>	<u>\$69,817</u>	<u>\$73,644</u>	<u>\$77,749</u>	<u>\$80,082</u>	<u>\$82,484</u>
<u>District Storekeeper</u>	<u>\$52,723</u>	<u>\$55,637</u>	<u>\$58,684</u>	<u>\$61,930</u>	<u>\$65,341</u>	<u>\$68,984</u>	<u>\$71,053</u>	<u>\$73,185</u>
Facilities Services Specialist	<u>\$55,472</u>	<u>\$58,519</u>	<u>\$61,764</u>	<u>\$65,142</u>	<u>\$68,719</u>	<u>\$72,549</u>	<u>\$74,726</u>	<u>\$76,968</u>
<u>Facilities Services Tech</u>	<u>\$60,638</u>	<u>\$63,983</u>	<u>\$67,493</u>	<u>\$71,202</u>	<u>\$75,143</u>	<u>\$79,333</u>	<u>\$81,713</u>	<u>\$84,165</u>
Fiscal Assistant	<u>\$44,278</u>	<u>\$46,696</u>	<u>\$49,279</u>	<u>\$51,961</u>	<u>\$54,842</u>	<u>\$57,899</u>	<u>\$59,636</u>	<u>\$61,425</u>
Fleet Services Supervisor	<u>\$56,730</u>	<u>\$59,876</u>	<u>\$63,155</u>	<u>\$66,632</u>	<u>\$70,308</u>	<u>\$74,228</u>	<u>\$76,454</u>	<u>\$78,748</u>
Fleet Services Worker I	<u>\$42,556</u>	<u>\$44,907</u>	<u>\$47,358</u>	<u>\$49,974</u>	<u>\$52,723</u>	<u>\$55,662</u>	<u>\$57,332</u>	<u>\$59,052</u>
Fleet Services Worker II	<u>\$48,616</u>	<u>\$51,299</u>	<u>\$54,114</u>	<u>\$57,094</u>	<u>\$60,207</u>	<u>\$63,564</u>	<u>\$65,471</u>	<u>\$67,435</u>
General Maintenance Helper	<u>\$43,053</u>	<u>\$45,437</u>	<u>\$47,921</u>	<u>\$50,570</u>	<u>\$53,352</u>	<u>\$56,326</u>	<u>\$58,016</u>	<u>\$59,757</u>
General Maintenance Worker	<u>\$63,784</u>	<u>\$67,295</u>	<u>\$71,004</u>	<u>\$74,912</u>	<u>\$79,018</u>	<u>\$83,424</u>	<u>\$85,927</u>	<u>\$88,504</u>
Legislative Assistant	<u>\$69,023</u>	<u>\$72,838</u>	<u>\$76,828</u>	<u>\$81,063</u>	<u>\$85,439</u>	<u>\$89,982</u>	<u>\$92,457</u>	<u>\$94,999</u>
Mail / Subsc Serv Clerk	<u>\$42,556</u>	<u>\$44,907</u>	<u>\$47,358</u>	<u>\$49,974</u>	<u>\$52,723</u>	<u>\$55,662</u>	<u>\$57,332</u>	<u>\$59,052</u>
Mail / Subsc Serv Supervisor	<u>\$52,624</u>	<u>\$55,505</u>	<u>\$58,585</u>	<u>\$61,797</u>	<u>\$65,175</u>	<u>\$68,808</u>	<u>\$70,872</u>	<u>\$72,999</u>
Office Assistant	<u>\$42,556</u>	<u>\$44,907</u>	<u>\$47,358</u>	<u>\$49,974</u>	<u>\$52,723</u>	<u>\$55,662</u>	<u>\$57,332</u>	<u>\$59,052</u>
Offset Press Operator	<u>\$50,802</u>	<u>\$53,617</u>	<u>\$56,565</u>	<u>\$59,678</u>	<u>\$62,956</u>	<u>\$66,466</u>	<u>\$68,460</u>	<u>\$70,514</u>
Payroll Technician	<u>\$50,438</u>	<u>\$53,187</u>	<u>\$56,134</u>	<u>\$59,214</u>	<u>\$62,459</u>	<u>\$65,941</u>	<u>\$67,919</u>	<u>\$69,957</u>
Principal Office Assistant	<u>\$58,022</u>	<u>\$61,201</u>	<u>\$64,579</u>	<u>\$68,123</u>	<u>\$71,865</u>	<u>\$75,871</u>	<u>\$78,147</u>	<u>\$80,491</u>

Position Title	Step 1	Step 2	Step 3	Step 4	<u>Step 5</u>	Step 6	Step 7	<u>Step 8</u>
Print Shop Duplicator	\$44,278	<u>\$46,696</u>	<u>\$49,279</u>	<u>\$51,961</u>	\$54,842	\$57,899	<u>\$59,636</u>	<u>\$61,425</u>
Print Shop Supervisor	<u>\$60,207</u>	<u>\$63,519</u>	<u>\$67,030</u>	<u>\$70,706</u>	<u>\$74,580</u>	<u>\$78,738</u>	<u>\$81,100</u>	<u>\$83,533</u>
Purchasing Assistant	<u>\$56,863</u>	<u>\$59,976</u>	<u>\$63,287</u>	<u>\$66,765</u>	<u>\$70,441</u>	<u>\$74,368</u>	<u>\$76,599</u>	<u>\$78,897</u>
Purchasing Supervisor	<u>\$73,355</u>	<u>\$77,395</u>	<u>\$81,634</u>	<u>\$86,138</u>	<u>\$90,874</u>	<u>\$95,940</u>	<u>\$98,819</u>	<u>\$101,783</u>
Senior Deputy Board Clerk	<u>\$65,203</u>	<u>\$68,779</u>	<u>\$72,571</u>	<u>\$76,577</u>	<u>\$80,761</u>	<u>\$85,264</u>	<u>\$87,822</u>	<u>\$90,456</u>
Senior Fiscal Assistant	\$49,213	<u>\$51,928</u>	<u>\$54,776</u>	<u>\$57,790</u>	<u>\$60,969</u>	<u>\$64,368</u>	\$66,299	<u>\$68,288</u>
Senior Office Assistant	<u>\$47,391</u>	<u>\$50,007</u>	<u>\$52,756</u>	<u>\$55,670</u>	<u>\$58,717</u>	<u>\$61,991</u>	<u>\$63,851</u>	<u>\$65,767</u>
Staff Assistant	<u>\$50,968</u>	<u>\$53,783</u>	<u>\$56,730</u>	<u>\$59,843</u>	<u>\$63,155</u>	<u>\$66,676</u>	<u>\$68,676</u>	<u>\$70,736</u>
Stock Clerk	<u>\$42,556</u>	<u>\$44,907</u>	<u>\$47,358</u>	<u>\$49,974</u>	<u>\$52,723</u>	<u>\$55,662</u>	<u>\$57,332</u>	<u>\$59,052</u>
Supervising Office Assistant	<u>\$52,624</u>	<u>\$55,505</u>	<u>\$58,585</u>	<u>\$61,797</u>	<u>\$65,175</u>	<u>\$68,808</u>	<u>\$70,872</u>	<u>\$72,999</u>

Position Title	Step 1	Step 2	Step 3	Step 4	<u>Step 5</u>	Step 6	<u>Step 7</u>	Step 8
Accounting Technician	<u>\$56,283</u>	\$59,387	<u>\$62,662</u>	<u>\$66,107</u>	\$69 , 757	<u>\$73,646</u>	<u>\$75,856</u>	<u>\$78,131</u>
Administrative Assistant I	<u>\$50,689</u>	<u>\$53,486</u>	<u>\$56,420</u>	<u>\$59,524</u>	<u>\$62,798</u>	<u>\$66,299</u>	<u>\$68,288</u>	<u>\$70,337</u>
Administrative Assistant II	<u>\$65,722</u>	<u>\$69,327</u>	<u>\$73,149</u>	<u>\$77,150</u>	<u>\$81,368</u>	<u>\$85,696</u>	<u>\$88,053</u>	<u>\$90,475</u>
Air Quality Data Translator	<u>\$46,459</u>	<u>\$48,983</u>	<u>\$51,678</u>	<u>\$54,543</u>	<u>\$57,545</u>	<u>\$60,753</u>	<u>\$62,576</u>	<u>\$64,453</u>
Building Supervisor	<u>\$70,951</u>	<u>\$74,874</u>	<u>\$79,001</u>	<u>\$83,333</u>	<u>\$87,904</u>	<u>\$92,804</u>	<u>\$95,588</u>	<u>\$98,456</u>
Career Development Intern	<u>\$40,090</u>	<u>\$41,956</u>	<u>\$43,823</u>	_	_	_	_	_
Contracts Assistant	<u>\$50,689</u>	<u>\$53,486</u>	<u>\$56,420</u>	<u>\$59,524</u>	<u>\$62,798</u>	<u>\$66,299</u>	<u>\$68,288</u>	<u>\$70,337</u>
<u>Data Technician</u>	<u>\$53,418</u>	<u>\$56,351</u>	<u>\$59,455</u>	<u>\$62,696</u>	<u>\$66,175</u>	<u>\$69,864</u>	<u>\$71,960</u>	<u>\$74,119</u>
Deputy Board Clerk I	<u>\$51,542</u>	<u>\$54,373</u>	<u>\$57,375</u>	<u>\$60,513</u>	<u>\$63,856</u>	<u>\$67,416</u>	<u>\$69,438</u>	<u>\$71,521</u>
Deputy Board Clerk II	<u>\$61,228</u>	<u>\$64,580</u>	<u>\$68,154</u>	<u>\$71,911</u>	<u>\$75,853</u>	<u>\$80,082</u>	<u>\$82,484</u>	<u>\$84,959</u>
<u>District Storekeeper</u>	<u>\$54,305</u>	<u>\$57,306</u>	<u>\$60,445</u>	<u>\$63,787</u>	<u>\$67,301</u>	<u>\$71,053</u>	<u>\$73,185</u>	<u>\$75,380</u>
Facilities Services Specialist	<u>\$57,136</u>	<u>\$60,274</u>	<u>\$63,617</u>	<u>\$67,096</u>	<u>\$70,780</u>	<u>\$74,726</u>	<u>\$76,968</u>	<u>\$79,277</u>
Facilities Services Tech	<u>\$62,457</u>	<u>\$65,902</u>	<u>\$69,518</u>	<u>\$73,339</u>	<u>\$77,398</u>	<u>\$81,713</u>	<u>\$84,165</u>	<u>\$86,689</u>
Fiscal Assistant	<u>\$45,606</u>	<u>\$48,096</u>	<u>\$50,757</u>	<u>\$53,520</u>	<u>\$56,488</u>	<u>\$59,636</u>	<u>\$61,425</u>	<u>\$63,268</u>
Fleet Services Supervisor	<u>\$58,432</u>	<u>\$61,673</u>	<u>\$65,050</u>	<u>\$68,631</u>	<u>\$72,418</u>	<u>\$76,454</u>	<u>\$78,748</u>	<u>\$81,110</u>
Fleet Services Worker I	<u>\$43,833</u>	<u>\$46,254</u>	<u>\$48,779</u>	<u>\$51,473</u>	<u>\$54,305</u>	<u>\$57,332</u>	<u>\$59,052</u>	<u>\$60,823</u>
Fleet Services Worker II	<u>\$50,075</u>	<u>\$52,838</u>	<u>\$55,737</u>	<u>\$58,807</u>	<u>\$62,014</u>	<u>\$65,471</u>	<u>\$67,435</u>	<u>\$69,458</u>
General Maintenance Helper	<u>\$44,344</u>	<u>\$46,800</u>	<u>\$49,359</u>	<u>\$52,087</u>	<u>\$54,953</u>	<u>\$58,016</u>	<u>\$59,757</u>	<u>\$61,549</u>
General Maintenance Worker	<u>\$65,698</u>	<u>\$69,313</u>	<u>\$73,134</u>	<u>\$77,159</u>	<u>\$81,389</u>	<u>\$85,927</u>	<u>\$88,504</u>	<u>\$91,159</u>
<u>Legislative Assistant</u>	<u>\$71,094</u>	<u>\$75,023</u>	<u>\$79,133</u>	<u>\$83,495</u>	<u>\$88,002</u>	<u>\$92,682</u>	<u>\$95,231</u>	<u>\$97,849</u>
Mail / Subsc Serv Clerk	<u>\$43,833</u>	<u>\$46,254</u>	<u>\$48,779</u>	<u>\$51,473</u>	<u>\$54,305</u>	<u>\$57,332</u>	<u>\$59,052</u>	<u>\$60,823</u>
Mail / Subsc Serv Supervisor	<u>\$54,202</u>	<u>\$57,170</u>	<u>\$60,342</u>	<u>\$63,651</u>	<u>\$67,130</u>	<u>\$70,872</u>	<u>\$72,999</u>	<u>\$75,189</u>
Office Assistant	<u>\$43,833</u>	<u>\$46,254</u>	<u>\$48,779</u>	<u>\$51,473</u>	<u>\$54,305</u>	<u>\$57,332</u>	<u>\$59,052</u>	<u>\$60,823</u>
Offset Press Operator	<u>\$52,326</u>	<u>\$55,226</u>	<u>\$58,262</u>	<u>\$61,468</u>	<u>\$64,845</u>	<u>\$68,460</u>	<u>\$70,514</u>	<u>\$72,629</u>
Payroll Technician	<u>\$51,951</u>	<u>\$54,782</u>	<u>\$57,818</u>	<u>\$60,990</u>	<u>\$64,333</u>	<u>\$67,919</u>	<u>\$69,957</u>	<u>\$72,056</u>
Principal Office Assistant	<u>\$59,762</u>	<u>\$63,037</u>	<u>\$66,516</u>	<u>\$70,166</u>	<u>\$74,021</u>	<u>\$78,147</u>	<u>\$80,491</u>	<u>\$82,906</u>

Position Title	Step 1	Step 2	Step 3	Step 4	<u>Step 5</u>	<u>Step 6</u>	Step 7	<u>Step 8</u>
Print Shop Duplicator	\$45,606	<u>\$48,096</u>	\$50,757	\$53,520	\$56,488	<u>\$59,636</u>	<u>\$61,425</u>	\$63,268
Print Shop Supervisor	<u>\$62,014</u>	<u>\$65,425</u>	<u>\$69,041</u>	<u>\$72,827</u>	<u>\$76,818</u>	<u>\$81,100</u>	<u>\$83,533</u>	<u>\$86,039</u>
Purchasing Assistant	<u>\$58,569</u>	<u>\$61,775</u>	<u>\$65,186</u>	<u>\$68,768</u>	<u>\$72,554</u>	<u>\$76,599</u>	<u>\$78,897</u>	<u>\$81,264</u>
Purchasing Supervisor	<u>\$75,556</u>	<u>\$79,717</u>	<u>\$84,084</u>	<u>\$88,723</u>	\$93,600	<u>\$98,819</u>	\$101,783	<u>\$104,837</u>
Senior Deputy Board Clerk	\$67,159	<u>\$70,843</u>	<u>\$74,748</u>	<u>\$78,874</u>	\$83,184	<u>\$87,822</u>	\$90,456	\$93,170
Senior Fiscal Assistant	\$50,689	<u>\$53,486</u>	<u>\$56,420</u>	<u>\$59,524</u>	\$62,798	<u>\$66,299</u>	\$68,288	<u>\$70,337</u>
Senior Office Assistant	\$48,813	<u>\$51,508</u>	<u>\$54,339</u>	<u>\$57,341</u>	\$60,479	<u>\$63,851</u>	\$65,767	<u>\$67,740</u>
Staff Assistant	\$52,497	<u>\$55,396</u>	<u>\$58,432</u>	<u>\$61,638</u>	<u>\$65,050</u>	<u>\$68,676</u>	\$70,736	<u>\$72,858</u>
Stock Clerk	\$43,833	<u>\$46,254</u>	<u>\$48,779</u>	<u>\$51,473</u>	<u>\$54,305</u>	<u>\$57,332</u>	\$59,052	<u>\$60,823</u>
Supervising Office Assistant	<u>\$54,202</u>	<u>\$57,170</u>	\$60,342	<u>\$63,651</u>	<u>\$67,130</u>	<u>\$70,872</u>	<u>\$72,999</u>	<u>\$75,189</u>

(Increases to steps 7-8)

Position Title	Step 1	Step 2	Step 3	Step 4	Step 5	Step 6	Step 7	Step 8
Accounting Technician	\$56,283	\$59,387	\$62,662	<u>\$66,107</u>	\$69,757	<u>\$73,646</u>	<u>\$77,752</u>	<u>\$80,085</u>
Administrative Assistant I	\$50,689	<u>\$53,486</u>	<u>\$56,420</u>	<u>\$59,524</u>	<u>\$62,798</u>	<u>\$66,299</u>	<u>\$69,995</u>	<u>\$72,095</u>
Administrative Assistant II	\$65,722	\$69,327	\$73,149	\$77,150	\$81,368	\$85,696	<u>\$90,254</u>	\$92,736
Air Quality Data Translator	\$46,459	<u>\$48,983</u>	<u>\$51,678</u>	<u>\$54,543</u>	<u>\$57,545</u>	<u>\$60,753</u>	<u>\$64,140</u>	<u>\$66,064</u>
Building Supervisor	\$70,951	<u>\$74,874</u>	<u>\$79,001</u>	\$83,333	\$87,904	\$92,804	<u>\$97,978</u>	<u>\$100,918</u>
Career Development Intern	\$40,090	\$41,956	<u>\$43,823</u>	=	ı	ı		_
Contracts Assistant	<u>\$50,689</u>	<u>\$53,486</u>	<u>\$56,420</u>	<u>\$59,524</u>	<u>\$62,798</u>	<u>\$66,299</u>	<u>\$69,995</u>	<u>\$72,095</u>
Data Technician	<u>\$53,418</u>	<u>\$56,351</u>	<u>\$59,455</u>	<u>\$62,696</u>	<u>\$66,175</u>	<u>\$69,864</u>	<u>\$73,759</u>	<u>\$75,972</u>
Deputy Board Clerk I	<u>\$51,542</u>	<u>\$54,373</u>	<u>\$57,375</u>	<u>\$60,513</u>	<u>\$63,856</u>	<u>\$67,416</u>	<u>\$71,174</u>	<u>\$73,309</u>
Deputy Board Clerk II	<u>\$61,228</u>	<u>\$64,580</u>	<u>\$68,154</u>	<u>\$71,911</u>	<u>\$75,853</u>	<u>\$80,082</u>	<u>\$84,546</u>	<u>\$87,083</u>
<u>District Storekeeper</u>	<u>\$54,305</u>	<u>\$57,306</u>	<u>\$60,445</u>	<u>\$63,787</u>	<u>\$67,301</u>	<u>\$71,053</u>	<u>\$75,014</u>	<u>\$77,265</u>
Facilities Services Specialist	<u>\$57,136</u>	<u>\$60,274</u>	<u>\$63,617</u>	<u>\$67,096</u>	<u>\$70,780</u>	<u>\$74,726</u>	<u>\$78,892</u>	<u>\$81,259</u>
Facilities Services Tech	<u>\$62,457</u>	<u>\$65,902</u>	<u>\$69,518</u>	<u>\$73,339</u>	<u>\$77,398</u>	<u>\$81,713</u>	<u>\$86,269</u>	<u>\$88,857</u>
Fiscal Assistant	<u>\$45,606</u>	<u>\$48,096</u>	<u>\$50,757</u>	<u>\$53,520</u>	<u>\$56,488</u>	<u>\$59,636</u>	<u>\$62,961</u>	<u>\$64,850</u>
Fleet Services Supervisor	<u>\$58,432</u>	<u>\$61,673</u>	<u>\$65,050</u>	<u>\$68,631</u>	<u>\$72,418</u>	<u>\$76,454</u>	<u>\$80,717</u>	<u>\$83,138</u>
Fleet Services Worker I	<u>\$43,833</u>	<u>\$46,254</u>	<u>\$48,779</u>	<u>\$51,473</u>	<u>\$54,305</u>	<u>\$57,332</u>	<u>\$60,528</u>	<u>\$62,344</u>
Fleet Services Worker II	<u>\$50,075</u>	<u>\$52,838</u>	<u>\$55,737</u>	<u>\$58,807</u>	<u>\$62,014</u>	<u>\$65,471</u>	<u>\$69,121</u>	<u>\$71,195</u>
General Maintenance Helper	<u>\$44,344</u>	<u>\$46,800</u>	<u>\$49,359</u>	<u>\$52,087</u>	<u>\$54,953</u>	<u>\$58,016</u>	<u>\$61,250</u>	<u>\$63,088</u>
General Maintenance Worker	<u>\$65,698</u>	<u>\$69,313</u>	<u>\$73,134</u>	<u>\$77,159</u>	<u>\$81,389</u>	<u>\$85,927</u>	<u>\$90,717</u>	<u>\$93,438</u>
Legislative Assistant	<u>\$71,094</u>	<u>\$75,023</u>	<u>\$79,133</u>	<u>\$83,495</u>	<u>\$88,002</u>	<u>\$92,682</u>	<u>\$97,611</u>	<u>\$100,296</u>
Mail / Subsc Serv Clerk	<u>\$43,833</u>	<u>\$46,254</u>	<u>\$48,779</u>	<u>\$51,473</u>	<u>\$54,305</u>	<u>\$57,332</u>	<u>\$60,528</u>	<u>\$62,344</u>
Mail / Subsc Serv Supervisor	<u>\$54,202</u>	<u>\$57,170</u>	<u>\$60,342</u>	<u>\$63,651</u>	<u>\$67,130</u>	<u>\$70,872</u>	<u>\$74,824</u>	<u>\$77,068</u>
Office Assistant	<u>\$43,833</u>	<u>\$46,254</u>	<u>\$48,779</u>	<u>\$51,473</u>	<u>\$54,305</u>	<u>\$57,332</u>	<u>\$60,528</u>	<u>\$62,344</u>
Offset Press Operator	<u>\$52,326</u>	<u>\$55,226</u>	<u>\$58,262</u>	<u>\$61,468</u>	<u>\$64,845</u>	<u>\$68,460</u>	<u>\$72,277</u>	<u>\$74,445</u>
Payroll Technician	<u>\$51,951</u>	<u>\$54,782</u>	<u>\$57,818</u>	<u>\$60,990</u>	<u>\$64,333</u>	<u>\$67,919</u>	<u>\$71,706</u>	<u>\$73,857</u>

(Increases to steps 7-8)

Position Title	Step 1	Step 2	Step 3	Step 4	<u>Step 5</u>	Step 6	Step 7	Step 8
Principal Office Assistant	\$59,762	<u>\$63,037</u>	\$66,516	<u>\$70,166</u>	<u>\$74,021</u>	<u>\$78,147</u>	<u>\$82,504</u>	<u>\$84,979</u>
Print Shop Duplicator	<u>\$45,606</u>	<u>\$48,096</u>	<u>\$50,757</u>	<u>\$53,520</u>	<u>\$56,488</u>	<u>\$59,636</u>	<u>\$62,961</u>	<u>\$64,850</u>
Print Shop Supervisor	<u>\$62,014</u>	<u>\$65,425</u>	<u>\$69,041</u>	<u>\$72,827</u>	<u>\$76,818</u>	<u>\$81,100</u>	<u>\$85,621</u>	<u>\$88,190</u>
Purchasing Assistant	<u>\$58,569</u>	<u>\$61,775</u>	<u>\$65,186</u>	<u>\$68,768</u>	<u>\$72,554</u>	<u>\$76,599</u>	<u>\$80,870</u>	<u>\$83,296</u>
Purchasing Supervisor	<u>\$75,556</u>	<u>\$79,717</u>	<u>\$84,084</u>	\$88,723	\$93,600	<u>\$98,819</u>	\$104,328	<u>\$107,458</u>
Senior Deputy Board Clerk	<u>\$67,159</u>	<u>\$70,843</u>	<u>\$74,748</u>	<u>\$78,874</u>	<u>\$83,184</u>	<u>\$87,822</u>	\$92,718	<u>\$95,499</u>
Senior Fiscal Assistant	<u>\$50,689</u>	<u>\$53,486</u>	<u>\$56,420</u>	<u>\$59,524</u>	<u>\$62,798</u>	<u>\$66,299</u>	\$69,995	<u>\$72,095</u>
Senior Office Assistant	<u>\$48,813</u>	<u>\$51,508</u>	<u>\$54,339</u>	<u>\$57,341</u>	\$60,479	<u>\$63,851</u>	<u>\$67,411</u>	<u>\$69,433</u>
Staff Assistant	<u>\$52,497</u>	<u>\$55,396</u>	<u>\$58,432</u>	<u>\$61,638</u>	<u>\$65,050</u>	<u>\$68,676</u>	\$72,505	<u>\$74,680</u>
Stock Clerk	<u>\$43,833</u>	<u>\$46,254</u>	<u>\$48,779</u>	<u>\$51,473</u>	<u>\$54,305</u>	<u>\$57,332</u>	\$60,528	<u>\$62,344</u>
Supervising Office Assistant	<u>\$54,202</u>	<u>\$57,170</u>	<u>\$60,342</u>	<u>\$63,651</u>	<u>\$67,130</u>	<u>\$70,872</u>	<u>\$74,824</u>	<u>\$77,068</u>

Position Title	Step 1	Step 2	Step 3	Step 4	Step 5	Step 6	<u>Step 7</u>	Step 8
Accounting Technician	\$57,409	\$60,575	<u>\$63,915</u>	<u>\$67,429</u>	<u>\$71,152</u>	<u>\$75,119</u>	<u>\$79,307</u>	<u>\$81,686</u>
Administrative Assistant I	<u>\$51,703</u>	<u>\$54,556</u>	<u>\$57,548</u>	<u>\$60,714</u>	<u>\$64,054</u>	<u>\$67,625</u>	<u>\$71,395</u>	<u>\$73,537</u>
Administrative Assistant II	<u>\$67,036</u>	<u>\$70,714</u>	<u>\$74,612</u>	<u>\$78,693</u>	<u>\$82,996</u>	<u>\$87,410</u>	<u>\$92,059</u>	<u>\$94,591</u>
Air Quality Data Translator	<u>\$47,388</u>	<u>\$49,963</u>	<u>\$52,712</u>	<u>\$55,634</u>	<u>\$58,696</u>	<u>\$61,968</u>	<u>\$65,423</u>	<u>\$67,385</u>
Building Supervisor	<u>\$72,370</u>	<u>\$76,371</u>	<u>\$80,581</u>	<u>\$85,000</u>	<u>\$89,662</u>	<u>\$94,660</u>	<u>\$99,938</u>	<u>\$102,936</u>
Career Development Intern	<u>\$40,892</u>	<u>\$42,796</u>	<u>\$44,699</u>	_	_	_	_	_
Contracts Assistant	<u>\$51,703</u>	<u>\$54,556</u>	<u>\$57,548</u>	<u>\$60,714</u>	<u>\$64,054</u>	<u>\$67,625</u>	<u>\$71,395</u>	<u>\$73,537</u>
<u>Data Technician</u>	<u>\$54,486</u>	<u>\$57,478</u>	<u>\$60,645</u>	<u>\$63,950</u>	<u>\$67,499</u>	<u>\$71,261</u>	<u>\$75,234</u>	<u>\$77,491</u>
Deputy Board Clerk I	<u>\$52,572</u>	<u>\$55,460</u>	<u>\$58,522</u>	<u>\$61,723</u>	<u>\$65,133</u>	<u>\$68,764</u>	<u>\$72,598</u>	<u>\$74,776</u>
Deputy Board Clerk II	<u>\$62,452</u>	<u>\$65,872</u>	<u>\$69,517</u>	<u>\$73,350</u>	<u>\$77,370</u>	<u>\$81,684</u>	<u>\$86,237</u>	<u>\$88,825</u>
<u>District Storekeeper</u>	<u>\$55,391</u>	<u>\$58,453</u>	<u>\$61,654</u>	<u>\$65,063</u>	<u>\$68,647</u>	<u>\$72,474</u>	<u>\$76,515</u>	<u>\$78,810</u>
Facilities Services Specialist	<u>\$58,279</u>	<u>\$61,480</u>	<u>\$64,889</u>	<u>\$68,438</u>	<u>\$72,196</u>	<u>\$76,220</u>	<u>\$80,470</u>	<u>\$82,884</u>
Facilities Services Tech	<u>\$63,706</u>	<u>\$67,220</u>	<u>\$70,908</u>	<u>\$74,805</u>	<u>\$78,946</u>	<u>\$83,347</u>	<u>\$87,994</u>	<u>\$90,634</u>
Fiscal Assistant	<u>\$46,518</u>	<u>\$49,058</u>	<u>\$51,772</u>	<u>\$54,590</u>	<u>\$57,617</u>	<u>\$60,829</u>	<u>\$64,220</u>	<u>\$66,147</u>
Fleet Services Supervisor	<u>\$59,601</u>	<u>\$62,906</u>	<u>\$66,351</u>	<u>\$70,004</u>	<u>\$73,866</u>	<u>\$77,983</u>	<u>\$82,331</u>	<u>\$84,801</u>
Fleet Services Worker I	<u>\$44,709</u>	<u>\$47,180</u>	<u>\$49,754</u>	<u>\$52,503</u>	<u>\$55,391</u>	<u>\$58,478</u>	<u>\$61,739</u>	<u>\$63,591</u>
Fleet Services Worker II	<u>\$51,076</u>	<u>\$53,895</u>	<u>\$56,852</u>	<u>\$59,983</u>	<u>\$63,254</u>	<u>\$66,781</u>	<u>\$70,504</u>	<u>\$72,619</u>
General Maintenance Helper	<u>\$45,231</u>	<u>\$47,736</u>	<u>\$50,346</u>	<u>\$53,129</u>	<u>\$56,052</u>	<u>\$59,176</u>	<u>\$62,475</u>	<u>\$64,350</u>
General Maintenance Worker	<u>\$67,012</u>	<u>\$70,700</u>	<u>\$74,597</u>	<u>\$78,702</u>	<u>\$83,017</u>	<u>\$87,645</u>	<u>\$92,531</u>	<u>\$95,307</u>
<u>Legislative Assistant</u>	<u>\$72,515</u>	<u>\$76,524</u>	<u>\$80,716</u>	<u>\$85,165</u>	<u>\$89,762</u>	<u>\$94,535</u>	<u>\$99,564</u>	<u>\$102,302</u>
Mail / Subsc Serv Clerk	<u>\$44,709</u>	<u>\$47,180</u>	<u>\$49,754</u>	<u>\$52,503</u>	<u>\$55,391</u>	<u>\$58,478</u>	<u>\$61,739</u>	<u>\$63,591</u>
Mail / Subsc Serv Supervisor	<u>\$55,286</u>	<u>\$58,313</u>	<u>\$61,549</u>	<u>\$64,924</u>	<u>\$68,473</u>	<u>\$72,290</u>	<u>\$76,320</u>	<u>\$78,610</u>
Office Assistant	<u>\$44,709</u>	<u>\$47,180</u>	<u>\$49,754</u>	<u>\$52,503</u>	<u>\$55,391</u>	<u>\$58,478</u>	<u>\$61,739</u>	<u>\$63,591</u>
Offset Press Operator	<u>\$53,373</u>	<u>\$56,330</u>	<u>\$59,427</u>	<u>\$62,697</u>	<u>\$66,142</u>	<u>\$69,829</u>	<u>\$73,722</u>	<u>\$75,934</u>
Payroll Technician	<u>\$52,990</u>	<u>\$55,878</u>	<u>\$58,974</u>	<u>\$62,210</u>	<u>\$65,620</u>	<u>\$69,278</u>	<u>\$73,140</u>	<u>\$75,334</u>
Principal Office Assistant	<u>\$60,958</u>	<u>\$64,298</u>	<u>\$67,847</u>	<u>\$71,570</u>	<u>\$75,501</u>	<u>\$79,710</u>	<u>\$84,154</u>	<u>\$86,678</u>

Position Title	Step 1	Step 2	Step 3	Step 4	<u>Step 5</u>	Step 6	Step 7	<u>Step 8</u>
Print Shop Duplicator	\$46,518	<u>\$49,058</u>	\$51,772	<u>\$54,590</u>	\$57,617	\$60,829	\$64,220	\$66,147
Print Shop Supervisor	<u>\$63,254</u>	<u>\$66,733</u>	<u>\$70,421</u>	<u>\$74,283</u>	<u>\$78,354</u>	<u>\$82,722</u>	<u>\$87,334</u>	<u>\$89,954</u>
Purchasing Assistant	<u>\$59,740</u>	<u>\$63,010</u>	<u>\$66,490</u>	<u>\$70,143</u>	<u>\$74,005</u>	<u>\$78,131</u>	<u>\$82,487</u>	<u>\$84,962</u>
Purchasing Supervisor	<u>\$77,067</u>	<u>\$81,312</u>	<u>\$85,765</u>	<u>\$90,497</u>	<u>\$95,472</u>	<u>\$100,795</u>	<u>\$106,414</u>	<u>\$109,607</u>
Senior Deputy Board Clerk	<u>\$68,502</u>	<u>\$72,260</u>	<u>\$76,243</u>	<u>\$80,452</u>	<u>\$84,848</u>	<u>\$89,578</u>	<u>\$94,572</u>	<u>\$97,409</u>
Senior Fiscal Assistant	\$51,703	<u>\$54,556</u>	<u>\$57,548</u>	<u>\$60,714</u>	<u>\$64,054</u>	<u>\$67,625</u>	<u>\$71,395</u>	<u>\$73,537</u>
Senior Office Assistant	<u>\$49,789</u>	<u>\$52,538</u>	<u>\$55,426</u>	<u>\$58,487</u>	<u>\$61,688</u>	<u>\$65,128</u>	<u>\$68,759</u>	<u>\$70,822</u>
Staff Assistant	<u>\$53,547</u>	<u>\$56,504</u>	<u>\$59,601</u>	<u>\$62,871</u>	<u>\$66,351</u>	<u>\$70,050</u>	<u>\$73,955</u>	<u>\$76,174</u>
Stock Clerk	\$44,709	<u>\$47,180</u>	<u>\$49,754</u>	<u>\$52,503</u>	<u>\$55,391</u>	<u>\$58,478</u>	\$61,739	<u>\$63,591</u>
Supervising Office Assistant	<u>\$55,286</u>	<u>\$58,313</u>	<u>\$61,549</u>	<u>\$64,924</u>	<u>\$68,473</u>	<u>\$72,290</u>	<u>\$76,320</u>	<u>\$78,610</u>

(Increase to step 8)

Position Title	Step 1	Step 2	Step 3	Step 4	Step 5	Step 6	Step 7	Step 8
Accounting Technician	<u>\$57,409</u>	\$60,575	<u>\$63,915</u>	\$67,429	\$71,152	<u>\$75,119</u>	\$79,307	\$83,728
Administrative Assistant I	<u>\$51,703</u>	<u>\$54,556</u>	\$57,548	\$60,714	<u>\$64,054</u>	<u>\$67,625</u>	<u>\$71,395</u>	<u>\$75,376</u>
Administrative Assistant II	<u>\$67,036</u>	\$70,714	<u>\$74,612</u>	<u>\$78,693</u>	<u>\$82,996</u>	\$87,410	<u>\$92,059</u>	<u>\$96,956</u>
Air Quality Data Translator	<u>\$47,388</u>	<u>\$49,963</u>	<u>\$52,712</u>	<u>\$55,634</u>	<u>\$58,696</u>	\$61,968	<u>\$65,423</u>	<u>\$69,070</u>
Building Supervisor	<u>\$72,370</u>	<u>\$76,371</u>	\$80,581	\$85,000	<u>\$89,662</u>	\$94,660	\$99,938	\$105,509
Career Development Intern	\$40,892	<u>\$42,796</u>	\$44,699	=	_	_	ı	=
Contracts Assistant	<u>\$51,703</u>	<u>\$54,556</u>	<u>\$57,548</u>	<u>\$60,714</u>	<u>\$64,054</u>	<u>\$67,625</u>	<u>\$71,395</u>	<u>\$75,376</u>
Data Technician	<u>\$54,486</u>	<u>\$57,478</u>	<u>\$60,645</u>	<u>\$63,950</u>	<u>\$67,499</u>	<u>\$71,261</u>	<u>\$75,234</u>	<u>\$79,428</u>
Deputy Board Clerk I	<u>\$52,572</u>	<u>\$55,460</u>	<u>\$58,522</u>	<u>\$61,723</u>	<u>\$65,133</u>	<u>\$68,764</u>	<u>\$72,598</u>	<u>\$76,645</u>
Deputy Board Clerk II	<u>\$62,452</u>	<u>\$65,872</u>	<u>\$69,517</u>	<u>\$73,350</u>	<u>\$77,370</u>	<u>\$81,684</u>	<u>\$86,237</u>	<u>\$91,045</u>
<u>District Storekeeper</u>	<u>\$55,391</u>	<u>\$58,453</u>	<u>\$61,654</u>	<u>\$65,063</u>	<u>\$68,647</u>	\$72,474	<u>\$76,515</u>	\$80,780
Facilities Services Specialist	<u>\$58,279</u>	<u>\$61,480</u>	<u>\$64,889</u>	<u>\$68,438</u>	<u>\$72,196</u>	\$76,220	<u>\$80,470</u>	<u>\$84,956</u>
Facilities Services Tech	<u>\$63,706</u>	<u>\$67,220</u>	<u>\$70,908</u>	<u>\$74,805</u>	<u>\$78,946</u>	<u>\$83,347</u>	<u>\$87,994</u>	<u>\$92,900</u>
Fiscal Assistant	<u>\$46,518</u>	<u>\$49,058</u>	<u>\$51,772</u>	<u>\$54,590</u>	<u>\$57,617</u>	<u>\$60,829</u>	<u>\$64,220</u>	<u>\$67,801</u>
Fleet Services Supervisor	<u>\$59,601</u>	<u>\$62,906</u>	<u>\$66,351</u>	<u>\$70,004</u>	<u>\$73,866</u>	<u>\$77,983</u>	<u>\$82,331</u>	<u>\$86,921</u>
Fleet Services Worker I	<u>\$44,709</u>	<u>\$47,180</u>	<u>\$49,754</u>	<u>\$52,503</u>	<u>\$55,391</u>	<u>\$58,478</u>	<u>\$61,739</u>	<u>\$65,181</u>
Fleet Services Worker II	<u>\$51,076</u>	<u>\$53,895</u>	<u>\$56,852</u>	<u>\$59,983</u>	<u>\$63,254</u>	<u>\$66,781</u>	<u>\$70,504</u>	<u>\$74,434</u>
General Maintenance Helper	<u>\$45,231</u>	<u>\$47,736</u>	<u>\$50,346</u>	<u>\$53,129</u>	<u>\$56,052</u>	<u>\$59,176</u>	<u>\$62,475</u>	<u>\$65,958</u>
General Maintenance Worker	<u>\$67,012</u>	<u>\$70,700</u>	<u>\$74,597</u>	<u>\$78,702</u>	<u>\$83,017</u>	<u>\$87,645</u>	<u>\$92,531</u>	<u>\$97,690</u>
<u>Legislative Assistant</u>	<u>\$72,515</u>	<u>\$76,524</u>	<u>\$80,716</u>	<u>\$85,165</u>	<u>\$89,762</u>	<u>\$94,535</u>	<u>\$99,564</u>	<u>\$104,859</u>
Mail / Subsc Serv Clerk	<u>\$44,709</u>	\$47,180	<u>\$49,754</u>	<u>\$52,503</u>	<u>\$55,391</u>	<u>\$58,478</u>	<u>\$61,739</u>	<u>\$65,181</u>
Mail / Subsc Serv Supervisor	<u>\$55,286</u>	<u>\$58,313</u>	<u>\$61,549</u>	<u>\$64,924</u>	<u>\$68,473</u>	<u>\$72,290</u>	<u>\$76,320</u>	<u>\$80,575</u>
Office Assistant	<u>\$44,709</u>	<u>\$47,180</u>	<u>\$49,754</u>	<u>\$52,503</u>	<u>\$55,391</u>	<u>\$58,478</u>	<u>\$61,739</u>	<u>\$65,181</u>
Offset Press Operator	<u>\$53,373</u>	<u>\$56,330</u>	<u>\$59,427</u>	<u>\$62,697</u>	<u>\$66,142</u>	<u>\$69,829</u>	<u>\$73,722</u>	<u>\$77,832</u>
Payroll Technician	<u>\$52,990</u>	<u>\$55,878</u>	<u>\$58,974</u>	<u>\$62,210</u>	<u>\$65,620</u>	<u>\$69,278</u>	<u>\$73,140</u>	<u>\$77,218</u>

(Increase to step 8)

Position Title	Step 1	Step 2	Step 3	Step 4	<u>Step 5</u>	Step 6	Step 7	Step 8
Principal Office Assistant	\$60,958	\$64,298	<u>\$67,847</u>	<u>\$71,570</u>	<u>\$75,501</u>	<u>\$79,710</u>	<u>\$84,154</u>	<u>\$88,845</u>
Print Shop Duplicator	\$46,518	\$49,058	<u>\$51,772</u>	<u>\$54,590</u>	<u>\$57,617</u>	<u>\$60,829</u>	<u>\$64,220</u>	<u>\$67,801</u>
Print Shop Supervisor	\$63,254	<u>\$66,733</u>	<u>\$70,421</u>	<u>\$74,283</u>	<u>\$78,354</u>	\$82,722	<u>\$87,334</u>	<u>\$92,203</u>
Purchasing Assistant	\$59,740	\$63,010	<u>\$66,490</u>	<u>\$70,143</u>	<u>\$74,005</u>	<u>\$78,131</u>	<u>\$82,487</u>	<u>\$87,086</u>
Purchasing Supervisor	\$77,067	\$81,312	<u>\$85,765</u>	<u>\$90,497</u>	<u>\$95,472</u>	<u>\$100,795</u>	<u>\$106,414</u>	<u>\$112,347</u>
Senior Deputy Board Clerk	\$68,502	\$72,260	<u>\$76,243</u>	<u>\$80,452</u>	<u>\$84,848</u>	\$89,578	<u>\$94,572</u>	<u>\$99,845</u>
Senior Fiscal Assistant	\$51,703	<u>\$54,556</u>	<u>\$57,548</u>	<u>\$60,714</u>	<u>\$64,054</u>	<u>\$67,625</u>	<u>\$71,395</u>	<u>\$75,376</u>
Senior Office Assistant	\$49,789	<u>\$52,538</u>	<u>\$55,426</u>	<u>\$58,487</u>	<u>\$61,688</u>	\$65,128	<u>\$68,759</u>	<u>\$72,592</u>
Staff Assistant	<u>\$53,547</u>	<u>\$56,504</u>	<u>\$59,601</u>	<u>\$62,871</u>	<u>\$66,351</u>	\$70,050	<u>\$73,955</u>	<u>\$78,078</u>
Stock Clerk	<u>\$44,709</u>	<u>\$47,180</u>	<u>\$49,754</u>	<u>\$52,503</u>	<u>\$55,391</u>	<u>\$58,478</u>	<u>\$61,739</u>	<u>\$65,181</u>
Supervising Office Assistant	<u>\$55,286</u>	<u>\$58,313</u>	<u>\$61,549</u>	<u>\$64,924</u>	<u>\$68,473</u>	<u>\$72,290</u>	<u>\$76,320</u>	<u>\$80,575</u>

ATTACHMENT B

SOUTH COAST AIR QUALITY MANAGEMENT DISTRICT

ADMINISTRATIVE CODE

Revised October 6, 2023 January 1, 2024

Section 115.3 - Insurance Contribution Amount

Effective September 1, 2010, tThe maximum health insurance contribution amount for management and confidential employees is \$2,060.84. South Coast AQMD shall also pay to the health insurance providers, on behalf of each management and confidential employee, an amount equal to the monthly premium increases for the health plan(s) selected by each employee, such that there is no change to the premium amount paid by the employee from the rates in effect prior to September 1, 2011, but not for premium increases effective January 1, 2013. Effective January 1, 2014, South Coast AOMD shall pay an additional amount of \$100.00 per month directly to the health insurance providers on behalf of each management and confidential employee for these health insurance premium increases. For premiums effective January 1, 2016, South Coast AQMD shall pay an additional contribution of \$100.00 per month directly to the health insurance providers on behalf of each management and confidential employee for health insurance premium increases. Effective January 1, 2017, South Coast AQMD shall pay an additional amount of \$45.00 per month directly to the health insurance providers on behalf of each management and confidential employees for health insurance premium increases. For premiums effective January 1, 2023, South Coast AQMD shall pay an additional amount of \$50.00 per month directly to the health insurance providers on behalf of each management and confidential employee for health insurance premium increases. South Coast AQMD shall pay an additional amount of \$370.00 per month directly to the health insurance providers on behalf of each management and confidential employee for health insurance premium increases. These payments to the health insurance company do not increase the existing health benefit cap of \$2,060.84.

Section 140 - Tuition Reimbursement

Represented employees should consult Article 27, "Training," of their MOU.

The objective of the tuition reimbursement program is to aid employees in career development within the scope of South Coast AQMD service.

The Designated Deputy over Administrative and Human Resources, or designee, shall administer South Coast AQMD's Tuition Reimbursement Program. Tuition reimbursement for management and confidential employees will apply to general, elective, and core courses which are related to the employee's career development and are of benefit to South Coast AQMD. Applications for tuition reimbursement must be reviewed and approved by the employee's Designated Deputy.

An employee or Designated Deputy of South Coast AQMD, who has been appointed to a full-time position or Designated Deputy class, is eligible to apply for tuition reimbursement. Employees must successfully pass the course with a grade of "C" or better (or a "pass," if a "pass"/"no pass" system) in order to be reimbursed. Effective for classes beginning on or after May 9, 1997, employees eligible for tuition reimbursement shall be entitled to receive a maximum of \$35,000 per calendar year.

The necessary financing for reimbursement of employees shall be determined by South Coast AQMD's Board in the annual budget.

Section 141 - Professional Licenses and Memberships

Management employees, other than attorneys, shall be eligible to be reimbursed for professional licenses/memberships (e.g., Professional Engineering Registration, etc.) up to a maximum of \$300 per fiscal year. Confidential employees and Attorneys shall be eligible to be reimbursed for professional licenses/memberships up to a maximum of \$100 per fiscal year. Professional licenses and memberships are those licenses and organizational affiliations which are closely related, as determined by the Executive Officer, or designee, to one's duties and responsibilities with South Coast AQMD and/or one's field of professional expertise. Attorneys shall also be reimbursed for required bar affiliation up to a maximum of \$478 per yearCalifornia State Bar annual licensing fees. This section does not apply to memberships which the Executive Officer, or his designee, requires the employee to have, and which, therefore, are paid in full by South Coast AQMD. This section does apply to professional licenses or memberships that the employee is required to have by the class specification.

Section 164 – Bilingual Pay

Confidential employees hired after January 1, 2006, and assigned to specific positions designated by management as requiring regular and frequent use of South Coast AQMD-designated languages other than English who have met South Coast AQMD-established competency standards will be paid \$11.5425.00 each pay period they are required to use the second language.

Confidential employees hired on or after January 1, 2006, are not eligible to receive additional compensation pursuant to South Coast AQMD's skill- based pay program.

Section 162 - Employee Parking

Represented employees should consult Article 26, "Employee Parking," of their MOU.

Section 162.1

South Coast AQMD shall, consistent with its present practice, provide employee parking as far as practicable.

Section 162.2

Once a month, for those who qualify under rules in effect in Section 162.2 of the 1988-91 *Administrative Code* will be paid \$25. Those hired after January 1, 2006, are not eligible to receive this payment.

ATTACHMENT C

SOUTH COAST

AIR QUALITY MANAGEMENT DISTRICT

SALARY RESOLUTION

January 1, 2022 January 1, 2024

Section 16. APPOINTMENTS AND PROMOTIONS TO HIGHER-LEVEL POSITIONS

When an employee is promoted, he or she shall be entitled to receive the step rate in the Salary Schedule of the new position that provides at least a 10 percent increase in pay or a Step $\frac{58}{2}$ placement, whichever is smaller. An employee who is compensated at a Y-rate that exceeds the top step of the salary range of his or her old position shall, upon promotion, be compensated at the step rate in the Salary Schedule of the new position that provides at least a 10 percent increase in salary over the top step of the old position, provided that he or she shall not thereby suffer a reduction in salary. Employees in the Technical and Enforcement and Office Clerical and Maintenance bargaining units eligible for consideration for restoration who return to their earlier classification through promotion will be placed at the salary step they were previously on when in the higher classification or will receive the step placement described above, whichever is greater. When an employee is promoted from a permanent position to a higher-level permanent position, the provisions of this Resolution shall govern such promotion. The effective date of such promotion shall set a new anniversary date and the employee shall be entitled to step advances in such higher-level position based on this new anniversary date. The changes in pay resulting from promotions shall be effective the first day of a pay period. If the date of the pay change falls in the first half of the pay period, the pay shall increase at the beginning of the pay period. If the date of the action falls in the second half of the pay period, the pay shall increase on the first day of the subsequent pay period.

Section 16a. ACTING APPOINTMENT

South Coast AQMD may appoint a confidential or management employee in a temporary acting capacity to a vacant or substitute position. Employees in acting appointments, who must meet the minimum requirements for the higher-level classification, are assigned the significant distinguishing duties of the higher classification a majority of the time in a vacant position allocated to their division. A confidential or management employee appointed in an acting capacity to a higher-level classification will receive the pay of the higher classification from the beginning date of the acting appointment. Pay will be at the step rate in the salary range of the higher-level class that provides at least a 10 percent increase in pay or at the fiftheighth step, whichever is smaller. (When union represented employees are temporarily appointed to a vacant or substitute management or confidential position, this will be considered a working-out-of-class appointment and provisions of Article 4, "Working-Out-of-Class," of their Memorandum of Understanding will apply.)

Section 27. WORK WEEK

- a. <u>Four-Day Work Week</u>. All persons employed by <u>South Coast AQMD</u> shall work on a four (4)-day-per-week basis, except as follows:
 - (1) Where the Executive Officer finds that a four (4)-day work week is impracticable, he or she may authorize work on a 40-hour week basis. Such change in the number of work days shall not alter the basis for, nor entitlement to receive, the same rights and privileges as provided all employees who work a four (4)-day, 40-hour week.
 - (2) In case of extraordinary emergency, the Board may authorize more than four (4) days (or more than five (5) days, if on a five (5)-day, eight (8)-hour schedule) in any one (1) calendar week.
 - (3) Whenever in Section 53 of this *Resolution* the number of hours for a position is specified following the title of a position, that number shall be the basic number of hours per week for the position.
 - (4) Notwithstanding the above, the appointing authority may require any employee to work for more than four (4) days per week or for more than the regular number of hours in an assigned work day or week when public necessity or convenience requires such work.

Full-time employees shall work four (4) ten (10)-hour days within a seven (7) calendar-day period. This work schedule shall be applied to all employees, unless specifically exempted by management. Beginning January 2, 1995, for Designated Deputies, management, and confidential employees, and employees in the Technical and Enforcement and Office Clerical and Maintenance bargaining units, and May 1, 1996, for employees in the Professional bargaining unit, wWork days will be Tuesday through Friday, except that management may designate alternative work days for individual employees when operational needs require it.

Employees may choose, subject to supervisory approval, to start work as early as $6:30\underline{6:00}$ a.m. and end work as late as $7:00\underline{7:30}$ p.m.

Management may designate alternative work schedules for individual employees when operational needs require it. Reasonable advance notice shall be given to employees whose work schedules are changed. (Union-represented employees should see Article 5, "Work Week," Section 3, of their *Memorandum of Understanding*.)

Nothing contained herein shall be construed as guaranteeing to any employee a minimum number of hours per day, days per week, weeks per year, or any other guarantee of work.

Section 41. TIME OF TAKING VACATIONS

Represented employees should consult Article 15, Section 6, of their MOU.

a. Vacations may be taken in the year in which they are earned or in subsequent years. Designated Deputies and management and confidential employees who are subject to this section of this *Salary Resolution* may accrue more than 360 hours of vacation through the end of the last pay period beginning in December. Designated Deputies and management and confidential employees who are subject to this section of the *Salary Resolution* and whose vacation accrual balances exceed 360 hours by the end of the last pay period beginning in December may not accrue additional vacation until balances are lowered to 360 hours. Vacation accrual will resume at the beginning of the pay period immediately following the pay period in which the balance falls to 360 hours or less. Designated Deputies and management and confidential employees will be paid for all accrued vacation time at termination.

A management or confidential employee who has 360 hours of accrued vacation may sell back up to 80 hours of vacation, provided the employee has taken off at least 80 hours of vacation in the prior 12 months. Once an employee has sold back vacation time, he or she may not do so again for another 26 biweekly pay periods.

Management or confidential employees hired on or after January 1, 2006, are not eligible to sell back vacation time.

- b. Vacations shall be taken at such time as authorized by the appointing authority.
- c. In addition to the vacation sellback provisions under subsection a. above, confidential employees may sell back up to 16 hours of vacation time. To qualify for this sellback, a confidential employee needs only to have accrued as many unused vacation hours as he or she wishes to sell back and to have taken off at least 80 hours of vacation time in the prior 12 months. However, the combined total annual vacation sellback under both the options presented in subsection a. above and this 16-hour sellback option may not exceed 80 hours. Once an employee has sold back vacation time, either under the provisions of subsection a. above or under this subsection, he or she may not do so again for another 26 biweekly pay periods.

Confidential employees hired on or after January 1, 2006, are not eligible for this vacation sell-back provision.

Section 45. OTHER LEAVES OF ABSENCE

Represented employees should consult Article 23 of their MOU.

b. Bereavement Leave. Apart from full-pay sick leave provisions, any employee employed in a full-time permanent position who is compelled to be absent from duty because of the death of his or her father, mother, stepfather, stepmother, stepsiblings, mother-in-law, father-in-law, sister or sister-in-law, brother or brother-in-law, spouse, children or stepchildren, grandmother or grandmother-in-law, grandfather or grandfather-in-law, grandchildren, or domestic partner (subject to South Coast AQMD domestic partner certification requirements) shall in any fiscal year, for each occurrence, be allowed up to five (5) working days of bereavement leave, of which three (3) working days shall be paid at regular pay. Any remaining bereavement leave taken for a family member shall be unpaid; however, the employee may choose to use any available leave hours for this time off. the time necessary to be absent from work at regular pay for three working days; or for four consecutive working days if out-of-town travel is required.

Employees are not required to take bereavement leave on consecutive days. Any bereavement leave taken shall be completed within six (6) months of the family member's date of death.

South Coast AQMD may require reasonable proofdocumentation, satisfactory to South Coast AQMD, of such absence within ninety (90) days of the first day of bereavement leave.upon return and before payment is made, that the absence was due to such cause. South Coast AQMD shall maintain the confidentiality of any documentation of a family member's death.

Section 54. MANAGEMENT AND CONFIDENTIAL CLASSIFICATION SALARIES

Effective the start of the pay period encompassing January 1, 2022.

Classification	Step 1	Step 2	Step 3	Step 4	Step 5	Step 6	Step 7	Step 8
Accountant	\$66,336	\$69,974	\$73,827	\$77,896	\$82,088	\$84,345	\$86,665	\$89,048
Administrative Analyst	\$83,260	\$87,853	\$92,692	\$97,778	\$103,142	\$105,979	\$108,893	\$111,888
Administrative Assistant - HR	\$45,807	\$48,334	\$50,985	\$53,790	\$56,750	\$58,310	\$59,914	\$61,562
Administrative Secretary/Legal	\$60,788	\$64,148	\$67,662	\$71,392	\$75,245	\$77,314	\$79,440	\$81,625
Affirmative Action Officer	\$89,301	\$93,771	\$98,457	\$103,389	\$108,567	\$111,553	\$114,620	\$117,772
Assistant Database Administrator	\$77,535	\$81,808	\$86,296	\$91,057	\$96,064	\$98,706	\$101,420	\$104,209
Atmospheric Measurements	\$118,863	\$124,812	\$131,039	\$137,605	\$144,541	\$148,516	\$152,600	\$156,796
Manager								
Building Maintenance Manager	\$89,301	\$93,771	\$98,457	\$103,389	\$108,567	\$111,553	\$114,620	\$117,772
Business Services Manager	\$89,301	\$93,771	\$98,457	\$103,389	\$108,567	\$111,553	\$114,620	\$117,772
Clean Fuels Officer	\$108,074	\$113,469	\$119,141	\$125,090	\$131,378	\$134,991	\$138,704	\$142,518
Clerk of the Boards	\$89,301	\$93,771	\$98,457	\$103,389	\$108,567	\$111,553	\$114,620	\$117,772
Community Relations Manager	\$89,301	\$93,771	\$98,457	\$103,389	\$108,567	\$111,553	\$114,620	\$117,772
Controller	\$118,863	\$124,812	\$131,039	\$137,605	\$144,541	\$148,516	\$152,600	\$156,796
Database Administrator	\$100,892	\$106,440	\$112,297	\$118,462	\$124,936	\$128,372	\$131,902	\$135,529
Deputy District Counsel I	\$80,05 4	\$84,462	\$89,117	\$94,018	\$99,227	\$101,956	\$104,760	\$107,641
Deputy District Counsel II	\$108,074	\$113,469	\$119,141	\$125,090	\$131,378	\$134,991	\$138,704	\$142,518
Executive Assistant	\$67,847	\$71,577	\$75,522	\$79,68 4	\$84,184	\$86,499	\$88,878	\$91,322
Financial Analyst	\$83,260	\$87,853	\$92,692	\$97,778	\$103,142	\$105,979	\$108,893	\$111,888
Financial Services Manager	\$118,863	\$124,812	\$131,039	\$137,605	\$144,541	\$148,516	\$152,600	\$156,796
Graphic Arts Manager	\$89,301	\$93,771	\$98,457	\$103,389	\$108,567	\$111,553	\$114,620	\$117,772
Human Resources Analyst	\$83,260	\$87,853	\$92,692	\$97,778	\$103,142	\$105,979	\$108,893	\$111,888

Classification	Step 1	Step 2	Step 3	Step 4	Step 5	Step 6	Step 7	Step 8
Human Resources Manager	\$118,863	\$124,812	\$131,039	\$137,605	-\$144,541	\$148,516	-\$152,600	\$156,796
Human Resources Technician	\$54,407	\$57,397	\$60,572	\$63,901	\$67,35 4	\$69,206	\$71,109	\$73,065
Information Technology Manager	\$118,863	\$124,812	\$131,039	\$137,605	\$144,541	\$148,516	\$152,600	\$156,796
Legal Secretary	\$56,195	\$59,277	\$62,545	\$65,966	\$69,573	\$71,487	\$73,453	\$75,473
Legislative Analyst	\$70,683	\$74,567	\$78,667	\$82,982	\$87,575	\$89,983	\$92,458	\$95,000
Monitoring Operations Manager	\$98,272	\$103,173	\$108,321	\$113,746	\$119,480	\$122,766	\$126,142	\$129,611
Planning & Rules Manager	\$118,863	\$124,812	\$131,039	\$137,605	\$144,541	\$148,516	\$152,600	\$156,796
Payroll Supervisor	\$83,260	\$87,853	\$92,692	\$97,778	\$103,142	\$105,979	\$108,893	\$111,888
Principal Deputy District Counsel	\$128,151	\$134,565	\$141,279	\$148,357	\$155,835	\$160,120	\$164,524	\$169,048
Procurement Manager	\$118,863	\$124,812	\$131,039	\$137,605	\$144,541	\$148,516	\$152,600	\$156,796
Public Affairs Manager	\$98,272	\$103,173	\$108,321	\$113,746	\$119,480	\$122,766	\$126,142	\$129,611
Quality Assurance Manager	\$108,074	\$113,469	\$119,141	\$125,090	\$131,378	\$134,991	\$138,704	\$142,518
Senior Accountant	\$73,118	\$77,156	\$81,379	\$85,880	\$90,380	\$92,866	\$95,420	\$98,044
Senior Administrative Assistant	\$60,788	\$64,148	\$67,662	\$71,392	\$75,245	\$77,314	\$79,440	\$81,625
Senior AQ Engineering Manager	\$118,863	\$124,812	\$131,039	\$137,605	\$144,541	\$148,516	\$152,600	\$156,796
Senior Deputy District Counsel	\$122,429	\$128,557	\$134,971	\$141,733	\$148,877	\$152,971	\$157,178	\$161,501
Senior Enforcement Manager	\$118,863	\$124,812	\$131,039	\$137,605	\$144,541	\$148,516	\$152,600	\$156,796
Senior Public Affairs Manager	\$118,863	\$124,812	\$131,039	\$137,605	\$144,541	\$148,516	\$152,600	\$156,796
Source Testing Manager	\$108,074	\$113,469	\$119,141	\$125,090	\$131,378	\$134,991	\$138,704	\$142,518
Systems Analyst	\$90,904	\$95,898	\$101,169	\$106,749	\$112,544	\$115,639	\$118,819	\$122,087
Systems & Programming Supervisor	\$100,892	\$106,440	\$112,297	\$118,462	\$124,936	\$128,372	\$131,902	\$135,529
Technology Implementation	\$118,863	\$124,812	\$131,039	\$137,605	\$144,541	\$148,516	\$152,600	\$156,796
Manager								
Workers Comp. & Safety Analyst	\$66,336	\$69,974	\$73,827	\$77,896	\$82,088	\$84,345	\$86,665	\$89,048

Effective the start of the pay period encompassing January 1, 2023.

Classification	Step 1	Step 2	Step 3	Step 4	Step 5	Step 6	Step 7	Step 8
Accountant	\$68,326	\$72,073	\$76,042	\$80,233	\$84,551	\$86,876	\$89,265	\$91,719
Administrative Analyst	\$85,757	\$90,488	\$95,473	\$100,712	\$106,236	\$109,158	\$112,160	\$115,244
Administrative Assistant - HR	\$47,181	\$49,784	\$52,515	\$55,404	\$58,452	\$60,060	\$61,712	\$63,409
Administrative Secretary/Legal	\$62,611	\$66,072	\$69,692	\$73,533	\$77,502	\$79,633	\$81,823	\$84,073
Affirmative Action Officer	\$91,980	\$96,584	\$101,410	\$106,490	\$111,824	\$114,899	\$118,059	\$121,306
Assistant Database Administrator	\$79,861	\$84,263	\$88,884	\$93,789	\$98,946	\$101,667	\$104,463	\$107,336
Atmospheric Measurements Manager	\$122,429	\$128,557	\$134,970	\$141,733	\$148,877	\$152,971	\$157,178	\$161,500
Building Maintenance Manager	\$91,980	\$96,58 4	\$101,410	\$106,490	\$111,82 4	\$114,899	\$118,059	\$121,306
Business Services Manager	\$91,980	\$96,584	\$101,410	\$106,490	\$111,824	\$114,899	\$118,059	\$121,306
Clean Fuels Officer	\$111,316	\$116,873	\$122,715	\$128,842	\$135,320	\$139,041	\$142,865	\$146,794
Clerk of the Boards	\$91,980	\$96,584	\$101,410	\$106,490	\$111,824	\$114,899	\$118,059	\$121,306
Community Relations Manager	\$91,980	\$96,584	\$101,410	\$106,490	\$111,824	\$114,899	\$118,059	\$121,306
Controller	\$122,429	\$128,557	\$134,970	\$141,733	\$148,877	\$152,971	\$157,178	\$161,500
Database Administrator	\$103,919	\$109,63 4	\$115,666	\$122,016	\$128,68 4	\$132,223	\$135,859	\$139,595
Deputy District Counsel I	\$82,455	\$86,996	\$91,790	\$96,838	\$102,20 4	\$105,015	\$107,902	\$110,870
Deputy District Counsel II	\$111,316	\$116,873	\$122,715	\$128,842	\$135,320	\$139,041	\$142,865	\$146,79 4
Executive Assistant	\$69,882	\$73,724	\$77,788	\$82,074	\$86,710	\$89,094	\$91,544	\$94,062
Financial Analyst	\$85,757	\$90,488	\$95,473	\$100,712	\$106,236	\$109,158	\$112,160	\$115,244
Financial Services Manager	\$122,429	\$128,557	\$134,970	\$141,733	\$148,877	\$152,971	\$157,178	\$161,500
Graphic Arts Manager	\$91,980	\$96,58 4	\$101,410	\$106,490	\$111,82 4	\$114,899	\$118,059	\$121,306
Human Resources Analyst	\$85,757	\$90,488	\$95,473	\$100,712	\$106,236	\$109,158	\$112,160	\$115,2 44
Human Resources Manager	\$122,429	\$128,557	\$134,970	\$141,733	\$148,877	\$152,971	\$157,178	\$161,500
Human Resources Technician	\$56,039	\$59,119	\$62,389	\$65,818	\$69,374	\$71,282	\$73,243	\$75,256
Information Technology Manager	\$122,429	\$128,557	\$134,970	\$141,733	\$148,877	\$152,971	\$157,178	\$161,500

Classification	Step 1	Step 2	Step 3	Step 4	Step 5	Step 6	Step 7	Step 8
Legal Secretary	\$57,881	\$61,056	\$64,421	\$67,946	\$71,660	\$73,631	\$75,656	\$77,737
Legislative Analyst	\$72,803	\$76,80 4	\$81,027	\$85,472	\$90,203	\$92,682	\$95,231	\$97,850
Monitoring Operations Manager	\$101,220	\$106,268	\$111,570	\$117,158	\$123,064	\$126,449	\$129,926	\$133,499
Planning & Rules Manager	\$122,429	\$128,557	\$134,970	\$141,733	\$148,877	\$152,971	\$157,178	\$161,500
Payroll Supervisor	\$85,757	\$90,488	\$95,473	\$100,712	\$106,236	\$109,158	\$112,160	\$115,244
Principal Deputy District Counsel	\$131,996	\$138,602	\$145,518	\$152,807	\$160,510	\$164,924	\$169,459	\$174,119
Procurement Manager	\$122,429	\$128,557	\$134,970	\$141,733	\$148,877	\$152,971	\$157,178	\$161,500
Public Affairs Manager	\$101,220	\$106,268	\$111,570	\$117,158	\$123,064	\$126,449	\$129,926	\$133,499
Quality Assurance Manager	\$111,316	\$116,873	\$122,715	\$128,842	\$135,320	\$139,041	\$142,865	\$146,79 4
Senior Accountant	\$75,312	\$79,471	\$83,821	\$88,456	\$93,092	\$95,652	\$98,282	\$100,985
Senior Administrative Assistant	\$62,611	\$66,072	\$69,692	\$73,533	\$77,502	\$79,633	\$81,823	\$84,073
Senior AQ Engineering Manager	\$122,429	\$128,557	\$134,970	\$141,733	\$148,877	\$152,971	\$157,178	\$161,500
Senior Deputy District Counsel	\$126,102	\$132,414	\$139,020	\$145,985	\$153,343	\$157,561	\$161,893	\$166,345
Senior Enforcement Manager	\$122,429	\$128,557	\$134,970	\$141,733	\$148,877	\$152,971	\$157,178	\$161,500
Senior Public Affairs Manager	\$122,429	\$128,557	\$134,970	\$141,733	\$148,877	\$152,971	\$157,178	\$161,500
Source Testing Manager	\$111,316	\$116,873	\$122,715	\$128,842	\$135,320	\$139,041	\$142,865	\$146,794
Systems Analyst	\$93,631	\$98,775	\$104,204	\$109,951	\$115,920	\$119,108	\$122,38 4	\$125,749
Systems & Programming Supervisor	\$103,919	\$109,63 4	\$115,666	\$122,016	\$128,68 4	\$132,223	\$135,859	\$139,595
Technology Implementation Manager	\$122,429	\$128,557	\$134,970	\$141,733	\$148,877	\$152,971	\$157,178	\$161,500
Workers Comp. & Safety Analyst	\$68,326	\$72,073	\$76,042	\$80,233	\$84,551	\$86,876	\$89,265	\$91,719

Section 54. MANAGEMENT AND CONFIDENTIAL CLASSIFICATION SALARIES

Effective the start of the pay period encompassing January 1, 2024.

<u>Classification</u>	Step 1	Step 2	Step 3	Step 4	<u>Step 5</u>	Step 6	<u>Step 7</u>	<u>Step 8</u>
Accountant	<u>\$72,426</u>	<u>\$76,397</u>	\$80,604	<u>\$85,047</u>	\$89,624	\$92,088	<u>\$94,621</u>	\$97,223
Administrative Analyst	\$90,903	\$95,918	<u>\$101,201</u>	<u>\$106,755</u>	<u>\$112,611</u>	<u>\$115,707</u>	\$118,889	<u>\$122,159</u>
Administrative Assistant - HR	\$50,012	<u>\$52,771</u>	<u>\$55,666</u>	<u>\$58,728</u>	<u>\$61,959</u>	\$63,663	<u>\$65,414</u>	<u>\$67,213</u>
Administrative Secretary/Legal	<u>\$66,368</u>	<u>\$70,037</u>	<u>\$73,873</u>	<u>\$77,946</u>	<u>\$82,153</u>	<u>\$84,411</u>	<u>\$86,733</u>	<u>\$89,118</u>
Affirmative Action Officer	<u>\$97,499</u>	<u>\$102,379</u>	<u>\$107,495</u>	<u>\$112,880</u>	<u>\$118,534</u>	<u>\$121,793</u>	<u>\$125,143</u>	<u>\$128,584</u>
Assistant Database Administrator	<u>\$84,652</u>	<u>\$89,318</u>	<u>\$94,217</u>	<u>\$99,417</u>	<u>\$104,882</u>	<u>\$107,767</u>	<u>\$110,731</u>	<u>\$113,776</u>
Atmospheric Measurements Manager	<u>\$129,775</u>	<u>\$136,270</u>	<u>\$143,069</u>	<u>\$150,237</u>	<u>\$157,810</u>	<u>\$162,150</u>	<u>\$166,609</u>	<u>\$171,190</u>
Building Maintenance Manager	<u>\$97,499</u>	<u>\$102,379</u>	<u>\$107,495</u>	<u>\$112,880</u>	<u>\$118,534</u>	<u>\$121,793</u>	<u>\$125,143</u>	<u>\$128,584</u>
Business Services Manager	<u>\$97,499</u>	<u>\$102,379</u>	<u>\$107,495</u>	<u>\$112,880</u>	<u>\$118,534</u>	<u>\$121,793</u>	<u>\$125,143</u>	<u>\$128,584</u>
Clean Fuels Officer	<u>\$117,995</u>	<u>\$123,885</u>	<u>\$130,078</u>	<u>\$136,573</u>	<u>\$143,439</u>	<u>\$147,384</u>	<u>\$151,437</u>	<u>\$155,601</u>
Clerk of the Boards	<u>\$97,499</u>	<u>\$102,379</u>	<u>\$107,495</u>	<u>\$112,880</u>	<u>\$118,534</u>	<u>\$121,793</u>	<u>\$125,143</u>	<u>\$128,584</u>
Community Relations Manager	<u>\$97,499</u>	<u>\$102,379</u>	<u>\$107,495</u>	<u>\$112,880</u>	<u>\$118,534</u>	<u>\$121,793</u>	<u>\$125,143</u>	<u>\$128,584</u>
Controller	<u>\$129,775</u>	<u>\$136,270</u>	<u>\$143,069</u>	<u>\$150,237</u>	<u>\$157,810</u>	<u>\$162,150</u>	<u>\$166,609</u>	<u>\$171,190</u>
<u>Database Administrator</u>	<u>\$110,154</u>	<u>\$116,212</u>	<u>\$122,606</u>	<u>\$129,337</u>	<u>\$136,405</u>	<u>\$140,156</u>	<u>\$144,010</u>	<u>\$147,971</u>
Deputy District Counsel I	<u>\$87,403</u>	<u>\$92,215</u>	<u>\$97,297</u>	<u>\$102,649</u>	<u>\$108,336</u>	<u>\$111,315</u>	<u>\$114,377</u>	<u>\$117,522</u>
Deputy District Counsel II	<u>\$117,995</u>	<u>\$123,885</u>	<u>\$130,078</u>	<u>\$136,573</u>	<u>\$143,439</u>	<u>\$147,384</u>	<u>\$151,437</u>	<u>\$155,601</u>
Executive Assistant	<u>\$74,075</u>	<u>\$78,148</u>	<u>\$82,455</u>	<u>\$86,999</u>	<u>\$91,913</u>	<u>\$94,440</u>	<u>\$97,037</u>	<u>\$99,705</u>
Financial Analyst	<u>\$90,903</u>	<u>\$95,918</u>	<u>\$101,201</u>	<u>\$106,755</u>	<u>\$112,611</u>	<u>\$115,707</u>	<u>\$118,889</u>	<u>\$122,159</u>
Financial Services Manager	<u>\$129,775</u>	<u>\$136,270</u>	<u>\$143,069</u>	<u>\$150,237</u>	<u>\$157,810</u>	<u>\$162,150</u>	<u>\$166,609</u>	<u>\$171,190</u>
Graphic Arts Manager	<u>\$97,499</u>	<u>\$102,379</u>	<u>\$107,495</u>	<u>\$112,880</u>	<u>\$118,534</u>	<u>\$121,793</u>	<u>\$125,143</u>	<u>\$128,584</u>
Human Resources Analyst	<u>\$90,903</u>	<u>\$95,918</u>	<u>\$101,201</u>	<u>\$106,755</u>	<u>\$112,611</u>	<u>\$115,707</u>	<u>\$118,889</u>	<u>\$122,159</u>
Human Resources Manager	<u>\$129,775</u>	<u>\$136,270</u>	<u>\$143,069</u>	<u>\$150,237</u>	<u>\$157,810</u>	<u>\$162,150</u>	<u>\$166,609</u>	<u>\$171,190</u>
Human Resources Technician	<u>\$59,402</u>	<u>\$62,666</u>	<u>\$66,133</u>	<u>\$69,767</u>	<u>\$73,537</u>	<u>\$75,559</u>	<u>\$77,637</u>	<u>\$79,772</u>
Information Technology Manager	<u>\$129,775</u>	<u>\$136,270</u>	<u>\$143,069</u>	<u>\$150,237</u>	<u>\$157,810</u>	<u>\$162,150</u>	<u>\$166,609</u>	<u>\$171,190</u>
<u>Legal Secretary</u>	<u>\$61,354</u>	<u>\$64,719</u>	\$68,287	\$72,022	<u>\$75,960</u>	\$78,049	\$80,196	\$82,401
Legislative Analyst	<u>\$77,172</u>	\$81,412	\$85,888	\$90,600	<u>\$95,615</u>	\$98,243	<u>\$100,945</u>	\$103,721
Monitoring Operations Manager	<u>\$107,293</u>	<u>\$112,644</u>	<u>\$118,265</u>	<u>\$124,188</u>	<u>\$130,448</u>	<u>\$134,036</u>	\$137,722	<u>\$141,509</u>

Effective the start of the pay period encompassing January 1, 2024.

Classification	<u>Step 1</u>	<u>Step 2</u>	<u>Step 3</u>	<u>Step 4</u>	<u>Step 5</u>	<u>Step 6</u>	<u>Step 7</u>	<u>Step 8</u>
Payroll Supervisor	\$90,903	<u>\$95,918</u>	<u>\$101,201</u>	<u>\$106,755</u>	<u>\$112,611</u>	<u>\$115,707</u>	<u>\$118,889</u>	<u>\$122,159</u>
Planning & Rules Manager	<u>\$129,775</u>	<u>\$136,270</u>	<u>\$143,069</u>	<u>\$150,237</u>	<u>\$157,810</u>	<u>\$162,150</u>	\$166,609	<u>\$171,190</u>
Principal Deputy District Counsel	<u>\$139,915</u>	<u>\$146,918</u>	<u>\$154,249</u>	<u>\$161,976</u>	<u>\$170,141</u>	<u>\$174,819</u>	<u>\$179,627</u>	<u>\$184,567</u>
Procurement Manager	<u>\$129,775</u>	<u>\$136,270</u>	<u>\$143,069</u>	<u>\$150,237</u>	<u>\$157,810</u>	<u>\$162,150</u>	<u>\$166,609</u>	<u>\$171,190</u>
Public Affairs Manager	<u>\$107,293</u>	<u>\$112,644</u>	<u>\$118,265</u>	<u>\$124,188</u>	<u>\$130,448</u>	<u>\$134,036</u>	<u>\$137,722</u>	<u>\$141,509</u>
Quality Assurance Manager	<u>\$117,995</u>	<u>\$123,885</u>	<u>\$130,078</u>	<u>\$136,573</u>	<u>\$143,439</u>	<u>\$147,384</u>	<u>\$151,437</u>	<u>\$155,601</u>
Senior Accountant	<u>\$79,830</u>	<u>\$84,239</u>	<u>\$88,850</u>	<u>\$93,764</u>	<u>\$98,677</u>	<u>\$101,391</u>	<u>\$104,179</u>	<u>\$107,044</u>
Senior Administrative Assistant	<u>\$66,368</u>	<u>\$70,037</u>	<u>\$73,873</u>	<u>\$77,946</u>	<u>\$82,153</u>	<u>\$84,411</u>	\$86,733	<u>\$89,118</u>
Senior AQ Engineering Manager	<u>\$129,775</u>	<u>\$136,270</u>	<u>\$143,069</u>	<u>\$150,237</u>	<u>\$157,810</u>	<u>\$162,150</u>	<u>\$166,609</u>	<u>\$171,190</u>
Senior Deputy District Counsel	<u>\$133,668</u>	<u>\$140,358</u>	<u>\$147,361</u>	<u>\$154,744</u>	<u>\$162,544</u>	<u>\$167,014</u>	<u>\$171,607</u>	<u>\$176,326</u>
Senior Enforcement Manager	<u>\$129,775</u>	<u>\$136,270</u>	<u>\$143,069</u>	<u>\$150,237</u>	<u>\$157,810</u>	<u>\$162,150</u>	<u>\$166,609</u>	<u>\$171,190</u>
Senior Public Affairs Manager	<u>\$129,775</u>	<u>\$136,270</u>	<u>\$143,069</u>	<u>\$150,237</u>	<u>\$157,810</u>	<u>\$162,150</u>	<u>\$166,609</u>	<u>\$171,190</u>
Source Testing Manager	<u>\$117,995</u>	<u>\$123,885</u>	<u>\$130,078</u>	<u>\$136,573</u>	<u>\$143,439</u>	<u>\$147,384</u>	<u>\$151,437</u>	<u>\$155,601</u>
Systems & Programming Supervisor	<u>\$110,154</u>	<u>\$116,212</u>	<u>\$122,606</u>	\$129,337	<u>\$136,405</u>	<u>\$140,156</u>	<u>\$144,010</u>	<u>\$147,971</u>
Systems Analyst	<u>\$99,249</u>	<u>\$104,702</u>	<u>\$110,457</u>	<u>\$116,548</u>	<u>\$122,875</u>	<u>\$126,255</u>	<u>\$129,727</u>	<u>\$133,294</u>
Technology Implementation Manager	<u>\$129,775</u>	\$136,270	\$143,069	\$150,237	<u>\$157,810</u>	\$162,150	<u>\$166,609</u>	<u>\$171,190</u>
Telecommunications Analyst	\$89,893	<u>\$94,841</u>	\$100,057	\$105,543	\$111,332	\$114,394	\$117,539	\$120,772
Workers Comp & Safety Analyst	<u>\$72,426</u>	<u>\$76,397</u>	<u>\$80,604</u>	<u>\$85,047</u>	<u>\$89,624</u>	<u>\$92,088</u>	<u>\$94,621</u>	\$97,223

Effective the start of the pay period encompassing July 1, 2024. (Increases to steps 6-8)

Classification	Step 1	Step 2	Step 3	Step 4	Step 5	Step 6	<u>Step 7</u>	Step 8
Accountant	\$72,426	\$76,397	\$80,604	\$85,047	\$89,624	<u>\$94,390</u>	<u>\$96,986</u>	<u>\$99,653</u>
Administrative Analyst	\$90,903	\$95,918	\$101,201	<u>\$106,755</u>	<u>\$112,611</u>	<u>\$118,600</u>	<u>\$121,862</u>	<u>\$125,213</u>
Administrative Assistant - HR	\$50,012	<u>\$52,771</u>	\$55,666	\$58,728	<u>\$61,959</u>	<u>\$65,255</u>	<u>\$67,050</u>	<u>\$68,893</u>
Administrative Secretary/Legal	<u>\$66,368</u>	<u>\$70,037</u>	<u>\$73,873</u>	<u>\$77,946</u>	<u>\$82,153</u>	<u>\$86,522</u>	<u>\$88,901</u>	<u>\$91,346</u>
Affirmative Action Officer	\$97,499	\$102,379	\$107,495	\$112,880	<u>\$118,534</u>	<u>\$124,838</u>	<u>\$128,271</u>	<u>\$131,799</u>
Assistant Database Administrator	\$84,652	\$89,318	\$94,217	\$99,417	<u>\$104,882</u>	<u>\$110,461</u>	<u>\$113,499</u>	<u>\$116,620</u>
Atmospheric Measurements Manager	<u>\$129,775</u>	<u>\$136,270</u>	<u>\$143,069</u>	<u>\$150,237</u>	<u>\$157,810</u>	<u>\$166,203</u>	<u>\$170,774</u>	<u>\$175,470</u>
Building Maintenance Manager	<u>\$97,499</u>	<u>\$102,379</u>	<u>\$107,495</u>	<u>\$112,880</u>	<u>\$118,534</u>	<u>\$124,838</u>	<u>\$128,271</u>	<u>\$131,799</u>
Business Services Manager	<u>\$97,499</u>	<u>\$102,379</u>	<u>\$107,495</u>	<u>\$112,880</u>	<u>\$118,534</u>	<u>\$124,838</u>	<u>\$128,271</u>	<u>\$131,799</u>
Clean Fuels Officer	<u>\$117,995</u>	<u>\$123,885</u>	<u>\$130,078</u>	<u>\$136,573</u>	<u>\$143,439</u>	<u>\$151,068</u>	<u>\$155,223</u>	<u>\$159,491</u>
Clerk of the Boards	<u>\$97,499</u>	<u>\$102,379</u>	<u>\$107,495</u>	<u>\$112,880</u>	<u>\$118,534</u>	<u>\$124,838</u>	<u>\$128,271</u>	<u>\$131,799</u>
Community Relations Manager	<u>\$97,499</u>	<u>\$102,379</u>	<u>\$107,495</u>	<u>\$112,880</u>	<u>\$118,534</u>	<u>\$124,838</u>	<u>\$128,271</u>	<u>\$131,799</u>
Controller	<u>\$129,775</u>	<u>\$136,270</u>	<u>\$143,069</u>	<u>\$150,237</u>	<u>\$157,810</u>	<u>\$166,203</u>	<u>\$170,774</u>	<u>\$175,470</u>
<u>Database Administrator</u>	\$110,154	\$116,212	\$122,606	\$129,337	<u>\$136,405</u>	\$143,660	<u>\$147,611</u>	<u>\$151,670</u>
Deputy District Counsel I	<u>\$87,403</u>	<u>\$92,215</u>	<u>\$97,297</u>	<u>\$102,649</u>	<u>\$108,336</u>	<u>\$114,098</u>	<u>\$117,236</u>	<u>\$120,460</u>
Deputy District Counsel II	<u>\$117,995</u>	<u>\$123,885</u>	<u>\$130,078</u>	<u>\$136,573</u>	<u>\$143,439</u>	<u>\$151,068</u>	<u>\$155,223</u>	<u>\$159,491</u>
Executive Assistant	<u>\$74,075</u>	<u>\$78,148</u>	<u>\$82,455</u>	<u>\$86,999</u>	<u>\$91,913</u>	<u>\$96,801</u>	<u>\$99,463</u>	<u>\$102,198</u>
Financial Analyst	<u>\$90,903</u>	<u>\$95,918</u>	<u>\$101,201</u>	<u>\$106,755</u>	<u>\$112,611</u>	<u>\$118,600</u>	<u>\$121,862</u>	<u>\$125,213</u>
Financial Services Manager	<u>\$129,775</u>	<u>\$136,270</u>	<u>\$143,069</u>	<u>\$150,237</u>	<u>\$157,810</u>	<u>\$166,203</u>	<u>\$170,774</u>	<u>\$175,470</u>
Graphic Arts Manager	\$97,499	\$102,379	\$107,495	\$112,880	<u>\$118,534</u>	<u>\$124,838</u>	<u>\$128,271</u>	<u>\$131,799</u>
Human Resources Analyst	\$90,903	\$95,918	\$101,201	\$106,755	<u>\$112,611</u>	<u>\$118,600</u>	<u>\$121,862</u>	<u>\$125,213</u>
Human Resources Manager	\$129,775	\$136,270	\$143,069	\$150,237	<u>\$157,810</u>	<u>\$166,203</u>	<u>\$170,774</u>	<u>\$175,470</u>
Human Resources Technician	\$59,402	\$62,666	\$66,133	\$69,767	<u>\$73,537</u>	<u>\$77,448</u>	<u>\$79,578</u>	<u>\$81,766</u>
Information Technology Manager	\$129,775	\$136,270	\$143,069	\$150,237	<u>\$157,810</u>	<u>\$166,203</u>	<u>\$170,774</u>	<u>\$175,470</u>
<u>Legal Secretary</u>	\$61,354	<u>\$64,719</u>	\$68,287	\$72,022	<u>\$75,960</u>	<u>\$80,000</u>	<u>\$82,200</u>	<u>\$84,461</u>
Legislative Analyst	<u>\$77,172</u>	<u>\$81,412</u>	<u>\$85,888</u>	<u>\$90,600</u>	<u>\$95,615</u>	<u>\$100,700</u>	<u>\$103,469</u>	<u>\$106,314</u>
Monitoring Operations Manager	<u>\$107,293</u>	<u>\$112,644</u>	<u>\$118,265</u>	<u>\$124,188</u>	<u>\$130,448</u>	<u>\$137,386</u>	<u>\$141,165</u>	<u>\$145,047</u>
Payroll Supervisor	<u>\$90,903</u>	<u>\$95,918</u>	<u>\$101,201</u>	<u>\$106,755</u>	<u>\$112,611</u>	<u>\$118,600</u>	<u>\$121,862</u>	<u>\$125,213</u>
Planning & Rules Manager	<u>\$129,775</u>	\$136,270	<u>\$143,069</u>	\$150,237	<u>\$157,810</u>	<u>\$166,203</u>	<u>\$170,774</u>	<u>\$175,470</u>

Effective the start of the pay period encompassing July 1, 2024. (Increases to steps 6-8)

<u>Classification</u>	<u>Step 1</u>	Step 2	Step 3	Step 4	<u>Step 5</u>	Step 6	<u>Step 7</u>	Step 8
Principal Deputy District Counsel	<u>\$139,915</u>	<u>\$146,918</u>	<u>\$154,249</u>	<u>\$161,976</u>	<u>\$170,141</u>	<u>\$179,190</u>	<u>\$184,118</u>	<u>\$189,181</u>
Procurement Manager	<u>\$129,775</u>	\$136,270	\$143,069	\$150,237	<u>\$157,810</u>	<u>\$166,203</u>	<u>\$170,774</u>	<u>\$175,470</u>
Public Affairs Manager	\$107,293	\$112,644	<u>\$118,265</u>	\$124,188	\$130,448	<u>\$137,386</u>	<u>\$141,165</u>	<u>\$145,047</u>
Quality Assurance Manager	<u>\$117,995</u>	\$123,885	\$130,078	\$136,573	<u>\$143,439</u>	<u>\$151,068</u>	<u>\$155,223</u>	<u>\$159,491</u>
Senior Accountant	\$79,830	\$84,239	\$88,850	\$93,764	<u>\$98,677</u>	<u>\$103,926</u>	<u>\$106,784</u>	<u>\$109,720</u>
Senior Administrative Assistant	\$66,368	\$70,037	<u>\$73,873</u>	<u>\$77,946</u>	\$82,153	<u>\$86,522</u>	<u>\$88,901</u>	<u>\$91,346</u>
Senior AQ Engineering Manager	<u>\$129,775</u>	\$136,270	\$143,069	\$150,237	<u>\$157,810</u>	<u>\$166,203</u>	<u>\$170,774</u>	<u>\$175,470</u>
Senior Deputy District Counsel	\$133,668	\$140,358	<u>\$147,361</u>	<u>\$154,744</u>	<u>\$162,544</u>	<u>\$171,189</u>	<u>\$175,897</u>	<u>\$180,734</u>
Senior Enforcement Manager	<u>\$129,775</u>	\$136,270	\$143,069	\$150,237	<u>\$157,810</u>	<u>\$166,203</u>	<u>\$170,774</u>	<u>\$175,470</u>
Senior Public Affairs Manager	<u>\$129,775</u>	\$136,270	\$143,069	\$150,237	<u>\$157,810</u>	<u>\$166,203</u>	<u>\$170,774</u>	<u>\$175,470</u>
Source Testing Manager	<u>\$117,995</u>	\$123,885	\$130,078	\$136,573	<u>\$143,439</u>	<u>\$151,068</u>	<u>\$155,223</u>	<u>\$159,491</u>
Systems & Programming Supervisor	\$110,154	\$116,212	\$122,606	\$129,337	<u>\$136,405</u>	<u>\$143,660</u>	<u>\$147,611</u>	<u>\$151,670</u>
Systems Analyst	\$99,249	\$104,702	\$110,457	\$116,548	<u>\$122,875</u>	<u>\$129,411</u>	<u>\$132,970</u>	\$136,626
Technology Implementation Manager	<u>\$129,775</u>	<u>\$136,270</u>	<u>\$143,069</u>	<u>\$150,237</u>	<u>\$157,810</u>	<u>\$166,203</u>	<u>\$170,774</u>	<u>\$175,470</u>
Telecommunications Analyst	\$89,893	<u>\$94,841</u>	\$100,057	\$105,543	\$111,332	<u>\$117,253</u>	<u>\$120,478</u>	<u>\$123,791</u>
Workers Comp & Safety Analyst	<u>\$72,426</u>	<u>\$76,397</u>	<u>\$80,604</u>	<u>\$85,047</u>	<u>\$89,624</u>	<u>\$94,390</u>	<u>\$96,986</u>	<u>\$99,653</u>

Effective the start of the pay period encompassing January 1, 2025.

Classification	Step 1	Step 2	Step 3	Step 4	<u>Step 5</u>	Step 6	Step 7	Step 8
Accountant	<u>\$75,323</u>	\$79,453	\$83,829	<u>\$88,449</u>	\$93,209	\$98,166	<u>\$100,866</u>	\$103,639
Administrative Analyst	<u>\$94,539</u>	<u>\$99,754</u>	\$105,249	<u>\$111,025</u>	<u>\$117,115</u>	<u>\$123,344</u>	\$126,736	<u>\$130,221</u>
Administrative Assistant - HR	<u>\$52,012</u>	<u>\$54,882</u>	<u>\$57,892</u>	<u>\$61,078</u>	<u>\$64,438</u>	<u>\$67,865</u>	\$69,732	<u>\$71,649</u>
Administrative Secretary/Legal	<u>\$69,023</u>	<u>\$72,838</u>	<u>\$76,828</u>	<u>\$81,063</u>	<u>\$85,439</u>	\$89,982	<u>\$92,457</u>	<u>\$94,999</u>
Affirmative Action Officer	<u>\$101,399</u>	<u>\$106,474</u>	<u>\$111,795</u>	<u>\$117,395</u>	<u>\$123,275</u>	<u>\$129,832</u>	<u>\$133,402</u>	<u>\$137,071</u>
Assistant Database Administrator	<u>\$88,039</u>	<u>\$92,891</u>	<u>\$97,986</u>	<u>\$103,393</u>	<u>\$109,078</u>	<u>\$114,880</u>	<u>\$118,039</u>	<u>\$121,285</u>
Atmospheric Measurements Manager	<u>\$134,966</u>	<u>\$141,721</u>	<u>\$148,791</u>	<u>\$156,247</u>	<u>\$164,122</u>	<u>\$172,851</u>	<u>\$177,605</u>	<u>\$182,489</u>
Building Maintenance Manager	<u>\$101,399</u>	<u>\$106,474</u>	<u>\$111,795</u>	<u>\$117,395</u>	<u>\$123,275</u>	<u>\$129,832</u>	<u>\$133,402</u>	<u>\$137,071</u>
Business Services Manager	<u>\$101,399</u>	<u>\$106,474</u>	<u>\$111,795</u>	<u>\$117,395</u>	<u>\$123,275</u>	<u>\$129,832</u>	<u>\$133,402</u>	<u>\$137,071</u>
Clean Fuels Officer	<u>\$122,715</u>	<u>\$128,840</u>	<u>\$135,281</u>	<u>\$142,036</u>	<u>\$149,176</u>	<u>\$157,111</u>	<u>\$161,432</u>	<u>\$165,871</u>
Clerk of the Boards	<u>\$101,399</u>	<u>\$106,474</u>	<u>\$111,795</u>	<u>\$117,395</u>	<u>\$123,275</u>	<u>\$129,832</u>	<u>\$133,402</u>	<u>\$137,071</u>
Community Relations Manager	<u>\$101,399</u>	<u>\$106,474</u>	<u>\$111,795</u>	<u>\$117,395</u>	<u>\$123,275</u>	<u>\$129,832</u>	<u>\$133,402</u>	<u>\$137,071</u>
Controller	<u>\$134,966</u>	<u>\$141,721</u>	<u>\$148,791</u>	<u>\$156,247</u>	<u>\$164,122</u>	<u>\$172,851</u>	<u>\$177,605</u>	<u>\$182,489</u>
<u>Database Administrator</u>	<u>\$114,560</u>	<u>\$120,860</u>	<u>\$127,510</u>	<u>\$134,511</u>	<u>\$141,861</u>	<u>\$149,406</u>	<u>\$153,515</u>	<u>\$157,737</u>
Deputy District Counsel I	<u>\$90,899</u>	<u>\$95,904</u>	<u>\$101,189</u>	<u>\$106,755</u>	<u>\$112,670</u>	<u>\$118,662</u>	<u>\$121,925</u>	<u>\$125,278</u>
Deputy District Counsel II	<u>\$122,715</u>	<u>\$128,840</u>	<u>\$135,281</u>	<u>\$142,036</u>	<u>\$149,176</u>	<u>\$157,111</u>	<u>\$161,432</u>	<u>\$165,871</u>
Executive Assistant	<u>\$77,038</u>	<u>\$81,273</u>	<u>\$85,754</u>	<u>\$90,479</u>	<u>\$95,589</u>	<u>\$100,673</u>	<u>\$103,441</u>	<u>\$106,286</u>
Financial Analyst	<u>\$94,539</u>	<u>\$99,754</u>	<u>\$105,249</u>	<u>\$111,025</u>	<u>\$117,115</u>	<u>\$123,344</u>	<u>\$126,736</u>	<u>\$130,221</u>
Financial Services Manager	<u>\$134,966</u>	<u>\$141,721</u>	<u>\$148,791</u>	<u>\$156,247</u>	<u>\$164,122</u>	<u>\$172,851</u>	<u>\$177,605</u>	<u>\$182,489</u>
Graphic Arts Manager	<u>\$101,399</u>	<u>\$106,474</u>	<u>\$111,795</u>	<u>\$117,395</u>	<u>\$123,275</u>	<u>\$129,832</u>	<u>\$133,402</u>	<u>\$137,071</u>
<u>Human Resources Analyst</u>	<u>\$94,539</u>	<u>\$99,754</u>	<u>\$105,249</u>	<u>\$111,025</u>	<u>\$117,115</u>	<u>\$123,344</u>	<u>\$126,736</u>	<u>\$130,221</u>
Human Resources Manager	<u>\$134,966</u>	<u>\$141,721</u>	<u>\$148,791</u>	<u>\$156,247</u>	<u>\$164,122</u>	<u>\$172,851</u>	<u>\$177,605</u>	<u>\$182,489</u>
Human Resources Technician	<u>\$61,778</u>	<u>\$65,173</u>	<u>\$68,778</u>	<u>\$72,558</u>	<u>\$76,478</u>	<u>\$80,546</u>	<u>\$82,761</u>	\$85,037
Information Technology Manager	<u>\$134,966</u>	<u>\$141,721</u>	<u>\$148,791</u>	<u>\$156,247</u>	<u>\$164,122</u>	<u>\$172,851</u>	<u>\$177,605</u>	<u>\$182,489</u>
<u>Legal Secretary</u>	<u>\$63,808</u>	<u>\$67,308</u>	<u>\$71,018</u>	<u>\$74,903</u>	<u>\$78,998</u>	<u>\$83,200</u>	<u>\$85,488</u>	<u>\$87,839</u>
Legislative Analyst	<u>\$80,258</u>	<u>\$84,669</u>	<u>\$89,324</u>	<u>\$94,224</u>	<u>\$99,439</u>	<u>\$104,728</u>	<u>\$107,608</u>	<u>\$110,567</u>
Monitoring Operations Manager	<u>\$111,585</u>	<u>\$117,150</u>	<u>\$122,995</u>	<u>\$129,155</u>	<u>\$135,666</u>	<u>\$142,882</u>	<u>\$146,811</u>	<u>\$150,849</u>
Payroll Supervisor	<u>\$94,539</u>	<u>\$99,754</u>	<u>\$105,249</u>	<u>\$111,025</u>	<u>\$117,115</u>	<u>\$123,344</u>	<u>\$126,736</u>	<u>\$130,221</u>
Planning & Rules Manager	<u>\$134,966</u>	<u>\$141,721</u>	<u>\$148,791</u>	<u>\$156,247</u>	<u>\$164,122</u>	<u>\$172,851</u>	<u>\$177,605</u>	<u>\$182,489</u>

Effective the start of the pay period encompassing January 1, 2025.

Classification	<u>Step 1</u>	Step 2	Step 3	Step 4	<u>Step 5</u>	Step 6	<u>Step 7</u>	<u>Step 8</u>
Principal Deputy District Counsel	<u>\$145,512</u>	<u>\$152,795</u>	<u>\$160,419</u>	<u>\$168,455</u>	<u>\$176,947</u>	<u>\$186,357</u>	<u>\$191,482</u>	<u>\$196,748</u>
Procurement Manager	<u>\$134,966</u>	<u>\$141,721</u>	<u>\$148,791</u>	<u>\$156,247</u>	<u>\$164,122</u>	<u>\$172,851</u>	<u>\$177,605</u>	<u>\$182,489</u>
Public Affairs Manager	<u>\$111,585</u>	<u>\$117,150</u>	<u>\$122,995</u>	<u>\$129,155</u>	<u>\$135,666</u>	<u>\$142,882</u>	<u>\$146,811</u>	<u>\$150,849</u>
Quality Assurance Manager	<u>\$122,715</u>	<u>\$128,840</u>	<u>\$135,281</u>	<u>\$142,036</u>	<u>\$149,176</u>	<u>\$157,111</u>	<u>\$161,432</u>	<u>\$165,871</u>
Senior Accountant	<u>\$83,024</u>	<u>\$87,609</u>	<u>\$92,404</u>	<u>\$97,514</u>	<u>\$102,624</u>	<u>\$108,083</u>	<u>\$111,055</u>	<u>\$114,109</u>
Senior Administrative Assistant	<u>\$69,023</u>	<u>\$72,838</u>	<u>\$76,828</u>	<u>\$81,063</u>	<u>\$85,439</u>	<u>\$89,982</u>	<u>\$92,457</u>	<u>\$94,999</u>
Senior AQ Engineering Manager	<u>\$134,966</u>	<u>\$141,721</u>	<u>\$148,791</u>	<u>\$156,247</u>	<u>\$164,122</u>	<u>\$172,851</u>	<u>\$177,605</u>	<u>\$182,489</u>
Senior Deputy District Counsel	<u>\$139,014</u>	<u>\$145,973</u>	<u>\$153,256</u>	<u>\$160,933</u>	<u>\$169,046</u>	<u>\$178,037</u>	\$182,933	<u>\$187,964</u>
Senior Enforcement Manager	<u>\$134,966</u>	<u>\$141,721</u>	<u>\$148,791</u>	<u>\$156,247</u>	<u>\$164,122</u>	<u>\$172,851</u>	<u>\$177,605</u>	<u>\$182,489</u>
Senior Public Affairs Manager	<u>\$134,966</u>	<u>\$141,721</u>	<u>\$148,791</u>	<u>\$156,247</u>	<u>\$164,122</u>	<u>\$172,851</u>	<u>\$177,605</u>	<u>\$182,489</u>
Source Testing Manager	<u>\$122,715</u>	<u>\$128,840</u>	<u>\$135,281</u>	<u>\$142,036</u>	<u>\$149,176</u>	<u>\$157,111</u>	<u>\$161,432</u>	<u>\$165,871</u>
Systems & Programming Supervisor	<u>\$114,560</u>	<u>\$120,860</u>	<u>\$127,510</u>	<u>\$134,511</u>	<u>\$141,861</u>	<u>\$149,406</u>	<u>\$153,515</u>	<u>\$157,737</u>
Systems Analyst	<u>\$103,219</u>	<u>\$108,890</u>	<u>\$114,875</u>	<u>\$121,210</u>	<u>\$127,790</u>	<u>\$134,587</u>	<u>\$138,289</u>	<u>\$142,091</u>
Technology Implementation Manager	<u>\$134,966</u>	<u>\$141,721</u>	<u>\$148,791</u>	<u>\$156,247</u>	<u>\$164,122</u>	<u>\$172,851</u>	<u>\$177,605</u>	<u>\$182,489</u>
Telecommunications Analyst	<u>\$93,489</u>	<u>\$98,634</u>	<u>\$104,059</u>	<u>\$109,765</u>	<u>\$115,785</u>	<u>\$121,944</u>	<u>\$125,297</u>	<u>\$128,743</u>
Workers Comp & Safety Analyst	<u>\$75,323</u>	<u>\$79,453</u>	\$83,829	\$88,449	\$93,209	<u>\$98,166</u>	<u>\$100,866</u>	\$103,639

Effective the start of the pay period encompassing January 1, 2026.

Classification	Step 1	Step 2	Step 3	Step 4	<u>Step 5</u>	Step 6	<u>Step 7</u>	Step 8
Accountant	\$77,583	<u>\$81,837</u>	\$86,343	<u>\$91,102</u>	<u>\$96,005</u>	<u>\$101,111</u>	\$103,892	<u>\$106,749</u>
Administrative Analyst	<u>\$97,375</u>	<u>\$102,747</u>	\$108,407	<u>\$114,355</u>	\$120,628	<u>\$127,044</u>	\$130,538	<u>\$134,128</u>
Administrative Assistant - HR	<u>\$53,573</u>	<u>\$56,529</u>	\$59,629	<u>\$62,910</u>	<u>\$66,371</u>	<u>\$69,901</u>	<u>\$71,823</u>	<u>\$73,799</u>
Administrative Secretary/Legal	<u>\$71,094</u>	<u>\$75,023</u>	\$79,133	<u>\$83,495</u>	<u>\$88,002</u>	\$92,682	\$95,231	<u>\$97,849</u>
Affirmative Action Officer	<u>\$104,441</u>	<u>\$109,669</u>	<u>\$115,149</u>	<u>\$120,917</u>	<u>\$126,973</u>	<u>\$133,727</u>	<u>\$137,404</u>	<u>\$141,183</u>
Assistant Database Administrator	<u>\$90,680</u>	<u>\$95,678</u>	<u>\$100,926</u>	<u>\$106,495</u>	<u>\$112,350</u>	<u>\$118,326</u>	<u>\$121,580</u>	<u>\$124,923</u>
Atmospheric Measurements Manager	<u>\$139,015</u>	<u>\$145,973</u>	<u>\$153,255</u>	<u>\$160,934</u>	<u>\$169,046</u>	<u>\$178,037</u>	<u>\$182,933</u>	<u>\$187,964</u>
Building Maintenance Manager	<u>\$104,441</u>	<u>\$109,669</u>	<u>\$115,149</u>	<u>\$120,917</u>	<u>\$126,973</u>	<u>\$133,727</u>	<u>\$137,404</u>	<u>\$141,183</u>
Business Services Manager	<u>\$104,441</u>	<u>\$109,669</u>	<u>\$115,149</u>	<u>\$120,917</u>	<u>\$126,973</u>	<u>\$133,727</u>	<u>\$137,404</u>	<u>\$141,183</u>
Clean Fuels Officer	<u>\$126,397</u>	<u>\$132,706</u>	<u>\$139,339</u>	<u>\$146,297</u>	<u>\$153,652</u>	<u>\$161,824</u>	<u>\$166,275</u>	<u>\$170,847</u>
Clerk of the Boards	<u>\$104,441</u>	<u>\$109,669</u>	<u>\$115,149</u>	<u>\$120,917</u>	<u>\$126,973</u>	<u>\$133,727</u>	<u>\$137,404</u>	<u>\$141,183</u>
Community Relations Manager	<u>\$104,441</u>	<u>\$109,669</u>	<u>\$115,149</u>	<u>\$120,917</u>	<u>\$126,973</u>	<u>\$133,727</u>	<u>\$137,404</u>	<u>\$141,183</u>
Controller	<u>\$139,015</u>	<u>\$145,973</u>	<u>\$153,255</u>	<u>\$160,934</u>	<u>\$169,046</u>	<u>\$178,037</u>	<u>\$182,933</u>	<u>\$187,964</u>
<u>Database Administrator</u>	<u>\$117,997</u>	<u>\$124,486</u>	<u>\$131,336</u>	<u>\$138,546</u>	<u>\$146,117</u>	<u>\$153,889</u>	<u>\$158,121</u>	<u>\$162,469</u>
Deputy District Counsel I	<u>\$93,626</u>	<u>\$98,781</u>	<u>\$104,225</u>	<u>\$109,957</u>	<u>\$116,050</u>	<u>\$122,222</u>	<u>\$125,583</u>	<u>\$129,037</u>
Deputy District Counsel II	<u>\$126,397</u>	<u>\$132,706</u>	<u>\$139,339</u>	<u>\$146,297</u>	<u>\$153,652</u>	<u>\$161,824</u>	<u>\$166,275</u>	<u>\$170,847</u>
Executive Assistant	<u>\$79,349</u>	<u>\$83,712</u>	<u>\$88,326</u>	<u>\$93,193</u>	<u>\$98,457</u>	<u>\$103,693</u>	<u>\$106,544</u>	<u>\$109,474</u>
Financial Analyst	<u>\$97,375</u>	<u>\$102,747</u>	<u>\$108,407</u>	<u>\$114,355</u>	<u>\$120,628</u>	<u>\$127,044</u>	<u>\$130,538</u>	<u>\$134,128</u>
<u>Financial Services Manager</u>	<u>\$139,015</u>	<u>\$145,973</u>	<u>\$153,255</u>	<u>\$160,934</u>	<u>\$169,046</u>	<u>\$178,037</u>	<u>\$182,933</u>	<u>\$187,964</u>
Graphic Arts Manager	<u>\$104,441</u>	<u>\$109,669</u>	<u>\$115,149</u>	<u>\$120,917</u>	<u>\$126,973</u>	<u>\$133,727</u>	<u>\$137,404</u>	<u>\$141,183</u>
<u>Human Resources Analyst</u>	<u>\$97,375</u>	<u>\$102,747</u>	<u>\$108,407</u>	<u>\$114,355</u>	<u>\$120,628</u>	<u>\$127,044</u>	<u>\$130,538</u>	<u>\$134,128</u>
<u>Human Resources Manager</u>	<u>\$139,015</u>	<u>\$145,973</u>	<u>\$153,255</u>	<u>\$160,934</u>	<u>\$169,046</u>	<u>\$178,037</u>	<u>\$182,933</u>	<u>\$187,964</u>
Human Resources Technician	<u>\$63,631</u>	<u>\$67,128</u>	<u>\$70,841</u>	<u>\$74,735</u>	<u>\$78,773</u>	<u>\$82,962</u>	<u>\$85,244</u>	<u>\$87,588</u>
Information Technology Manager	<u>\$139,015</u>	<u>\$145,973</u>	<u>\$153,255</u>	<u>\$160,934</u>	<u>\$169,046</u>	<u>\$178,037</u>	<u>\$182,933</u>	<u>\$187,964</u>
<u>Legal Secretary</u>	<u>\$65,722</u>	<u>\$69,327</u>	<u>\$73,149</u>	<u>\$77,150</u>	<u>\$81,368</u>	<u>\$85,696</u>	<u>\$88,053</u>	<u>\$90,475</u>
Legislative Analyst	<u>\$82,666</u>	<u>\$87,209</u>	\$92,003	<u>\$97,051</u>	<u>\$102,422</u>	<u>\$107,869</u>	<u>\$110,836</u>	<u>\$113,884</u>
Monitoring Operations Manager	<u>\$114,932</u>	<u>\$120,664</u>	<u>\$126,685</u>	<u>\$133,030</u>	<u>\$139,736</u>	<u>\$147,168</u>	<u>\$151,216</u>	<u>\$155,374</u>
Payroll Supervisor	<u>\$97,375</u>	\$102,747	\$108,407	<u>\$114,355</u>	<u>\$120,628</u>	<u>\$127,044</u>	\$130,538	<u>\$134,128</u>
Planning & Rules Manager	<u>\$139,015</u>	<u>\$145,973</u>	<u>\$153,255</u>	<u>\$160,934</u>	<u>\$169,046</u>	<u>\$178,037</u>	\$182,933	<u>\$187,964</u>

Effective the start of the pay period encompassing January 1, 2026.

Classification	Step 1	Step 2	Step 3	Step 4	<u>Step 5</u>	Step 6	Step 7	Step 8
Principal Deputy District Counsel	<u>\$149,877</u>	<u>\$157,379</u>	<u>\$165,231</u>	<u>\$173,508</u>	\$182,2 <u>55</u>	<u>\$191,948</u>	<u>\$197,227</u>	<u>\$202,651</u>
Procurement Manager	<u>\$139,015</u>	<u>\$145,973</u>	<u>\$153,255</u>	<u>\$160,934</u>	<u>\$169,046</u>	<u>\$178,037</u>	<u>\$182,933</u>	<u>\$187,964</u>
Public Affairs Manager	<u>\$114,932</u>	<u>\$120,664</u>	<u>\$126,685</u>	<u>\$133,030</u>	<u>\$139,736</u>	<u>\$147,168</u>	<u>\$151,216</u>	<u>\$155,374</u>
Quality Assurance Manager	<u>\$126,397</u>	<u>\$132,706</u>	<u>\$139,339</u>	<u>\$146,297</u>	<u>\$153,652</u>	<u>\$161,824</u>	<u>\$166,275</u>	<u>\$170,847</u>
Senior Accountant	<u>\$85,514</u>	\$90,237	<u>\$95,176</u>	<u>\$100,440</u>	<u>\$105,703</u>	<u>\$111,325</u>	<u>\$114,387</u>	<u>\$117,532</u>
Senior Administrative Assistant	<u>\$71,094</u>	<u>\$75,023</u>	<u>\$79,133</u>	<u>\$83,495</u>	\$88,002	<u>\$92,682</u>	<u>\$95,231</u>	<u>\$97,849</u>
Senior AQ Engineering Manager	<u>\$139,015</u>	<u>\$145,973</u>	<u>\$153,255</u>	<u>\$160,934</u>	<u>\$169,046</u>	<u>\$178,037</u>	<u>\$182,933</u>	<u>\$187,964</u>
Senior Deputy District Counsel	<u>\$143,185</u>	<u>\$150,352</u>	<u>\$157,853</u>	<u>\$165,761</u>	<u>\$174,117</u>	<u>\$183,378</u>	<u>\$188,421</u>	<u>\$193,603</u>
Senior Enforcement Manager	<u>\$139,015</u>	<u>\$145,973</u>	<u>\$153,255</u>	<u>\$160,934</u>	<u>\$169,046</u>	<u>\$178,037</u>	<u>\$182,933</u>	<u>\$187,964</u>
Senior Public Affairs Manager	<u>\$139,015</u>	<u>\$145,973</u>	<u>\$153,255</u>	<u>\$160,934</u>	<u>\$169,046</u>	<u>\$178,037</u>	<u>\$182,933</u>	<u>\$187,964</u>
Source Testing Manager	<u>\$126,397</u>	<u>\$132,706</u>	<u>\$139,339</u>	<u>\$146,297</u>	<u>\$153,652</u>	<u>\$161,824</u>	<u>\$166,275</u>	<u>\$170,847</u>
Systems & Programming Supervisor	<u>\$117,997</u>	<u>\$124,486</u>	<u>\$131,336</u>	<u>\$138,546</u>	<u>\$146,117</u>	<u>\$153,889</u>	<u>\$158,121</u>	<u>\$162,469</u>
Systems Analyst	<u>\$106,316</u>	<u>\$112,156</u>	<u>\$118,321</u>	<u>\$124,846</u>	<u>\$131,624</u>	<u>\$138,625</u>	<u>\$142,437</u>	<u>\$146,354</u>
Technology Implementation Manager	\$139,01 <u>5</u>	<u>\$145,973</u>	<u>\$153,255</u>	<u>\$160,934</u>	<u>\$169,046</u>	\$178,037	\$182,933	<u>\$187,964</u>
Telecommunications Analyst	<u>\$96,294</u>	<u>\$101,593</u>	<u>\$107,181</u>	<u>\$113,058</u>	<u>\$119,258</u>	<u>\$125,602</u>	<u>\$129,056</u>	<u>\$132,605</u>
Workers Comp & Safety Analyst	<u>\$77,583</u>	<u>\$81,837</u>	<u>\$86,343</u>	<u>\$91,102</u>	<u>\$96,005</u>	<u>\$101,111</u>	<u>\$103,892</u>	<u>\$106,749</u>

Effective the start of the pay period encompassing January 1, 2026. (Increases to steps 7-8)

Classification	<u>Step 1</u>	Step 2	Step 3	Step 4	Step 5	Step 6	<u>Step 7</u>	Step 8
Accountant	<u>\$77,583</u>	\$81,837	<u>\$86,343</u>	<u>\$91,102</u>	<u>\$96,005</u>	<u>\$101,111</u>	<u>\$106,489</u>	\$109,417
Administrative Analyst	\$97,375	<u>\$102,747</u>	<u>\$108,407</u>	<u>\$114,355</u>	\$120,628	<u>\$127,044</u>	\$133,802	<u>\$137,481</u>
Administrative Assistant - HR	<u>\$53,573</u>	<u>\$56,529</u>	<u>\$59,629</u>	<u>\$62,910</u>	\$66,371	<u>\$69,901</u>	<u>\$73,619</u>	<u>\$75,644</u>
Administrative Secretary/Legal	<u>\$71,094</u>	<u>\$75,023</u>	<u>\$79,133</u>	<u>\$83,495</u>	\$88,002	<u>\$92,682</u>	<u>\$97,611</u>	<u>\$100,296</u>
Affirmative Action Officer	<u>\$104,441</u>	\$109,669	<u>\$115,149</u>	<u>\$120,917</u>	\$126,973	<u>\$133,727</u>	<u>\$140,839</u>	<u>\$144,712</u>
Assistant Database Administrator	<u>\$90,680</u>	<u>\$95,678</u>	<u>\$100,926</u>	<u>\$106,495</u>	<u>\$112,350</u>	<u>\$118,326</u>	<u>\$124,619</u>	<u>\$128,046</u>
Atmospheric Measurements Manager	<u>\$139,015</u>	<u>\$145,973</u>	<u>\$153,255</u>	<u>\$160,934</u>	<u>\$169,046</u>	<u>\$178,037</u>	<u>\$187,506</u>	<u>\$192,663</u>
Building Maintenance Manager	<u>\$104,441</u>	<u>\$109,669</u>	<u>\$115,149</u>	<u>\$120,917</u>	<u>\$126,973</u>	<u>\$133,727</u>	<u>\$140,839</u>	<u>\$144,712</u>
Business Services Manager	<u>\$104,441</u>	<u>\$109,669</u>	<u>\$115,149</u>	<u>\$120,917</u>	<u>\$126,973</u>	<u>\$133,727</u>	<u>\$140,839</u>	<u>\$144,712</u>
Clean Fuels Officer	<u>\$126,397</u>	<u>\$132,706</u>	<u>\$139,339</u>	<u>\$146,297</u>	<u>\$153,652</u>	<u>\$161,824</u>	<u>\$170,431</u>	<u>\$175,118</u>
Clerk of the Boards	<u>\$104,441</u>	<u>\$109,669</u>	<u>\$115,149</u>	<u>\$120,917</u>	<u>\$126,973</u>	<u>\$133,727</u>	<u>\$140,839</u>	<u>\$144,712</u>
Community Relations Manager	<u>\$104,441</u>	<u>\$109,669</u>	<u>\$115,149</u>	<u>\$120,917</u>	<u>\$126,973</u>	<u>\$133,727</u>	<u>\$140,839</u>	<u>\$144,712</u>
Controller	<u>\$139,015</u>	<u>\$145,973</u>	<u>\$153,255</u>	<u>\$160,934</u>	<u>\$169,046</u>	<u>\$178,037</u>	<u>\$187,506</u>	<u>\$192,663</u>
<u>Database Administrator</u>	<u>\$117,997</u>	<u>\$124,486</u>	<u>\$131,336</u>	<u>\$138,546</u>	<u>\$146,117</u>	<u>\$153,889</u>	<u>\$162,074</u>	<u>\$166,531</u>
Deputy District Counsel I	<u>\$93,626</u>	<u>\$98,781</u>	<u>\$104,225</u>	<u>\$109,957</u>	<u>\$116,050</u>	<u>\$122,222</u>	<u>\$128,723</u>	<u>\$132,263</u>
Deputy District Counsel II	<u>\$126,397</u>	<u>\$132,706</u>	<u>\$139,339</u>	<u>\$146,297</u>	<u>\$153,652</u>	<u>\$161,824</u>	<u>\$170,431</u>	<u>\$175,118</u>
Executive Assistant	<u>\$79,349</u>	<u>\$83,712</u>	<u>\$88,326</u>	<u>\$93,193</u>	<u>\$98,457</u>	<u>\$103,693</u>	<u>\$109,208</u>	<u>\$112,211</u>
Financial Analyst	<u>\$97,375</u>	<u>\$102,747</u>	<u>\$108,407</u>	<u>\$114,355</u>	<u>\$120,628</u>	<u>\$127,044</u>	<u>\$133,802</u>	<u>\$137,481</u>
Financial Services Manager	<u>\$139,015</u>	<u>\$145,973</u>	<u>\$153,255</u>	<u>\$160,934</u>	<u>\$169,046</u>	<u>\$178,037</u>	<u>\$187,506</u>	<u>\$192,663</u>
Graphic Arts Manager	<u>\$104,441</u>	<u>\$109,669</u>	<u>\$115,149</u>	<u>\$120,917</u>	<u>\$126,973</u>	<u>\$133,727</u>	<u>\$140,839</u>	<u>\$144,712</u>
<u>Human Resources Analyst</u>	<u>\$97,375</u>	<u>\$102,747</u>	<u>\$108,407</u>	<u>\$114,355</u>	<u>\$120,628</u>	<u>\$127,044</u>	\$133,802	<u>\$137,481</u>
<u>Human Resources Manager</u>	<u>\$139,015</u>	<u>\$145,973</u>	<u>\$153,255</u>	<u>\$160,934</u>	<u>\$169,046</u>	<u>\$178,037</u>	<u>\$187,506</u>	<u>\$192,663</u>
Human Resources Technician	<u>\$63,631</u>	<u>\$67,128</u>	<u>\$70,841</u>	<u>\$74,735</u>	<u>\$78,773</u>	<u>\$82,962</u>	<u>\$87,375</u>	<u>\$89,778</u>
Information Technology Manager	<u>\$139,015</u>	<u>\$145,973</u>	<u>\$153,255</u>	<u>\$160,934</u>	<u>\$169,046</u>	<u>\$178,037</u>	<u>\$187,506</u>	<u>\$192,663</u>
<u>Legal Secretary</u>	<u>\$65,722</u>	<u>\$69,327</u>	<u>\$73,149</u>	<u>\$77,150</u>	<u>\$81,368</u>	<u>\$85,696</u>	<u>\$90,254</u>	<u>\$92,736</u>
Legislative Analyst	<u>\$82,666</u>	<u>\$87,209</u>	<u>\$92,003</u>	<u>\$97,051</u>	\$102,422	<u>\$107,869</u>	<u>\$113,607</u>	<u>\$116,731</u>
Monitoring Operations Manager	<u>\$114,932</u>	<u>\$120,664</u>	<u>\$126,685</u>	<u>\$133,030</u>	<u>\$139,736</u>	<u>\$147,168</u>	<u>\$154,996</u>	<u>\$159,258</u>
Payroll Supervisor	<u>\$97,375</u>	\$102,747	<u>\$108,407</u>	<u>\$114,355</u>	<u>\$120,628</u>	<u>\$127,044</u>	\$133,802	<u>\$137,481</u>
Planning & Rules Manager	<u>\$139,015</u>	<u>\$145,973</u>	<u>\$153,255</u>	<u>\$160,934</u>	<u>\$169,046</u>	<u>\$178,037</u>	<u>\$187,506</u>	\$192,663

Effective the start of the pay period encompassing January 1, 2026. (Increases to steps 7-8)

<u>Classification</u>	<u>Step 1</u>	Step 2	Step 3	Step 4	<u>Step 5</u>	Step 6	Step 7	Step 8
Principal Deputy District Counsel	<u>\$149,877</u>	<u>\$157,379</u>	<u>\$165,231</u>	\$173,508	<u>\$182,255</u>	<u>\$191,948</u>	<u>\$202,157</u>	\$207,717
Procurement Manager	<u>\$139,015</u>	\$145,973	<u>\$153,255</u>	<u>\$160,934</u>	\$169,046	<u>\$178,037</u>	<u>\$187,506</u>	\$192,663
Public Affairs Manager	<u>\$114,932</u>	\$120,664	<u>\$126,685</u>	\$133,030	\$139,736	<u>\$147,168</u>	<u>\$154,996</u>	<u>\$159,258</u>
Quality Assurance Manager	<u>\$126,397</u>	\$132,706	\$139,339	<u>\$146,297</u>	\$153,652	<u>\$161,824</u>	<u>\$170,431</u>	<u>\$175,118</u>
Senior Accountant	\$85,514	\$90,237	\$95,176	<u>\$100,440</u>	\$105,703	<u>\$111,325</u>	<u>\$117,246</u>	<u>\$120,471</u>
Senior Administrative Assistant	<u>\$71,094</u>	<u>\$75,023</u>	\$79,133	<u>\$83,495</u>	\$88,002	\$92,682	<u>\$97,611</u>	<u>\$100,296</u>
Senior AQ Engineering Manager	<u>\$139,015</u>	\$145,973	<u>\$153,255</u>	<u>\$160,934</u>	\$169,046	<u>\$178,037</u>	<u>\$187,506</u>	<u>\$192,663</u>
Senior Deputy District Counsel	<u>\$143,185</u>	\$150,352	\$157,853	<u>\$165,761</u>	<u>\$174,117</u>	<u>\$183,378</u>	<u>\$193,132</u>	<u>\$198,443</u>
Senior Enforcement Manager	<u>\$139,015</u>	\$145,973	<u>\$153,255</u>	<u>\$160,934</u>	\$169,046	<u>\$178,037</u>	<u>\$187,506</u>	\$192,663
Senior Public Affairs Manager	<u>\$139,015</u>	\$145,973	<u>\$153,255</u>	<u>\$160,934</u>	\$169,046	<u>\$178,037</u>	<u>\$187,506</u>	\$192,663
Source Testing Manager	<u>\$126,397</u>	\$132,706	\$139,339	<u>\$146,297</u>	\$153,652	<u>\$161,824</u>	<u>\$170,431</u>	<u>\$175,118</u>
Systems & Programming Supervisor	<u>\$117,997</u>	\$124,486	\$131,336	<u>\$138,546</u>	\$146,117	<u>\$153,889</u>	<u>\$162,074</u>	<u>\$166,531</u>
Systems Analyst	<u>\$106,316</u>	\$112,156	<u>\$118,321</u>	<u>\$124,846</u>	\$131,624	<u>\$138,625</u>	<u>\$145,998</u>	\$150,013
Technology Implementation Manager	<u>\$139,015</u>	<u>\$145,973</u>	<u>\$153,255</u>	<u>\$160,934</u>	<u>\$169,046</u>	<u>\$178,037</u>	<u>\$187,506</u>	<u>\$192,663</u>
Telecommunications Analyst	\$96,294	<u>\$101,593</u>	<u>\$107,181</u>	<u>\$113,058</u>	\$119,258	<u>\$125,602</u>	<u>\$132,282</u>	<u>\$135,920</u>
Workers Comp & Safety Analyst	<u>\$77,583</u>	<u>\$81,837</u>	<u>\$86,343</u>	<u>\$91,102</u>	<u>\$96,005</u>	<u>\$101,111</u>	<u>\$106,489</u>	<u>\$109,417</u>

Effective the start of the pay period encompassing January 1, 2027.

Classification	Step 1	Step 2	Step 3	Step 4	Step 5	Step 6	<u>Step 7</u>	Step 8
Accountant	\$79,135	\$83,474	\$88,070	\$92,924	\$97,925	\$103,133	\$108,619	<u>\$111,606</u>
Administrative Analyst	\$99,323	<u>\$104,802</u>	<u>\$110,575</u>	<u>\$116,643</u>	\$123,041	<u>\$129,585</u>	<u>\$136,478</u>	<u>\$140,231</u>
Administrative Assistant - HR	<u>\$54,644</u>	<u>\$57,659</u>	<u>\$60,822</u>	<u>\$64,168</u>	<u>\$67,698</u>	<u>\$71,299</u>	<u>\$75,091</u>	<u>\$77,156</u>
Administrative Secretary/Legal	<u>\$72,515</u>	<u>\$76,524</u>	<u>\$80,716</u>	<u>\$85,165</u>	<u>\$89,762</u>	<u>\$94,535</u>	<u>\$99,564</u>	<u>\$102,302</u>
Affirmative Action Officer	<u>\$106,530</u>	<u>\$111,862</u>	<u>\$117,452</u>	<u>\$123,335</u>	<u>\$129,513</u>	<u>\$136,401</u>	<u>\$143,656</u>	<u>\$147,607</u>
Assistant Database Administrator	<u>\$92,493</u>	<u>\$97,591</u>	<u>\$102,944</u>	<u>\$108,625</u>	<u>\$114,597</u>	<u>\$120,692</u>	<u>\$127,112</u>	<u>\$130,607</u>
Atmospheric Measurements Manager	<u>\$141,795</u>	<u>\$148,892</u>	<u>\$156,320</u>	<u>\$164,153</u>	<u>\$172,426</u>	<u>\$181,598</u>	<u>\$191,256</u>	<u>\$196,516</u>
Building Maintenance Manager	<u>\$106,530</u>	<u>\$111,862</u>	<u>\$117,452</u>	<u>\$123,335</u>	<u>\$129,513</u>	<u>\$136,401</u>	<u>\$143,656</u>	<u>\$147,607</u>
Business Services Manager	<u>\$106,530</u>	<u>\$111,862</u>	<u>\$117,452</u>	<u>\$123,335</u>	<u>\$129,513</u>	<u>\$136,401</u>	<u>\$143,656</u>	<u>\$147,607</u>
Clean Fuels Officer	<u>\$128,925</u>	<u>\$135,360</u>	<u>\$142,126</u>	<u>\$149,223</u>	<u>\$156,725</u>	<u>\$165,061</u>	<u>\$173,840</u>	<u>\$178,621</u>
Clerk of the Boards	<u>\$106,530</u>	<u>\$111,862</u>	<u>\$117,452</u>	<u>\$123,335</u>	<u>\$129,513</u>	<u>\$136,401</u>	<u>\$143,656</u>	<u>\$147,607</u>
Community Relations Manager	<u>\$106,530</u>	\$111,862	<u>\$117,452</u>	<u>\$123,335</u>	\$129,513	<u>\$136,401</u>	<u>\$143,656</u>	<u>\$147,607</u>
Controller	<u>\$141,795</u>	<u>\$148,892</u>	<u>\$156,320</u>	<u>\$164,153</u>	<u>\$172,426</u>	<u>\$181,598</u>	<u>\$191,256</u>	<u>\$196,516</u>
<u>Database Administrator</u>	<u>\$120,357</u>	<u>\$126,976</u>	<u>\$133,962</u>	<u>\$141,317</u>	\$149,039	<u>\$156,966</u>	<u>\$165,315</u>	<u>\$169,861</u>
Deputy District Counsel I	<u>\$95,498</u>	<u>\$100,757</u>	<u>\$106,309</u>	<u>\$112,156</u>	<u>\$118,371</u>	<u>\$124,667</u>	<u>\$131,297</u>	<u>\$134,908</u>
Deputy District Counsel II	<u>\$128,925</u>	<u>\$135,360</u>	<u>\$142,126</u>	<u>\$149,223</u>	<u>\$156,725</u>	<u>\$165,061</u>	<u>\$173,840</u>	<u>\$178,621</u>
Executive Assistant	<u>\$80,936</u>	<u>\$85,386</u>	<u>\$90,093</u>	<u>\$95,057</u>	<u>\$100,426</u>	<u>\$105,767</u>	<u>\$111,392</u>	<u>\$114,455</u>
Financial Analyst	<u>\$99,323</u>	<u>\$104,802</u>	<u>\$110,575</u>	<u>\$116,643</u>	<u>\$123,041</u>	<u>\$129,585</u>	<u>\$136,478</u>	<u>\$140,231</u>
Financial Services Manager	<u>\$141,795</u>	<u>\$148,892</u>	<u>\$156,320</u>	<u>\$164,153</u>	<u>\$172,426</u>	<u>\$181,598</u>	<u>\$191,256</u>	<u>\$196,516</u>
Graphic Arts Manager	<u>\$106,530</u>	<u>\$111,862</u>	<u>\$117,452</u>	<u>\$123,335</u>	<u>\$129,513</u>	<u>\$136,401</u>	<u>\$143,656</u>	<u>\$147,607</u>
Human Resources Analyst	<u>\$99,323</u>	<u>\$104,802</u>	<u>\$110,575</u>	<u>\$116,643</u>	<u>\$123,041</u>	<u>\$129,585</u>	<u>\$136,478</u>	<u>\$140,231</u>
Human Resources Manager	<u>\$141,795</u>	<u>\$148,892</u>	<u>\$156,320</u>	<u>\$164,153</u>	<u>\$172,426</u>	<u>\$181,598</u>	<u>\$191,256</u>	<u>\$196,516</u>
Human Resources Technician	<u>\$64,904</u>	<u>\$68,470</u>	<u>\$72,258</u>	<u>\$76,230</u>	\$80,348	<u>\$84,622</u>	<u>\$89,122</u>	<u>\$91,573</u>
Information Technology Manager	<u>\$141,795</u>	<u>\$148,892</u>	<u>\$156,320</u>	<u>\$164,153</u>	\$172,426	<u>\$181,598</u>	<u>\$191,256</u>	<u>\$196,516</u>
<u>Legal Secretary</u>	<u>\$67,036</u>	<u>\$70,714</u>	<u>\$74,612</u>	<u>\$78,693</u>	<u>\$82,996</u>	<u>\$87,410</u>	<u>\$92,059</u>	<u>\$94,591</u>
Legislative Analyst	<u>\$84,319</u>	<u>\$88,953</u>	<u>\$93,844</u>	<u>\$98,992</u>	<u>\$104,471</u>	<u>\$110,027</u>	<u>\$115,879</u>	<u>\$119,065</u>
Monitoring Operations Manager	<u>\$117,231</u>	<u>\$123,078</u>	<u>\$129,219</u>	<u>\$135,691</u>	<u>\$142,530</u>	<u>\$150,112</u>	<u>\$158,096</u>	<u>\$162,443</u>
Payroll Supervisor	<u>\$99,323</u>	<u>\$104,802</u>	<u>\$110,575</u>	<u>\$116,643</u>	<u>\$123,041</u>	<u>\$129,585</u>	<u>\$136,478</u>	<u>\$140,231</u>
Planning & Rules Manager	<u>\$141,795</u>	<u>\$148,892</u>	<u>\$156,320</u>	<u>\$164,153</u>	<u>\$172,426</u>	<u>\$181,598</u>	<u>\$191,256</u>	<u>\$196,516</u>

Effective the start of the pay period encompassing January 1, 2027.

Classification	Step 1	Step 2	Step 3	Step 4	<u>Step 5</u>	Step 6	<u>Step 7</u>	Step 8
Principal Deputy District Counsel	<u>\$152,875</u>	<u>\$160,527</u>	<u>\$168,536</u>	<u>\$176,979</u>	\$185,900	<u>\$195,787</u>	\$206,201	<u>\$211,871</u>
Procurement Manager	<u>\$141,795</u>	<u>\$148,892</u>	<u>\$156,320</u>	<u>\$164,153</u>	<u>\$172,426</u>	<u>\$181,598</u>	<u>\$191,256</u>	<u>\$196,516</u>
Public Affairs Manager	<u>\$117,231</u>	<u>\$123,078</u>	<u>\$129,219</u>	<u>\$135,691</u>	<u>\$142,530</u>	<u>\$150,112</u>	<u>\$158,096</u>	<u>\$162,443</u>
Quality Assurance Manager	<u>\$128,925</u>	<u>\$135,360</u>	<u>\$142,126</u>	<u>\$149,223</u>	<u>\$156,725</u>	<u>\$165,061</u>	<u>\$173,840</u>	<u>\$178,621</u>
Senior Accountant	<u>\$87,224</u>	<u>\$92,042</u>	<u>\$97,080</u>	<u>\$102,448</u>	<u>\$107,817</u>	<u>\$113,552</u>	<u>\$119,591</u>	<u>\$122,880</u>
Senior Administrative Assistant	<u>\$72,515</u>	<u>\$76,524</u>	<u>\$80,716</u>	<u>\$85,165</u>	<u>\$89,762</u>	<u>\$94,535</u>	<u>\$99,564</u>	<u>\$102,302</u>
Senior AQ Engineering Manager	<u>\$141,795</u>	<u>\$148,892</u>	<u>\$156,320</u>	<u>\$164,153</u>	<u>\$172,426</u>	<u>\$181,598</u>	<u>\$191,256</u>	<u>\$196,516</u>
Senior Deputy District Counsel	<u>\$146,049</u>	<u>\$153,359</u>	<u>\$161,011</u>	<u>\$169,077</u>	<u>\$177,599</u>	<u>\$187,046</u>	<u>\$196,994</u>	<u>\$202,412</u>
Senior Enforcement Manager	<u>\$141,795</u>	<u>\$148,892</u>	<u>\$156,320</u>	<u>\$164,153</u>	<u>\$172,426</u>	<u>\$181,598</u>	<u>\$191,256</u>	<u>\$196,516</u>
Senior Public Affairs Manager	<u>\$141,795</u>	<u>\$148,892</u>	<u>\$156,320</u>	<u>\$164,153</u>	<u>\$172,426</u>	<u>\$181,598</u>	<u>\$191,256</u>	<u>\$196,516</u>
Source Testing Manager	<u>\$128,925</u>	<u>\$135,360</u>	<u>\$142,126</u>	<u>\$149,223</u>	<u>\$156,725</u>	<u>\$165,061</u>	<u>\$173,840</u>	<u>\$178,621</u>
Systems & Programming Supervisor	<u>\$120,357</u>	<u>\$126,976</u>	<u>\$133,962</u>	<u>\$141,317</u>	<u>\$149,039</u>	<u>\$156,966</u>	<u>\$165,315</u>	<u>\$169,861</u>
Systems Analyst	<u>\$108,442</u>	<u>\$114,399</u>	<u>\$120,688</u>	<u>\$127,343</u>	<u>\$134,257</u>	<u>\$141,398</u>	<u>\$148,918</u>	<u>\$153,013</u>
Technology Implementation Manager	<u>\$141,795</u>	<u>\$148,892</u>	\$156,320	<u>\$164,153</u>	\$172,426	\$181,598	<u>\$191,256</u>	\$196,516
Telecommunications Analyst	\$98,219	<u>\$103,625</u>	\$109,32 <u>5</u>	<u>\$115,319</u>	\$121,644	<u>\$128,114</u>	<u>\$134,928</u>	\$138,639
Workers Comp & Safety Analyst	<u>\$79,135</u>	<u>\$83,474</u>	<u>\$88,070</u>	<u>\$92,924</u>	<u>\$97,925</u>	<u>\$103,133</u>	<u>\$108,619</u>	<u>\$111,606</u>

Effective the start of the pay period encompassing July 1, 2027. (Increase to step 8)

Position Title	Step 1	Step 2	Step 3	Step 4	<u>Step 5</u>	Step 6	Step 7	Step 8
Accountant	<u>\$79,135</u>	<u>\$83,474</u>	\$88,070	<u>\$92,924</u>	<u>\$97,925</u>	\$103,133	\$108,619	<u>\$114,396</u>
Administrative Analyst	\$99,323	<u>\$104,802</u>	\$110,575	<u>\$116,643</u>	<u>\$123,041</u>	<u>\$129,585</u>	<u>\$136,478</u>	<u>\$143,737</u>
Administrative Assistant - HR	<u>\$54,644</u>	\$57,659	\$60,822	<u>\$64,168</u>	<u>\$67,698</u>	\$71,299	<u>\$75,091</u>	<u>\$79,085</u>
Administrative Secretary/Legal	<u>\$72,515</u>	<u>\$76,524</u>	\$80,716	<u>\$85,165</u>	<u>\$89,762</u>	<u>\$94,535</u>	<u>\$99,564</u>	<u>\$104,859</u>
Affirmative Action Officer	\$106,530	\$111,862	\$117,452	<u>\$123,335</u>	<u>\$129,513</u>	<u>\$136,401</u>	<u>\$143,656</u>	<u>\$151,297</u>
Assistant Database Administrator	<u>\$92,493</u>	<u>\$97,591</u>	\$102,944	<u>\$108,625</u>	<u>\$114,597</u>	\$120,692	<u>\$127,112</u>	<u>\$133,873</u>
Atmospheric Measurements Manager	<u>\$141,795</u>	<u>\$148,892</u>	<u>\$156,320</u>	<u>\$164,153</u>	<u>\$172,426</u>	<u>\$181,598</u>	<u>\$191,256</u>	<u>\$201,429</u>
Building Maintenance Manager	<u>\$106,530</u>	<u>\$111,862</u>	<u>\$117,452</u>	<u>\$123,335</u>	<u>\$129,513</u>	<u>\$136,401</u>	<u>\$143,656</u>	<u>\$151,297</u>
Business Services Manager	<u>\$106,530</u>	<u>\$111,862</u>	<u>\$117,452</u>	<u>\$123,335</u>	<u>\$129,513</u>	<u>\$136,401</u>	<u>\$143,656</u>	<u>\$151,297</u>
Clean Fuels Officer	<u>\$128,925</u>	<u>\$135,360</u>	<u>\$142,126</u>	<u>\$149,223</u>	<u>\$156,725</u>	<u>\$165,061</u>	<u>\$173,840</u>	<u>\$183,086</u>
Clerk of the Boards	<u>\$106,530</u>	<u>\$111,862</u>	<u>\$117,452</u>	<u>\$123,335</u>	<u>\$129,513</u>	<u>\$136,401</u>	<u>\$143,656</u>	<u>\$151,297</u>
Community Relations Manager	<u>\$106,530</u>	<u>\$111,862</u>	<u>\$117,452</u>	<u>\$123,335</u>	<u>\$129,513</u>	<u>\$136,401</u>	<u>\$143,656</u>	<u>\$151,297</u>
Controller	<u>\$141,795</u>	<u>\$148,892</u>	<u>\$156,320</u>	<u>\$164,153</u>	<u>\$172,426</u>	<u>\$181,598</u>	<u>\$191,256</u>	<u>\$201,429</u>
<u>Database Administrator</u>	\$120,357	<u>\$126,976</u>	\$133,962	<u>\$141,317</u>	<u>\$149,039</u>	<u>\$156,966</u>	<u>\$165,315</u>	<u>\$174,108</u>
Deputy District Counsel I	<u>\$95,498</u>	<u>\$100,757</u>	<u>\$106,309</u>	<u>\$112,156</u>	<u>\$118,371</u>	<u>\$124,667</u>	<u>\$131,297</u>	<u>\$138,281</u>
Deputy District Counsel II	<u>\$128,925</u>	<u>\$135,360</u>	<u>\$142,126</u>	<u>\$149,223</u>	<u>\$156,725</u>	<u>\$165,061</u>	<u>\$173,840</u>	<u>\$183,086</u>
Executive Assistant	<u>\$80,936</u>	<u>\$85,386</u>	<u>\$90,093</u>	<u>\$95,057</u>	<u>\$100,426</u>	<u>\$105,767</u>	<u>\$111,392</u>	<u>\$117,317</u>
Financial Analyst	<u>\$99,323</u>	<u>\$104,802</u>	<u>\$110,575</u>	<u>\$116,643</u>	<u>\$123,041</u>	<u>\$129,585</u>	<u>\$136,478</u>	<u>\$143,737</u>
Financial Services Manager	<u>\$141,795</u>	<u>\$148,892</u>	<u>\$156,320</u>	<u>\$164,153</u>	<u>\$172,426</u>	<u>\$181,598</u>	<u>\$191,256</u>	<u>\$201,429</u>
Graphic Arts Manager	\$106,530	\$111,862	\$117,452	<u>\$123,335</u>	<u>\$129,513</u>	<u>\$136,401</u>	<u>\$143,656</u>	<u>\$151,297</u>
Human Resources Analyst	\$99,323	\$104,802	<u>\$110,575</u>	<u>\$116,643</u>	<u>\$123,041</u>	<u>\$129,585</u>	<u>\$136,478</u>	<u>\$143,737</u>
Human Resources Manager	\$141,795	\$148,892	\$156,320	<u>\$164,153</u>	<u>\$172,426</u>	\$181,598	<u>\$191,256</u>	<u>\$201,429</u>
Human Resources Technician	<u>\$64,904</u>	\$68,470	\$72,258	<u>\$76,230</u>	<u>\$80,348</u>	\$84,622	\$89,122	<u>\$93,863</u>
Information Technology Manager	\$141,795	\$148,892	\$156,320	<u>\$164,153</u>	<u>\$172,426</u>	\$181,598	<u>\$191,256</u>	<u>\$201,429</u>
<u>Legal Secretary</u>	<u>\$67,036</u>	<u>\$70,714</u>	<u>\$74,612</u>	<u>\$78,693</u>	<u>\$82,996</u>	<u>\$87,410</u>	<u>\$92,059</u>	<u>\$96,956</u>
Legislative Analyst	<u>\$84,319</u>	<u>\$88,953</u>	<u>\$93,844</u>	<u>\$98,992</u>	<u>\$104,471</u>	<u>\$110,027</u>	<u>\$115,879</u>	<u>\$122,042</u>
Monitoring Operations Manager	<u>\$117,231</u>	<u>\$123,078</u>	<u>\$129,219</u>	<u>\$135,691</u>	<u>\$142,530</u>	<u>\$150,112</u>	<u>\$158,096</u>	<u>\$166,505</u>
Payroll Supervisor	<u>\$99,323</u>	<u>\$104,802</u>	<u>\$110,575</u>	<u>\$116,643</u>	<u>\$123,041</u>	<u>\$129,585</u>	<u>\$136,478</u>	<u>\$143,737</u>
Planning & Rules Manager	<u>\$141,795</u>	<u>\$148,892</u>	<u>\$156,320</u>	<u>\$164,153</u>	<u>\$172,426</u>	<u>\$181,598</u>	<u>\$191,256</u>	<u>\$201,429</u>

Effective the start of the pay period encompassing July 1, 2027. (Increase to step 8)

Position Title	Step 1	Step 2	Step 3	Step 4	Step 5	Step 6	Step 7	Step 8
Principal Deputy District Counsel	<u>\$152,875</u>	<u>\$160,527</u>	<u>\$168,536</u>	<u>\$176,979</u>	\$185,900	<u>\$195,787</u>	<u>\$206,201</u>	<u>\$217,168</u>
Procurement Manager	<u>\$141,795</u>	<u>\$148,892</u>	<u>\$156,320</u>	<u>\$164,153</u>	<u>\$172,426</u>	<u>\$181,598</u>	<u>\$191,256</u>	<u>\$201,429</u>
Public Affairs Manager	<u>\$117,231</u>	<u>\$123,078</u>	<u>\$129,219</u>	<u>\$135,691</u>	<u>\$142,530</u>	<u>\$150,112</u>	<u>\$158,096</u>	<u>\$166,505</u>
Quality Assurance Manager	<u>\$128,925</u>	<u>\$135,360</u>	<u>\$142,126</u>	<u>\$149,223</u>	<u>\$156,725</u>	<u>\$165,061</u>	<u>\$173,840</u>	<u>\$183,086</u>
Senior Accountant	<u>\$87,224</u>	<u>\$92,042</u>	<u>\$97,080</u>	<u>\$102,448</u>	<u>\$107,817</u>	<u>\$113,552</u>	<u>\$119,591</u>	<u>\$125,952</u>
Senior Administrative Assistant	<u>\$72,515</u>	<u>\$76,524</u>	<u>\$80,716</u>	<u>\$85,165</u>	<u>\$89,762</u>	<u>\$94,535</u>	<u>\$99,564</u>	<u>\$104,859</u>
Senior AQ Engineering Manager	<u>\$141,795</u>	<u>\$148,892</u>	<u>\$156,320</u>	<u>\$164,153</u>	<u>\$172,426</u>	<u>\$181,598</u>	<u>\$191,256</u>	<u>\$201,429</u>
Senior Deputy District Counsel	<u>\$146,049</u>	<u>\$153,359</u>	<u>\$161,011</u>	<u>\$169,077</u>	<u>\$177,599</u>	<u>\$187,046</u>	<u>\$196,994</u>	<u>\$207,472</u>
Senior Enforcement Manager	<u>\$141,795</u>	<u>\$148,892</u>	<u>\$156,320</u>	<u>\$164,153</u>	<u>\$172,426</u>	<u>\$181,598</u>	<u>\$191,256</u>	<u>\$201,429</u>
Senior Public Affairs Manager	<u>\$141,795</u>	<u>\$148,892</u>	<u>\$156,320</u>	<u>\$164,153</u>	<u>\$172,426</u>	<u>\$181,598</u>	<u>\$191,256</u>	<u>\$201,429</u>
Source Testing Manager	<u>\$128,925</u>	<u>\$135,360</u>	<u>\$142,126</u>	<u>\$149,223</u>	<u>\$156,725</u>	<u>\$165,061</u>	<u>\$173,840</u>	<u>\$183,086</u>
Systems & Programming Supervisor	<u>\$120,357</u>	<u>\$126,976</u>	<u>\$133,962</u>	<u>\$141,317</u>	<u>\$149,039</u>	<u>\$156,966</u>	<u>\$165,315</u>	<u>\$174,108</u>
Systems Analyst	<u>\$108,442</u>	<u>\$114,399</u>	<u>\$120,688</u>	<u>\$127,343</u>	<u>\$134,257</u>	<u>\$141,398</u>	<u>\$148,918</u>	<u>\$156,839</u>
Technology Implementation Manager	<u>\$141,795</u>	<u>\$148,892</u>	<u>\$156,320</u>	<u>\$164,153</u>	<u>\$172,426</u>	<u>\$181,598</u>	<u>\$191,256</u>	<u>\$201,429</u>
Telecommunications Analyst	<u>\$98,219</u>	<u>\$103,625</u>	<u>\$109,325</u>	<u>\$115,319</u>	<u>\$121,644</u>	<u>\$128,114</u>	<u>\$134,928</u>	<u>\$142,104</u>
Workers Comp & Safety Analyst	<u>\$79,135</u>	<u>\$83,474</u>	<u>\$88,070</u>	<u>\$92,924</u>	<u>\$97,925</u>	<u>\$103,133</u>	<u>\$108,619</u>	<u>\$114,396</u>

DESIGNATED DEPUTY SALARIES

Section 55. SALARY

Designated Deputy base salaries are listed in Chapter III, Article 7, of this document.

Designated Deputies shall receive the same percentage increase as approved by the Board for management employees. The term "base salary" shall not include any benefits that the Designated Deputy shall receive under the terms of this *Salary Resolution*. Said base salary shall be less federal and State taxes and other customary payroll withholdings which are also applicable to other employees of SCAQMD and shall be payable every two weeks commencing on the first applicable payday following appointment.

BENEFITS

Section 56. FRINGE BENEFITS

l. Other

(4) <u>Deferred Compensation</u>. Designated Deputies are eligible to participate in S<u>outh Coast</u> AQMD's <u>457 dD</u>eferred e<u>C</u>ompensation <u>pPlan and 401(a) Money Purchase Plan</u>. SCAQMD shall fund a contribution equal to three times the Designated Deputy's contribution to a combined maximum permitted by law, and, in addition, shall fund a contribution equal to three times the Designated Deputy's contribution as permitted under the pre-retirement "catch-up" provision of the law, up to the 2012 maximum contribution rate established by the Internal Revenue Service.

For the Chief Operating Officer and the Chief Deputy Counsel, the DistrictSouth Coast AQMD shall fund the amount equal to the IRS Section 457 Deferred Compensation Plan limit, including contributions permitted under the "catch up" provision of the law, into a 401(a) Money Purchase Plan account. The DistrictSouth Coast AQMD's contribution amount shall be divided by the number of pay periods in a pay year and paid over the course of the year on the same bi-weekly basis as salary.

For Deputy Executive Officer and Assistant Chief Deputy Counsel employees, the DistrictSouth Coast AQMD shall fund the amount equal to three times the employee's contribution, up to the IRS Section 457 Deferred Compensation Plan limit, including contributions permitted under the "catch up" provision of the law, into a 401(a) Money Purchase Plan account.

For all other Designated Deputy employees, the DistrictSouth Coast AQMD shall fund the amount equal to three times the employee's contribution, up to the 2012 IRS Section 457 Deferred Compensation Plan limit plus \$300, including contributions permitted under the "catch up" provision of the law, into a 401(a) Money Purchase Plan account.

DESIGNATED DEPUTY ANNUAL SALARIES

(Effective with the start of the pay period encompassing January 1, 2022)

Assistant Chief Deputy Counsel, Major Prosecutions	\$181,931
Assistant Deputy Executive Officer	\$179,191
Chief Deputy Counsel	\$205,354
Chief Operating Officer	\$205,354
Deputy Executive Officer, including Chief Financial Officer, Ch	nief
Information Officer, Chief Technologist, and Diversity, Equity of	&
Inclusion Officer	\$191,791
Director of Community Air Programs	\$171,195
Director of Communications	\$171,195
Director of Monitoring & Analysis	\$171,195
Health Effects Officer	\$129,834
	(Steps 1 8)
Intergovernmental Affairs Officer	Vacant
Senior Policy Advisor	Vacant
(Effective with the start of the pay period encompa	assing January 1, 2023)
Assistant Chief Deputy Counsel, Major Prosecutions	\$187,389
Assistant Deputy Executive Officer	\$184,567
Chief Deputy Counsel	\$211,515
Chief Operating Officer	\$211,515
Deputy Executive Officer, including Chief Financial Officer, Ch	nief
Information Officer, Chief Technologist, and Diversity, Equity of	&
Inclusion Officer	\$197,545
Director of Community Air Programs	
Director of Communications	\$176,331
Director of Monitoring & Analysis	\$176,331 \$176,331
•	
Health Effects Officer	\$176,331
Health Effects Officer	\$176,331 \$176,331
Health Effects Officer Intergovernmental Affairs Officer	\$176,331 \$176,331 \$133,729 - \$176,331
	\$176,331 \$176,331 \$133,729 - \$176,331 (Steps 1 - 8)

DESIGNATED DEPUTY ANNUAL SALARIES

(Effective with the start of the pay period encompassing January 1, 2024)

Assistant Chief Deputy Counsel	\$198,632
Assistant Deputy Executive Officer	<u>\$195,641</u>
Chief Deputy Counsel	<u>\$224,206</u>
<u>Chief Operating Officer</u>	<u>\$224,206</u>
Deputy Executive Officer, including Chief Financial Officer, Chief	
Information Officer, Chief Technologist, and Diversity, Equity &	\$209,398
<u>Inclusion Officer</u>	
Director of Community Air Programs	<u>\$186,911</u>
<u>Director of Communications</u>	<u>\$186,911</u>
<u>Director of Monitoring & Analysis</u>	<u>\$186,911</u>
Health Effects Officer	<u>\$141,753 - \$186,911</u>
Intergovernmental Affairs Officer	Vacant
Senior Policy Advisor	<u>Vacant</u>

(Effective with the start of the pay period encompassing July 1, 2024)

Assistant Chief Deputy Counsel	<u>\$203,598</u>
Assistant Deputy Executive Officer	\$200,532
Chief Deputy Counsel	<u>\$229,811</u>
Chief Operating Officer	<u>\$229,811</u>
Deputy Executive Officer, including Chief Financial Officer, Chief	
<u>Information Officer, Chief Technologist, and Diversity, Equity &</u>	<u>\$214,633</u>
<u>Inclusion Officer</u>	
Director of Community Air Programs	<u>\$191,584</u>
Director of Communications	<u>\$191,584</u>
Director of Monitoring & Analysis	<u>\$191,584</u>
Health Effects Officer	\$141,753 - \$191,584
Intergovernmental Affairs Officer	Vacant
Senior Policy Advisor	Vacant

DESIGNATED DEPUTY ANNUAL SALARIES

(Effective with the start of the pay period encompassing January 1, 2025)

Assistant Chief Deputy Counsel	<u>\$211,742</u>
Assistant Deputy Executive Officer	<u>\$208,553</u>
<u>Chief Deputy Counsel</u>	<u>\$239,003</u>
Chief Operating Officer	<u>\$239,003</u>
Deputy Executive Officer, including Chief Financial Officer, Chief	
Information Officer, Chief Technologist, and Diversity, Equity &	<u>\$223,218</u>
<u>Inclusion Officer</u>	
Director of Community Air Programs	<u>\$199,247</u>
Director of Communications	<u>\$199,247</u>
Director of Monitoring & Analysis	<u>\$199,247</u>
Health Effects Officer	\$147,423 - \$199,247
Intergovernmental Affairs Officer	Vacant
Senior Policy Advisor	<u>Vacant</u>

(Effective with the start of the pay period encompassing January 1, 2026)

Assistant Chief Deputy Counsel	\$223,547
Assistant Deputy Executive Officer	<u>\$220,180</u>
Chief Deputy Counsel	<u>\$252,328</u>
Chief Operating Officer	<u>\$252,328</u>
Deputy Executive Officer, including Chief Financial Officer, Chief	
Information Officer, Chief Technologist, and Diversity, Equity &	<u>\$235,662</u>
<u>Inclusion Officer</u>	
Director of Community Air Programs	<u>\$210,355</u>
<u>Director of Communications</u>	<u>\$210,355</u>
Director of Monitoring & Analysis	<u>\$210,355</u>
Health Effects Officer	<u>\$151,846 - \$210,355</u>
Intergovernmental Affairs Officer	Vacant
Senior Policy Advisor	<u>Vacant</u>

DESIGNATED DEPUTY ANNUAL SALARIES

(Effective with the start of the pay period encompassing January 1, 2027)

Assistant Chief Deputy Counsel	<u>\$228,018</u>
Assistant Deputy Executive Officer	<u>\$224,584</u>
Chief Deputy Counsel	<u>\$257,374</u>
<u>Chief Operating Officer</u>	\$257,374
Deputy Executive Officer, including Chief Financial Officer, Chief	
Information Officer, Chief Technologist, and Diversity, Equity &	<u>\$240,376</u>
<u>Inclusion Officer</u>	
<u>Director of Community Air Programs</u>	<u>\$214,562</u>
<u>Director of Communications</u>	\$214,562
<u>Director of Monitoring & Analysis</u>	<u>\$214,562</u>
<u>Health Effects Officer</u>	<u>\$154,882 - \$214,562</u>
Intergovernmental Affairs Officer	Vacant
Senior Policy Advisor	Vacant

(Effective with the start of the pay period encompassing July 1, 2027)

Assistant Chief Deputy Counsel	\$233,718
Assistant Deputy Executive Officer	\$230,198
Chief Deputy Counsel	<u>\$263,809</u>
<u>Chief Operating Officer</u>	<u>\$263,809</u>
Deputy Executive Officer, including Chief Financial Officer, Chief	
<u>Information Officer, Chief Technologist, and Diversity, Equity &</u>	<u>\$246,385</u>
<u>Inclusion Officer</u>	
<u>Director of Community Air Programs</u>	<u>\$219,926</u>
<u>Director of Communications</u>	<u>\$219,926</u>
Director of Monitoring & Analysis	<u>\$219,926</u>
<u>Health Effects Officer</u>	<u>\$154,882 - \$219,926</u>
<u>Intergovernmental Affairs Officer</u>	<u>Vacant</u>
Senior Policy Advisor	<u>Vacant</u>

ATTACHMENT D

EXECUTIVE MANAGEMENT AGREEMENT between SOUTH COAST AIR QUALITY MANAGEMENT DISTRICT and EXECUTIVE OFFICER

I. TERMS OF AGREEMENT

B. Effective March 3, 2017the pay period encompassing January 1, 2024, the Executive Officer shall received an annual base salary of \$271,080.68\$390,000. The term "base salary" shall not include any benefits that the Executive Officer shall receive under the terms of this Agreement. The DistrictSouth Coast AQMD Board may consider determine increases to the Executive Officer's base salary, at the time and in the manner it deems appropriate. Said annual salary shall be less federal and state taxes which are also applicable to other employees of the District South Coast AQMD and shall be payable every two weeks commencing on the first applicable payday following Board approval of this Agreement.

Effective July 1, 2018, the Executive Officer shall receive an annual base salary increase of 2.75% (\$278,535). Effective July 1, 2019, the Executive Officer shall receive an annual base salary increase of 2.75% (\$286,195). Effective July 1, 2020, the Executive officer shall receive an annual base salary increase of 2.75% (\$294,065). Effective January 1, 2022, the Executive Officer shall receive an annual base salary increase of 3.0% (\$302,887). Effective January 1, 2023, the Executive officer shall receive an annual base salary increase of 3.0% (\$311,974). The District Board will determine subsequent increases to the Executive Officer's base salary, at the time and in the manner it deems appropriate. Effective the pay period encompassing January 1, 2025, Executive Officer shall receive a base salary increase of 4%. Effective the pay period encompassing January 1, 2026, Executive Officer shall receive a base salary increase of 5.5%. Effective the pay period encompassing January 1, 2027, Executive Officer shall receive a base salary increase of 2.0%. Effective the pay period encompassing July 1, 2027, Executive Officer shall receive a base salary increase of 2.5%.

- D. The receipt of benefits customarily given to regular employees does not create a property interest for Executive Officer in his job. Executive Officer shall be entitled to receive the following additional fringe benefits during this Agreement based upon the conditions as set forth below. In no event shall the DistrictSouth Coast AQMD's liability exceed the actual cost to the DistrictSouth Coast AQMD of the benefits described herein.
 - 4. Flexible Spending Plan/Health Savings Account. Executive Officer is eligible to participate in the DistrictSouth Coast AQMD's Flexible Spending Plan and Health Savings Account. which provides IRS-approved select supplemental benefits and options and core medical, vision, dental, and basic life plan benefits. During this Agreement, the DistrictSouth Coast AQMD shall fund a total contribution equal to that provided to other management participants. In addition, at the beginning of each calendar year, the DistrictSouth Coast AQMD will contribute an amount equal to the IRS Limit(s) into Executive Officer's DistrictSouth Coast AQMD-sponsored Flexible Spending Account (FSA Section 125 Program) and Health Savings Account, if he is participating in one or both of these programs.

10. Other.

d) 401(a) Money Purchase Plan. The District South Coast AQMD created a 401(a) Money Purchase Plan, and the Executive Officer is eligible to participate in the Plan. Starting at the pay period ending January 1, 2017, the District contributed \$923.00 per bi-weekly pay period, for a total amount of \$24,000 annually into the Executive Officer's 401(a) Plan account. If the 401(a) Money Purchase Plan is established after the pay period ending January 1, 2017, the District will contribute the amount of \$923.00 per pay period, retroactive to the pay period ending January 1, 2017. Retroactive to the pay period encompassing January 1, 2018, the District will contribute \$942.31 per bi-weekly pay period, for a total amount of \$24,500 annually into the Executive Officer's 401(a) Plan account. The District's contribution amount is equal to the IRS Section 457 Deferred Compensation Plan contribution limit. Beginning January 1, 2024 and continuing during this Agreement, the District South Coast AQMD shall contribute the amount equal to the 401(a) Money Purchase Plan contribution limit, including contributions permitted under any "catch-up" provision of the law, into Executive Officer's DistrictSouth Coast AQMD's 401(a) Money Purchase Plan account. The DistrictSouth Coast AOMD's contribution amount shall be divided by the number of pay periods in a pay year and be paid over the course of the year on the same bi-weekly basis as his salary.

ATTACHMENT E

EXECUTIVE MANAGEMENT AGREEMENT between SOUTH COAST AIR QUALITY MANAGEMENT DISTRICT and GENERAL COUNSEL

NOW, THEREFORE, in consideration of the mutual promises herein contained, District South Coast AQMD and General Counsel agree as follows:

I. TERMS OF AGREEMENT

B. Effective the pay period encompassing January 1, 2024, General Counsel shall initially receive a base salary of \$202,684\$325,000. The term "base salary" shall not include any benefits that the General Counsel shall receive under the terms of this Agreement. The DistrictSouth Coast AQMD Board may consider determine increases to the General Counsel's base salary based on his annual performance evaluation and as part of the DistrictSouth Coast AQMD and shall be less federal and state taxes which are also applicable to other employees of the DistrictSouth Coast AQMD and shall be payable every two weeks commencing on the first applicable payday following Board approval of this Agreement.

Effective April 6, 2018, General Counsel shall receive a base salary of \$208,531. Effective July 1, 2018, General Counsel shall receive a base salary increase of 2.75% (\$214,265). Effective July 1, 2019, General Counsel shall receive a base salary increase of 2.75% (\$220,158). Effective July 1, 2020, General Counsel shall receive a base salary increase of 2.75% (\$226,212). Effective January 1, 2022, General Counsel shall receive a base salary increase of 3.0% (\$232,998). Effective January 1, 2023, General Counsel shall receive a base salary increase of 3.0% (\$239,988). The District Board will determine subsequent increases to the General Counsel's base salary, at the time and in the manner it deems appropriate. Effective the pay period encompassing January 1, 2025, General Counsel shall receive a base salary increase of 4%. Effective the pay period encompassing January 1, 2026, General Counsel shall receive a base salary increase of 5.5%. Effective the pay period encompassing January 1, 2027, General Counsel shall receive a base salary increase of 2.0%. Effective the pay period encompassing July 1, 2027, General Counsel shall receive a base salary increase of 2.5%.

- D. The receipt of benefits customarily given to regular employees does not create a property interest for General Counsel in his job. General Counsel shall be entitled to receive the following additional fringe benefits during this Agreement based upon the conditions as set forth below. In no event shall the DistrictSouth Coast AQMD of the benefits described herein.
 - 4. Flexible Benefit Plan. General Counsel is eligible to participate in the DistrictSouth Coast AQMD2's Flexible Benefit Plan which provides IRS-approved select supplemental benefits and options and core medical, vision, dental, and basic life plan benefits. During this Agreement, the DistrictSouth Coast AQMD shall fund a total contribution equal to that provided to other management participants. In addition, at the beginning of each calendar year, the DistrictSouth Coast AQMD will contribute the amount equal to the IRS Limit into General Counsel's DistrictSouth Coast AQMD-sponsored Flexible Spending Account (FSA Section 125 Program), Health Savings Account, and Dependent Care FSA Account, if he is participating in any of these programs.
 - 6. <u>Sick Leave.</u> General Counsel shall accrue sick leave at the same rate as the management class of employees during this Agreement and this sick leave shall accrue until this Agreement is terminated. Any <u>DistrictSouth Coast AQMD</u> sick leave accrued as of the date of execution of this Agreement shall be carried forward under this Agreement. Upon leaving the service of the <u>DistrictSouth Coast AQMD</u> for any reason, General Counsel shall receive payment of 50% of all hours based upon his hourly rate up to a maximum of 720 hours. <u>General Counsel may sell back up to 40 hours of sick leave time per calendar year.</u>
 - 8. <u>Vacation.</u> General Counsel shall be entitled to 182 hours of paid vacation per year during the term of this Agreement. General Counsel shall be subject to the same vacation carryover and termination payoff provisions as other management employees (pursuant to the <u>DistrictSouth Coast AQMD</u>'s Salary Resolution). General Counsel may sell back up to <u>80120</u> hours of vacation time per <u>calendar</u> year.

11. <u>Other.</u>

d. <u>Deferred Compensation.</u> On a voluntary basis, General Counsel is eligible to participate in the <u>DistrictSouth Coast AQMD</u>'s deferred compensation plan. General Counsel may defer up to the maximum allowable by law, including "catch-up" provisions, per calendar year. <u>Beginning January 1</u>, 2024 and continuing <u>Dduring this Agreement</u>, the <u>DistrictSouth Coast AQMD</u> shall fund a contribution equal to three times General Counsel's contribution contribute the amount equal to the IRS Section 457 <u>Deferred Contribution Plan contribution limit</u>, including contributions permitted under the "catch-up" provision of the law, into the account established for General Counsel in the <u>DistrictSouth Coast AQMD</u>'s 401(a) Money <u>Purchase Plan. The DistrictSouth Coast AQMD</u>'s contribution amount shall be divided by the number of pay periods in a pay year and be paid over the course of the year on the same bi-weekly basis as his salary.